Business Operations and Partnerships Department

Director of Business Operations & Partnerships: Louise Pringle

Council Headquarters, Eastwood Park, Giffnock, East Renfrewshire, G46 6UG

Phone: 0141 577 3000

website: www.eastrenfrewshire.gov.uk

Date: 14 June 2024

When calling please ask for: Linda Hutchison (Tel. No 0141 577 8388)

e-mail: linda.hutchison@eastrenfrewshire.gov.uk

TO: Councillor Andrew Morrison (Chair), Tony Buchanan (Vice-Chair), Provost Mary Montague and Councillors Paul Edlin, Annette Ireland, David Macdonald and Gordon Wallace.

MEETING OF AUDIT AND SCRUTINY COMMITTEE

A meeting of the Audit and Scrutiny Committee will be held in the Council Chamber, Council Headquarters, Eastwood Park, Giffnock, G46 6UG on Thursday, 20 June 2024/2002/ at 2.00pm.

The agenda of business is as listed below.

Yours faithfully

Louise Pringle

LOUISE PRINGLE DIRECTOR OF BUSINESS OPERATIONS AND PARTNERSHIPS

AGENDA

1. APOLOGIES FOR ABSENCE

2. DECLARATIONS OF INTEREST

Members are requested to give notice of any declarations of interest in respect of items of business on the Agenda.

3. CHAIR'S REPORT

4. 2023/24 UNAUDITED ANNUAL ACCOUNTS

Report by Head of Accountancy (Chief Financial Officer)(copy attached, pages 3 -140).

5. CODE OF CORPORATE GOVERNANCE

Report by Director of Business Operations and Partnerships (copy attached, pages 141 – 176).

6. CONSULTANCY EXPENDITURE

Report by Clerk (copy attached, pages 177 – 180).

7. INTERNAL AUDIT REPORT ON PAYROLL

Discussion with HR Manager on Issues Relating to Payroll System.

8. AUDIT AND SCRUTINY COMMITTEE 2023/24 AND 2024/25 WORK PLANS

Report by Clerk (copy attached, pages 181 – 194).

A recording of the Committee meeting will be available following the meeting on the Council's YouTube Channel https://www.youtube.com/user/eastrenfrewshire/videos

This document can be explained to you in other languages and can be provided in alternative formats such as large print and Braille. For further information, please contact Customer First on 0141 577 3001 or email

customerservices@eastrenfrewshire.gov.uk

EAST RENFREWSHIRE COUNCIL

AUDIT AND SCRUTINY COMMITTEE

20 June 2024

Report by Head of Accountancy (Chief Financial Officer)

UNAUDITED ANNUAL ACCOUNTS FOR 2023/24

PURPOSE OF REPORT

1. The Annual Accounts for 2023/24 have been submitted for audit to Ernst & Young and a copy is now attached for consideration by the Audit and Scrutiny Committee.

RECOMMENDATION

- 2. The Committee is invited to: -
 - Note and scrutinise the content of the Annual Accounts for 2023/24.

BACKGROUND

3. The Annual Accounts for 2023/24 have been submitted for audit to Ernst & Young and in line with the Local Authority Accounts (Scotland) Regulations 2014 they are attached as Appendix 1 for consideration by the Audit and Scrutiny Committee. The audited accounts will be submitted to the Audit and Scrutiny Committee later in the year, prior to final Council approval.

REPORT

- 4. The financial position of the Council continues to be satisfactory. In particular, the Accounts show that: -
 - The Council's financial affairs have again been managed within its operational budget, returning departmental budget surpluses totalling £6.878m, much of which were of a one-off nature. This was due to increased income, including interest earned on temporary investment balances (£2.5m), as well as a £2.7m recovery from HMRC relating to a successful VAT appeal dating back to 2006, underspends on staff vacancies (£0.8m), utilities (£1.4m) and catering services (£1.3m). These were partly offset by various items including increased homelessness pressures (£0.6m), and an under-recovery of garden waste income (£0.3m), in addition to a contribution made to HSCP (£0.9m) to assist them with the increasing demand on social care services.
 - The £6.878m was allocated as follows:
 - £1m each to the Repairs and Renewals fund and Capital reserve, which both sit out-with the General Fund
 - £4.2m to various General Fund earmarked reserves, being
 - Modernisation Fund £2m
 - Workforce Restructuring £1m
 - Employee Wellbeing £0.6m

- Community Capacity £0.2m
- Feasibility fund £0.2m
- Get to Zero £0.2m
- £0.678m to be retained in the unearmarked General Reserve, leaving this at 2.3% of the overall net budgeted revenue expenditure (i.e. within the recommended 2-4% range).
- The Council's overall General Fund reserve balances as at 31 March 2024, after the above allocations, total £41.800m and are set out in Note 11 of the Accounts. This is a decrease of £10.314m from last year with reductions in the Service Concessions, Covid and Unspent grants reserves being partly offset by increases in the balances on the Modernisation Fund, Commuted Sums, employee Wellbeing & Development Fund and the general non-earmarked reserve. In total, over £34.4m of General Fund reserve balances are earmarked for specific purposes.
- Capital Expenditure of £46,485k was invested.
- There has been an operating deficit of £97k on the Housing Revenue Account, this
 decreasing the accumulated surplus balance to carry forward as at 31 March 2024 to
 £1,701k.

RECOMMENDATION

- 5. The Committee is invited to: -
 - Note and scrutinise the content of the Annual Accounts for 2023/24

REPORT AUTHOR

Head of Accountancy - Margaret McCrossan

Chief Accountant - Barbara Clark Tel 0141 577 3068

E-mail. Barbara.Clark@EastRenfrewshire.gov.uk

BACKGROUND PAPERS

This report refers to the Council's Annual Accounts for 2023/24.

UNAUDITED ANNUAL ACCOUNTS 2023/24





Management Commentary	4 – 31
Statement of Responsibilities	32
Annual Governance Statement	33 – 39
Remuneration Report	40 – 48
Comprehensive Income and Expenditure Statement	49
Movement in Reserves Statement	50
Balance Sheet	51
Cash Flow Statement	52
Note 1 Accounting Policies	53 – 64
Note 2 Expenditure and Funding Analysis	65
Note 3 Note to the Expenditure & Funding Analysis	66 – 67
Note 4 Accounting Standards that have been issued but have not yet been adopted	67
Note 5 Expenditure and Income Analysed by Service	68
Note 6 Critical Judgements in Applying Accounting Policies	69
Note 7 Assumptions Made about the Future and Other Major Sources of Estimation Uncertainty	69 – 71
Note 8 Comprehensive Income and Expenditure Statement –Items of Income and Expense	71
Note 9 Events After the Balance Sheet Date	71
Note 10 Movement in Reserves Statement – Adjustments between Accounting Basis and Funding Basis under Regulations	72 – 73
Note 11 Movement in Reserves Statement – Transfer to/from Earmarked Reserves	74
Note 12 Comprehensive Income & Expenditure Statement – Other Operating Expenditure	75
Note 13 Comprehensive Income and Expenditure Statement – Financing and Investment Income and Expenditure	75
Note 14 Comprehensive Income and Expenditure Statement – Taxation and Non-specific Grant Income	75
Note 15 Property, Plant and Equipment	76 – 79
Note 16 Heritage Assets	79
Note 17 Heritage Assets: Five Year Summary of Transactions	79
Note 18 Intangible Assets	80
Note 19 Assets Held for Sale	80
Note 20 Financial Instruments	81 – 83
Note 21 Debtors	83
Note 22 Debtors for Local Taxation	84
Note 23 Cash Flow Statement – Cash and Cash Equivalents	84



Note 24 Creditors	84
Note 25 Provisions	85
Note 26 Balance Sheet – Unusable Reserves	85 – 88
Note 27 Cash Flow Statement – Operating Activities	88 – 89
Note 28 Cash Flow Statement – Investing Activities	89
Note 29 Cash Flow Statement – Financing Activities	90
Note 30 Agency Services	90
Note 31 External Audit	90 – 91
Note 32 Grant Income	91 – 92
Note 33 Related Parties	92 – 94
Note 34 Capital Expenditure and Capital Financing	95
Note 34 Leases	96 – 97
Note 36 Private Finance Initiatives and Similar Contracts	97 – 101
Note 37 Impairment Losses	102
Note 38 Termination Benefits	102
Note 39 Pension Schemes Accounted for as Defined Contribution Schemes	102 – 103
Note 40 Defined Benefit Pension Schemes	103 – 109
Note 41 Contingent Liabilities	109
Note 42 Nature and Extent of Risks Arising from Financial Instruments	109 – 113
Housing Revenue Account Income and Expenditure Statement	114
Notes to the Housing Revenue Account	115
National Non Domestic Rates Account	116
Council Tax Income Account	117 – 118
Common Good Fund	119 – 120
Group Comprehensive Income and Expenditure Statement	121
Group Movement in Reserves Statement	122
Group Balance Sheet	123
Group Cash Flow Statement	124
Notes to the Group Accounts	125 – 131
Glossary of Terms	132 – 133



Management Commentary

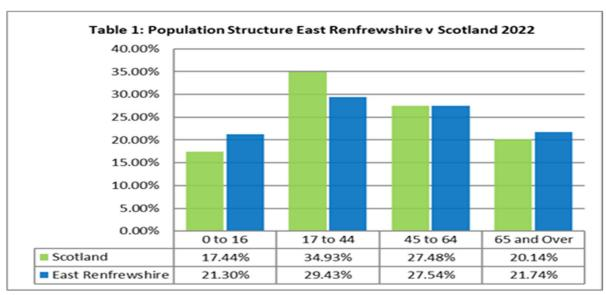
1. Introduction

This statement outlines key messages on the objectives and strategy of the Council and its financial performance during 2023/24 and also indicates issues and risks which may impact upon the finances of the Council in the future.

East Renfrewshire and the local authority

East Renfrewshire is situated to the south of Glasgow. It covers an area of 67 sq miles (174 sq km). The north of the area comprises the urban areas of Giffnock, Newton Mearns, Clarkston, Thornliebank and Barrhead. Each of these settlements has a distinctive character. In the extensive hinterland to the south, lie the villages of Uplawmoor, Neilston, Waterfoot and Eaglesham. Approximately 16% of the area is urban and 84% is rural.

The population of East Renfrewshire at 30th June 2022 was 97,160*. This is our highest ever population, with an increase from 2021 of 0.6%. The 2018 Population Projections show that East Renfrewshire's population is to continue to steadily increase, but at a lower rate than the previous projection. The table below compares the current population of Scotland and East Renfrewshire, and shows that East Renfrewshire has a higher proportion of the population under the age of 16, compared to that of Scotland, as well as a higher proportion of those aged 65 and over.



*Source 2022 Mid-Year Population Estimates, National Records of Scotland

The council provides a wide range of vital services to the public such as schools, social care, highways and footpaths, parks, refuse collection and housing. There are eighteen councillors, across five multi-member wards, representing the interests of the community. The composition of both the council and administration in 2023/24 was 6 SNP, 5 Labour, 5 Conservative and 2 independent, with a minority administration comprising 5 labour and 1 independent. The management of East Renfrewshire was led by the Chief Executive, Lorraine McMillan who retired in the summer of 2023 and has been followed by Steven Quinn on 14 August 2023, who is the fourth Chief Executive of East Renfrewshire Council.

Annual Accounts

The Accounts for East Renfrewshire Council are set out on the following pages in the form of statements which, as certified by the Chief Financial Officer in the Statement of Responsibilities, present a true and fair view of the financial transactions of the Council operating as a going concern



during the year to 31st March 2024. The Accounts are prepared in accordance with the Code of Practice on Local Authority Accounting in the United Kingdom.

The financial statements show the Council's main sources of funding and provide an account of expenditure on service activities. A summary of the Council's Financial Performance is provided later in this Commentary.

The accounts identify two major categories of expenditure, Revenue and Capital. Revenue spending covers the day to day operational expenditure for each service while capital spending covers expenditure on the acquisition, construction and improvement of assets needed to provide services where the benefits will be derived over a number of years.

1. Objectives and Strategy of the Council

East Renfrewshire Council's vision is to be a modern, ambitious council creating a *fairer future with all*. Following an in-depth analysis of need in our communities we have identified 5 ambitious outcomes that we are delivering on with our partners as set out in our Community Plan incorporating Fairer East Ren, our local outcome improvement plan.

Our Outcomes are:-

Early Years and Vulnerable Young People All children in East Renfrewshire experience a stable and secure start to their lives and are supported to succeed



Learning, Life and Work East Renfrewshire residents are healthy and active and have the skills for learning, life and work.



Environment and Economy

East Renfrewshire is a thriving, attractive and sustainable place for businesses and residents.



Safer, Supported Communities

East Renfrewshire residents are safe and live in supportive communities.



Older People and People with Long-term Conditions Older people and people with long-term conditions in East Renfrewshire are valued; their voices are heard and they enjoy full and positive lives.





In order to deliver these outcomes well, we have also identified three capabilities that we need to excel at as a Council, prevention, empowering communities and digital change. These are the focus of our improvement work to maintain our position as one of the best councils in Scotland.

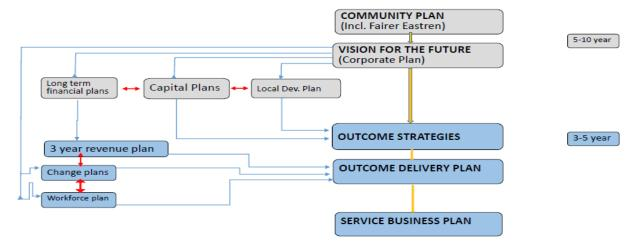


Strategic Planning and Performance Outcomes

The Council has well established strategic planning and performance management arrangements which are embedded into the work of all employees linking our vision, strategic plans and outcomes through to services' improvement plans and employees' roles. All employees are working towards achieving our vision to be 'A modern ambitious Council creating a fairer future with all', with the ultimate aim to make people's lives better.

We have an integrated approach to strategic and operational planning. The diagram below illustrates how our medium and long term strategies and operational plans are integrated.





Our **Vision for the Future** sets out a forward direction and key ambitions for the local area up to 2040. The Council will consider a revised Vision for the Future' A Place to Grow' in September 2024. This vision will provide an overarching strategic framework and robust partnership approach for all future strategies and plans.

Our **Community Plan** (incorporating Fairer East Ren, East Renfrewshire's Local Outcome Improvement Plan) sets out the strategic outcomes and priorities for the Community Planning Partnership. For the Partnership and the Council there are joint strategic outcomes spanning individuals' life stages highlighted above. Link to plan click https://www.eastrenfrewshire.gov.uk/media/8378/Community-plan-2018-to-2028/pdf/Community Plan 2018 V4 FINAL 26 June 1.pdf?m=638029010808800000

Fairer East Ren is the part of the Community Plan focusing on tackling inequalities and closing the gap between communities. In 2020-21 a set of themed transitional plans for Fairer East Ren was approved covering child poverty, inclusive economic recovery, community well-being and connectivity and safe and connected communities.

Our **Outcome Delivery Plan (ODP) 2023/24** builds on Vision for the Future and conveys what the Council is doing to contribute to the delivery of the agreed Community Planning local outcomes as well as a set of organisational outcomes focusing on our customers, employees and our levels of efficiency.

One year updates of Fairer East Ren and the Outcome Delivery Plans were approved at Council in April 2024. Link to plans click here. These plans will be reported on in 2025.

Council Item 09 - 24 April 2024.pdf (eastrenfrewshire.gov.uk)

Our performance

The Council's strategic performance management arrangements include a six monthly cycle of performance review meetings involving the Chief Executive, each Director and service managers, as well as elected members' scrutiny of performance at Council. The annual strategic end year performance report 2023/24 will be considered at Council in September.

*Performance overview Outcome Delivery Plan (2023-24)

*Overview of ODP indicator status



Total: 48

An initial high level analysis of the strategic indicators in the Council's Outcome Delivery Plan (2023/24) showed 31 targets were met, seven indicators had an amber status (where although target was still to be achieved, this was not concerning). Targets for four educational indicators on literacy and numeracy under the Achievement of Curriculum for Excellence framework will be set for the academic year 2023/24 and reported in November 2024. These measures were included for monitoring purposes. A further two indicators were also included to monitor the direction of travel – a national indicator on percentage of adults supported at home who agreed that they are supported to live as independently as possible and a measure on reducing the gender pay gap.

Four indicators were off target and these are discussed below, as well as examples of action being undertaken to achieve the outcomes for our residents, businesses and communities. Absence data for 2023/24 is under review and therefore performance against the indicator will be reported at a later date, when the data is verified.

Despite ongoing budget restrictions and the additional demands still being placed on services overall we performed extremely well across our strategic outcomes including educational attainment, supporting local businesses, providing new affordable housing, improving the energy efficiency of our street lighting, reducing carbon emissions, and maintaining recycling rates above the Scottish average. Further information on progressing our strategic outcomes is listed below.

Strategic Outcome 1 - All children in East Renfrewshire experience a stable and secure childhood and succeed.

Outcome 1 - Indicator status summary

Status	Definition	Number
	On target	2
	Target to be achieved	1
	Off target	2
4	For monitoring purposes	0

East Renfrewshire continues to be the sector leading in Children's Services, supporting parents to provide a safe, healthy and nurturing environment for their families. We continue to see an increase in child protection activity across our teams. Despite an increase in referrals we continue to make

^{*(}provisional data to be approved at Council, June 2024))



decisions in a timely manner ensuring any safeguarding decisions are shared with robust multi-agency safety plans. The ODP measure shows for the second year in a row 100% of children with multi-agency child protection plans have seen an increase in their level of safety at three monthly review periods. The provision of advocacy services to children has improved at 65%, although we are behind target and continue to improve processes to ensure a more consistent offer. Breastfeeding rates in our most deprived (SIMD 1) are continuing to improve, up from 17.9% to 19.2%. We are seeing very low drop off rates for breastfeeding between first visit and 6-8 weeks and we will seek to improve towards our target of 25%.

All eligible children, including those choosing to defer entry to primary 1, are able to access their statutory entitlement of up to 1140 hours of funded early learning and childcare. In seeking to meet their individual circumstances, families have a range of different models and settings to choose from, across both local authority and funded independent provision, including opportunities to access full time hours or purchase additional sessions to meet different commitments, such as employment, training or caring responsibilities.

The Healthier Minds Service, continues to support the mental health and wellbeing of children and young people, with 385 children and young people supported during the year. The service continues to have a significant impact, with 97% of children & young people supported reporting improved mental health and wellbeing (up from 93% last year).

Strategic Outcome 2 - East Renfrewshire residents are healthy and active and have the skills for learning, life and work.

Outcome 2 - Indicator status summary

Status	Definition	Number
	On target	8
	Target to be achieved	4
	Off target	0
	For monitoring purposes	4

East Renfrewshire Council continues to perform at the highest level ranking 1st or 2nd nationally across all measures, meeting our ambition to be one of Scotland's top performing education authorities. In addition, the department continues to perform strongly across all other achievement measures. This performance is achieved very efficiently, ranking 1st in terms of cost per primary and better than the Scottish average on cost per secondary pupil place.

The efforts to tackle the attainment gap between the most and least deprived remains a key focus for the Council. Whilst there continues to be good progress, particularly in pupils achieving national qualifications, the gap in primary attainment continues to be higher than prior to the Covid-19 pandemic. Through the effective use of Pupil Equity Funding by schools, with support from the Education Department, and through the use of Strategic Equity Funding, the department is taking forward a range interventions in place to achieve ambitious stretch aims in place.

The participation rates amongst young people remains the highest level nationally, with 97.7% of 16-19 year olds participating. The proportion of school leavers (latest data) entering positive destinations was 98.7% the highest to date and well above the national average of 95.9%, demonstrating the strong partnership approaches in place between schools, the Developing the Young Workforce team and Skills Development Scotland

Attendances at sports/leisure centres and library visits are increasing and East Renfrewshire Culture and Leisure Trust (ERCLT) are continuing to see growing numbers of residents participating in leisure



activities and people using libraries. Our citizens' panel respondents' on perceptions of their own levels of participation in fitness activities have reduced. ERCLT are working hard with customers to understand their needs. Gym membership increased by 13% in 2023/24.

Strategic Outcome 3 - East Renfrewshire is a thriving, attractive and sustainable place for businesses and residents

Outcome 3 - Indicator status summary

Status	Definition	Number
	On target	8
	Target to be achieved	1
	Off target	0
	For monitoring purposes	0

East Renfrewshire Council continues to work with partners to ensure East Renfrewshire remains a thriving, attractive and sustainable place for businesses and residents. A focus has been to assist those furthest from the labour market into sustainable employment, training or education as well as helping increase footfall in our town centres by encouraging people to shop local via the Scotland Loves Local initiative and our Shop Local campaigns. We continue to provide a wide range of support and advice services in relation to town centre resilience, business survivability and growth and support to those looking for work or better paid work. In 2023/24 there was enhanced grant funding offered to local businesses to help develop and strengthen new and existing businesses based and trading within East Renfrewshire, 79 were supported in 2023/24 through the provision of grants valued at £453,845.

Although there has been some underspend in the City Deal budget (off target) due to delays in two projects involving third parties, there has been progress in other regeneration projects. The Placed Based Investment Programme in 2023/24 funded over £475,000 in local regeneration projects which included the creation of a new outdoor community space at The Auchenback Resource Centre, further upgrades to Eaglesham Scout Hall, improvements to the Netherlee to Stamperland walkway and the creation of 'community hub' at Crookfur House. Recycling rates decreased slightly in 2022/23 (58.1% to 56.0%) placing East Renfrewshire as the 3rd top recycling council in Scotland. This figure remains well above the national average of 43.3%.

The 2023/24 Citizens' Panel returned a 5% increase (91%) of respondents rating our parks and open spaces positively. We completed a range of projects in 2023/24 to improve the quality and ensure variety in the type of open space, play and sports facilities available to residents, including new tennis courts at Cowan Park and upgrading of play parks throughout the area.

Our Council target of building 270 new affordable homes (cumulative Local Housing Strategy target 2017-2023) has been exceeded with 413 being completed. 69 new affordable homes were brought into supply in 2023/24, with almost 80% of these units being new build homes for social rent. There remain challenges with the delivery of homes due to market conditions, the availability of land, labour and the rising costs of materials, however, there are a further 119 new affordable homes for social rent expected in 2024/25 - 2025/26. £3.3m has been invested in capital programme improvements for our tenants during 2023/24, covering a range of works including new windows, kitchens, door entry and heating system upgrades.

Our Capital Improvement Programme continues with the additional investment of £3m per year up to and including 2023/24 in our road network. This aspect of the Capital Plan has now been extended to 2028/29 as part of the 2023/24 approved budget and the annual investment has increased to £3.5m per annum. 38 carriageway and 12 footway resurfacing schemes were completed in 2023/24,



with assessment and prioritisation of schemes being based on agreed criteria. Our programme of replacing our street lighting lanterns with LEDs continues with 95% completed, helping to reduce our carbon footprint by 35 tonnes. Overall, the Council's operational emissions reduced by 8% in 2022/23.

We continue to improve the active travel infrastructure across the council with improvements to A77 Ayr Road South and junction upgrade at Malletsheugh, which was delivered alongside road resurfacing works. Utilising funding from Transport Scotland and SPT, £600,000 of targeted infrastructure and road safety improvements were carried out to improve road crossing provision, footway widening and junction upgrades. During 2023/24 the Local Transport Strategy 'Main Issues' consultation was completed. This will set the context for a new transportation plan for the area. We played a supporting role to the Climate Clyde Forest (the regional initiative to increase tree canopy cover). The £2.7m Levern Restoration project has restored a large area of derelict land in Barrhead town centre by relocating the river to create waterfront openspace, safe routes to school and increased flood capacity to mitigate climate change.

Strategic Outcome 4 - East Renfrewshire residents are safe and live in supportive communities

Outcome 4 - Indicator status summary

Status	Definition	Number
②	On target	4
	Target to be achieved	1
	Off target	2
	For monitoring purposes)	0

East Renfrewshire remains one of the safest places to live in mainland Scotland and we work with our partners to maintain communities' safety. Data on noise complaints dealt with by community wardens showed a reduction from 9.7% to 8.9% on the proportion of repeat calls from customers who had reported anti-social issues. This is improving trend down from 10.4% in 2021/22, as we work to meet our challenging target of 8%. This year our targeted youth work programmes focussed on risk-taking behaviour, helping reduce anti-social behaviour in Barrhead. There was also an ongoing programme of street work in 4 areas engaging with 2,727 young people. This also includes weekend detached youth work services.

During 2023/24 there was a continued focus on building strong, resilient communities to respond to the challenges of increased cost-of-living. Budgeting events took place across our communities £170,000 was committed from the Covid Humanitarian fund to support communities in pandemic recovery. Across Eaglesham, Busby, Mearns Village, Thornliebank, Neilston and Barrhead £150,000 was awarded to 97 local projects voted by 2085 residents. An additional 604 residents voted to award 12 Food Growing initiatives.

Alcohol and drug treatment support is often responding to very complex issues, and journeys are person-centred. Those in our community who are experiencing harm from alcohol and drug use, 4% moved from treatment to recovery. This is off target (7%) and a slight reduction from 5% in the previous year. However, we continue to perform ahead of target for access to support, with 93% of people accessing recovery-focused treatment within three weeks. During 2023/24 we delivered 568 'alcohol brief interventions' in community settings such as libraries, health centres and leisure centres.

Positive performance on the measures in outcome four, show that residents continue to be protected from harm and abuse. Women's' Aid East Renfrewshire reported of 100 reviews with the people they



support, 93% reported improvements in safety and wellbeing outcomes. For the past six years, 100% of individuals identified as being at risk of harm have had a protection plan put in place.

Strategic Outcome 5 - Older people and people with long term conditions in East Renfrewshire are valued; their voices are heard and they enjoy full and positive lives

Outcome 5 - Indicator status summary

Status	Definition	Number
	On target	6
	Target to be achieved	0
	Off target	0
	For monitoring purposes	1

Despite continuing demand pressures on HSCP services we remain committed to supporting older people and people with long-term conditions to live independently. During the year there was an increase in the number of people whose care needs have reduced following a period of reablement; 64%, up from 48% last year and ahead of target (60%). Performance for supporting older people and those with long-term conditions to live safely and independently in communities is positive. Latest data shows that 97% of individuals aged 65+ live in housing rather than a care home or hospital. We also see a high percentage of individuals reporting their 'living where you/as you want to live' needs met at 91% (up from 89% last year and ahead of our 90% target). There has been a slight decrease in the percentage of people aged 65 or over with long term care needs receiving personal care at home although we continue to meet our target.

We aim to ensure that our unpaid carers are valued and their wellbeing needs are met. During the year there was an increase in the proportion of unpaid carers reporting that their quality of life for carers needs are being met at 85%, up from 80% and above target. HSCP colleagues are working closely with East Renfrewshire Carers' Centre to identify and support all unpaid carers including those who are part of the local workforce. A new Carers' Strategy for East Renfrewshire was launched during the year. The strategy sets out how we will meet the needs of carers and promotes the use of Self-Directed Support options to meet carers' eligible needs particularly in relation to carers' short breaks. The HSCP commission East Renfrewshire Carers' Centre to be the main information and advice service for carers. The Carers Centre have a key role, leading many of the activities that will deliver the strategic priorities of the Carers Strategy. The strategy also promotes the use of the HSCP Talking Points network to provide support to carers embracing the principles of prevention and early intervention.

Organisation Outcomes - Customer, Efficiency, People

Organisation Outcome - Indicator status summary

Status	Definition	Number
	On target	3
	Target to be achieved	0
	Off target	0
	For monitoring purposes	1

^{*} Absence indicator not included as data under review.

We have three organisational outcomes under the themes of Customer, Efficiency and People in the ODP. These focus on how we are delivering for our customers, supporting our staff and ensuring all our resources are managed efficiently. Initial findings from our latest Citizens' Panel survey show



more respondents (65%) were satisfied with Council services, this is 2% up from the previous year and on target. Full results from the Citizens' Panel will be available later in the year. For our customers, our EastRen platform, which offers a more customer focused and streamlined online experience, has now over 21,000 subscribed residents, a 21% increase from last year. Over 97% of birth and marriage appointments were made online, up from 93% last year.

In these challenging times when budgets are strained it is essential that all our assets are managed efficiently. We maintained our robust approach to financial planning and had effective monitoring in place. In 2023/24 we closely monitored the impact of major challenges including homelessness and increased demand for social care services, on our revenue budgets. Overall, despite these pressures we managed to return an in-year surplus on our budget position.

Public Performance Reporting

For more information on how the Council is performing, including trend data, planned activities, targets, and benchmarking information visit:-www.eastrenfrewshire.gov.uk/performance

Workforce Planning

Our People vision is to have engaged employees who are motivated to deliver quality services for our customers. We aim to deliver this through:

- Engaged, empowered and resilient employees
- An ambitious skilled workforce who deliver customer satisfaction
- An organisation that promotes and values equality, diversity, inclusion and belonging
- Inspirational and effective leaders at all levels

This is documented in the Council's People Strategy. Workforce planning is essential to ensure we have an ambitious, skilled workforce who deliver customer satisfaction. It is a core business process which aligns changing organisation needs with people strategy.

The Council's Workforce Plan is aligned with our budget planning. A single year budget has been set for 2024/25 and it is hoped to return to a multi-year process in future years. Planning over a longer period allows for better prediction of potential changes to workforce shape and size and allows time to plan appropriately for these changes to the workforce.

We are focused on developing our workforce, supporting our employees' health and wellbeing, valuing equality and the advancement of diversity, recruiting, retaining and developing employees with the correct skills and making the best use of technology and iterating the way we work to support our local residents.

We continue to ensure that we have the appropriate number of Local Government Employees and Teachers with the correct qualifications, registration and skills in the correct roles. During these challenging financial times we continue to review our structures and operating models to introduce and establish more cross-functional and collaborative working to improve resilience. The Council is currently offering Voluntary Redundancy to employees in specified service areas to support the required budget reductions. It has been challenging getting the appropriate resource in place at times and services have been supported with higher than normal levels of recruitment activity. The Council is currently experiencing increased turnover rates making it difficult to recruit and retain candidates in certain areas.

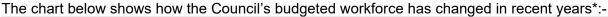
The financial plan now set out for 2024/25 indicates a Council budget shortfall of £11.992m. After applying £5.777m of reserves and a £3.148m Scottish Government contribution to support a Council

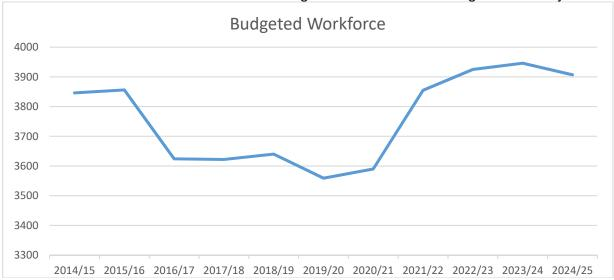


Tax freeze, savings of £3.067m are needed across Council services and it is estimated that there will be a reduction of up to 60 full time equivalent from the current Council structure. There are further savings to be taken by the IJB (Integration Joint Board) and Leisure Trust and decisions will be agreed through their governance routes if there is any impact on workforce. We have continued to manage reductions through natural turnover and voluntary early retirement and redundancies and a commitment has been made that this approach will continue for 2024/25.

The council has a workforce plan in place and the Workforce Plan is currently undergoing its annual review to reflect the current position, the workforce requirements to deliver the Council's outcomes and support employee development and training required.

Due to the Council's programme of efficiency reviews 44 employees took the option of voluntary redundancy or other packages in 2023/24 This resulted in an in year cost of £2.89m with an average payback period of under 1.5 years.





^{*}The decrease in staff between 2015/16 and 2016/17 is due to the transfer of staff to East Renfrewshire Culture & Leisure Trust which commenced on 2 July 2015 and the increase over the last two years reflects the rolling out of the Early Learning and Childcare 1140 hours initiative.

Consultation and Communication with Workforce

East Renfrewshire Council has in place employee governance arrangements to ensure its employees are well informed, involved in decisions, appropriately trained, treated fairly and consistently and provided with a safe environment. The Council engages with employees via surveys and focus groups to seek views in addition to regular consultations with staff and trade unions.

Regular meetings are held with the Trade Unions and the Communications team posts updates on the Council's internal website along with the Chief Executive and Director bulletins.

2. Financial Planning, Monitoring and Performance in 2023/24

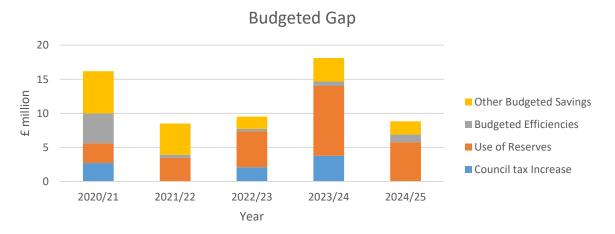
Budget Process

Following our successful previous multi-year budget approach, the Council undertook extensive community engagement, during autumn 2022, on setting its budget for future financial years. Reflecting on that engagement, together with the responses from our annual Citizens' Panel and the 2022 survey on the humanitarian impact of COVID, the budget for 2024/25 was set on 28 February 2024. It was decided not to agree an indicative budgets for 2025/26, however, due to the lack of detailed information from the UK and Scottish governments in relation to these years. We hope that



government budget information released later in 2024 will permit us to resume multi-year budget setting from 2025/26.

The Council has had to make significant budget savings for a number of years in order to ensure that it complies with its statutory requirement to set a balanced budget whilst meeting the needs of residents. A total of £31.23m budget savings has been approved for the most recent 5 year period covering 2020/21 to 2024/25. In addition, both Council Tax increases and the use of reserves have been used to balance the budget gap over this period. For 2023/24 the approved savings totalled £4.11m and the vast majority of these was achieved. The exception was the anticipated £440k of increased income from the introduction of garden waste uplift charges. Demand was much lower than forecast, resulting in a shortfall of £270k which had to be adjusted for in the 2024/25 budget plans.



Capital plans have also been agreed for the General Fund and Housing, covering the period 2024/25 to 2033/34.

Budget Monitoring

The Council closely monitors expenditure and income against revenue and capital budget plans throughout the year. Standard reports showing revenue expenditure and income to date against budgets are provided to managers every four weeks with individually tailored reports and online information also available as required. Elected members consider revenue monitoring reports and detailed variance information at Cabinet four times per year with all reports providing year-end forecasts. Financial and physical progress on each capital project is also reported to Cabinet four times per year. Copies of these reports are available on the Council's website: www.eastrenfrewshire.gov.uk

Revenue Budget Performance

General Fund Revenue Balance

The Council's financial performance is presented in the Comprehensive Income and Expenditure Statement, which can be found on page 49 and has been prepared using International Financial Reporting Standards. To show the net position of the Council, it is necessary to adjust the Comprehensive Income and Expenditure Statement for statutory items that require to be taken into account in determining the position on the General Fund and Housing Revenue Account for the year. These are summarised in the Movement in Reserves Statement on page 50.

An Expenditure and Funding Analysis reconciles adjustments between the Council's financial performance under the funding position and the deficit on the Provision of Services in the



2024/pdf/Council Item 10 - 28 February 2024.pdf?m=1713447850013

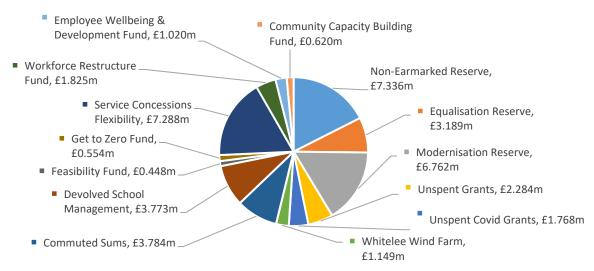
Comprehensive Income and Expenditure Statement. The Expenditure and Funding Analysis can be found in Note 2 and the Expenditure and Income Analysed by Service in Note 5.

The overall balances on the General Fund reduced by £10.314m to £41.8m at the end of the year. The aims and governance arrangements for the Council's reserves are set out in the Council Reserves Policy which was most recently updated on 28/02/2024 https://www.eastrenfrewshire.gov.uk/media/10099/Council-Item-10-28-February-

The General Fund is split over a number of earmarked funds which are adjusted annually to take account of the following factors:-

- (i) Non-earmarked Reserve: To ensure that the General Reserve is adequate to provide against unforeseen expenditure, which may arise. The Council's aim where possible is for the unallocated general fund balance to be equivalent to 4% of annual budgeted net revenue expenditure and to hold a minimum level of around 2%. The actual balance for 2023/24 was 2.3% (2022/23 2.3%)
- (ii) **Equalisation Reserve**: To earmark funding to equalise future PFI/PPP payments, as future grant levels will be below payment commitments in the later years of the schemes.
- (iii) **Modernisation Fund:** To earmark funding to enable the upfront investment required to drive forward the Council's Digital Transformation Programme.
- (iv) To earmark funding from Unspent Grants, Whitelee Windfarm, Commuted Sums and Devolved School Management,
- (v) Feasibility Fund: To earmark funds for feasibility studies to be carried out on potential capital projects.
- (vi) Get to Zero: To enable transformation work to commence on the Council's Get to Zero programme towards its carbon reduction targets
- (vii) Service Concessions Flexibility: To earmark funds from writing off the debt in service concession projects over the life of the asset instead of the life of the contract
- (viii) Workforce Restructuring Fund: To ensure that the Council can adjust its staffing structures to enable future budgets to balance.
- (ix) Employee Wellbeing & Development Fund: To invest in employee wellbeing and development, to help address issues arising from staff wellbeing surveys; to develop skills and learning opportunities for existing staff.
- (x) Community Capacity Building Fund: To ensure long term investment in our local communities, to build capacity; skills; support place-making and build on the positive assets of our local people.

The pie chart below shows the total amounts held within these funds, further information can be found in Note 11.





Investment in the Future Reserve

In setting the budget for 2024/25, the Council recognised significant financial challenges ahead and established this reserve to hold funding available from a short-term reduction in Strathclyde Pension Fund employers' contributions. Aligning with the Council's Vison for the Future, these monies will be used to benefit the Council in the coming years either by allowing more time to develop recurring savings, investing in projects that will produce future savings or developing the Council's staff.

Budget Performance

	Actual	Approved Budget	Over/(Under) Spend
	£'000	£'000	£'000
Net Cost of Services	279,882	280,455	(573)
Contribution (to) /from Earmarked	10.000	40.000	764
Reserves (per note 11) Capital Financing Costs	10,992 4,897	10,228 4,911	764 (14)
, ,	295,771	295,594	177
To be met by Govt. grants and local taxation	295,771	290,094	177
Aggregate External Finance	(222,633)	(222,652)	19
Council Tax	(62,824)	(62,714)	(110)
Total Funding	(285,457)	(285,366)	(91)
(SURPLUS)/ DEFICIT FOR THE		_	
YEAR	10,314	10,228	86

During 2023/24 the overall balances on the Council's General Fund reduced by £10.314m (2022/23 £5.925m increase). This is comparable with the budgeted position of a reduction of £10.228m in year as analysed above, and represents a difference of only £0.086m from the planned year end position on the overall General Fund.

Council services produced a £6.9m in-year surplus, much of which was of a one-off nature. This was due to increased income, including interest earned on temporary investment balances £2.5m, as well as £2.7m recovery from HMRC relating to a successful VAT appeal dating back to 2006, underspends on staff vacancies £0.8m, Utilities £1.4m and the Catering Service £1.3m. These were partly offset by various items including increased homelessness pressures £0.6m, and an under-recovery of garden waste income £0.3m as well as a contribution made to HSCP £0.9m to assist them with the increasing demand for social care services.

This permitted the transfer of £1.0m to the Repairs & Renewals Fund and £1.0m to the Capital Reserve, both of which are accounted for out with the General Fund. A further £4.2m was transferred to earmarked reserves within the General Fund, with the balance of £0.7m retained in the Council's unallocated General Fund reserve.

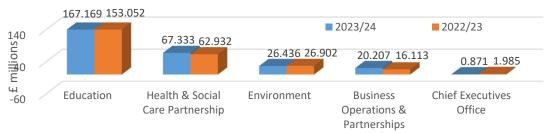
Before accounting for the allocation of the above £4.2m there had been a net overall unbudgeted reduction of £5.0m in these General Fund earmarked reserves, with the largest factor in this reduction being the continued utilisation of the Covid-19 reserve, £6.8m.

This net movement of £0.8m on the General Fund earmarked reserves is largely offset by the £0.7m increase in the unallocated General Fund reserve explaining the £0.086m in the above table.

When the reduction of £10,314k, shown above, before the budgeted application of reserves, is considered with the Housing Revenue Account deficit of £97k (see Movement in Reserves Statement), it equates to the total surplus of £10,411k, as stated in the Expenditure and Funding

Analysis (Note 2). The graph below shows the net expenditure across Directorates, also as shown in Note 2.

Net Expenditure across Directorates

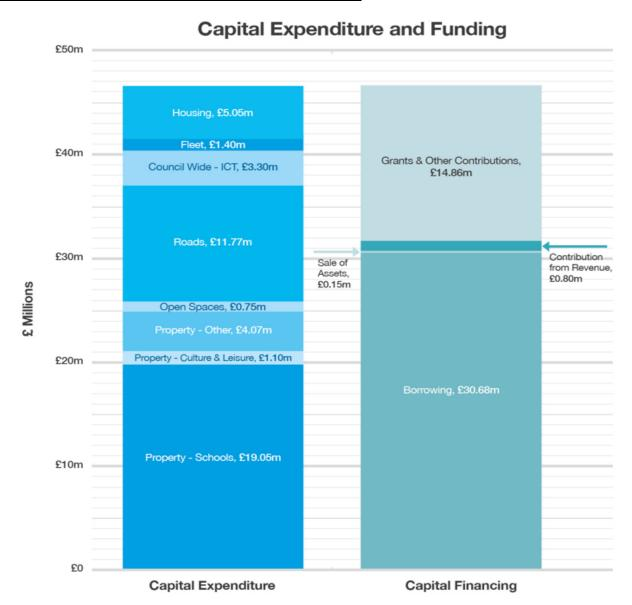


Housing Revenue

The Housing Revenue Account Comprehensive Income and Expenditure Statement and the Statement of the Movement on the Housing Revenue Account balances are shown on page 114. These accounts deal with transactions in respect of managing the Council's housing stock, which cannot be subsidised by the Council. The opening balance of £1,798k has been decreased by an operational deficit of £97k to give a year-end balance of £1,701k.

Capital Budget Performance

The impact of the Middle East conflict and war in Ukraine interrupted progress on the Council's capital schemes in 2023/24, however the final Council budgets (as approved on 7 March 2024) for capital investment in both the General Fund and the Housing Revenue Account totalled £50.801m, with 91.5% of this being delivered. It should be noted that as these capital programmes are part of a longer term plan, it is expected that there will be movement in spend across the years and that projects not delivered in year will be completed in forthcoming financial years. The diagram below identifies the key areas of spend in 2023/24 and how these were funded. Further details are provided in Notes 15 to 19.



Balance Sheet

The Balance Sheet summarises the Council's assets and liabilities as at 31 March 2024 and explanatory notes are provided. The net worth of the Council has decreased by £151,775k from £867,905 as at 31 March 2023 to £716,130k as at 31 March 2024. The major movements are set out below:

		31 March 2024 £000	31 March 2023 £000	Movement £000	Main Reason
Long Te Assets	erm	930,030	1,067,180	(137,150)	The decrease is mainly due to a reduction in the Pension asset on the Balance sheet reflecting the requirements of IFRIC 14, further details on which are given in Note 40. In-year valuations on the Council's assets also impacted on the overall reduction
Current Assets		60,524	93,038	(32,514)	The total of cash equivalents and short term investments have decreased due to both capital & revenue cash flows.



Current Liabilities	(55,525)	(70,799)	15,274	Due mainly to the movement in short term creditors (see note 24)
Long Term liabilities	(218,899)	(221,514)	2,615	Due mainly to the decrease in the PPP finance lease, in- line with the financial model.
Usable Reserves (excluding those related to Covid-19)	(67,104)	(55,909)	(11,195)	This reflects a decrease in unspent grants during the year (see note 11 for details) as well as a planned spend from the Service Concessions Flexibility fund. Offset by savings made by Council services which have been transferred to earmarked reserves and capital income received in 2023/24 that was saved in the Capital Reserve to help manage the ambitious capital programme in future years
Usable Reserves – Covid-19 only	(1,768)	(8,562)	6,794	This reflects the unspent covid-19 grants which forms part of the General Fund Reserve. The decrease is due to the spend on the reserve during 2023/24, leaving a balance for planned spend in 2024/25
Unusable Reserves	(647,258)	(803,434)	156,176	Reflecting the decrease in the Pension Reserve asset and an in-year revaluation of assets (See Note 26)

Pension Liability

The common position for employers participating in the Strathclyde Pension Fund is that the IAS19 calculation, based on a snapshot valuation as at 31 March 2024, discloses an asset, in line with that reported in the previous year. However reserve balances can fluctuate significantly year on year and the table below shows the Council's pension asset/ (liability) over the last three years:-

	2023/24	2022/23	2021/22
	£000	£000	£000
Pension Asset / (Liability)	(16,886)	114,498	(50,357)

The net asset arising from the Council's involvement in the defined benefit scheme totals 178,626k at 31 March 2024 (£160,463k: 2022/23). The main movement this year can be attributed to strong investment returns (9.9% was achieved compared to an expected accounting return of 4.75%), a decrease in the CPI inflation assumption which serves to decrease the value of the obligations, changes to the demographic assumptions and the improved outlook for corporate bond yields resulting in a higher discount rate. This was offset by a significantly higher increase in Pensions from that built into the obligations at the start of the period along with the funding valuation remeasurement at 31 March 2023.

However this improved position has been limited to £nil in line with the accounting requirement of IFRIC 14: to limit the recognition of a pension asset to the extent to which the Council can recover the benefits through either refunds or reduced contribution. As the Council is not able to withdraw from the scheme or recover funds directly, the asset is therefore limited to the forecast reductions in contributions as compared to the forecast future service costs. The unfunded obligations of £16,886k are shown on the balance sheet.

The appointed actuaries, who provide the above analysis, remain of the view that the asset holdings of Strathclyde Pension Scheme and the contributions from employees and employers provide sufficient security and future income to meet future pension liabilities.

Further detail on pension estimates is included in Note 40.



Treasury Management

The Council's net borrowing increased by £25.899m during the year. This reflects the internal funding of the capital programme and the repayment of borrowing and lease finance as shown in the Balance Sheet as follows:-

	31 March 2024 £000	31 March 2023 £000	Movement £000
Long Term Investments	243	247	(4)
Short term Investments	-	4,999	(4,999)
Cash & Cash Equivalents & Bank Overdraft	35,640	62,281	(26,641)
Short Term Borrowing	(16)	(377)	361
Short Term Finance Lease	(5,567)	(5,368)	(199)
Long Term Borrowing	(127,623)	(127,639)	16
Long term Finance Lease	(62,565)	(68,132)	5,567

The Council's borrowing strategy is prepared in accordance with the Code of Practice on Treasury Management in Local Authorities. Further details are provided at Note 42. The Council regulates its capital spending limits within a prudential framework recommended by CIPFA and endorsed by the Scottish Government. Each year, the Council approves its capital financing requirement (CFR) for the forthcoming year, as part of the Treasury Management Strategy. The CFR is a prudent assessment of the external borrowings for capital investment purposes that are affordable and sustainable over the longer-term. The Council's external debt (including Finance leases) at the year-end was £195.02 million (excluding effective interest), made available to the Council from various sources, the most significant of which was from the Public Works Loans Board. This compares with the CFR of £256.271 million (see Note 34) and demonstrates that external borrowing has only been undertaken for capital investment purposes which is reflective of the Council's Treasury Management Strategy to make use of internal funds and to minimise the exposure to investment risk. The Council's Treasury Management Strategy Report for 2023/24 can be found:

Treasury Management Strategy Report 2023/24

https://www.eastrenfrewshire.gov.uk/media/8795/Council-Item-06-

iii-1-March-2023/pdf/Council Item 06iii -

1 March 2023.pdf?m=1677174857227

Provision and Write-offs

The Council has provided £1.887 million in the Balance Sheet for eventualities which may have an impact on the financial position of the Council and the reasons for the provisions made are outlined in Note 25.

There was a write-off against bad debt provision during the year of irrecoverable debt due to the Council of £356.8k for Council Tax, £129.67k for Non-Domestic Rates and £224.5k of other debts which were approved by Cabinet.



Key Financial Ratios

The following table provides information regarding the financial performance of the Council in 2023/24

and the affordability of its ong	Commentary	2022/23 Actual	2022/23 Actual
Reserves			
Uncommitted General Fund Reserve as a proportion of Annual budgeted Net Expenditure	Reflects the level of funding available to manage financial risk/unplanned expenditure. The Council's Reserves Policy is to aim where possible for 4% of the current year's budgeted net expenditure. More information is provided in the General Fund Revenue Balances section above.	2.3%	2.3%
Movement in the Uncommitted General Fund Balance	Reflects the extent to which the Council is using its Uncommitted General Fund Reserve.	10.2%	(43.4%)
Total useable Reserves as a percentage of Council Annual Budgeted Net Expenditure	This indicator reflects all useable reserves including those earmarked (e.g. Unspent covid-19 grants to cover unfunded covid-19 pressures in 2024/25), as a percentage of the Council's net budgeted expenditure. Details of the useable reserves can be found in note 11	21.9%	22.3%
Council Tax			
In-Year collection rate	Reflects the Council's effectiveness in collecting Council Tax debt and financial management. The Council continues to achieve high collection levels despite the current economic climate and its effect on the local economy.	97.55%	97.55%
Ratio of Council Tax income to Overall Level of Funding	Reflects the Council's capacity to vary expenditure by raising Council Tax income, the only principal source of finance within Local Authority control.	22.0%	21.7%
Financial Management	,		
Actual Outturn as a percentage of Budgeted Expenditure (net of the Covid-19 reserve)	How closely expenditure compares to the budget is a reflection of the effectiveness of financial management. This indicator is based on the format of the budget monitoring as reported throughout the year. More details	97.13%	93.7%
Actual contribution (to)/from Unallocated General Fund Balance as a percentage of Budget.	are provided in the Revenue Budget Performance section above.	(0.22%)	1.83%
Treasury Management			
Financing Charges on the Council Tax	The amount the Council has paid, including principal, interest and expenses to meet the cost of capital investment and the interest rate applied.	£4.897m	£6.728m
Financing Charges on the Housing Rents	In 2023/24 the Scottish Government gave the Council £3.555m (£2.238m 2022/23) to help fund the Revenue	£5.132m	£4.414m
Average Loans Fund Interest Rate	budget. This was provided as a capital grant and was used, in line with the Code of Practice, to reduce the Financing Charges on the Council Tax which in turn released budget to fund the pay award. This explains the year-on-year reduction in Financing Charges.	3.89%	3.34%



Ratio of Financing Costs to Net Revenue Stream – General Fund	Demonstrates how much of the General Furbudget is committed to support borrowing. Toost of borrowing is affordable and fits with tomedium to long term financial strategy. For comparison this excludes the Scottish Gove of £3.555m capital grant above.	6.6%	7.2%	
Ratio of Financing Costs to Net Revenue Stream – Housing Revenue Account	Demonstrates how much of the Housing Reis committed to support borrowing	venue budget	33.7%	31.5%
Debt/Long-term Borrowing		2023/24 Estimate	2023/24 Actual	2022/23 Actual
Capital Financing Requirement (CFR) for the current year	External debt levels are less than the CFR. This demonstrates that borrowing is for capital investment purposes only.	£304.873m	£256.271m	£235.686m
External Debt Levels for the current year		£253.770m	£195.020m	£200.754m

Review

The Council's affairs have again been managed within its overall operational budget (see budget performance section above) with increased returns on investments, an historical HMRC VAT appeal and Directors again taking action to avoid non-essential spend during 2023/24, particularly on staff vacancies and supplies. These give the Council more flexibility to address the significant financial difficulties and uncertainties in coming years.

Additional Covid-19 cost pressures of £6.8m encountered during the year were covered by the use of the Unspent Covid-19 Grants Reserve carried forward from 2020/21. These pressures impacted directly on Council funded services in terms of additional costs including staff costs and other measures to address recovery from the pandemic. A total of £1.768m remains in the Council's Covid-19 reserve at 31 March 2024 and is available to address further planned recovery measures in 2024/25.

During the year major investment in Education continued with the first-ever nursery class at St. John's primary school and a family centre being created at the Calderwood Lodge and St Clare's joint campus. For children who require some additional support, new classrooms opened at Carolside primary and Isobel Mair School.

In addition, the Council has opened excellent new facilities for staff and pupils at Neilston and St Thomas's primaries and the Madras family centre which was the single biggest education project in seven years.

Work by the Health and Social Care Partnership has also progressed with inspectors praising the work of staff in our adult support and protection services who have helped keep residents at risk of harm safe.

Work also began on a City Deal project to create an impressive waterfront promenade alongside Balgray Reservoir which will make it safer and easier to visit the Dams to Darnley Country Park. Further City Deal projects also progressed as part of a major £44m regeneration programme across the Council as part of our ten year capital investment plan.

In Maidenhill ongoing work on building more council houses as a result of an agreement with a private developer will allow more council houses to be handed over to tenants in the current and forthcoming year.



Improvement has also continued with the neighbourhoods across East Renfrewshire continuing to benefit from the £15m extra capital investment first announced in 2019 to fund a five-year programme of road resurfacing. This has now been extended by £17.5m to continue with roads improvements until 2028/29.

3. Key Risks and Financial Outcomes

The Council maintains a Strategic Risk Register, reviewed weekly by the Corporate Management Team (CMT) and reported twice yearly to the Audit and Scrutiny Committee. The report presented on 28 March 2024 can be found here: Review of the Strategy Risk Register and Risk Management Process https://www.eastrenfrewshire.gov.uk/media/10199/Audit-Scrutiny-Item-05-28-March-2024/pdf/Audit-Scrutiny-Item 05 - 28 March 2024.pdf?m=1711030063120

The Council monitors risks closely using a RAG approach, seeking to mitigate them so as to deliver its strategic aims. Risks are given a score from 1 to 4 for both likelihood and impact, with the product for each risk therefore ranging from 1 to 16. Risks scored below 6 are regarded as green, those between 6 and 9 as amber and those scoring higher as red. Risk registers are also maintained at departmental level and for major projects. Risks with a score of less than 6 are reported only on departmental or project risk registers.

In common with all other organisations, we are affected by the current challenging conditions. Key risks for the Council are listed in the table below, all of these representing risks originally categorised as red, but which have been reduced to amber by our mitigating actions. Demographic pressures, financial constraints, interruptions to services, and the impact of the Covid-19 pandemic continue to present risks to the Council's operations, whilst the risk of cyber-attack has been raised from "medium" to "high". New risks in relation to the sufficiency of local housing supply and the potential disruption to electricity and telephone networks have also been added to the register.

KEY RISKS AND UNCERTAINTIES					
Risk	Mitigating Actions				
Demographic pressures (risk score 8), particularly in relation to school pupils, people with Additional Support Needs and the elderly, cannot be accommodated within the Council's available financial and property resources.	The Council updates its demographic forecasts annually and these are used to inform both revenue and capital plans. Services are reviewed and redesigned with a view to increasing efficiency, and joint working across departments (e.g. Education, HSCP, Housing, Property and Planning) ensures focus on the most strategic issues.				
restrict the Council's ability to provide the required range and quality of services, due to settlements not providing full funding for inflation and new burdens while increasing ring-fencing of grants and limiting local flexibility. Forecasts of grant for the coming years indicate continuing reductions. Issues relating to the cost of living, climate change/Get to Zero and the wars in Ukraine and the middle east may exacerbate financial pressures.	Medium to long term financial plans, budget scenario planning, a return in future years to a multi-year budget setting approach, utilisation of fiscal flexibilities and close revenue and capital budget monitoring all assist in mitigating this risk. Finanacial Planning 2024-2030 https://www.eastrenfrewshire.gov.uk/media/10100/Council-Item-11-28-February-2024/pdf/Council Item 11 - 28 February 2024.pdf?m=1708689607127 A focus on efficiencies, service reviews, the Council's ambitious transformation programme and lobbying of Government are also used to reduce the threat.				



Interruptions to Services (risk score 9) arising from building closures or systems/equipment/ supplier failures may result in loss of services, income and reputation.	Long term capital planning is in place and the Capital Investment Strategy and Capital Plan reviewed annually. IJB review of commissioning and service planning. Business continuity plans are also maintained.
Lack of affordable housing (risk score 8) may prevent the Council from meeting its statutory homelessness duties and providing sufficient units for wider local housing needs	Housing plans and homelessness policies reviewed. Partnership working to assist in addressing homelessness. Ongoing investment in both new build and purchased housing units.
Cyber Attacks (risk score 9) are an increasing threat to both the private and public sectors and could disrupt Council services and cause loss of data, money and reputation.	Council Information Security Officer ensures defences are up to date through liaison with national bodies and the annual provision of mandatory staff training, test and campaigns.
UK General Election (risk score 8) as this must take place by January 2025 and only 6 weeks' notice is required, this could result in intense short term pressure on Council resources	Key staff are experienced and have procedure notes, national training and guidance available

The Council's financial and outcome delivery plans are being updated to take account of the above risks and revised budgets, savings proposals and service plans will be agreed as the Council is approaching these difficulties as a part of a longer term financial strategy. This is set out in the Financial Planning paper approved by the Council on 28 February 2024 as part of the annual budget: https://www.eastrenfrewshire.gov.uk/media/10100/Council-Item-11-28-February-2024/pdf/Council Item 11 - 28 February 2024.pdf?m=1708689607127

This strategy is characterised through factors including making spending decisions based on an assessment of medium to long-term needs and consequences and seeking to avoid taking a short-term outlook in its policy making, service planning and budget setting decisions; the agreement of multi-year budgets wherever possible; applying savings early and as soon as measures are identified; and ensuring that the Council priorities and the budget process remain aligned. The Council has also actively reviewed its reserves and considered some utilisation of these into its plans to address future financial difficulties in addition to considering the use of available fiscal flexibilities.

In completing the Annual Accounts the Council has made certain judgements about complex transactions and those involving uncertainty about future events. The Balance Sheet also contains estimates that are based on assumptions made about the Council regarding the future or that are otherwise uncertain. Where these judgements or estimates could potentially impact materially on the Annual Accounts they are listed in notes 6 and 7, however professional findings have been taken into account in order to maximise the accuracy of these estimates.

Risk Appetite

The term risk appetite describes our attitude towards the amount of risk that the Council is prepared to accept in trying to achieve our outcomes. The attitude towards risk can differ across our services, from risk averse to risk taking. Risk appetite is about taking well thought through risks where the long-term rewards are expected to be greater than any short-term losses.

Our approach is to minimise exposure to reputational, compliance and financial risk, whilst accepting and encouraging an increased degree of risk in pursuit of innovation and improved outcomes. It recognises that appetite for risk varies according to the activity undertaken, that acceptance of risk is



subject always to ensuring that potential benefits and risks are fully understood before developments are authorised, and that sensible measures to mitigate risk are established.

The following diagram illustrates the Council's risk tolerance levels across different areas of activity:

	Unacceptable to take risk						Higher willingness to take risks			
	1	2	3	4	5	6	7	8	9	10
Reputation										
Compliance										
Financial										
People and Culture										
Operational Services										
Major Change Activities										
Environmental and Social Responsibility										

The key risks set out in the previous section fall within the operational services area of the above table, i.e. the Council has a low to medium appetite for such risks and has identified appropriate mitigations to reduce the risk to a tolerable level. For areas with the very lowest appetite for risk, such as compliance with legal or financial requirements (e.g. setting a balanced budget), the Council's structures, policies and processes have generally already been designed so that the risk is minimal and therefore it will not appear on the Strategic Risk Register.

The Annual Governance Statement, included in this Annual Report document, details the arrangements the Council has put in place for the proper governance of the Council's affairs and for the management of risk. This Statement explains the system of internal control in place and sets out improvement actions to the governance framework identified from the Council's ongoing review of these arrangements.

4. Supplementary Information

Private Finance Initiative/Public Private Partnership & Similar Contracts

The Council has two Private Finance Initiative contracts. The first, signed on 20 April 2000, is for the provision of school facilities for 25 years ending July 2026 and the second, signed on 30 April 2003, is for the construction and maintenance of the Glasgow Southern Orbital Road and the M77 extension for the 30 years ending April 2035. On 10 December 2004 the Council also signed a Public Private Partnership contract for the provision of further new and extended school facilities for the 25 years ending July 2031. On 21 March 2016 the Council signed a 25 year contract, ending August 2042, for the construction and maintenance of a replacement Barrhead High School delivered under the Scotland's Schools for the Future programme non-profit distributing (NPD) model. More recently, in January 2020 the Council entered into a 25 year contract for waste recycling which utilises residual waste to obtain thermal gain. Details of all 5 projects are provided in Note 36 to the core financial statements. As we approach the end of the first PFI schools contract period we are making preparations for the transition of these services back to Council operations.



Group Accounts

The Council is represented on the Boards of the following companies that are limited by guarantee, have no share capital and have prepared their accounts on a going concern basis. It participates in these companies by means of Board membership and the provision of funding. The Council has not paid any consideration for its interests and thus there is no goodwill involved.

The inclusion of these entities in the Council's Group Accounts is in accordance with the Code of Practice on Local Authority Accounting in the United Kingdom. Due to the inclusion of the Common Good, trust fund balances and the liabilities and assets carried by the entities, listed below, the Group Balance Sheet increases the Council's net worth by £28.964m. Details of these interests are listed within the notes to the Group Accounts.

Strathclyde Partnership for Transport Strathclyde Concessionary Travel Scheme Renfrewshire Valuation Joint Board East Renfrewshire Culture & Leisure Trust East Renfrewshire Integration Joint Board

Greenhouse Gas Emissions

In November 2022, the Council set a target to achieve net zero carbon emissions by 2045. This target applies to the Council's own operational emissions, excluding emissions from supply-chain (e.g. the goods and services the Council buys). There is no target set for area-wide emissions (i.e. those from homes and businesses). The Council reports its emissions to Sustainable Scotland Network each year and a report on the latest trends and future forecast is made to Cabinet, typically in January each year. The Latest report is available here https://eastrenfrewshire.gov.uk/article/5071/Carbon-emissions-report . The Cabinet reports are published for the wider community to see progress.

Cabinet approved the Council's <u>Get to Zero Action Plan</u> (GTZAP) on 22 February 2024 https://www.eastrenfrewshire.gov.uk/media/10024/Cabinet-Item-05-22-February-2024/pdf/Cabinet Item 05 - 22 February 2024.pdf?m=1707409902403 which sets actions required to be taken over the next 21 years to progress towards the national net zero statutory target in 2045. It also covers what may be required to adapt Council and Community infrastructure, land and assets to the changing climate. The Get to Zero Action Plan, makes some high-level assessment of the financial impact of taking climate action. This will be considered in future revenue and capital budget setting processes. In support of the publication of the Get to Zero Action Plan a Strategic Environmental Assessment has been carried out.

The Council introduced a new methodology for carbon reporting in 2019/20, which has been set as the baseline year against which progress will be tracked. The table below shows progress in each year since establishing the baseline



Buildings operated by ERCLT	East Renfrewshire Council emissions 2022/23									
Buildings operated by ERCLT	Scope	Sub-category	Source	(2019/20) emissions	year (2021/22) emissions	year (2022/23) emissions	in emissions baseline to current	in emissions previous year to current		
Sheltered housing 506 488 454 ▼-10.3% ▼-7.0% Domestic properties (offices) 4 5 5 △ 26.0% ▼-4.7% Sub-total 8,204 8,393 7,453 ▼-9.1% ▼-11.2% Fleet Fleet Vehicles - Diesel 630 597 717 № 13.8% № 2.0.0% Fleet Fleet Vehicles - Red Diesel 191 115 0 0 n/a n/a Sub-total 821 712 717 ▼-12.7% № 0.6% Sheltered housing 2,964 2,726 2,382 ▼-19.6% ▼-12.6% Un-metered supplies 1,243 1,049 837 ▼-32.7% ▼-20.2% Buildings operated by ERCLT 573 470 451 ▼-21.3% ▼-4.1% Sheltered housing 105 61 55 ▼-48.0% ▼-10.3% EVCPs 36 77 123 № 241.9% № 59.6% Domestic properties (close lighting & offices) 28 27 24 ▼-12.2% ▼-9.4% Sub-total 4,949 4,410 3,872 ▼-21.8% ▼-22.2% Recycling 353 237 256 ▼-27.6% № 8.0% Aggregate to Landfill 1 1 3 № 377.8% № 430.2% Recycling 353 237 256 ▼-27.6% № 8.0% Composting 129 101 89 ▼-30.5% ▼-11.2% Recycling 353 237 256 ▼-27.6% № 8.0% Composting 129 101 89 ▼-30.5% ▼-11.2% Recycling 353 237 256 ▼-27.6% № 8.0% Composting 129 101 89 ▼-30.5% ▼-11.2% Recycling 353 237 256 ▼-27.6% № 8.0% Other 155 0 291 № 87.2% ▼-2.2% Domestic properties (offices) 0 0 0 ▼-60.4% № 7.9.7% Other 55 0 291 № 87.2% № 7.2.2% Domestic properties (offices) 0 0 0 ▼-60.4% № 7.5.0% Business Travel (Commette Flight) 9 4 4 ▼-56.1% № 9.0% Business Travel (Commette Flight) 9 4 4 ▼-56.1% № 9.2% Business Travel (Commette Flight) 9 4 4 ▼-56.1% № 9.2% Business Travel (Commette Flight) 9 4 40,278 40,278 № 0.0% Procurement 50.0% 50.0% 60.0%	Scope 1	Natural gas	Council buildings	6,110	5,962	5,193	▼ -15.0%	▼ -12.9%		
Domestic properties (offices)			Buildings operated by ERCLT	1,584	1,939	1,801	▲ 13.8%	▼ -7.1%		
Sub-total S,204 S,393 7,453 ▼ -9,1% ▼ -11.2%			Sheltered housing	506	488	454	▼ -10.3%	▼ -7.0%		
Fleet			Domestic properties (offices)	4	5	5	▲ 26.0%	▼ -4.7%		
Fleet Vehicles - Red Diesel 191 115 0			Sub-total	8,204	8,393	7,453	▼ -9.1%	▼ -11.2%		
Sub-total 821 712 717 ▼ -12.7% ▲ 0.6%		Fleet	Fleet Vehicles - Diesel	630	597	717	▲ 13.8%	▲ 20.0%		
Scope 2 Electricity Council buildings 2,964 2,726 2,382 ▼ -19,6% ▼ -12,6% Un-metered supplies 1,243 1,049 837 ▼ -32,7% ▼ -20,2% Buildings operated by ERCLT 573 470 451 ▼ -21,3% ▼ -41,0% Sheltered housing 105 61 55 ▼ -48,0% ▼ -10,3% EVCPs 36 77 123 ▲ 241,9% ▲ 59,6% Domestic properties (close lighting & offices) 28 27 24 ▼ -12,2% ▼ -9,4% Sub-total 4,949 4,410 3,872 ▼ -21,8% ▼ -12,2% Aggregate to Landfill 1 1 3 3 377,8% ▲ 430,2% Recycling 353 237 256 ▼ -27,6% ▲ 8,0% Composting 129 101 89 ▼ -30,5% ▼ -11,2% Recycling 129 101 89 ▼ -30,5% ▼ -11,2% Incineration/combustion 16 341 308 ▲ 1830,6% ▼ -9,7% Other 155 0 291 ▲ 87,2% n/a Sub-total 6,773 894 1,157 ▼ -82,9% ▲ 29,3% Water Council buildings 123 41 39 ▼ -68,4% ▼ -62,8% Buildings operated by ERCLT 29 7 7 ▼ -75,0% ▼ -2,2% Domestic properties (offices) 0 0 0 ▼ -60,4% ▲ 19,7% Sub-total 152 49 46 ▼ -69,6% ▼ -5,6% № 19,7% Sub-total 152 49 46 ▼ -69,6% ▼ -5,6% № 19,7% Sub-total 152 49 46 ▼ -69,6% ▼ -5,6% № 19,7% Sub-total 152 49 46 ▼ -69,6% ▼ -5,6% № 19,7% Sub-total 152 49 46 ▼ -69,6% ▼ -5,6% Business Travel (Carr) 154 127 166 ▲ 7,8% ▲ 30,6% Business Travel (Carr) 154 127 166 ▲ 7,8% ▲ 30,6% Business Travel (Carr) 154 127 166 ▲ 7,8% ▲ 30,6% № 19,7% №			Fleet Vehicles - Red Diesel	191	115	0	n/a	n/a		
Un-metered supplies			Sub-total	821	712	717	▼ -12.7%	▲ 0.6%		
Buildings operated by ERCLT 573 470 451 ▼ -21.3% ▼ -4.1% Sheltered housing 105 61 55 ▼ -48.0% ▼ -10.3% EVCPs 36 77 123 ▲ 241.9% ▲ 59.6% Domestic properties (close lighting & offices) 28 27 24 ▼ -12.2% ▼ -9.4% Sub-total 4,949 4,410 3,872 ▼ -21.8% ▼ -12.2% ▼ -9.4% Aggregate to Landfill 6,119 215 210 ▼ -96.6% ▼ -2.6% Aggregate to Landfill 1 1 3 ▲ 377.8% ▲ 430.2% Recycling 353 237 256 ▼ -27.6% ▲ 8.0% Composting 129 101 89 ▼ -30.5% ▼ -11.2% Incineration/combustion 16 341 308 ▲ 1830.6% ▼ -97.9% Other 155 0 291 ▲ 87.2% n/a Sub-total 6,773 894 1,157 ▼ -82.9% ▲ 29.3% Water Council buildings 123 41 39 ▼ -68.4% ▼ -6.2% Buildings operated by ERCLT 29 7 7 ▼ -75.0% ▼ -2.2% Domestic properties (offices) 0 0 0 ▼ -60.4% ▲ 19.7% Sub-total 152 49 46 ▼ -69.6% ▼ -5.6% ▼ -5.6% Other Business travel (car) 154 127 166 ▲ 7.8% ▲ 30.6% Business Travel (Domestic Flight) 9 4 4 ▼ -56.1% ▲ 9.2% Business Travel (Domestic Flight) 9 4 4 ▼ -56.1% ▲ 9.2% Business Travel (Short-haul flights) 1 15 6 ▲ 383.4% ▼ -58.8% Sub-total 166 147 178 ▲ 6.8% ▲ 21.0% Procurement Supply chain emissions 40,278 40,278 40,278 ▲ 0.0% ▲ 0.0% No.0% No.	Scope 2	Electricity	Council buildings	2,964	2,726	2,382	▼ -19.6%	▼ -12.6%		
Buildings operated by ERCLT 573 470 451 ▼ -21.3% ▼ -4.1% Sheltered housing 105 61 55 ▼ -48.0% ▼ -10.3% EVCPs 36 77 123 ▲ 241.9% ▲ 59.6% Domestic properties (close lighting & offices) 28 27 24 ▼ -12.2% ▼ -9.4% ▼ -9.4% Sub-total 4,949 4,410 3,872 ▼ -21.8% ▼ -12.2% Scope 3 Waste Landfill 6,119 215 210 ▼ -96.6% ▼ -2.6% Aggregate to Landfill 1 1 3 ▲ 377.8% ▲ 430.2% Recycling 353 237 256 ▼ -27.6% ▲ 8.0% Composting 129 101 89 ▼ -30.5% ▼ -11.2% Incineration/combustion 16 341 308 ▲ 1830.6% ▼ -9.7% Other 155 0 291 ▲ 87.2% n/a N/a			Un-metered supplies	1,243	1,049	837	▼ -32.7%	▼ -20.2%		
EVCPs Domestic properties (close lighting & offices) 28 27 24 ▼ -12.2% ▼ -9.4% Sub-total 4,949 4,410 3,872 ▼ -21.8% ▼ -12.2% Scope 3 Waste Landfill 6,119 215 210 ▼ -9.6.6% ▼ -2.6.6% Aggregate to Landfill 1 1 1 3 △ 377.8% △ 430.2% Recycling 353 237 256 ▼ -27.6% △ 8.0% Composting 129 101 89 ▼ -30.5% ▼ -11.2% Incineration/combustion 16 341 308 △ 1830.6% ▼ -9.7% Other 155 0 291 △ 87.2% n/a Sub-total 6,773 894 1,157 ▼ -82.9% △ 29.3% Water Council buildings 123 41 39 ▼ -68.4% ▼ -6.2% Buildings operated by ERCLT 29 7 7 ▼ -75.0% ▼ -2.2% Domestic properties (offices) 0 0 0 ▼ -60.4% △ 19.7% Sub-total 152 49 46 ▼ -69.6% ▼ -5.6% Other Business travel (car) 154 127 166 △ 7.8% △ 30.6% Business Travel (Rail) 2 1 1 ▼ -30.7% △ 55.0% Business Travel (Comestic Flight) 9 4 4 ▼ -56.1% △ 9.2% Business Travel (Comestic Flight) 9 4 4 ▼ -56.1% △ 9.2% Procurement Supply chain emissions 40.278 40.278 △ 0.278 Sub-total 40.278 40.278 △ 0.278 A 3.8% ▼ -2.2%			Buildings operated by ERCLT	573	470	451	▼ -21.3%	▼ -4.1%		
Domestic properties (close lighting & offices) 28 27 24 ▼ -12.2% ▼ -9.4% Sub-total 4,949 4,410 3,872 ▼ -21.8% ▼ -12.2% Scope 3 Waste			Sheltered housing	105	61	55	▼ -48.0%	▼ -10.3%		
Domestic properties (close lighting & offices) 28 27 24 ▼ -12.2% ▼ -9.4%			EVCPs	36	77	123	▲ 241.9%	▲ 59.6%		
Scope 3 Waste Landfill 6,119 215 210 ▼ -21.8% ▼ -12.2% Aggregate to Landfill 6,119 215 210 ▼ -96.6% ▼ -2.6% ▼ -2.6% ▼ -2.6% ▼ -2.6% ▼ -2.6% ▼ -2.6% ▼ -2.6% ▼ -2.6% ▼ -2.6% ▲ 430.2% ♣ 8.0% ♠ 430.2% ♠ 430.2% ♠ 430.2% ♠ 430.2% ♠ 250.6% ▼ -27.6% ▲ 8.0% ♠ 29.3% ▼ -21.8% ▼ -11.2% ♠ 10.1% № 7.2% ▼ -11.2% ♠ 10.1% № 7.2% ▼ -11.2% ♠ 10.1% № 7.2% ▼ -11.2% ♠ 10.1% № 7.2% ▼ -11.2% ♠ 10.1% № 7.2% ▼ -11.2% ♠ 10.2% ♠ 11.2% ♠ 10.2% ♠ 11.2% ♠ 10.2% ♠ 11.2% ♠ 10.2% ♠ 11.2% ♠ 10.2%							▼ -12.2%			
Scope 3 Waste Landfill 6,119 215 210 ▼ -96.6% ▼ -2.6% Aggregate to Landfill 1 1 3 ▲ 377.8% ▲ 430.2% Recycling 353 237 256 ▼ -27.6% ▲ 8.0% Composting 129 101 89 ▼ -30.5% ▼ -11.2% Incineration/combustion 16 341 308 ▲ 1830.6% ▼ -9.7% Other 155 0 291 ▲ 87.2% n/a Sub-total 6,773 894 1,157 ▼ -82.9% ▲ 29.3% Water Council buildings 123 41 39 ▼ -68.4% ▼ -6.2% Buildings operated by ERCLT 29 7 7 ▼ -75.0% ▼ -2.2% Domestic properties (offices) 0 0 0 ▼ -60.4% ▲ 19.7% Sub-total 152 49 46 ▼ -60.4% ▲ 30.6% Business Travel (Rail) 2 1 1 ▼ -30.7% ▲ 55.0%			Sub-total	4,949	4,410	3,872	▼ -21.8%			
Aggregate to Landfill 1 1 3 ▲ 377.8% ▲ 430.2% Recycling 353 237 256 ▼ -27.6% ▲ 8.0% Composting 129 101 89 ▼ -30.5% ▼ -11.2% Incineration/combustion 16 341 308 ▲ 1830.6% ▼ -9.7% Other 155 0 291 ▲ 87.2% n/a Sub-total 6,773 894 1,157 ▼ -82.9% ▲ 29.3% Water Council buildings 123 41 39 ▼ -68.4% ▼ -6.2% Buildings operated by ERCLT 29 7 7 ▼ -75.0% ▼ -2.2% Domestic properties (offices) 0 0 0 ▼ -60.4% ▲ 19.7% Sub-total 152 49 46 ▼ -69.6% ▼ -5.6% Other Business travel (Rail) 2 1 1 ▼ -30.7% ▲ 55.0% Business Travel (Pomestic Flight) 9 4 4 ▼ -56.1% ▲ 9.2% Procurement Sup-total 166 147 178 ▲ 6.8%	Scope 3	Waste	Landfill			•	▼ -96.6%			
Recycling 353 237 256			Aggregate to Landfill	,	1	3	▲ 377.8%	▲ 430.2%		
Composting 129 101 89			Recycling	353	237	256				
Incineration/combustion 16 341 308			Composting							
Other 155 0 291 ▲ 87.2% n/a Sub-total 6,773 894 1,157 ▼ -82.9% ▲ 29.3% Water Council buildings 123 41 39 ▼ -62.4% ▼ -62.2% Buildings operated by ERCLT 29 7 7 ▼ -75.0% ▼ -2.2% Domestic properties (offices) 0 0 0 ▼ -60.4% ▲ 19.7% Sub-total 152 49 46 ▼ -69.6% ▼ -5.6% Other Business travel (car) 154 127 166 ▲ 7.8% ▲ 30.6% Business Travel (Rail) 2 1 1 ▼ -30.7% ▲ 55.0% Business Travel (Domestic Flight) 9 4 4 ▼ -56.1% ▲ 9.2% Business Travel (Short-haul flights) 1 15 6 ▲ 383.4% ▼ -58.8% Sub-total 166 147 178 ▲ 6.8% ▲ 21.0% Procurement Supply chain emissions 40,278 40,278 40,278 ▲ 0.0% ▲ 0.0% Sub-total 40,278 40,278 4			Incineration/combustion							
Sub-total 6,773 894 1,157 ▼ -82.9% ▲ 29.3% Water Council buildings 123 41 39 ▼ -68.4% ▼ -6.2% Buildings operated by ERCLT 29 7 7 ▼ -75.0% ▼ -2.2% Domestic properties (offices) 0 0 0 ▼ -60.4% ▲ 19.7% Sub-total 152 49 46 ▼ -69.6% ▼ -5.6% Other Business travel (car) 154 127 166 ▲ 7.8% ▲ 30.6% Business Travel (Rail) 2 1 1 ▼ -30.7% ▲ 55.0% Business Travel (Domestic Flight) 9 4 4 ▼ -56.1% ▲ 9.2% Business Travel (Short-haul flights) 1 15 6 ▲ 383.4% ▼ -58.8% Sub-total 166 147 178 ▲ 6.8% ▲ 21.0% Procurement Supply chain emissions 40,278 40,278 40,278 ▲ 0.0% ▲ 0.0% Sub-total 40,278 40,278 40,278 ▲ 0.0% ▲ 0.0% Sub-total 40,278 40,278<			Other	-						
Water Council buildings 123 41 39 ▼ -68.4% ▼ -6.2% Buildings operated by ERCLT 29 7 7 ▼ -75.0% ▼ -2.2% Domestic properties (offices) 0 0 0 ▼ -60.4% ▲ 19.7% Sub-total 152 49 46 ▼ -69.6% ▼ -5.6% Other Business travel (car) 154 127 166 ▲ 7.8% ▲ 30.6% Business Travel (Rail) 2 1 1 ▼ -30.7% ▲ 55.0% Business Travel (Domestic Flight) 9 4 4 ▼ -56.1% ▲ 9.2% Business Travel (Short-haul flights) 1 15 6 ▲ 383.4% ▼ -58.8% Sub-total 166 147 178 ▲ 6.8% ▲ 21.0% Procurement Supply chain emissions 40,278 40,278 40,278 ▲ 0.0% ▲ 0.0% Sub-total 40,278 40,278 40,278 ▲ 0.0% ▲ 0.0% Sub-total 40,278 40,278 40,278 ▲ 0.0% ▲ 0.0%			Sub-total							
Buildings operated by ERCLT 29 7 7 ▼ -75.0% ▼ -2.2% Domestic properties (offices) 0 0 0 0 ▼ -60.4% ▲ 19.7% Sub-total 152 49 46 ▼ -69.6% ▼ -5.6% Other Business travel (car) 154 127 166 ▲ 7.8% ▲ 30.6% Business Travel (Rail) 2 1 1 ▼ -30.7% ▲ 55.0% Business Travel (Domestic Flight) 9 4 4 ▼ -56.1% ▲ 9.2% Business Travel (Short-haul flights) 1 15 6 ▲ 383.4% ▼ -58.8% Sub-total 166 147 178 ▲ 6.8% ▲ 21.0% Procurement Supply chain emissions 40,278 40,278 40,278 ▲ 0.0% ▲ 0.0% Sub-total 40,278 40,278 40,278 ▲ 0.0% ▲ 0.0%		Water	Council buildings	<u>, </u>						
Domestic properties (offices) 0 0 0 ▼ -60.4% ▲ 19.7%			Buildings operated by ERCLT							
Sub-total 152 49 46 ▼ -69.6% ▼ -5.6% Other Business travel (car) 154 127 166 ▲ 7.8% ▲ 30.6% Business Travel (Rail) 2 1 1 ▼ -30.7% ▲ 55.0% Business Travel (Domestic Flight) 9 4 4 ▼ -56.1% ▲ 9.2% Business Travel (Short-haul flights) 1 15 6 ▲ 383.4% ▼ -58.8% Sub-total 166 147 178 ▲ 6.8% ▲ 21.0% Procurement Supply chain emissions 40,278 40,278 40,278 ▲ 0.0% ▲ 0.0% Sub-total 40,278 40,278 40,278 ▲ 0.0% ▲ 0.0% Sub-total 40,278 40,278 40,278 ▲ 0.0% ▲ 0.0%			Domestic properties (offices)							
Other Business travel (car) 154 127 166 ▲ 7.8% ▲ 30.6% Business Travel (Rail) 2 1 1 ▼ -30.7% ▲ 55.0% Business Travel (Domestic Flight) 9 4 4 ▼ -56.1% ▲ 9.2% Business Travel (Short-haul flights) 1 15 6 ▲ 383.4% ▼ -58.8% Sub-total 166 147 178 ▲ 6.8% ▲ 21.0% Procurement Supply chain emissions 40,278 40,278 40,278 ▲ 0.0% ▲ 0.0% Sub-total 40,278 40,278 40,278 ▲ 0.0% ▲ 0.0% 51,754 54,884 53,701 ▲ 3.8% ▼ -2.2%			Sub-total Sub-total							
Business Travel (Rail) 2 1 1 ▼ -30.7% ▲ 55.0% Business Travel (Domestic Flight) 9 4 4 ▼ -56.1% ▲ 9.2% Business Travel (Short-haul flights) 1 15 6 ▲ 383.4% ▼ -58.8% Sub-total 166 147 178 ▲ 6.8% ▲ 21.0% Procurement Supply chain emissions 40,278 40,278 40,278 ▲ 0.0% ▲ 0.0% Sub-total 40,278 40,278 40,278 ▲ 0.0% ▲ 0.0% 51,754 54,884 53,701 ▲ 3.8% ▼ -2.2%		Other	Business travel (car)							
Business Travel (Domestic Flight) 9 4 4 ▼ -56.1% ▲ 9.2% Business Travel (Short-haul flights) 1 15 6 ▲ 383.4% ▼ -58.8% Sub-total 166 147 178 ▲ 6.8% ▲ 21.0% Procurement Supply chain emissions 40,278 40,278 40,278 ▲ 0.0% ▲ 0.0% Sub-total 40,278 40,278 40,278 ▲ 0.0% ▲ 0.0% 51,754 54,884 53,701 ▲ 3.8% ▼ -2.2%										
Business Travel (Short-haul flights) 1 15 6 ▲ 383.4% ▼ -58.8% Sub-total 166 147 178 ▲ 6.8% ▲ 21.0% Procurement Supply chain emissions 40,278 40,278 40,278 ▲ 0.0% ▲ 0.0% Sub-total 40,278 40,278 40,278 ▲ 0.0% ▲ 0.0% 51,754 54,884 53,701 ▲ 3.8% ▼ -2.2%			,							
Procurement Supply chain emissions 40,278 40,278 40,278 40,278 40,278 ▲ 0.0% ▲ 0.0% Sub-total 40,278 40,278 40,278 ♣ 0.0% ▲ 0.0% ▲ 0.0% 51,754 54,884 53,701 ▲ 3.8% ▼ -2.2%			Business Travel (Short-haul flights)	1	15	6				
Sub-total 40,278 40,278 40,278 ▲ 0.0% ▲ 0.0% 51,754 54,884 53,701 ▲ 3.8% ▼ -2.2%			Sub-total	166	147	178	▲ 6.8%	▲ 21.0%		
51,754 54,884 53,701 ▲ 3.8% ▼ -2.2%		Procurement	Supply chain emissions	40,278	40,278	40,278	▲ 0.0%	▲ 0.0%		
			Sub-total	40,278	40,278	40,278	▲ 0.0%	▲ 0.0%		
11.476 14.606 13.423 ▲ 17.0% ▼ -8.1%				51,754	54,884	53,701	▲ 3.8%	▼ -2.2%		
==, = = 1,000 = 10,1=0 = 1.1070				11,476	14,606	13,423	▲ 17.0 %	▼ -8.1%		

This shows that total estimated emissions, excluding supply-chain emissions for 2022/23 was 13,423 tCO2e. This is an 8.1% reduction from last year (2021/22), and a 17% increase from the baseline (2019/20). Most of the reduction in emissions can be attributed to the Clyde Valley Waste Partnership contract, which sends waste for energy recovery instead of landfill.



The Council has set a target of achieving net zero emissions by 2045. This means that emissions are reduced as far as practicable, and then any 'residual emissions' are managed by offsetting schemes, which most commonly involve tree planting. Emissions need to reduce by an estimated 850 tCO2e every year until 2045. Excluding waste management emissions, which are likely to remain quite stable as a result of the long-term contract, emissions have reduced by c. 506 tCO2e per year since 2019/20. At present, it is assessed that East Renfrewshire Council will not reach the target by 2045 unless more measures to avoid, reduce and or mitigate carbon emissions can be progressed. Although emissions from electricity and water are expected to continue a downward trend in the coming years as the national grid and water infrastructure supplying the Council becomes more carbon neutral, there are not enough measures currently in place that will reduce emissions to net zero by 2045.

East Renfrewshire Council is not alone in this respect with most local authorities acknowledging this challenge via representation through COSLA to the Scottish Government. To achieve this goal the Council will require to progress significant action and investment as soon as possible. The GTZAP sets out the major steps needed to achieve net zero by 2045. These include transitioning away from diesel vehicles and gas boilers in Council properties, as well as improving the energy efficiency in buildings through new investment.

In June 2022, the Council introduced a climate change impact assessment (CCIA) process. This requires all Council/Cabinet reports where a decision is required to complete an assessment of any positive or negative impact on emissions or nature. This process has been adapted for consideration in Procurement Strategies, Capital Project Applications and grant-funding project appraisal.

Events During 2023/24

Digital Transformation

Savings plans for future years are developed by the Corporate Management Team on the basis of the Scottish and UK budgets and are reviewed to take account of any multi-year settlement information subsequently published. Whilst it is recognised that it will become progressively more difficult to identify efficiencies in future, the Council continues to seek efficiencies through reviews and transformation initiatives wherever possible.

The Council's Digital Transformation Strategy focuses on 3 areas: Customer Experience; Business Systems, & Processes; and Workforce Productivity.

Overall governance of the Digital Transformation Programme is through the Corporate Management Team (CMT), responsible for ensuring that savings and benefits are achieved and that programme and project priorities, dependencies and resources are well managed. CMT meet to discuss Digital Transformation on a 6-monthly basis, with update reports to Cabinet due at least annually.

In recent years, the Council has placed high reliance on its digital transformation programme to drive change and savings across all services. The Revenue Estimates for 2024/25 concluded that £1.122m (36%) of the Council's savings proposals for 2024/25 related to efficiencies or to the Council's digital transformation programme and the focus on the Council's 3 capabilities. These will be recurring savings. Whilst it is recognised that it will become progressively more difficult to identify efficiencies in future, the Council will continue to seek efficiencies through reviews and transformation initiatives wherever possible.

East Renfrewshire Council has a policy of always taking a prudent approach to the calculation of savings. Savings are only included in formal budgets once we have a high degree of confidence that they can be achieved (and in many cases are already in place through work in previous years).



There has been significant progress in recent years in delivery of the Council's digital transformation strategy.

Given that the Transformation programme is taking place against a backdrop of prolonged, real-term reductions in budgets and statutory and national policy obligations remain at least constant, key elements of the programme have focussed on supporting and enhancing workforce productivity, future cost avoidance, maintaining or meeting statutory or policy compliance, and risk reduction - as well as cost reduction.

Cabinet considered an update on our <u>Digital Transformation Programme</u> in June 2023 (https://www.eastrenfrewshire.gov.uk/media/9194/Cabinet-item-06-19-June-2023/pdf/Cabinet_item_06-19-June-2023.pdf?m=638219021921100000). It was noted that the key principles behind the programme that will lead to budget savings are:

- Continuing to implement our Digital Transformation Strategy, with a focus on customer experience, streamlined end to end systems and processes and greater use of Microsoft365 capabilities for productivity
- An increased focus on user engagement in service design and more community empowerment to provide services which put customers at the heart of provision, improving services and potentially lowering costs
- Improving the sharing and management of data across the organisation.

It has continued to be necessary for us to regularly prioritise this work throughout the year to ensure a focus on benefit realisation and to rigorously manage the limited resources available to support projects. New projects go through an intake process to determine how best they are delivered – this will include project prioritisation, with the budget and skills dictating how much can be achieved in a given year. Programme Boards are involved in this prioritisation to ensure best use of 'shared resource' e.g. ICT, HR and project staff.

Projects are funded through a Digital transformation budget, which will need reviewed year on year as part of the budget process. A modernisation reserve was created in 2014 to fund change projects across the Council. In the early days the fund was topped up annually from underspend at year end. However in recent years, there has been little opportunity to top up so the fund has been declining in value. However given the 2022/23 year end surplus, £2m was transferred to this fund to enable projects to be funded in future years.

Significant Trading Operations

The Local Government Scotland Act 2003 sets out the requirements for statutory trading accounts to be maintained for "significant" trading operations only. The Council after adopting the CIPFA/LASAAC criteria concluded that there are no services that can be classified as a significant trading operation.

Events after the Balance Sheet Date

Events from the Balance Sheet Date until the Date of Signing the Accounts have been taken into consideration. There are no significant post balance sheet events to report.

COVID 19

The COVID-19 pandemic impacted significantly on all Council services during 2020 and 2021 and continued to influence services during 2022 and 2023 as we worked to recover and to establish a "new normal". Service delivery approaches, workforce, technical capability and budgets have all had to be amended to recognise this. Grant funding was provided in 2020/21 and 2021/22 and has been used to cover both unfunded COVID service costs and local community pandemic related pressures.



The position must continue to be carefully monitored in the coming years so that any such COVID-19 related costs are clearly identified and funding secured wherever possible so as to minimise additional pressure on already strained service revenue budgets.

5. Where to Find More information

In this Document - Requirements governing the format and content of Local Authorities' annual accounts are contained in the Code of Practice on Local Authority Accounting in the United Kingdom (the Code). An explanation of the financial statements which follow and their purpose is shown at the top of each relevant page. A glossary of terms at the end of this document provides an explanation of the main terms used.

On Our Website - Further information on the Accounts can be obtained on the Council's website https://www.eastrenfrewshire.gov.uk/how-we-spend-money

or from Accountancy Services, Council HQ, Eastwood Park, Rouken Glen Rd, Giffnock G46 6UG. All links referred to in the accounts are not subject to External Audit Scrutiny.

Margaret McCrossan CPFA Head of Accountancy (Chief Financial Officer) Councillor Owen O'Donnell Leader of the Council

Steven Quinn Chief Executive



Statement of Responsibilities

PURPOSE: This statement sets out the Council's responsibilities and those of the Chief Financial

The Council's Responsibilities:

The Council is required to:

- Make arrangements for the proper administration of its financial affairs and to secure that the proper officer of the Council has responsibility for the administration of those affairs (Section 95 of the Local Government (Scotland) Act 1973). In this Council, that officer is the Head of Accountancy (Chief Financial Officer)
- Manage its affairs to secure economic, efficient and effective use of resources and safeguard its assets.
- Ensure the Annual Accounts are prepared in accordance with legislation (The Local Authority Accounts (Scotland) Regulations 2014), and so far as is compatible with that legislation, in accordance with proper accounting practices (Section 12 of the Local Government in Scotland Act 2003)
- Approve the Annual Accounts for signature.

I confirm that these Annual Accounts will be approved for signature by the Council on 26 September 2024

Signed on behalf of East Renfrewshire Council Councillor Owen O'Donnell Leader of the Council

The Head of Accountancy (Chief Financial Officer) Responsibilities

The Head of Accountancy (Chief Financial Officer) is responsible for the preparation of the Council's Annual Accounts in accordance with proper practices as required by legislation and as set out in the CIPFA/LASAAC Code of Practice on Local Authority Accounting in the United Kingdom (the Accounting Code).

In preparing Annual Accounts, the Head of Accountancy (Chief Financial Officer) has:

- selected suitable accounting policies and then applied them consistently;
- made judgements and estimates on a reasonable basis;
- complied with legislation;
- complied with the Accounting Code (in so far as it is compatible with legislation)

The Head of Accountancy (Chief Financial Officer) has also:

- kept proper accounting records which were up to date;
- taken reasonable steps for the prevention and detection of fraud and other irregularities;

I certify that the financial statements give a true and fair view of the financial position of East Renfrewshire Council and its group at the reporting date and the transactions of the Council and its group for the year ended 31 March 2024.

Margaret McCrossan, CPFA, Head of Accountancy (Chief Financial Officer)



Annual Governance Statement

East Renfrewshire Council is responsible for ensuring that its business is conducted in accordance with the law and proper standards. We ensure that public money is safeguarded and properly accounted for and that our resources are used economically, efficiently and effectively.

In discharging this accountability, our elected members and senior officers are responsible for putting in place proper arrangements for the governance of our business and the stewardship of our resources and assets. As part of this responsibility we review and adopt a Code of Corporate Governance annually.

The Code is built around these seven principles:

- A. Behaving with integrity, demonstrating strong commitment to ethical values, and respecting the rule of law
- B. Ensuring openness and comprehensive stakeholder engagement
- C. Defining outcomes in terms of sustainable economic, social, and environmental benefits
- D. Determining the interventions necessary to optimise the achievement of the intended outcomes
- E. Developing the entity's capacity, including the capability of its leadership and the individuals within it
- F. Managing risks and performance through robust internal control and strong public financial management
- G. Implementing good practices in transparency, reporting, and audit to deliver effective accountability.

An update on progressing the actions from the previous version of the Code of Corporate Governance is being undertaken. On completion the update will be available on the Council website or via this link (https://www.eastrenfrewshire.gov.uk/code-of-corporate-governance).

The Council has also established various subsidiaries and associates to deliver services more effectively. While these organisations are required to implement their own organisational governance and management arrangements and structures, they also form part of the overall governance environment of the Council group.

Compliance

This statement outlines East Renfrewshire Council's level of compliance with the Code of Practice on Local Authority Accounting in the UK based on International Financial Reporting Standards which detail the requirements for an Annual Governance Statement.

2021/22 was the first year that Councils were asked to show full compliance with CIPFA's Financial Management Code to assist them in validating their financial sustainability. An <u>assessment</u> was completed and submitted to Cabinet on 10 March 2022 (https://www.eastrenfrewshire.gov.uk/media/7393/Cabinet-item-05-10-March-2022/pdf/Cabinet_item-05-10-March-2022.pdf?m=637813803155200000)

The assessment followed the series of principles and supporting specific standards within the code, demonstrating that the Council has strong foundations to:

- Financially manage the short, medium and long-term finances of the Council
- Manage financial resilience to meet unforeseen demands on services
- Manage unexpected shocks in their financial circumstances



This has been reviewed by the Head of Accountancy during 2023/24. The position as reported in the 2022/23 Annual Governance Statement is unchanged except that the performance against revenue budgets is now reported four times a year instead of five, with agreement from our External Audit team. In addition, elected member involvement in financial planning has been formalised as part of the cross-party Budget Strategy Group arrangements. The Council has also established several additional reserves to assist with longer term financial resilience.

Further reviews of compliance will be carried out yearly and any outstanding matters or areas of improvement will be included in the action plan on this statement.

The Council's committee structure in terms of the number of committees, their composition and their terms of reference is set out in the Scheme of Administration. The Council made full use of remote meetings technology during the year and all committees met in accordance with the meetings calendar.

The purpose of the governance framework

The governance framework comprises the systems, processes, culture and values by which we control our processes and engage with our residents and communities. It enables us to monitor the progress we have made towards achieving our strategic outcomes and to consider whether those outcomes have led to the delivery of appropriate, cost-effective services.

Our system of internal control is a significant part of that framework and is designed to manage risk to a reasonable level. It cannot eliminate all risk of failure to achieve policies, aims and objectives and can therefore only provide reasonable assurance of effectiveness. Our system of internal control is based on an ongoing process designed to identify and prioritise the risks to achieving our outcomes, policies, aims and objectives; to evaluating the likelihood of those risks being realised and the impact should they be realised; and to managing them efficiently, effectively and economically.

Our system of internal financial control is based on a well-established framework of regular management and performance information, financial regulations, administrative procedures, management supervision, and a system of delegation and accountability. Regular reviews of information and systems within this framework are undertaken by our managers.

The system includes –

- A clear strategic direction set out in our Vision for the Future, supported by a set of values and 3 organisational capabilities (amended by Council from 5 capabilities in June 2023).
- Sound financial management arrangements which comply with the governance requirements of the CIPFA Statement on the Role of the Chief Financial Officer in Local Government.
- Clear roles and responsibilities for the Corporate Management Team (CMT) and elected members with well-defined delegation arrangements.
- A statutory section 95 officer and a Chief Financial Officer for East Renfrewshire Health and Social Care Partnership (HSCP) Integration Joint Board.
- An Audit and Scrutiny Committee which provides a robust and effective level of scrutiny and challenge.
- High standards of budgeting, monitoring and reporting.
- Regular reviews of periodic and annual financial reports which indicate both financial performance and actual expenditure against forecasts



- Clearly defined capital expenditure guidelines.
- Matching of asset base to Council objectives in terms of suitability and sustainability and supported by appropriate asset management plans overseen by the Corporate Asset Management Group.
- Well embedded and systematic approach to risk management.
- Well-developed corporate performance management arrangements with regular reports to the Corporate Management Team and Council. Performance management reports are also published on the Council's website.
- Procedures in place to help members and employees comply with relevant codes of conduct and policies.
- The provision of extensive training and development opportunities for all elected members and employees.

A governance framework has been in place at East Renfrewshire Council for the year ended 31 March 2024 and up to the date of approval of the Statement of Accounts.

Review of effectiveness

We have responsibility for conducting, at least annually, a review of the effectiveness of our governance framework including the system of internal control. The review of the effectiveness of the framework is informed by the work of the Corporate Management Team who have responsibility for the development and maintenance of the governance environment, the Chief Internal Auditor's annual report, and by comments made by external auditors and other scrutiny agencies, regulators and inspectorates.

Internal Audit is our independent appraisal function established for the review of the internal control system as a service to the organisation. The service objectively examines, evaluates and reports on the adequacy of our internal control as a contribution to the proper, economic, efficient and effective use of the Council's resources.

The Internal Audit service operates in accordance with the Public Sector Internal Audit Standards (PSIAS). The service undertakes an annual programme of work approved by the Audit and Scrutiny Committee based on a five-year strategic plan. The strategic plan is based on a formal risk-based audit needs assessment which is revised on an ongoing basis to reflect evolving risks and changes within the Council. The Chief Internal Auditor provides an independent opinion on the adequacy and effectiveness of the system of internal control.

All our elected members and officers are committed to the concept of sound governance and the effective delivery of services. The Audit and Scrutiny Committee perform an effective scrutiny and challenge role in relation to the application of the Code of Corporate Governance and regularly monitor the performance of the Council's Internal Audit service and strategic risk management arrangements.

The Council complies with the CIPFA Code of Practice on Managing the Risk of Fraud & Corruption (2014) by supporting its Anti-Fraud, Bribery and Theft Strategy 2022-2027, approved by the Corporate Management Team. This strategy outlines the measures taken by the Council to protect itself against malpractice through either fraud or corrupt practices. The strategy is supported by Council policies & procedures including the Whistleblowing Policy, Anti-Money Laundering Policy, Guidance on Gifts and Hospitality and Register (Probity Register), information on a declaration of



interest, Code of Conduct for Elected Members, Code of Conduct for Employees and the Information and Cyber Security Policy. The identification of risk is carried out in line with the Council's Risk Management Framework 2023-2025.

Using tools made available by the Chartered Institute of Public Finance and Accountancy (CIPFA) for a review on what is accepted as best practice for local authority audit committees, the Committee progressed its most recent self-assessment of its effectiveness at the end of 2021 and start of 2022. Arising from that review, a list of recommendations and observations were approved by the Committee in April 2022, then subsequently endorsed by the new Committee following the local government Elections in May. Recommendations made are in the process of being considered and implemented as appropriate.

The results of Internal Audit's progress against the annual plan for 2023/24 have been reported quarterly to the Audit and Scrutiny Committee throughout the year.

The Annual report which will contain the assurance statement will be submitted to the Audit and Scrutiny Committee by September 2024. Eight audits were deleted from the plan, and these have all been included in the 2024/25 audit plan where appropriate. During 2023/24 the internal audit service operated in accordance with relevant professional audit standards and the revised Public Sector Internal Audit Standards. The internal audit arrangements comply with the governance requirements of the CIPFA statement: 'The Role of the Head of Internal Audit in Public Organisations (2019)' https://www.cipfa.org/policy-and-guidance/reports/the-role-of-the-head-of-internal-audit

Progress against actions from last year's plan

The improvement activities noted in the previous Annual Governance Statement were progressed as follows:

- Publish the Climate Change Action Plan (known as Get to Zero Action Plan) by the end of 2023. (Director of Environment, December 2023). COMPLETE. Cabinet 22 Feb 2024.
- Publish a Local Heat and Energy Efficiency Strategy (LHEES) by the end of 2023. This will
 be a key strategy to support the reduction in community climate emissions. (Director of
 Environment, December 2023). COMPLETE. Cabinet 22 Feb 2024.
- Following a Vision for the Future update to Council in June 2023, engage in further scoping
 and development with community partners and local residents, with a view to a broader review
 of outcomes and the 'golden thread' of strategic planning for 2024/25. (Head of Communities
 and Transformation, June 2024). ONGOING to be presented to Council in September 2024.
- Enhance the role of Equality and Fairness Risk Assessments in the budget process. (Director of Business Operations and Partnerships, March 2024). COMPLETE (https://www.eastrenfrewshire.gov.uk/impact-assessments)
- Re-establish leadership and manager networks to promote corporate working, develop leadership skills and assist with succession planning and health and wellbeing, (Head of HR, April 2024). COMPLETE – first network planned for 29 May 2024.
- Review elected member training and development, including provision of Equality and Fairness Risk assessment training and ensuring coverage of mandatory cyber essentials training (Head of HR/Director of Business Operations and Partnerships, December 2023).
 DELAYED due to staff turnover and election preparations – carry forward to March 2025.
- Complete review of Community Council scheme (Head of HR, December 2023). COMPLETE.
- Complete Phase 1 management insight dashboards (Head of Communities and Transformation, April 2024). COMPLETE.

- Complete the review of the Council's Standing orders (Democratic Services Manager, December 2023). DELAYED due to staff turnover and election preparations – carry forward to March 2025.
- Conduct a review of the Council's Schemes of Administration and Delegated Functions (Democratic Services Manager, December 2023). DELAYED due to staff turnover and election preparations – carry forward to March 2025.
- Accelerate development of an interface between Housing's Servitor system and the Council's Integra financial system (Director of Environment, March 2024) CARRY FORWARD due to pressure of work in Housing.
- Continue with manual checks by Procurement of all Housing invoices or certificated payments over £50k until the new Servitor/Integra interface is in place (Chief Procurement Officer, March 2025)

Other key achievements during 2023/24

- Progress report on Equality and Mainstreaming Human Rights considered by Cabinet April 2023.
- Outcome Delivery Plan & Fairer East Ren Plan 2023-24 considered by Council April 2023.
- Local Government Benchmarking Framework 2021/22 considered by Cabinet May 2023.
- Update on Digital Transformation Programme considered by Cabinet June 2023.
- Strategic End Year Performance Report and Annual Community Planning & Fairer East Ren report for 2022/23 & Local Child Poverty Action Report: Year 5 considered by Council June 2023.
- Code of Corporate Governance, considered by Audit & Scrutiny Committee June 2023.
- End Year Performance reports 2022/23 for Chief Executive's Office, Business Operations & Partnerships and Environment Departments considered by Cabinet September 2023.
- Annual Statement on Adequacy & Effectiveness of Governance, Risk Management and Internal Control Systems considered by Council September 2023.
- 2022/23 Annual Accounts and Draft Annual Audit Report for East Renfrewshire Council considered by Council September 2023.
- External Auditor's report on the best value thematic report for year ended 31 March 2023 leadership and development of new local strategic priorities, considered by Audit & Scrutiny Committee September 2023.
- Annual Procurement Report 2022/23 and Procurement Strategy 2023-26 considered by Cabinet October 2023.
- Housing Services Annual Performance report 2022/23 and Assurance Statement considered by Cabinet October 2023.
- Chief Social Worker's Annual Report 2022/23 considered by Council October 2023.
- HSCP Revised Integration Scheme Draft for Consultation considered by Council October 2023.
- COVID Reserve Review and Final Proposals considered by Cabinet November 2023.
- Review of the Council's Approach to Risk Appetite considered by Cabinet December 2023.
- Strategic Mid-Year Performance 2023/24 considered by Cabinet December 2023.
- Revenue Estimates 2024/25 Advance Savings Proposals considered by Council December 2023.
- Carbon Emissions Report 2022/23 considered by Cabinet January 2024.



- Financial Planning 2024-2030 & Capital Investment Strategy considered by Council February 2024.
- Trading Under Best Value considered by Cabinet March 2024.
- Strategic Risk Register and Risk Management Progress Biannual Review, considered by Audit & Scrutiny Committee March 2024

Key actions planned relating to governance for 2024/25

- Review elected member training and development, including provision of Equality and Fairness Risk assessment training and ensuring coverage of mandatory cyber essentials training - (Head of HR & Corporate Services, March 2025).
- A review of the Community Council Scheme of Establishment will be undertaken to incorporate new national guidance (Head of HR& Corporate Services, March 2025).
- Complete the review of the Council's Standing orders (Democratic Services Manager, March 2025).
- Conduct a review of the Council's Schemes of Administration and Delegated Functions (Democratic Services Manager, March 2025).
- Review the Council's strategic and community planning frameworks to align with Vision for the Future (Head of Communities & Transformation, June 2025).
- Review community planning governance structures (Head of Communities & Transformation, March 2025).
- Accelerate development of an interface between Housing's Servitor system and the Council's Integra financial system (Director of Environment, September 2025)
- Further review of the Community Council Scheme of Establishment to incorporate new national guidance (Head of HR & Corporate Services, March 2025).
- Continue with manual checks by Procurement of all Housing invoices or certificated payments over £50k until the new Servitor/Integra interface is in place (Chief Procurement Officer, March 2025)
- Implement a proportionate response to the new <u>Consumer Duty</u>, March 2025, Director of Business Operations & Partnerships. https://consumer.scot/media/a3nnuxre/how-to-meet-the-consumer-duty-guidance-for-public-authorities-draft.pdf

Certificates of Assurance for Internal Financial Control

The Chief Executive, Directors of each Department and the Chief Executive of the Culture and Leisure Trust have all signed Certificates of Assurance for Internal Control and have confirmed that to the best of their knowledge, corporate governance arrangements and financial controls in their Department have been, and are, working well and there are no new significant matters arising which would require to be raised specifically.

There are two exceptions to this, namely from the Chief Officer, IJB stating there is an ongoing investigation in relation to anomalies identified within the access to funds account and that work is ongoing with Internal Audit to progress this. In addition, the Director of Environment stated that there have been six breaches of the Employee Code of Conduct within the Department; five of the six breaches affected service delivery. The other breach is being covered within the service.



Statement on the role of the Chief Financial Officer in Local Government

Under the Code we are required to state whether we comply with the CIPFA statement on the role of the Chief Financial Officer in Local Government and, if not, to explain how our governance arrangements deliver the same impact. The full statement is:

The Chief Financial Officer in a public service organisation:

- Is a key member of the Leadership Team, helping it to develop and implement strategy and to resource and deliver the Council's strategic objectives sustainably and in the public interest;
- Must be actively involved in, and able to bring influence to bear on, all material business
 decisions to ensure immediate and longer-term implications, opportunities and risks are fully
 considered, and alignment with the Council's financial strategy; and
- Must lead the promotion and delivery by the whole Council of good financial management so
 that public money is safeguarded at all times and used appropriately, economically, efficiently
 and effectively.

To deliver these responsibilities the Chief Financial Officer:

- Must lead and direct a finance function that is resourced to be fit for purpose; and
- Must be professionally qualified and suitably experienced.

The Council considers that it is fully compliant with the above statement.

Assurance

We consider that the governance and internal control environment operating during 2023/24 provided reasonable and objective assurance that any risks impacting on the achievement of our strategic outcomes were identified, and appropriate actions were taken.

Looking ahead well-established systems remain in place to review our governance and internal control environment. We will continue to review our corporate governance arrangements and closely monitor progress on the key improvement actions to support our ultimate aim: making people's lives better in East Renfrewshire.

Cllr Owen O'Donnell Leader of the Council

Steven Quinn Chief Executive On behalf of East Renfrewshire Council



Remuneration Report

This statement provides information on the remuneration and pension benefits for the senior officers and members of East Renfrewshire Council.

The Local Authority Accounts (Scotland) Amendment Regulations 2011 (SSI No. 2011/64) amend the Local Authority Accounts (Scotland) Regulations 1985 (SI No. 1985/267) and require local authorities in Scotland to prepare a Remuneration Report as part of the annual statutory accounts.

All information disclosed in sections 3 to 7 in this Remuneration Report have been audited by the Council's appointed auditor, Ernst and Young. The other sections of the Remuneration Report will be reviewed by Ernst and Young to ensure that they are consistent with the financial statements.

1. Remuneration Policy for the Leader of the Council, Provost and Senior Councillors.

The remuneration of councillors is regulated by the Local Governance (Scotland) 2004 (Remuneration) Regulations 2007 (SSI No 2007/183). In 2023/24 their average salary increased by 2.7% The Regulations provide for the grading of councillors for the purposes of remuneration arrangements, as either the Leader of the Council, the Provost, Senior Councillors or Councillors. The Leader of the Council and the Provost cannot be the same person for the purposes of payment of remuneration. A Senior Councillor is a councillor who holds a significant position of responsibility in the Council's political management structure.

When determining the level of remuneration for councillors the Scottish Ministers consider the recommendations of the Scottish Local Authority Remuneration Committee (SLARC). SLARC is an advisory Non-Departmental Public Body set up in 2005 to advise Scottish Ministers on the remuneration, allowances and expenses incurred by the Council's councillors.

The salary that is to be paid to the Leader of the Council is set out in the Regulations. From 1 April 2023 the maximum annual salary for the Leader of East Renfrewshire Council was £33,503. The Regulations permit the council to remunerate one Provost and set out the salary that should be paid.

The Regulations also set out the remuneration that may be paid to Senior Councillors and the total number of Senior Councillors the Council may have. The maximum yearly amount that may be paid to a Senior Councillor is 75 per cent of the total yearly amount payable to the Leader of the Council. The total yearly amount payable by the Council for remuneration of all of its Senior Councillors shall not exceed £203,518. The Council is able to exercise local flexibility in the determination of the precise number of Senior Councillors and their salary within these maximum limits.

In 2023/24 East Renfrewshire Council had 7 Senior Councillors, which is two less than the maximum number permitted within the regulations, and the annual remuneration paid to these councillors totalled £175,896. The Regulations also permit the Council to pay contributions or other payments as required to the Local Government Pension Scheme in respect of those councillors who elect to become councillor members of the pension scheme.

The scheme which encompasses the salaries of all elected members including the Leader, Provost and Senior Councillors was approved by the Scottish Government on 30 January 2023.



2. Remuneration Policy for Senior Employees

The annual pay awards are determined at a national level within the framework of the Scottish Joint Council (SJC) for Local Government Employees and within the framework of the Scottish Negotiating Committee for Teachers (SNCT) for teachers and associated professionals. The SJC has representatives from Local Authorities (COSLA representing Employers side) and Trade Unions (Employee side represented by GMB, Unison and Unite). The SNCT is a tripartite body compromising members from Local Authorities (COSLA representing Employers side), Trade Unions (Employee side represented by EIS, NASUWT, SSTA and VOICE) and Scottish Government.

Any changes proposed to local terms and conditions that would affect remuneration require to be taken to East Renfrewshire Cabinet for approval. The Cabinet membership comprises only of Elected Members on the administration.

3. Remuneration of Senior Employees

The Local Authority Accounts (Scotland) Regulations 2014 provides definitions of a "senior employee" as those who have responsibility for management of the local authority, the Council has interpreted this guidance to include the Chief Executive and those staff reporting directly to the Chief Executive. In addition, the guidance states that the Chief Executive of any subsidiary body should also be included, and in this regard the Chief Executive of East Renfrewshire Culture & Leisure Trust, whose salary is set by the Trust's Board, has been included. The regulations also state that those who hold posts that are politically restricted should be included and to this effect the Council's Chief Social Work officer has been included. The remuneration paid to senior employees, including additional payments for election work, is set out in the following table. Generally senior employees are reimbursed for election work within the relevant financial year, however, payments made to the Chief Executive (Lorraine McMillan) are phased as indicated below:-

2022/23 Scottish Parliamentary Election, 6 May 2021 (25%)

Scottish Local Government Elections, 5 May 2022 (100%)

2023/24 No payments for election work were made during 2023/24



East Renfrewshire Council

		Salary, Fees and Allowances	Election work	Compensat- ion for loss of office	Taxable Expenses and Allows	Total
		£	£	£	£	£
Steven Quinn (Chief Executive commenced on	2023/24 2022/23	87,663	-		-	87,663
14/08/23. Full year equivalent salary for 2023/24 was £138,508)	2022,20	-	-	- -	-	-
Lorraine McMillan (Chief Executive retired 30/07/23.	2023/24	45,160	843	-	-	46,003
Full Year equivalent salary for 2023/24 was £138,508)	2022/23	130,231	2,085	-	-	132,316
Mark Ratter	2023/24	126,250	-	-	-	126,250
(Director of Education)	2022/23	119,025	-	-	-	119,025
Julie Murray *	2023/24	128,143	-	-	-	128,143
(Chief Officer of East Renfrewshire Integration Joint Board)	2022/23	120,811	-	-	-	120,811
Kate Rocks * (Chief Social Work Officer resigned	2023/24 2022/23	- 34,831	-	-	-	- 34,831
15/08/22. Full Year equivalent salary for 2022/23 was £97,338)	2022/23	34,031	-	-	-	34,031
Raymond Prior* (Chief Social Worker commenced	2023/24	102,950	-	-	-	102,950
on 01/08/22. Full year equivalent salary for 2022/23 was £97,338)	2022/23	64,620	-	-	-	64,620
Andrew Cahill	2023/24	-	-	-	-	-
(Director of Environment, retired 01/11/22. Full year equivalent salary for 2022/23 was £119,368)	2022/23	67,145	-	-	-	67,145
Margaret McCrossan	2023/24	112,803	-	-	-	112,803
(Head of Accountancy/ Chief Financial Officer)	2022/23	106,348	150	-	-	106,498
Louise Pringle (Director of Business Operations &	2023/24	126,250	- 150	-	-	126,250
Partnerships.)	2022/23	119,024	150	-	-	119,174
Caitriona McAuley (Director of Environment. Commenced on	2023/24 2022/23	126,250 28,879	-	-	-	126,250 28,879
01/01/23. Full Year Equivalent salary for 2022/23 was £119,368)	2022/23	20,079	-	-	-	20,019
Gerry Mahon	2023/24	89,409	-	-	-	89,409
(Chief Officer – Legal and Procurement)	2022/23	84,871	150	-	-	85,021
Michelle Blair (Chief Auditor)	2023/24 2022/23	63,973 60,303	- 150	_	_	63,973 60,453
* This salary is funded jo	intly with NHS	S Greater Glasgo		•	_	00,400
East Renfrewshire Cult	ure & Leis	ure i rust				
Anthony McReavy	2023/24	98,089	-	-	-	98,089
(Chief Executive Culture & Leisure Trust)	2022/23	92,476	-	-	-	92,476



4. Remuneration of Senior Councillors

		Salary - Payments made by Council				Re-imbursen	ment of Members	Expenses		Total Salary	Total Salary Expenses	
Name (A)			Less Recharge to External Bodies	Net Allowances Paid	Car & Van Expenses - Reimbursed	Other Travel Expenses - Reimbursed	Subsistence, Training & Conference Expenses		Total Expenses (F to I)	Expenses Total Salary Expenses 2023/24 (E + J)	2022/23	
(A)	(B)	(C) £	(D) £	(E) £	(F)£	(G) £	(H) £	(I) £	(J) £	(K)£	(L) £	
O'Donnell	Leader of the Council from 25 May 2022. Convenor for Environment from 25 May 2022 until 7 September 2022	33,503	•	33,503	-	501	674	89	1,264	34,767	29,126	
Montague	Provost from 25 May 2022	25,128	-	25,128	-	-	585	141	726	25,854	21,966	
		58,631	-	58,631	-	501	1,259	230	1,990	60,621	51,092	
Anderson	Convener for Education and Equalities from 25 May 2022 until 7 September 2022. Convenor of Education, Culture and Leisure from 7 September 2022.	25,128	-	25,128	-	-	-	111	111	25,239	21,960	
Campbell	Depute Provost from 25 May 2022	25,128	-	25,128	-	-	-	111	111	25,239	21,970	
Cunningham	Deputy Provost and Convener for Environment until 5 May 2022. Chair of Planning Applications Committee/Local Review Body from 25 May 2022.	25,128	-	25,128	-	12	-	210	222	25,350	24,310	
Devlin	Convener for Housing & Maintenance Services until 7 September 2022. Convenor for Environment and Housing from 7 September 2022.	25,128	-	25,128	-	-	-	655	655	25,783	24,615	
Edlin	Chair of Licensing Committee from 25 May 2022	25,128	-	25,128	-	-	-	91	91	25,219	21,999	
McLean	Vice Chair of Planning Applications Committee/Local Review Body from 7 September 2022.	25,128	-	25,128	-	-	-	29	29	25,157	23,246	
Morrison	Chair of Audit & Scrutiny Committee from 25 May 2022	25,128	-	25,128	=	-	-	111	111	25,239	21,959	
	Senior Councillors	175,896	-	175,896	-	12	-	1,318	1,330	177,226	160,059	
	All Other Councillors(note 1)	180,891	-	180,891	514	669	674	1,246	3,103	183,994	194,357	
	Total	415,418	-	415,418	514	1,182	1,933	2,794	6,423	421,841	405,508	

Notes: The undernoted receive remuneration as representatives of the Council on outside bodies.

1. Councillor Pragnell, included in All Other Councillors, receives payment directly from the NHS Greater Glasgow and Clyde as a member of the Board



5. Pension Entitlement

Pension benefits for councillors and local government employees are provided through the Local Government Pension Scheme (LGPS).

Councillors' pension benefits are based on career average pay. The councillor's pay for each year or part year ending 31 March (other than the pay in the final year commencing 1 April) is increased by the increase in the cost of living, as measured by the appropriate index (or indices) between the end of that year and the last day of the month in which their membership of the scheme ends. The total of the revalued pay is then divided by the period of membership to calculate the career average pay. This is the value used to calculate the pension benefits.

For local government employees a final salary pension scheme operated until 31 March 2015. This means that pension benefits were based on the final year's pay and the number of years that person has been a member of the scheme. However, from April 2015 the pension salary will be calculated on a career average salary and the accrued rate will be based on 1/49th of this calculation and years of pensionable service.

There is no automatic entitlement to a lump sum. Scheme members may opt to give up (commute) pension for a lump sum up to the limit set by the Finance Act 2004. Prior to 1 April 2015, the accrual rate guaranteed a pension based on 1/60th of final pensionable salary and years of pensionable service. (Prior to 2009 the accrual rate guaranteed a pension based on 1/80th and a lump sum based on 3/80th of final pensionable salary and years of pensionable service).

The value of the accrued benefits has been calculated on the basis of the age at which the person will first become entitled to receive a full pension on retirement without reduction on account of its payment at that age; without exercising any option to commute pension entitlement into a lump sum; and without any adjustment for the effects of future inflation.

The scheme's normal retirement age for both councillors and employees is their state retirement age.

From 1 April 2009 a six tier contribution system was introduced with contributions from scheme members being based on how much pay falls into each tier. This is designed to give more equality between the cost and benefits of scheme membership. Prior to 2009 contributions rates were set at 6% for all non-manual employees.

The tiers and scheme members' contribution rates for 2023/24 and 2022/23 are as follows:-

Actual Pensionable pay	Contribution rate 2023/24	Actual Pensionable pay	Contribution rate 2022/23
On pensionable pay up to and including £32,133	7.2%	On pensionable pay up to and including £29,186	7.2%
On pensionable pay £32,134 to £43,257	8.7%	On pensionable pay £29,187 to £39,289	8.7%
On pensionable pay £43,258 to £51,291	9.7%	On pensionable pay £39,290 to £46,586	9.7%
On pensionable pay £51,292 to £67,975	10.4%	On pensionable pay £46,587 to £61,740	10.4%
On pensionable pay £67,976 to £92,693	11.5%	On pensionable pay £61,741 to £84,190	11.5%
On pensionable pay above £92,694	11.9%	On pensionable pay above £84,191	11.9%

If a person works part-time their contribution rate is worked out on the whole-time pay rate for the job, with actual contributions paid on actual pay earned.

The pension entitlements of Senior Employees for the year to 31 March 2024 are shown in the table below, together with the contribution made by the Council to each Senior Employee's pension during the year.



The pension figures shown relate to the benefits that the person has accrued as a consequence of their total local government service, and not just their current appointment, including any service with a Council subsidiary body.

East Renfrewshire Council

Name and Post Title	In Year F contri	Pension bution	Accrued	23/24 I Pension nefits	Pension B	n Accrued enefits since rch 2023
	2023/24 £	2022/23 £	Pension £000	Lump Sum £000	Pension £000	Lump Sum £000
Steven Quinn (Chief Executive commenced 14/08/23)	16,721	-	2	-	2	-
Lorraine McMillan (Chief Executive retired 30/07/23)	8,902	25,135	39	5	1	-
Mark Ratter (Director of Education)	24,356	22,972	53	-	8	-
Julie Murray (Chief Officer of East Renfrewshire Integration Joint Board)	24,721	23,316	59	68	5	4
Raymond Prior (Chief Social Worker Commenced 01/08/22)	19,861	16,603	36	39	6	4
Margaret McCrossan (Head of Accountancy / Chief Financial Officer)	21,762	20,525	75	125	13	19
Louise Pringle (Director of Business Operations and partnerships)	24,356	22,972	47	44	8	5
Caitriona McAuley (Director of Environment. Commenced 01/01/23)	24,356	5,574	36	39	36	39
Gerry Mahon (Chief Officer – Legal and Procurement)	17,249	16,380	44	53	3	-
Michelle Blair (Chief Auditor)	12,342	11,639	31	37	4	2
East Renfrewshire Cul	ture and Lei	sure Trust				
Anthony McReavy (Chief Executive of East Renfrewshire Culture & Leisure Trust)	18,923	17,848	17	-	3	-



Senior Councillors

The pension entitlements for Senior Councillors for the year to 31 March 2024 are shown in the table below, together with the contributions made by the Council to each Senior Councillor's pension during the year.

Name and Post Title		Pension bution	2023 Accrued Bene	Pension	Change in Pension since 31 M	Benefits
	2023/24 £	2022/23 £	Pension £000	Lump Sum £000	Pension £000	Lump Sum £000
Cllr Anderson - Convener for Education and Equalities from 25 May 2022 until 7 September 2022. Convenor of Education, Culture and Leisure from 7 September 2022.	4,850	4,214	1	-	-	-
Cllr Campbell - Depute Provost from 25 May 2022	4,850	4,214	1	-	-	-
Cllr Cunningham — Deputy Provost and Convener for Environment until 5 May 2022. Chair of Planning Applications Committee/Local Review Body from 25 May 2022.	-	-	-	-	-	-
Cllr Devlin — Convener for Housing & Maintenance Services until 7 September 2022. Convenor for Environment and Housing from 7 September 2022.	4,850	4,659	4	-	1	-
Cllr Edlin - Chair of Licensing Committee from 25 May 2022	-	-	-	-	-	-
Cllr McLean - Vice Chair of Planning Applications Committee/Local Review Body from 7 September 2022.	4,850	4,478	3	-	1	-
Cllr Montague – Provost from 25 May 2022	-	-	-	-	-	-
Cllr Morrison – Chair of the Audit and Scrutiny Committee from 25 May 2022	4,850	4,214	1	-	-	-
Cllr O'Donnell – Leader of the Council from 25 May 2022	6,466	5,511	1	-	-	-

All senior members shown in the above table, with the exception of Cllr Cunningham, Cllr Edlin and Cllr Montague, are members of the Local Government Pension Scheme.



6. Remuneration of Employees

The Council's employees receiving more than £50,000 remuneration for the year (excluding employer's pension contributions and including redundancy payments) were paid the following amounts:

Remuneration band		23/24		2022/23				
	Number o	f employees		Number	of employees			
	Teachers	Employees	Total	Teachers	Employees	Total		
£50,000 - £54,999	440	66	506	103	58	161		
£55,000 - £59,999	91	51	142	82	25	107		
£60,000 - £64,999	95	31	126	28	18	46		
£65,000 - £69,999	61	10	71	26	3	29		
£70,000 - £74,999	41	10	51	6	8	14		
£75,000 - £79,999	22	1	23	4	1	5		
£80,000 - £84,999	13	1	14	3	3	6		
£85,000 - £89,999	8	4	12	1	2	3		
£90,000 - £94,999	2	-	2	=	10	10		
£95,000 - £99,999	3	10	13	2	-	2		
£100,000 - £104,999	2	1	3	1	-	1		
£105,000 - £109,999	-	-	-	-	1	1		
£110,000 - £114,999	1	1	2	-	-	-		
£115,000 - £119,999	1	-	1	-	2	2		
£120,000 - £124,999	-	-	-	-	1	1		
£125,000 - £129,999	-	4	4	-	-	-		
£130,000 - £134,999	-	-	-	-	1	1		
£135,000 - £139,999	-	-	-	-	1	1		

7. Exit Packages

The Code requires disclosure of all exit packages agreed, in rising bands. The table below shows all exit packages that were accrued in the year, of which all were voluntary. Exit package values include redundancy, compensatory lump sum, pension strain and notional capitalised compensatory added years costs (CAY). The notional capitalised compensatory added years costs are based on an assessment of the present value of all future payments to the retiree until death. Notional capitalised compensatory added years and pension strain costs relating to teachers are based on Scottish Public Pensions Agency calculations.

(a) Exit packages Bands	(b) Number ((b) Number of Leavers		(c) Cash Value		(d) Notional CAY Value		t of exit in each
			£	£	£	£		
	2023/24	2022/23	2023/24	2022/23	2023/24	2022/23	2023/24	2022/23
£0-£20,000	8	6	115,833	52,985	-	12,757	115,833	65,742
£20,001-£40,000	10	2	281,803	59,880	-	-	281,803	59,880
£40,001-£60,000	7	1	342,390	18,741	_	39,104	342,390	57,845
£60,001-£80,000	1	1	64,904	73,616	-	_	64,904	73,616
£80,001-£100,000	5	1	420,186	98,779	24,910	-	445,096	98,779
£100,001-£150,000	11	1	1,268,519	102,316	33,820	-	1,302,339	102,316
>£150,001	2	-	334,776	_	_	-	334,776	-
Total Cost	44	12	2,828,411	406,317	58,730	51,861	2,887,141	458,178
included in CIES								



8. Trade Union

Below is a list of the information that local councils are required to publish on facility time usage and spend by trade union representatives.

Relevant Union Officials – Non Teaching									
Number of employees who were relevant union officials from 1	Full-time equivalent								
April 2023 to 31 March 2024	employee number								
	1								
Percentage of time spent on facility tir	ne								
Percentage of time	Number of Employees								
0%									
1-50%									
51%-99%									
100%	1								
Percentage of pay-bill spent on facility t	time								
Total Cost of Facility Time	£72,437								
Total Wage Bill	£106,395,225								
Percentage of Wage Bill spent on facility time	0.07%								
Time spent on paid trade union activities as a percentage of total	100%								
paid facility time hours									

Relevant Union Officials - Teaching						
Number of employees who were relevant union officials from 1	Full-time equivalent					
April 2023 to 31 March 2024	employee number					
	1.4					
Percentage of time spent on facility time Percentage of time 0% 1-50% 151%-99% 100% Percentage of pay-bill spent on facility time						
Percentage of time	Number of Employees					
0%						
1-50%	1					
51%-99%						
100%	1					
Percentage of pay-bill spent on facility t	time					
Total Cost of Facility Time	£125,806					
Total Wage Bill	£96,503,070					
Percentage of Wage Bill spent on facility time	0.13%					
Time spent on paid trade union activities as a percentage of total	100%					
paid facility time hours						

Councillor Owen O'Donnell Leader of the Council

Steven Quinn Chief Executive



Comprehensive Income and Expenditure Statement

This statement shows the accounting cost in the year of providing services in accordance with International Financial Reporting Standards, rather than the amount to be funded from taxation (or rents). The individual segments reflect the reporting structure of the Council. Authorities raise taxation (and rents) to cover expenditure in accordance with statutory requirements; this may be different from the accounting cost. The taxation position is shown in both the Expenditure and Funding Analysis and the Movement in Reserves Statement.

Year E	inded 31 Marc	h 2023		Year I	Ended 31 Marc	ch 2024
Gross Expenditure £000	Gross Income £000	Net Expenditure £000		Gross Expenditure £000	Gross Income £000	Net Expenditure £000
182,820	(19,083)	163,737	Education	206,872	(18,509)	188,363
150,014	(82,011)	68,003	HSCP – Provision of Services	158,865	(91,036)	67,829
48,008	(11,391)	36,617	Environment	41,540	(11,664)	29,876
23,076	(14,370)	8,706	Business Operations & Partnerships	24,241	(13,809)	10,432
561	(273)	288	Chief Executive's Office	626	(284)	342
6,434	(109)	6,325	Other Expenditure & Income	11,309	(3,113)	8,196
3,664	(254)	3,410	Support Services – Chief Executive's Office	2,875	(221)	2,654
13,442	(283)	13,159	Support Services – Business Operations & P'ships.	13,283	(288)	12,995
2,030	(566)	1,464	Support Services – Environment	1,610	(147)	1,463
430,049	(128,340)	301,709	Cost of general fund services	461,221	(139,071)	322,150
19,269	(14,024)	5,245	HRA	16,541	(15,219)	1,322
449,318	(142,364)	306,954	Cost of Services	477,762	(154,290)	323,472
		(490)	Other operating expenditure/ (income) (Note 12)			(6,661)
		9,569	Financing and investment income and expenditure (Note 13)			1,671
		(288,825)	Taxation and non-specific grant income (Note 14)			(303,870)
		27,208	(Surplus) or Deficit on Provision of Services			14,612
		(81,592)	(Surplus) or deficit on revaluation of Non-Current assets (Note 26)			(70,692)
		4,229	Impairment losses on non-current assets charged to the Revaluation Reserve (Note 26)			71,921
		-	Surplus or deficit on revaluation of available for sale financial assets			
		(185,547)	Actuarial (gains)/losses on pension assets/liabilities (Note 26)			135,934
		(262,910)	Other Comprehensive (Income) and Expenditure			137,163
		(235,702)	Total Comprehensive (Income) and Expenditure			151,775



Movement in Reserves Statement

This statement shows the movement from the start of the year to the end on the different reserves held by the Council, analysed into 'usable reserves' (i.e. those that can be applied to fund expenditure or reduce local taxation) and 'unusable reserves'.

The statement shows how the movements in year of the council's reserves are broken down between gains and losses incurred in accordance with generally accepted accounting practices and the statutory adjustments required to return to the amounts chargeable to council tax (or rents) for the year.

The Increase/Decrease line shows the statutory General Fund Balance and Housing Revenue Account Balance movements in the year following those adjustments.

	Unallocated General Fund Balance £000	Earmarked General Fund Balance £000	Housing Revenue Account £000	Capital Grants & Receipts Unapplied	Repairs & Renewals Fund £000	Insurance Fund £000	Capital Reserve £000	Total Usable Reserves £000	Unusable Reserves £000	Total Authority Reserves £000
Balance at 31 March 2023 carried forward Movement in reserves	(6,658)	(45,456)	(1,798)	-	(3,211)	(1,946)	(5,402)	(64,471)	(803,434)	(867,905)
during 2023/24										
Total Comprehensive (Income) and Expenditure	8,332	-	6,280	-	-	-	-	14,612	137,163	151,775
Adjustments between accounting basis & funding basis under regulations (Note 10)	(12,977)	-	(6,183)	-	-	-	147	(19,013)	19,013	-
(Increase)/Decrease in 2023/24	(4,645)	-	97	-	-	-	147	(4,401)	156,176	151,775
Net transfer (to) or from reserves	3,967	10,992	-	-	(1,239)	(98)	(13,622)	-	-	-
Balance at 31 March 2024 carried forward	(7,336)	(34,464)	(1,701)	-	(4,450)	(2,044)	(18,877)	(68,872)	(647,258)	(716,130)

Balance at 31 March 2022 carried forward Movement in reserves during 2022/23	(11,772)	(34,417)	(1,867)	(2,628)	(3,647)	(1,903)	(2,671)	(58,905)	(573,298)	(632,203)
Total Comprehensive (Income) and Expenditure	23,910	-	3,298	-	-	-	-	27,208	(262,910)	(235,702)
Adjustments between accounting basis & funding basis under regulations (Note 10)	(29,730)	-	(3,229)	2,628	-	-	(2,443)	(32,774)	32,774	-
(Increase)/Decrease in 2022/23	(5,820)	-	69	2,628	-	-	(2,443)	(5,566)	(230,136)	(235,702)
Net transfer (to) or from reserves	10,934	(11,039)	-	-	436	(43)	(288)	-	-	-
Balance at 31 March 2023 carried forward	(6,658)	(45,456)	(1,798)	-	(3,211)	(1,946)	(5,402)	(64,471)	(803,434)	(867,905)



The Balance Sheet shows the value as at the Balance Sheet date of the assets and liabilities recognised by the Council. The net assets of the Council (assets less liabilities) are matched by the reserves held by the Council. Reserves are reported in two categories. The first category of reserves is usable reserves, i.e. those reserves that the Council may use to provide services, subject to the need to maintain a prudent level of reserves and any statutory limitations on their use (for example the Capital Reserve that may only be used to fund capital expenditure or repay debt). The second category of reserves is those that the Council is not able to use to provide services. This category of reserves includes reserves that hold unrealised gains and losses (for example the Revaluation Reserve), where amounts would only become available to provide services if the assets are sold; and reserves that hold timing differences shown in the Movement in Reserves Statement line 'Adjustments between accounting basis and funding basis under regulations'.

31 March 2023 £000		Notes	31 March 2024 £000
934,612	Property, Plant & Equipment	15	929,321
285	Heritage Assets	16	318
140	Intangible Assets	18	148
247	Investments	20	243
131,896	Defined Benefit Asset	40	-
1,067,180	Long Term Assets		930,030
-	Assets Held for Sale	19	60
481	Short Term Intangible Assets		-
588	Inventories		681
24,689	Short Term Debtors	21	24,143
4,999	Short Term Investments	20	-
62,281	Cash and Cash Equivalents	23	35,640
93,038	Current Assets		60,524
(377)	Short Term Borrowing	20	(16)
(5,368)	Finance Leases including PFI/PPP	20	(5,567)
(64,414)	Short Term Creditors	24	(49,350)
(640)	Provisions – short term	25	(592)
(70,799)	Current Liabilities		(55,525)
(166)	Provisions – long term	25	(1,295)
(127,639)	Long Term Borrowing	20	(127,623)
(5)	Long Term Creditors	24	(5)
(68,132)	PFI/PPP Finance Lease	20	(62,565)
(17,398)	Defined Benefit Pension Liability	40	(16,886)
(8,174)	Capital Grant Receipts in Advance	32	(10,525)
(221,514)	Long Term Liabilities		(218,899)
867,905	Net Assets		716,130
(64,471)	Usable Reserves	11	(68,872)
(803,434)	Unusable Reserves	26	(647,258)
(867,905)	Total Reserves		(716,130)

W. M.Co

Margaret McCrossan CPFA Head of Accountancy (Chief Financial Officer) The unaudited financial statements were issued on 12 June 2024



Cash Flow Statement

The Cash Flow Statement shows the changes in cash and cash equivalents of the Council during the reporting period. The statement shows how the Council generates and uses cash and cash equivalents by classifying cash flows as operating, investing and financing activities. The amount of net cash flows arising from operating activities is a key indicator of the extent to which the operations of the Council are funded by way of taxation and grant income or from the recipients of services provided by the council. Investing activities represent the extent to which cash outflows have been made for resources which are intended to contribute to the council's future service delivery. Cash flows arising from financing activities are useful in predicting claims on future cash flows by providers of capital (i.e. borrowing) to the council.

2022/23		2023/24
£000		£000
27,208	Net (surplus) or deficit on the provision of services	14,612
(33,916)	Adjustments to net surplus or deficit on the provision of services for non-cash movements (Note 27)	(18,768)
-	Adjustments for items included in the net surplus or deficit on the provision of services that are investing and financing activities	-
(6,708)	Net cash flows from Operating Activities	(4,156)
20,205	Investing Activities (Note 28)	30,055
(12,964)	Financing Activities (Note 29)	742
533	Net (increase) or decrease in cash and cash equivalents	26,641
(62,814)	Cash and cash equivalents at the beginning of the reporting period	(62,281)
(62,281)	Cash and cash equivalents at the end of the reporting period [(Including Bank Overdraft) - (Note 23)	(35,640)



Notes to the Accounts

1. **ACCOUNTING POLICIES**

General Principles

The Statement of Accounts summarises the Council's transactions for the 2023/24 financial year and its position at the year-end of 31 March 2024. The Council is required to prepare an annual Statement of Accounts by the Local Authority Accounts (Scotland) Regulations 1985 and the Local Government in Scotland Act 2003, section 12 of which requires the accounts to be prepared in accordance with proper accounting practices. These practices primarily comprise the Code of Practice on Local Authority Accounting in the United Kingdom 2023/24 supported by International Financial Reporting Standards (IFRS) and statutory guidance issued under section 12 of the 2003 Act.

The accounting convention adopted in the Statement of Accounts is principally historical cost, modified by the revaluation of non-current assets and financial instruments.

Going Concern

The accounts have been prepared on the basis that the Council is a going concern and covers the period for at least the next 12 months following the approval of the financial statements to 30 September 2025. The concept of a going concern assumes that the Council's functions and services will continue to operate for the foreseeable future. The provisions in respect of going concern reporting requirements reflect the economic and statutory environment in which local authorities operate and confirm that, as local authorities cannot be created or dissolved without statutory prescription, they must prepare their accounts on a going concern basis of accounting. In accordance with the CIPFA Code of Practice on Local Authority Accounting (2023/24), the Council is required to prepare its annual accounts on a going concern basis unless informed by the relevant national body of an intention of dissolution without transfer of services or function to another entity. There has been no such notification.

On 28 February 2024 East Renfrewshire Council approved an updated Financial Planning report covering the period 2024 to 2030. At the same meeting a balanced budget was agreed for 2024/25, through the adoption of savings measures, the utilisation of fiscal flexibilities and a Council Tax freeze for which funding was received from the Scottish Government.

The Council's uncommitted general fund balance at 31 March 2024 is £7.336m (2.3% of annual revenue budget). Our policy is to hold a minimum of around 2% with an aim of 4%. Should additional cost pressures in 2024/25 exceed the remaining uncommitted general fund balance, the Council would consider a range of options as set out below.

The Council has a high level of balances of cash short term deposits, totalling £25.5m as at 31 March 2024. The Council's cashflow is monitored daily by management and the Council does not forecast any cashflow shortage through to 30 September 2025.

The Council continues to regularly monitor its financial position, providing regular updates to elected members through Cabinet reports. Any new spending pressures that cannot be accommodated within the agreed budget would be referred to full Council. Options for addressing any such budget gap would include consideration of restrictions on expenditure, revisions to service delivery or service standards, additional savings measures or reprioritisation of earmarked reserves and balances. Officers and members continue to liaise with COSLA and the Scottish Government, including the fiscal framework, in order to secure sustainable funding for local government in future.

Accruals of Income and Expenditure

Activity is accounted for in the year that it takes place, not simply when cash payments are made or received. In particular:



- Revenue from contracts with service recipients, whether for services or the provision of goods, is recognised when (or as) the goods or services are transferred to the service recipient in accordance with the performance obligations in the contract.
- Supplies are recorded as expenditure when they are consumed where there is a gap between the date supplies are received and their consumption; they are carried as inventories on the Balance Sheet.
- Expenses in relation to services received (including services provided by employees) are recorded as expenditure when the services are received rather than when payments are made.
- Interest receivable on investments and payable on borrowings is accounted for respectively
 as income and expenditure on the basis of the effective interest rate for the relevant financial
 instrument rather than the cash flows fixed or determined by the contract.
- When revenue and expenditure have been recognised but cash has not been received or paid, a debtor or creditor for the relevant amount is recorded in the Balance Sheet. Where debts may not be settled, the balance of debtors is written down and a charge made to revenue for the income that might not be collected.

Cash and Cash Equivalents

Cash is represented by cash in hand and deposits with financial institutions repayable without penalty on notice of not more than 24 hours. Cash equivalents are investments that mature within three months from the date of acquisition and that are readily convertible to known amounts of cash with insignificant risk of change in value.

In the Cash Flow Statement, cash and cash equivalents are shown net of bank overdrafts that are repayable on demand and form an integral part of the Council's cash management.

Prior Period Adjustments, Changes in Accounting Policies and Estimates and Errors

Prior period adjustments may arise as a result of a change in accounting policies. Where a change is made it is applied retrospectively by adjusting opening balances and comparative amounts.

Charges to Revenue for Non-Current Assets

Services, support services and trading accounts are debited with the following amounts to record the cost of holding fixed assets during the year:

- depreciation attributable to the assets used by the relevant service
- revaluation and impairment losses on assets used by the service where there are no accumulated gains in the Revaluation Reserve against which the losses can be written off
- amortisation of intangible fixed assets attributable to the service.

The Council is not required to raise council tax to fund depreciation, revaluation and impairment losses or amortisations. However, it is required to make an annual contribution from revenue towards the reduction in its overall borrowing requirement equal to loans fund principal charges. Depreciation, revaluation and impairment losses and amortisations are therefore replaced by the contribution in the General Fund Balance (loans fund principal), by way of an adjusting transaction with the Capital Adjustment Account in the Movement in Reserves Statement for the difference between the two.

Employee Benefits

Benefits Payable During Employment

Short-term employee benefits are those due to be settled within 12 months of the year-end. They include such benefits as wages and salaries and paid annual leave, and are recognised as an



expense for services in the year in which employees render service to the Council. An accrual is made for the cost of holiday entitlements earned by employees but not taken before the year-end which employees can carry forward into the next financial year.

Termination Benefits

Termination benefits are amounts payable as a result of a decision by the Council to terminate an officer's employment before the normal retirement date or an officer's decision to accept voluntary redundancy and are charged on an accruals basis to the relevant service line in the Comprehensive Income and Expenditure Statement when the Council is demonstrably committed to the termination of the employment of an officer or group of officers or making an offer to encourage voluntary redundancy. In this respect East Renfrewshire have treated Strain on the Pension Fund payments as termination benefits.

Post- Employment Benefits

Employees of the Council are members of two separate pension schemes:

- The Scottish Teachers' Superannuation Scheme, administered by the Scottish Government.
- The Local Government Pension Scheme, administered by Glasgow City Council.

Both schemes provide defined benefits to members (retirement lump sums and pensions), earned as employees working for the Council.

However, the arrangements for the teachers' scheme mean that liabilities for these benefits cannot ordinarily be identified specifically to the Council. The scheme is therefore accounted for as if it were a defined contribution scheme and no liability for future payments of benefits is recognised in the Balance Sheet.

The Local Government Pension Scheme

The Local Government Scheme is accounted for as a defined benefits scheme:

- The liabilities of the Strathclyde Pension Fund attributable to the Council are included in the Balance Sheet on an actuarial basis using the projected unit method - i.e. an assessment of the future payments that will be made in relation to retirement benefits earned to date by employees, based on assumptions about mortality rates, employee turnover rates, etc. and projections of projected earnings for current employees.
- Liabilities are discounted to their value at current prices, using a discount rate of 4.80% (based on the indicative rate of return on high quality corporate bonds).
- The assets of Strathclyde Pension Fund attributable to the Council are included in the Balance Sheet at their fair value:
 - o quoted securities current bid price
 - o unquoted securities professional estimate
 - o unitised securities current bid price
 - o property market value

The change in the net pension liability is analysed into the following components:

Service cost comprising:

Current service cost - the increase in liabilities as a result of years of service earned this year - allocated in the Comprehensive Income and Expenditure Statement to the services for which the employees worked

Past service cost - the increase in liabilities as a result of a scheme amendment or curtailment whose effect relates to years of service earned in earlier years - debited to the Surplus or Deficit on the



Provision of Services in the Comprehensive Income and Expenditure Statement as part of Non Distributable Costs

Gains/losses on settlements - the decrease in liabilities as a result of the Council entering into a transaction that eliminates all further legal or constructive obligation relating to the event, notwithstanding the financial guarantee (see Note 40) - credited to the Surplus on the Provision of Services in the Comprehensive Income & Expenditure Statement as part of Non Distributable Costs.

Net interest on the net defined benefit liability, i.e. net interest expenses for the council. The change during the period is the net defined benefit liability that arises from the passage of time charged to the Financing and Investment Income and Expenditure line of the Comprehensive Income and Expenditure Statement – this is calculated by applying the discount rate used to measure the defined benefit obligation at the beginning of the period to the net defined liability at the beginning of the period – taking into account any changes in the net defined benefit liability during the period as a result of contribution and benefit payments.

· Remeasurements comprising:

The return on plan assets - excluding amounts included in net interest on the net defined benefit liability – charged to the Pension Reserve as Other Comprehensive Income and Expenditure **Actuarial gains and losses** – changes in the net pensions liability that arise because events have not coincided with assumptions made at the last actuarial valuation or because the actuaries have updated their assumptions – charged to the Pensions Reserve as Other Comprehensive Income and Expenditure

 Contributions paid to the Strathclyde Pension Fund – cash paid as employer's contributions to the pension fund settlement of liabilities; not accounted for as an expense.

In relation to retirement benefits, statutory provisions require the General Fund Balance to be charged with the amount payable by the Council to the pension fund or directly to pensioners in the year, not the amount calculated according to the relevant accounting standards. In the Movement in Reserves Statement, this means that there are transfers to and from the Pensions Reserve to remove the notional debits and credits for retirement benefits and replace them with debits for the cash paid to the pension fund and pensioners and any such amounts payable but unpaid at the year-end. A negative balance that may arise on the Pensions Reserve thereby measures the beneficial impact to the General Fund of being required to account for retirement benefits on the basis of cash flows rather than as benefits are earned by employees.

Pension Net-Asset Recognition

Where the Council's share of the Local Government Pension Scheme is an overall asset position, reflecting that its share of the Funds' assets exceeds the present value of its liabilities to members, this is accounted for in line with the requirements of IAS 19 and IFRIC 14. Specifically, the asset recognised by the Council is limited to the extent to which the Council can recover the benefit of the asset through refunds or reduced contributions. This is referred to as an "asset ceiling". More information is provided in note 40 to the accounts.

Unfunded Pension Liabilities

In addition to normal scheme pension arrangements, certain employees also accrue benefits under unfunded pension arrangements. These unfunded pension liabilities are provided for in the Balance Sheet and disclosed separately when there is an overall net pension asset held by the Council. Reflecting the fact that there are no assets held to fund these and future payments are met through costs to the Council annually.

Discretionary Benefits

The Council also has restricted powers to make discretionary awards of retirement benefits in the event of early retirements. Any liabilities estimated to arise as a result of an award to any member of staff (including teachers) are accrued in the year of the decision to make the award and accounted for using the same policies as are applied to the Local Government Pension Scheme.

Common Good & Trusts

The Council administers a Common Good Fund. As part of the management agreements where land and buildings are confirmed as belonging to the Common Good, and where the Council is incurring costs or receiving income relating to those assets as the managing agent, then the Common Good pays a nominal annual £1 fee to the Council (if asked) in return for the management of the assets. The Council remains responsible for all costs and any income relating to the assets and is entitled to the use of the assets. The fund's assets do not represent assets available to the Council and as such are not included on the Council's balance sheet and the associated capital accounting entries are reflected in the Common Good Fund. The Common Good Fund shares the same accounting policies for valuation and depreciation with the Council. For assets held within the council's balance sheet that are subsequently identified as common good, the following principles will be followed:

- 1. With respect to properties determined to be wholly common good (both land and buildings thereon) then these will be transferred to the common good fund.
- 2. For assets where common good land only forms part of the site, i.e. where the common good land is effectively inseparable from the larger council subjects, then the common good land element will be shown at nil value.
- 3. For those council buildings occupying wholly common good land that is included within the common good fund. The building element, unless itself common good, will be retained as part of the council's assets

In addition, the Council also administers a number of trusts, details of which are listed within the Group accounts section of this document.

Events after the Balance Sheet date

Events after the Balance Sheet date are those events that occur between the end of the reporting period and the date when the Statements are authorised for issue. There are two types of events:-

- Adjusting events those that provide evidence of conditions that existed at the end of the reporting period, and the Statements are adjusted to reflect such events
- Non-adjusting events those that are indicative of conditions that arose after the reporting period, and the Statements are not adjusted

Events taking place after the date of authorisation for issue are not reflected in the Statements.

Financial Instruments

Financial Liabilities

Financial liabilities are recognised on the Balance Sheet when the Council becomes a party to the contractual provisions of a financial instrument and are initially measured at fair value and are carried at their amortised cost. Annual charges to the Financing and Investment Income and Expenditure line in the Comprehensive Income and Expenditure Statement for interest payable are based on the carrying amount of the liability, multiplied by the effective rate of interest for the



instrument. The effective interest rate is the rate that exactly discounts estimated future cash payments over the life of the instrument to the amount at which it was originally recognised.

For most of the borrowings that the Council has, this means that the amount presented in the Balance Sheet is the outstanding principal repayable and interest charged to the Comprehensive Income and Expenditure Statement is the amount payable for the year according to the loan agreement.

Financial Assets

Financial assets are classified based on a classification and measurement approach that reflects the business model for holding the financial assets and their cash flow characteristics.

The Council's business model is to hold investments to collect contractual cash flows. Financial assets are all therefore classified as amortised cost. In previous years these assets, although still recorded as amortised costs, were classed as loans and receivables.

Financial assets measured at amortised cost are recognised on the Balance Sheet when the Council becomes a party to the contractual provisions of a financial instrument and are initially measured at fair value. They are subsequently measured at their amortised cost. Annual credits to the Financing and Investing Income and Expenditure line in the Comprehensive Income and Expenditure Statement (CIES) for interest receivable are based on the carrying amount of the asset multiplied by the effective rate of interest for the instrument. For the financial assets held by the council, this means that the amount presented in the Balance Sheet is the outstanding principal receivable and interest credited to the CIES is the amount receivable for the year in the loan agreement.

Any gains and losses that arise on derecognition of an asset are credited or debited to the Financing and Investment Income and Expenditure line in the CIES.

Expected Credit Loss Model

The Council recognises expected credit losses on its financial assets held at amortised cost with the exception of deposits with Central Government and other Local Authorities. Only lifetime losses are recognised for trade receivables (debtors) held by the council.

Impairment losses are calculated to reflect the expectation that the future cash flows might not take place because the borrower could default on their obligations. Credit risk plays a crucial part in assessing losses. Where risk has increased significantly since an instrument was initially recognised, losses are assessed on a lifetime basis. Where risk has not increased significantly or remains low, losses are assessed on the basis of 12-month expected losses.

Fair Value Measurement

Where the Council values its financial assets or liabilities at fair value it uses valuation techniques that are appropriate in the circumstances and for which sufficient data is available, maximising the use of relevant observable inputs and minimising the use of unobservable inputs.

Inputs to the valuation techniques in respect of assets and liabilities for which fair value is measured are categorised within the fair value hierarchy, as follows:-

Level 1 - quoted prices (unadjusted) in active markets for identified assets or liabilities that the Council can access at the measurement date.

Level 2 - inputs other than quoted prices included within Level 1 that are observable for the asset or liability, either directly or indirectly. For example, PWLB loans, fixed or variable rate deposits (less than one year).

Level 3 - unobservable inputs for the asset or liability, e.g. PFI leases.



Government Grants and Contributions

Whether paid on account, by instalments or in arrears, government grants and third party contributions and donations are recognised as due to the Council when there is reasonable assurance that:

- the Council will comply with the conditions attached to the payments, and
- the grants or contributions will be received.

Amounts recognised as due to the Council are not credited to the Comprehensive Income and Expenditure Statement until conditions attached to the grant or contribution have been satisfied. Conditions are stipulations that specify that the future economic benefits or service potential embodied in the asset acquired using the grant or contribution are required to be consumed by the recipient as specified, or future economic benefits or service potential must be returned to the transferor.

Monies advanced as grants and contributions for which conditions have not been satisfied are carried in the Balance Sheet as creditors. When conditions are satisfied, the grant or contribution is credited to the relevant service line (attributable revenue grants and contributions) or Taxation and Non-Specific Grant Income (non-ringfenced revenue grants and all capital grants which fund capital expenditure of the Council) in the Comprehensive Income and Expenditure Statement.

Where capital grants are credited to the Comprehensive Income and Expenditure Statement, they are reversed out of the General Fund Balance in the Movement in Reserves Statement. Where the grant has yet to be used to finance capital expenditure, it is posted to the Capital Grants & Receipts Unapplied Reserve. Where it has been applied, it is posted to the Capital Adjustment Account. Amounts in the Capital Grants & Receipts Unapplied Reserve are transferred to the Capital Adjustment Account once they have been applied to fund capital expenditure or the General Fund, where the grant or contribution funds third party capital projects.

Business Improvement Districts

The Council is the billing authority for the Clarkston Business Improvement District, Giffnock Business Improvement District and Barrhead Business Improvement District. These are managed by an umbrella group led by the East Renfrewshire Chamber of Commerce and local businesses, who aim to promote and improve the respective areas for businesses and residents alike through publicised projects and events.

Heritage Assets

Heritage Assets are recognised and measured (including the treatment of revaluation gains and losses) in accordance with the Council's accounting policies on property, plant and equipment. However, some of the measurement rules are relaxed in relation to heritage assets as detailed below.

Statues

Six statues created by 19th century Eaglesham sculptor William Gemmel are housed in the former weaver's workshop. The workshop and contents were bequeathed to the Council and are reported in the Balance Sheet at insurance valuation which is based on market value, as at April 2024.

Civic Regalia

The chains of office used by the Provost and their partner, where relevant, are collectively known as Civic Regalia and are symbols of the Council of the Civic Office which the Provost holds.



There are 5 chains held in total at the Council's Headquarters. They are reported in the Balance Sheet at insurance valuation which is based on market value as at April 2024.

Number Plate

The Council owns a private registration plate (HS 0) which is on the car which the Council uses for civic duties. The number plate is reported on the Balance Sheet at market value, as at April 2024, provided by CarReg, one of the leading suppliers of number plates in Britain.

There are no depreciation charges on the heritage assets as it is considered that they will have indeterminate lives and high residual value.

Intangible Assets

Expenditure on non-monetary assets that do not have physical substance but are controlled by the Council as a result of past events (e.g. software licences) is capitalised when it is expected that future economic benefits or service potential will flow from the intangible asset to the Council.

Internally generated assets are capitalised where it is demonstrable that the project is technically feasible and is intended to be completed (with adequate resources being available) and the Council will be able to generate future economic benefits or deliver service potential by being able to sell or use the asset. Expenditure is capitalised where it can be measured reliably as attributable to the asset and is restricted to that incurred during the development phase (research expenditure cannot be capitalised).

Expenditure on the development of websites is not capitalised if the website is solely or primarily intended to promote or advertise the Council's goods or services.

Intangible assets are measured initially at cost. Amounts are not revalued, as the fair value of the assets held by the Council cannot be determined by reference to an active market. The depreciable amount of any intangible asset is amortised over its useful life to the relevant service lines in the Comprehensive Income and Expenditure Statement.

Where expenditure on intangible assets qualifies as capital expenditure for statutory purposes, amortisation, impairment losses and disposal gains and losses are not permitted to have an impact on the General Fund Balance. The gains and losses are therefore reversed out of the General Fund Balance in the Movement in Reserves Statement and posted to the Capital Adjustment Account.

Interests in Companies and Other Entities

The Council has material interests in companies and other entities that have the nature of subsidiaries, associates and joint ventures requiring it to prepare group accounts. In the Council's own single-entity accounts, the interests in companies and other entities are recorded as financial assets at cost, less any provision for losses.

Inventories

Inventories are included in the Balance Sheet at the lower of cost and net realisable value. The cost of inventories is assigned under either the First in First out (FIFO) or weighted average costing formulas.

Long Term Contracts

Long term contracts are accounted for on the basis of charging the Surplus or Deficit on the Provision of Services with the consideration allocated to the performance obligations satisfied based on the goods or services transferred to the service recipient during the financial year.

Leases

Leases are classified as finance leases where the terms of the lease transfer substantially all the risks and rewards incidental to ownership of the property, plant or equipment from the lessor to the lessee. All other leases are classified as operating leases.

Where a lease covers both land and buildings, the land and buildings elements are considered separately for classification.

Property, Plant and Equipment

Assets that have physical substance and are held for use in the production or supply of goods or services, for rental to others, or for administrative purposes and that are expected to be used during more than one financial year are classified as Property, Plant and Equipment.

Recognition

Expenditure on the acquisition, creation or enhancement of Property, Plant and Equipment is capitalised on an accruals basis, provided that it is probable that the future economic benefits or service potential associated with the item will flow to the Council and the cost of the item can be measured reliably. Expenditure that maintains but does not add to the asset's potential to deliver future economic benefits or service potential (i.e. repairs and maintenance) is charged as an expense when it is incurred.

Measurement

Assets are initially measured at cost, comprising:

- the purchase price
- any costs attributable to bringing the asset to the location and condition necessary for it to be capable of operating in the manner intended by management.

The Council does not capitalise borrowing costs incurred whilst assets are under construction.

The cost of an asset acquired other than by purchase is deemed to be its fair value, unless the acquisition does not have commercial substance (i.e. it will not lead to a variation in the cash flows of the Council). In the latter case, where an asset is acquired via an exchange, the cost of the acquisition is the carrying amount of the asset given up by the Council.

Land & Building and Plant & Equipment costing less than £10k are not treated as fixed assets. These de-minimis levels do not apply were certain categories of these assets are grouped together and form part of the approved capital programme.

Assets are then carried in the Balance Sheet using the following measurement bases:

- Infrastructure, community assets and assets under construction depreciated historical cost
- dwellings current value, determined using the basis of existing use value for social housing (EUV-SH)



- school buildings current value, but because of their specialist nature, are measured at depreciated replacement cost which is used as an estimate of current value
- surplus assets the current value measurement base is fair value, estimated at highest and best use from a market participant's perspective
- all other assets current value, determined as the amount that would be paid for the asset in its existing use (existing use value EUV).

Where there is no market-based evidence of current value because of the specialist nature of an asset, depreciated replacement cost (DRC) is used as an estimate of current value.

Assets included in the Balance Sheet at current value are revalued annually.

Impairment

Assets are assessed at each year-end as to whether there is any indication that an asset may be impaired. Where indications exist and any possible differences are estimated to be material, the recoverable amount of the asset is estimated and, where this is less than the carrying amount of the asset, an impairment loss is recognised for the shortfall.

Depreciation

Depreciation is provided for on all Property, Plant and Equipment assets. An exception is made for assets without a determinable finite useful life (i.e. freehold land and certain Community Assets) and assets that are not yet available for use (i.e. assets under construction). Depreciation is charged on a straight-line basis over the useful life of the assets (as advised by a suitably qualified officer). No depreciation is charged in the year of acquisition but a full year's depreciation is charged in the year of disposal.

Where an item of Property, Plant and Equipment has major components whose cost is significant in relation to the total cost of the item, the components are depreciated separately.

Disposals and Non-Current Assets Held for Sale

When it becomes probable that the carrying amount of an asset will be recovered principally through a sale transaction rather than through its continuing use, it is reclassified as an Asset Held for Sale. The asset is revalued immediately before reclassification and then carried at the lower of this amount and fair value less costs to sell. Where there is a subsequent decrease to fair value less costs to sell, the loss is posted to the Other Operating Expenditure line in the Comprehensive Income and Expenditure Statement. Gains in fair value are recognised only up to the amount of any previous losses recognised in the Surplus or Deficit on Provision of Services. Depreciation is not charged on Assets Held for Sale.

If assets no longer meet the criteria to be classified as Assets Held for Sale, they are reclassified back to non-current assets and valued at the lower of their carrying amount before they were classified as held for sale; adjusted for depreciation, amortisation or revaluations that would have been recognised had they not been classified as Held for Sale, and their recoverable amount at the date of the decision not to sell.

Assets that are to be abandoned or scrapped are not reclassified as Assets Held for Sale.

The written-off value of disposals is not a charge against council tax, as the cost of non-current assets is fully provided for under separate arrangements for capital financing. Amounts are appropriated to the Capital Adjustment Account from the General Fund Balance in the Movement in Reserves Statement.



Private Finance Initiative (PFI) and Similar Contracts

East Renfrewshire Council operates 5 PFI/PPP and similar projects. Please see Note 36 for details.

PFI and similar contracts are agreements to receive services, where the responsibility for making available the property, plant and equipment needed to provide the services passes to these contractors. As the Council is deemed to control the services that are provided under these schemes, and as ownership of the property, plant and equipment will pass to the Council at the end of the contracts for no additional charge, the Council carries the assets used under the contracts on its Balance Sheet as part of the Property, Plant and Equipment.

The original recognition of these assets at fair value (based on the cost to purchase the property, plant and equipment) was balanced by the recognition of a liability for amounts due to the scheme operator to pay for the capital investment.

Non-current assets recognised on the Balance Sheet are revalued and depreciated in the same way as property, plant and equipment owned by the Council.

The amounts payable to the PFI operators each year are analysed into five elements:

- fair value of the services received during the year debited to the relevant service in the Comprehensive Income and Expenditure Statement
- finance cost an average interest charge of 7.17% on the outstanding Balance Sheet liability, debited to the Financing and Investment Income and Expenditure line in the Comprehensive Income and Expenditure Statement
- contingent rent increases in the amount to be paid for the property arising during the contract, debited to the Financing and Investment Income and Expenditure line in the Comprehensive Income and Expenditure Statement
- payment towards liability applied to write down the Balance Sheet liability towards the PFI
 operator (the profile of write-downs is calculated using the same principles as for a finance
 lease)
- lifecycle replacement costs proportion of the amounts payable is posted to the Balance Sheet as a prepayment and then recognised as additions to Property, Plant and Equipment when the relevant works are eventually carried out.

Provisions, Contingent Liabilities and Contingent Assets Provisions

Provisions are made where an event has taken place that gives the Council a legal or constructive obligation that probably requires settlement by a transfer of economic benefits or service potential, and a reliable estimate can be made of the amount of the obligation. For instance, the Council may be involved in a court case that could eventually result in the making of a settlement or the payment of compensation.

Provisions are charged as an expense to the appropriate service line in the Comprehensive Income and Expenditure Statement in the year that the Council becomes aware of the obligation, and are measured as the best estimate at the balance sheet date of the expenditure required to settle the obligation, taking into account relevant risks and uncertainties.

When payments are eventually made, they are charged to the provision carried in the Balance Sheet. Estimated settlements are reviewed at the end of each financial year - where it becomes less than probable that a transfer of economic benefits will now be required (or a lower settlement than anticipated is made), the provision is reversed and credited back to the relevant service.

Contingent Liabilities

A contingent liability arises where an event has taken place that gives the Council a possible obligation whose existence will only be confirmed by the occurrence or otherwise of uncertain future events not wholly within the control of the Council. Contingent liabilities also arise in circumstances where a provision would otherwise be made but either it is not probable that an outflow of resources will be required or the amount of the obligation cannot be measured reliably.

Contingent liabilities are not recognised in the Balance Sheet but disclosed in a note to the accounts.

Reserves

Reserves are created by appropriating amounts out of the General Fund Balance in the Movement in Reserves Statement. When expenditure to be financed from a reserve is incurred, it is charged to the appropriate service in that year to score against the Surplus or Deficit on the Provision of Services in the Comprehensive Income and Expenditure Statement. The reserve is then appropriated back into the General Fund Balance in the Movement in Reserves Statement so that there is no net charge against council tax for the expenditure.

Certain reserves are kept to manage the accounting processes for non-current assets, financial instruments, retirement and employee benefits and do not represent usable resources for the Council.

VAT

VAT payable is included as an expense only to the extent that it is not recoverable from His Majesty's Revenue and Customs. VAT receivable is excluded from income.



2. **EXPENDITURE AND FUNDING ANALYSIS**

The objective of the Expenditure and Funding Analysis is to demonstrate to Council Tax (and Rent) payers how the funding available to the Council (i.e. Government Grants, Rents, Council Tax and Business Rates) for the year has been used in providing services in comparison with those resources consumed or earned by authorities in accordance with generally accepted accounting practices. The Expenditure and Funding Analysis also shows how this expenditure is allocated for decision making purposes between the Council's directorates. Income and expenditure accounted for under generally accepted accounting practices is presented more fully in the Comprehensive Income and Expenditure Statement.

Net Expenditure Chargeable to the General Fund and HRA Balances	2022/23 Adjustments Between Funding & Accounting Basis (See Note 3)	Net Expenditure in the Comprehensive Income & Expenditure Statement		Net Expenditure Chargeable to the General Fund and HRA Balances	2023/24 Adjustments Between Funding & Accounting Basis (See Note 3)	Net Expenditure in the Comprehensive Income & Expenditure Statement
£'000	£'000	£'000		£'000	£'000	£'000
153,052 62,932 25,775 7,381 (834) (4,365) 2,819	10,685 5,071 10,842 1,325 1,122 10,690 591	163,737 68,003 36,617 8,706 288 6,325 3,410	Education HSCP - Provision of Services Environment Business Operations & Partnerships Chief Executive's Office Other Expenditure & Income Support Services - Chief Executive's	167,169 67,333 24,955 10,500 (1,863) 5,291 2,734	21,194 496 4,921 (68) 2,205 2,905 (80)	188,363 67,829 29,876 10,432 342 8,196 2,654
8,732 1,127	4,427 337	13,159 1,464	Office Support Services – Business Ops & P'ships Support Services – Environment	9,707 1,481	3,288 (18)	12,995 1,463
256,619	45,090	301,709	Net Cost of General Fund Services	287,307	34,843	322,150
232	5,013	5,245	HRA	251	1,071	1,322
256,851	50,103	306,954	Cost of Services	287,558	35,914	323,472
(868) 8,422	378 1,147	(490) 9,569	Other operating expenditure Financing and investment income and expenditure	(890) 9,200	(5,771) (7,529)	(6,661) 1,671
(270,261)	(18,564)	(288,825)	Taxation and non-specific grant income	(285,457)	(18,413)	(303,870)
(5,856)	33,064	27,208	(Surplus) / Deficit on Provision of Services	10,411	4,201	14,612
(48,056)			Opening General Fund and HRA Balance	(53,912)		
(5,856)			(Surplus) / Deficit on General Fund and HRA Balance in Year	10,411		
(53,912)			Closing General Fund and HRA Balance*	(43,501)		

^{*}For a split of this balance between the General Fund and the HRA please see the Movement in Reserves Statement



3. NOTE TO THE EXPENDITURE & FUNDING ANALYSIS

This note provides an analysis between the General Fund (surplus)/deficit and the Comprehensive Income and Expenditure Statement (surplus)/deficit on the Provision of Services. Explanations of the adjustments shown are provided after the table below.

2023/24	Adjustments for Capital Purposes	Net Charges for Pension Adjustments	Other Differences	Total
	£'000	£'000	£'000	£'000
Education	26,855	(311)	(5,350)	21,194
HSCP – Provision of Services	793	(232)	(65)	496
Environment	6,727	(154)	(1,652)	4,921
Business Operations & Partnerships	(11)	(57)	-	(68)
Chief Executive's Office	-	1	2,204	2,205
Other Expenditure & Income	-	1,780	1,125	2,905
Support Services - Chief Executive's Office	-	(28)	(52)	(80)
Support Services – Business Ops & P'ships	3,312	(67)	43	3,288
Support Services – Environment	-	(18)	-	(18)
Net Cost of General Fund Services	37,676	914	(3,747)	34,843
HRA	6,190	(45)	(5,074)	1,071
Cost of Services	43,866	869	(8,821)	35,914
Other Operating Expenditure	(5,771)	-	-	(5,771)
Financing & Investment Income & Expenditure	-	(5,419)	(2,110)	(7,529)
Taxation & Non-Specific Grant Income	(18,413)	<u> </u>	-	(18,413)
(Surplus)/Deficit on Provision of Services	19,682	(4,550)	(10,931)	4,201

2022/23	Adjustments for Capital Purposes	Net Charges for Pension Adjustments	Other Differences	Total
	£'000	£'000	£'000	£'000
Education	6,454	6,578	(2,347)	10,685
HSCP – Provision of Services	100	4,875	96	5,071
Environment	4,950	3,174	2,718	10,842
Business Operations & Partnerships	80	1,201	44	1,325
Chief Executive's Office	1	-	1,121	1,122
Other Expenditure & Income	-	73	10,617	10,690
Support Services – Chief Executive's Office	-	585	6	591
Support Services – Business Ops & P'ships	3,117	1,330	(20)	4,427
Support Services – Environment	-	335	2	337
Net Cost of General Fund Services	14,702	18,151	12,237	45,090
HRA	8,477	926	(4,390)	5,013
Cost of Services	23,179	19,077	7,847	50,103
Other Operating Expenditure	378	-	-	378
Financing & Investment Income & Expenditure	-	1,615	(468)	1,147
Taxation & Non-Specific Grant Income	(18,564)	-	-	(18,564)
(Surplus)/Deficit on Provision of Services	4,993	20,692	7,379	33,064



Adjustments for Capital Purposes

Adjustments for capital purposes – this column adds in depreciation and impairment and revaluation gains and losses in the services line, and for:

- Other operating expenditure adjusts for capital disposals with a transfer of income on disposal of assets and the amounts written off for those assets.
- Taxation and non-specific grant income and expenditure capital grants are adjusted for
 income not chargeable under generally accepted accounting practices. Revenue grants are
 adjusted from those receivable in the year to those receivable without conditions or for which
 conditions were satisfied throughout the year. The Taxation and Non-specific Grant Income
 and Expenditure line is credited with capital grants receivable in the year without conditions or
 for which conditions were satisfied in the year.

Net charge for the Pensions Adjustments

Net charge for the removal of pension contributions and the addition of IAS 19 *Employee Benefits* pension related expenditure and income:

- **For services** this represents the removal of the employer pension contributions made by the Council as allowed by statute and the replacement with current service costs and past service costs.
- For **Financing and investment income and expenditure** the net interest on the defined benefit liability is charged to the Consolidated Income and Expenditure Statement.

Other Differences

This column records other adjustments between amounts debited/credited to the Comprehensive Income and Expenditure Statement and amounts payable/receivable to be recognised under statue in the service lines, and for:-

• **Financing and investment income and expenditure** - the other statutory adjustments column recognises adjustments to the General Fund for the timing differences for premiums and discounts along with other loans fund adjustments.

4. <u>ACCOUNTANCY STANDARDS THAT HAVE BEEN ISSUED BUT HAVE NOT YET BEEN ADOPTED</u>

The code requires the disclosure of information relating to the impact of an accounting change that is required by a new standard that has been issued but not yet adopted. This applies to the following new or amended standards within the 2024/25 code:-

- IFRS 16 Leases issued in January 2016
- IFRS 16 Lease liability in a Sale and Leaseback issued in September 2022
- IAS 1 Classification of Liabilities as Current or Non-current
- IAS 1 Non-current liabilities with Covenants issued in October 2022
- IAS 12 International Tax Reform: Pillar Two Model Rules issued in May 2023
- IAS 7 and IFRS 7 Supplier Finance Arrangements issued in May 2023

Overall, with the exception of IFRS 16, these amended standards are not expected to materially impact the Council's Annual Accounts. The impact of IFRS 16 is not reasonably estimable at the time of issuing these account, however work is ongoing towards its introduction on 1stApril 2024 and publication as part of the 2024/2025 annual accounts.



5. EXPENDITURE AND INCOME ANALYSED BY SERVICE

The Council's expenditure and income, segmented in line with the Council's Directorate and reporting structure, is analysed as follows:

2023/24

Expenditure/Income	Education	HSCP	Environment	Business Operations & P'ships	Chief Executive's Office	Other Expenditure & Income	Support Services	Housing Revenue Account	Costs not included in a service	Total
	£'000	£'000	£'000	£'000	£'000	£'000	£'000	£'000	£'000	£'000
Expenditure										
Employee expenses	132,836	31,430	18,153	7,329	29	1,780	11,430	5,375	(5,419)	202,943
Other services expenses	47,181	62,030	16,660	16,923	597	9,529	3,026	4,976	-	160,922
Depreciation, amortisation, impairment	26,855	793	6,727	(11)	-	-	3,312	6,190	-	43,866
Interest payments	-	-	-	-	-	-	-	-	9,490	9,490
Gain on the disposal of assets	-	-	-	-	-	-	-	-	(5,771)	(5,771)
Total expenditure	206,872	94,253	41,540	24,241	626	11,309	17,768	16,541	(1,700)	411,450
Income										
Fees, charges and other service income	(4,878)	(25,167)	(7,842)	(1,636)	(284)	(3,113)	(593)	(15,219)	(890)	(59,622)
Interest and investment income	-	-	-	-	-	-	-	-	(2,400)	(2,400)
Income from council tax	-	-	_	-	-	-	-	-	(62,824)	(62,824)
Government grants and contributions (Note 32)	(13,631)	(1,257)	(3,822)	(12,173)	-	-	(63)	-	(241,046)	(271,992)
Total income	(18,509)	(26,424)	(11,664)	(13,809)	(284)	(3,113)	(656)	(15,219)	(307,160)	(396,838)
(Surplus)/Deficit on the Provision of Services	188,363	67,829	29,876	10,432	342	8,196	17,112 [′]	1,322	(308,860)	14,612

2022/23

Expenditure/Income	Education	HSCP	Environment	Business Operations & P'ships	Chief Executive's Office	Other Expenditure & Income	Support Services	Housing Revenue Account	Costs not included in a service	Total
	£'000	£'000	£'000	£'000	£'000	£'000	£'000	£'000	£'000	£'000
Expenditure										
Employee expenses	132,614	35,580	20,699	8,260	26	73	13,672	5,126	1,615	217,665
Other services expenses	43,752	63,742	22,359	14,736	534	6,361	2,347	5,666	-	159,497
Depreciation, amortisation,	6,454	100	4,950	80	1	-	3,117	8,477	-	23,179
impairment										
Interest payments	-	-	-	-	-	-	-	-	9,861	9,861
Gain on the disposal of	-	-	-	-	-	-	-	-	378	378
assets										
Total expenditure	182,820	99,422	48,008	23,076	561	6,434	19,136	19,269	11,854	410,580
Income										
Fees, charges and other	(3,118)	(26,955)	(7,557)	(2,280)	(273)	(109)	(1,103)	(13,897)	(868)	(56,160)
service income										
Interest and investment	-	-	-	-	-	-	-	-	(1,907)	(1,907)
income										
Income from council tax	-	-		-	-	-	-	-	(58,611)	(58,611)
Government grants and	(15,965)	(4,464)	(3,834)	(12,090)	-	-	-	(127)	(230,214)	(266,694)
contributions (Note 32)										
Total income	(19,083)	(31,419)	(11,391)	(14,370)	(273)	(109)	(1,103)	(14,024)	(291,600)	(383,372)
(Surplus)/Deficit on the Provision of Services	163,737	68,003	36,617	8,706	288	6,325	18,033	5,245	(279,746)	27,208



6. CRITICAL JUDGEMENT IN APPLYING ACCOUNTING POLICIES

In applying the accounting policies set out in Note 1, the Council has had to make certain judgements about complex transactions or those involving uncertainty about future events. The critical judgements made in the Statement of Accounts are:

• The Council has entered into 5 Private Financial Initiatives/Public Private Partnership and similar contracts for the provision of educational buildings, the construction of a new road and waste recycling plant. The Council has considered the tests under IFRIC 12 and concluded that these are service concession arrangements. With the exception of the waste recycling plant, where the Council has an 11% share of the contract, the Council is deemed to control the services provided under these contracts, applies the accounting policies as stated in note 1 and recognises their net book value in note 15. This arrangement includes the Roads PFI contract where East Renfrewshire Council acts as a lead authority despite only recognising 26.67% of the contract value in the accounts. Further information, including a breakdown of the individual contracts, can be obtained from note 36.

7. <u>ASSUMPTIONS MADE ABOUT THE FUTURE AND OTHER MAJOR SOURCES OF ESTIMATION UNCERTAINTY</u>

The Statement of Accounts contains estimated figures that are based on assumptions made by the Council about the future or that are otherwise uncertain. Estimates are made taking into account historical experience, current trends and other relevant factors. However, because balances cannot be determined with certainty, actual results could be materially different from the assumptions and estimates.

The items in the Council's Balance Sheet at 31 March 2024 for which there is a significant risk of material adjustment in the forthcoming financial year are as follows:

Item	Uncertainties	Effect if Actual Results differ Assumptions
Valuation	The valuation of the council's property, plant and	The value of all council property, plant and
of	equipment which are subject to revaluation are	equipment is £821.461m. The impact of a 5%
Property	subject to significant estimation due to a number	change in valuation would be a total of
	of factors, such as ongoing changes to estimates	£41.073m. This would either result in an
	around the costs of replacing existing assets, the	increase or decrease in the council's
	market value fluctuation of comparable assets	revaluation reserve or an additional
	used for valuation, the current condition and	impairment charge. There would be no impact
	future maintenance costs of assets, changes to	on the council's general fund. Given the wide
	regulatory standards, the remaining useful	ranging nature of the assets under
	economic lives of the assets. Given the material	revaluation, as well as the differing and
	nature of the council's assets, there is a high	overlapping estimates involved in the
	likelihood that changes in these estimates will	valuations, it is not possible for management
	result in material changes in the valuation of assets on the balance sheet. The total value of	to provide an expected range of estimate outcomes going forward. However, given the
	the council's assets at 31 March 2024 is outlined	experience in past years and materiality of the
	and broken down by asset category at note 15.	asset values, it is expected that these
	and broken down by asset category at note 15.	balances will continue to be subject to change
	In particular, additional consideration continues	as estimates are updated annually.
	to be given to the effects of the current economic	ao commuteo are aparted armadily.
	climate on the council's property assets and their	
	associated values. In order to take an informed	
	view and to gauge the position of the wider	
	valuation profession on this matter, consultation	
	has taken place with colleagues from a wide	
	range of Scottish local authorities, private	
	practice surveyors, the District Valuers Office,	
	the Association of Chief Estate Surveyors	
	(ACES) and the Royal Institute of Chartered	
	Surveyors (RICS).	



2023/24 revaluations

In 2023/24, valuations were undertaken on all council assets. The asset valuations were based on a depreciated replacement cost (DRC) basis and resulted in a net upwards revaluation of assets of £84,480m (10% from previous revaluation). A valuation movement of £13.788m was credited to the Comprehensive Income and Expenditure Account. The changes in valuation in assets in 2023/24, compared to 2022/23, represent updated information around the assets since the most recent full valuation.

The council has also continued to assess the valuation of its asset base subsequent to the financial year end to ensure new information does not indicate a change in valuation at the balance sheet date.

Pensions Assets

Estimation of the net asset to pay pensions depends on a number of complex judgements relating to the discount rate used, the rate at which salaries are projected to increase, changes in retirement ages, mortality rates and expected returns on pension fund assets. A table setting out the potential sensitivity of change in assumptions on the pension liability is detailed in note 40. A firm of consulting actuaries is engaged to provide the Council with expert advice about the assumptions to be applied.

The effects on the net pension asset of changes in individual assumptions can be measured. For instance, a 0.1% increase in the discount rate assumption would result in a decrease in the pension liability of £9.811m, a 1 year increase in the member life expectancy would result in an increase in the pension liability of £22.581m, a 0.1% decrease in the salary increase rate will result in a decrease in liability of £1.370m and a 0.1% decrease in the pension increase rate will result in an decrease in liabilities of £8.600m.

The net asset arising from the Council's involvement in the defined benefit scheme totals £178.626m at 31 March 2024. This has been limited to £nil in line with the accounting requirements of IFRIC 14 to limit the recognition of a pension asset to the extent to which the Council can recover the benefits refunds through either or reduced contributions. As the Council is not able to withdraw from the scheme or recover funds directly, the asset is therefore limited to the forecast reductions in contributions as compared to the forecast future service costs. As a scheduled body of Strathclyde Pension Fund, this calculation has been performed on a perpetuity basis, recognising that the Council is expected to remain in the scheme indefinitely. The unfunded obligations of £16,886k are shown on the balance sheet.

Estimation of the defined benefit pension asset depends on a number of complex judgements, including those actuarial assumptions outlined above, but also the expected returns on pension fund assets and the annuity applied and future service costs



		and contributions. These significant assumptions applied in determining the asset recognition limit are consistent with those detailed in Note 40 of these financial statements and the sensitivity analysis noted in Note 40.
Arrears	At 31 March 2024, the Council had a sundry debtor balance of £2.64m, Council Tax Debtors of £15.93m and Non Domestic Rate Debtors of £4.14m. A review of significant balances suggested that an impairment of doubtful debts of 51.76% / £1.4m was appropriate for sundry debtors and provisions of 90.1% / £14.35m and 84.34% / £3.5m were made for Council Tax and Non Domestic Rates respectively. However, in the current economic climate it is not certain that such an allowance would be sufficient.	If collection rates were to deteriorate, an increase in bad debt of 10% would require an additional £0.14m to be set aside for sundry debt as an allowance and £1.44m and £0.35m for Council Tax and Non Domestic Rate debtors respectively

This list does not include assets and liabilities that are carried at fair value based on a recently observed market price.

8. <u>COMPREHENSIVE INCOME AND EXPENDITURE STATEMENT – ITEMS OF INCOME AND EXPENSE</u>

The following items of income and expenditure are shown net in the Comprehensive Income and Expenditure Account.

Disposal of property, plant and equipment	£000
Net Book Value of Assets	6,580
Sale Proceeds	(12,351)
	(5,771)

9. EVENTS AFTER THE BALANCE SHEET DATE

The Statement of Accounts was authorised for audit by the Head of Accountancy (Chief Financial Officer) on 12 June 2024. Events taking place after this date are not reflected in the Financial Statements or notes. Where events taking place before this date provided information about conditions existing at 31 March 2024, the figures in the financial statements and notes have been adjusted in all material respects to reflect the impact of this information.



10. <u>MOVEMENT IN RESERVES STATEMENT – ADJUSTMENTS BETWEEN ACCOUNTING BASIS AND FUNDING BASIS UNDER REGULATIONS</u>

This note details the adjustments that are made to the total Comprehensive Income and Expenditure Statement recognised by the Council, in the year in accordance with proper accounting practice, to the resources that are specified by statutory provisions as being available to the Council to meet future capital and revenue expenditure. Movements can be traced through Note 26.

2023/24	General Fund Balance £000	Housing Revenue Account £000	Capital Reserve £000	Capital Grants & Receipts Unapplied £000 Repairs and Renewals Fund £000 Insurance Fund	Movement in Unusable Reserves £000
Adjustments primarily involving the Capital Adjustment Account					
Reversal of items debited or credited to the					
Comprehensive Income and Expenditure Statement:					
Charges for depreciation and impairment of non-current assets	(31,181)	(2,492)			33,673
Amortisation of intangible assets (Note 18)	(58)				58
Difference between fair value and historic cost depreciation	(6,437)	(3,698)			10,135
Capital grants and contributions applied (Note 34)	13,646	1,212	3,555		(18,413)
Amounts of non-current assets written off on disposal or sale	(1,780)	(4,800)	147		6,433
as part of the gain/loss on disposal to the Comprehensive					
Income and Expenditure Statement (Note 8)					
Insertion of items not debited or credited to the					
Comprehensive Income and Expenditure Statement:					
Statutory provision for the financing of capital investment	9,509	3,290	(3,555)		(9,244)
Adjustment to the statutory repayment of debt for service	(2,704)				2,704
concession arrangements – permitted flexibility					
Capital expenditure charged against the General Fund and	799				(799)
HRA balances					
Voluntary provision for repayment of debt (Note 26)	108				(108)
Adjustments primarily involving the Capital Reserve:					
Use of the Capital Reserve to finance new capital expenditure					
Adjustments primarily involving the Capital Grants & Receipts Unapplied Account:					
Use of Capital receipts initially transferred to grants & receipts					
unapplied to fund Covid-19 pressures					
Adjustments primarily involving the Financial Instruments					
Adjustment Account:					
Amount by which finance costs charged to the Comprehensive	12				(12)
Income and Expenditure Statement are different from finance					
costs chargeable in the year in accordance with statutory					
requirements (Note 26)					
Adjustments primarily involving the Pensions Reserve:					
Reversal of items relating to retirement benefits debited or	4,239	311			(4,550)
credited to the Comprehensive Income and Expenditure					
Statement (Note 26)					
Adjustment primarily involving the Statutory					
Accumulating Compensated Absences Account:					
Amount by which officer remuneration charged to the	870	(6)			(864)
Comprehensive Income and Expenditure Statement on an					
accruals basis is different from remuneration chargeable in the					
year in accordance with statutory requirements (Note 26)					
Total Adjustments (see MIRS)	(12,977)	(6,183)	147		19,013



2022/23	General Fund Balance £000	Housing Revenue Account £000	Capital Reserve £000	Capital Grants & Receipts Unapplied £000	Repairs and Renewals Fund £000 Insurance Fund	Movement in Unusable Reserves £000
Adjustments primarily involving the Capital Adjustment Account						
Reversal of items debited or credited to the						
Comprehensive Income and Expenditure Statement:						
Charges for depreciation and impairment of non-current assets	(12,014)	(5,258)				17,272
Amortisation of intangible assets (Note 18)	(100)					100
Difference between fair value and historic cost depreciation	(2,588)	(3,219)				5,807
Capital grants and contributions applied (Note 34)	12,976	3,350	2,238			(18,564)
Amounts of non-current assets written off on disposal or sale	(497)	(66)	185			378
as part of the gain/loss on disposal to the Comprehensive Income and Expenditure Statement (Note 8)						
Insertion of items not debited or credited to the						_
Comprehensive Income and Expenditure Statement:						
Statutory provision for the financing of capital investment	11,032	2,967	(2,238)			(11,761)
Adjustment to the statutory repayment of debt for service	(14,812)					14,812
concession arrangements – permitted flexibility						
Capital expenditure charged against the General Fund and	(2,563)	3				2,560
HRA balances						
Voluntary provision for repayment of debt (Note 26)	108					(108)
Adjustments primarily involving the Capital Reserve:						
Use of the Capital Reserve to finance new capital expenditure						
Adjustments primarily involving the Capital Grants & Receipts Unapplied Account:						
Use of Capital receipts initially transferred to grants & receipts			(2,628)	2,628		-
unapplied to fund Covid-19 pressures						
Adjustments primarily involving the Financial Instruments						
Adjustment Account:	11					(11)
Amount by which finance costs charged to the Comprehensive Income and Expenditure Statement are different from finance	11					(11)
costs chargeable in the year in accordance with statutory						
requirements (Note 26)						
Adjustments primarily involving the Pensions Reserve:						
Reversal of items relating to retirement benefits debited or	(19,687)	(1,005)				20,692
credited to the Comprehensive Income and Expenditure	. ,	. ,				
Statement (Note 26)						
Adjustment primarily involving the Statutory			·			
Accumulating Compensated Absences Account:						
Amount by which officer remuneration charged to the	(1,596)	(1)				1,597
Comprehensive Income and Expenditure Statement on an						
accruals basis is different from remuneration chargeable in the						
year in accordance with statutory requirements (Note 26)						
Total Adjustments (see MIRS)	(29,730)	(3,229)	(2,443)	2,628		32,774



11. <u>MOVEMENT IN RESERVES STATEMENT – TRANSFER TO/FROM EARMARKED RESERVES</u>

This note sets out the amounts set aside from the General Fund balances in earmarked reserves to provide financing for future expenditure plans and the amounts posted back from earmarked reserves to meet General Fund expenditure in 2023/24.

	Balance at 31 March 2022 £000	Transfers Out 2022/23 £000	Transfers In 2022/23 £000	Balance at 31 March 2023 £000	Transfers Out 2023/24 £000	Transfers In 2023/24 £000	Balance at 31 March 2024 £000
Non-earmarked Reserve	(11,772)	10,934	(5,820)	(6,658)	3,967	(4,645)	(7,336)
Equalisation Reserve	(2,906)	-	(95)	(3,001)	-	(188)	(3,189)
Modernisation Fund	(4,616)	1,159	(2,103)	(5,560)	1,076	(2,278)	(6,762)
Unspent Grants	(4,852)	4,852	(5,186)	(5,186)	5,186	(2,284)	(2,284)
Unspent Covid-19 Grants	(14,085)	5,523	-	(8,562)	6,794	-	(1,768)
Whitelee Wind Farm	(912)	-	(147)	(1,059)	-	(90)	(1,149)
Commuted Sums	(2,457)	2,457	(62)	(62)	62	(3,784)	(3,784)
Devolved School Management	(4,435)	1,466	(1,329)	(4,298)	1,872	(1,347)	(3,773)
Feasibility Fund	(154)	21	(103)	(236)	-	(212)	(448)
Get to Zero Fund	-	20	(400)	(380)	45	(219)	(554)
Service Concessions Flexibility	-	-	(14,812)	(14,812)	10,228	(2,704)	(7,288)
Workforce Restructuring Fund	-	-	(1,500)	(1,500)	750	(1,075)	(1,825)
Employee Wellbeing & Development Fund	-	-	(400)	(400)	-	(620)	(1,020)
Community Capacity Building Fund	-	-	(400)	(400)	-	(220)	(620)
General Fund Total	(46,189)	26,432	(32,357)	(52,114)	29,980	(19,666)	(41,800)
HRA	(1,867)	69	-	(1,798)	97	-	(1,701)
Capital Reserve	(2,671)	2,238	(4,969)	(5,402)	3,555	(17,030)	(18,877)
Capital Grants & Receipts unapplied account	(2,628)	2,628	-	-	-	-	-
Repairs and Renewal Fund	(3,647)	1,936	(1,500)	(3,211)	803	(2,042)	(4,450)
Insurance Fund	(1,903)		(43)	(1,946)		(98)	(2,044)
Total	(58,905)	33,303	(38,869)	(64,471)	34,435	(38,836)	(68,872)



12. <u>COMPREHENSIVE INCOME & EXPENDITURE STATEMENT – OTHER OPERATING EXPENDITURE</u>

	2023/24 £000	2022/23 £000
(Gain)/Loss on disposal of Fixed Asset (See Note 8)	(5,771)	378
Rental Income – operating lease over property, plant and equipment	(890)	(868)
	(6,661)	(490)

13. <u>COMPREHENSIVE INCOME AND EXPENDITURE STATEMENT - FINANCING AND INVESTMENT INCOME AND EXPENDITURE</u>

	2023/24 £000	2022/23 £000
Interest payable and similar charges	9,490	9,860
Pension interest costs and expected return on pension assets	(5,419)	1,615
Interest receivable and similar income	(2,400)	(1,907)
Expected credit loss	-	1
Total	1,671	9,569

14. <u>COMPREHENSIVE INCOME AND EXPENDITURE STATEMENT – TAXATION AND NON SPECIFIC GRANT INCOMES</u>

	2023/24 £000	2022/23 £000
Council Tax income	(62,824)	(58,611)
Non domestic rates	(15,695)	(9,574)
Non ring-fenced government grants	(206,938)	(202,076)
Capital grants and contributions	(18,413)	(18,564)
Total	(303,870)	(288,825)



15. PROPERTY, PLANT AND EQUIPMENT

Movements on Balances

Movements in 2023/24

			_					_	
Ocat on Victorities	Council Dwellings £000	Other Land and Buildings £000	Vehicles, Plant, Furniture & Equipment £000	Infrastructure Assets £000	Community Assets £000	Surplus Assets £000	Assets Under Construction £000	PFI Assets Included in Property, Plant and Equipment £000	Total Property, Plant and Equipment £000
Cost or Valuation At 1 April 2023	238,499	429,281	41,992	*	3,742	2,433	17,487	171,325	*
Additions	4,836	8,359	6,651	8,102	119	-	18,312	40	46,419
Donations	-	-	-	-	-	-	-	-	-
Revaluation increases/(decreases) recognised in the Revaluation Reserve	34,384	(26,414)	-	-	-	(733)	-	(27,136)	(19,899)
Revaluation increases/(decreases) recognised in the Surplus/Deficit on the Provision of Services	1,398	(17,374)	-	-	-	(147)	-	-	(16,123)
Derecognition – disposals	-	(6,652)	(3,025)	-	-	-	-	-	(9,677)
Derecognition – other	-	-	-	-	-	-	-	-	-
Assets reclassified (to)/from Held for Sale	-	(60)	-	-	-	-	-	-	(60)
Assets transferred to/from assets under construction	193	23,375	-	350	-	-	(23,918)	-	-
Assets transferred to/from Surplus Assets	205	-	-	-	-	(205)	-	-	-
At 31 March 2024	279,515	410,515	45,618	*	3,861	1,348	11,881	144,229	*
Accumulated Depreciation and Impairment At 1 April 2023	(12,975)	(483)	(31,637)	*	-	1	-	(381)	*
Depreciation charge	(8,024)	(9,002)	(5,922)	(2,744)	-	-	-	(4,328)	(30,020)
Depreciation written out on disposal	-	74	3,023	-	-	-	-	-	3,097
Depreciation written out on revaluation reserve	6,997	7,430	-	-	-	-	-	4,210	18,637
Depreciation written out on surplus or deficit on the provision of service	395	1,940	-	-	-	-	-	-	2,335
At 31 March 2024	(13,607)	(41)	(34,536)	*	-	1	-	(499)	*
Net Book Value At 31 March 2024	265,908	410,474	11,082	81,036	3,742	1,349	11,881	143,730	929,321
At 31 March 2023	225,524	428,798	10,355	75,328	3,742	2,434	17,487	170,944	934,612



Movements in 2022/23

	Council Dwellings £000	Other Land and Buildings £000	Vehicles, Plant, Furniture & Equipment £000	Infrastructure Assets £000	Community Assets £000	Surplus Assets £000	Assets Under Construction £000	PFI Assets Included in Property, Plant and Equipment £000	Total Property, Plant and Equipment £000
Cost or Valuation At 1 April 2022	213,878	386,952	55,529	*	3,585	2,788	9,414	154,612	*
Additions	,	8,436	4,346	5,050	157	2,700	•	16	40,846
Donations	11,538	0,430	4,340	5,050	157	-	11,303	10	40,640
Revaluation increases/(decreases) recognised in the Revaluation Reserve	- 11,087	30,213	-	-	-	- (71)	-	- 16,697	- 57,926
Revaluation increases/(decreases) recognised in the Surplus/Deficit on the Provision of Services	(1,168)	3,909	-	-	-	(246)	-	-	2,495
Derecognition – disposals	(66)	(229)	(17,883)	-	-	(38)	-	-	(18,216)
Derecognition – other	-	-	-	-	-	-	-	-	-
Assets reclassified (to)/from Held for Sale	-	-	-	-	-	-	-	-	-
Assets transferred to/from assets under construction	3,230	-	-	-	-	-	(3,230)	-	-
Assets transferred to/from Surplus Assets	-	-	-	-	-	-	-	-	-
At 31 March 2023	238,499	429,281	41,992	*	3,742	2,433	17,487	171,325	*
Accumulated Depreciation and Impairment At 1 April 2022	(12,331)	(2,884)	(43,980)	*	_	(4)	-	(263)	*
Depreciation charge	(7,554)	(7,803)	(5,496)	(2,496)	-	(2)	-	(4,073)	(27,424)
Depreciation written out on disposal	-	(186)	17,839	-	-	-	-	-	17,653
Depreciation written out on revaluation reserve	6,484	8,973	-	-	-	-	-	3,955	19,412
Depreciation written out on surplus or deficit on the provision of service	426	1,417	-	-	-	7	-	-	1,850
At 31 March 2023	(12,975)	(483)	(31,637)	*	-	1	-	(381)	*
Net Book Value At 31 March 2023	225,524	428,798	10,355	75,328	3,742	2,434	17,487	170,944	934,612
At 31 March 2022	201,547	384,068	11,549	72,774	3,585	2,784	9,414	154,349	840,070



Depreciation

Depreciation is provided for on all Property, Plant & Equipment assets by the allocation of their depreciable amounts over their useful lives. An exception is made for assets without a determinable finite useful life e.g. land and assets that are not yet available for use (i.e. assets under construction).

The following useful lives and depreciation rates have been used in the calculation of depreciation:

- Council Dwellings 30-40 years
- Other Land and Buildings 10-50 years
- Vehicles, Plant, Furniture & Equipment 4-20 years.
- Infrastructure 40 60 years
- Community Assets 1-20 years

Capital Commitments

At 31 March 2024, the Council was progressing a number of projects for the construction or enhancement of Property, Plant and Equipment in 2024/25 and future years. As approved on 28 February 2024 the 2024/25 Capital Plans for the General Fund totals £58,273k and Housing totals £17,467k. The major commitments include the following projects which have been stated at full project cost:-

	~000
Neilston Learning Campus	29,164
Eastwood Park Leisure – Refurbishment	55,700
Roads Capital Works (Carriageways and Other Infrastructure Assets)	32,500
House Building Programme (Phase 2)	34,013

Revaluations

The Council carries out an annual revaluation programme, ensuring that all Property, Plant and Equipment required to be measured at fair value is revalued on an annual basis. All valuations were carried out internally. Valuations of land and buildings were carried out in accordance with the methodologies and bases for estimation set out in the professional standards of the Royal Institution of Chartered Surveyors. Valuations of vehicles, plant, furniture and equipment are based on current prices where there is an active second-hand market or latest list prices adjusted for the condition of the asset.

The significant assumptions applied in estimating the fair values are:-

- the amount which an asset could be exchanged for, between knowledgeable, willing parties, in an arm's length transaction
- the amount that would be paid for the asset in its existing use.
- the amount as determined at an assumed valuation date.

*Infrastructure Assets

The CIPFA/LASAAC Code of Practice for Local Authority Accounting in the United Kingdom requires infrastructure assets to be measured using the historical cost measurement basis and carried at depreciated historical cost. Due to information deficits it is unclear as to whether when an assets component is replaced that the old component has been derecognised to avoid double counting. However, as parts of these assets are rarely replaced before the part has been fully consumed and

f000



should therefore be fully depreciated at the date of replacement, the carrying amount to be derecognised in respect of a replaced part of an infrastructure assets is a nil amount.

The Scottish Government in recognising the challenge facing Council's has agreed to permit temporary statutory overrides whilst a permanent solution is developed within the Code. As outlined in the Local Government Finance Circular 09/2022 the Council has adopted statutory overrides for the period 1 April 2021 to 31 March 2024 which permits the council not to report gross cost and accumulated depreciation for Infrastructure assets.

16. HERITAGE ASSETS

Reconciliation of the carrying value of Heritage Assets held by the Council

	Statues £000	Civic Regalia £000	Total Tangible Assets £000	Number Plates £000	Total Intangible Assets £000	Total Heritage Assets £000
Cost or valuation At 1 April 2023	94	65	159	126	126	285
Revaluations	5	4	9	24	24	33
At 31 March 2024	99	69	168	150	150	318
	Statues £000	Civic Regalia £000	Total Tangible Assets £000	Number Plates £000	Total Intangible Assets £000	Total Heritage Assets £000
Cost or valuation At 1 April 2022	Statues £000 94	Civic 99 Regalia £000	Total Tangible Assets 66 £000	Number Plates £000	Total Intangible Assets £000	Total Heritage Assets £000
			•			

17. HERITAGE ASSETS: FIVE YEAR SUMMARY OF TRANSACTIONS

There has been no acquisition, donation, disposal or impairment of Heritage Assets in the five year period covering the financial years 2019/20 to 2023/24.



18. <u>INTANGIBLE ASSETS</u>

The Council accounts for its software licences as intangible assets, to the extent that they are not an integral part of a particular IT system and accounted for as part of the hardware item of Property, Plant and Equipment.

All licences are given a finite useful life of less than 5 years, based on assessments of the period that they are expected to be of use to the Council.

The carrying amount of intangible assets is amortised on a straight-line basis. The amortisation of £57k charged to revenue in 2023/24 was charged to the IT Administration cost centre.

The movement on Intangible Asset balances during the year is as follows:

	2023/24 Software Licences £000	2022/23 Software Licences £000
Balance at start of year:		
 Gross carrying amounts 	1,824	1,702
 Accumulated amortisation 	(1,684)	(1,584)
Net carrying amount at start of year Additions:	140	118
 Internal development 	-	-
 Purchases 	66	122
 Acquired through business combinations 	-	-
Amortisation for the period	(58)	(100)
Other changes	-	-
Derecognition		
 Gross Book Value 	-	-
 Accumulated amortisation 	-	-
Net carrying amount at end of year	148	140
Comprising:		
 Gross carrying amounts 	1,890	1,824
 Accumulated amortisation 	(1,742)	(1,684)
Balance at end of year:	148	140

19. ASSETS HELD FOR SALE

	Current Assets 2023/24 £000	Current Assets 2022/23 £000
Balance outstanding at start of year	-	986
Assets newly classified as held for sale:		
 Property, Plant and Equipment 	60	-
 Other assets/liabilities in disposal groups 	-	-
Additions	-	-
Revaluation losses	-	-
Revaluation gains	-	-
Impairment Gains	-	-
Impairment losses	-	-
Assets declassified as held for sale:		
 Property, Plant and Equipment 	-	-
 Other assets/liabilities in disposal groups 	-	-
Assets sold	-	-
Derecognition	-	-
Transfers from non-current to current		-
Balance outstanding at year-end:	60	-



20. FINANCIAL INSTRUMENTS

Categories of Financial Instruments

The following categories of financial instrument are carried in the Balance Sheet and reflect the impact of IFRS 9.

	Long-term		Current	
	31 March 2024 £000	31 March 2023 £000	31 March 2024 £000	31 March 2023 £000
Investments Loans and receivables	243	247	35,623	68,289
Total investments	243	247	35,623	68,289
Borrowings Financial liabilities at amortised cost (including Bank overdraft and long term creditors)	(127,628)	(127,644)	(16)	(1,404)
Total Borrowings	(127,628)	(127,644)	(16)	(1,404)
Other Long Term Liabilities PFI and finance lease liabilities	(62,565)	(68,132)	(5,567)	(5,368)
Total other long term liabilities	(62,565)	(68,132)	(5,567)	(5,368)

The income and expenses recognised in the Comprehensive Income and Expenditure statement in relation to financial instruments are as follows:-

	2023/24 Surplus or Deficit on the Provision of Services £000	2022/23 Surplus or Deficit on the Provision of Services £000
Net gains/losses on: • Financial assets or financial liabilities measured at amortised cost	-	-
Interest revenue: • Financial assets or financial liabilities measured at amortised cost	5,813	4,199
Fee income: • Financial assets or financial liabilities that are not at fair value through profit or loss	-	-
Fee expense: • Financial assets or financial liabilities that are not at fair value through profit or loss	220	274
Total net(gain) / losses	6,033	4,473



Fair Values of Assets and Liabilities

Financial liabilities and financial assets including long term debtors and creditors are carried on the balance sheet at amortised cost. Their fair value can be assessed by calculating the present value of the cash flows that take place over the remaining life of the instruments (Level 2*), using the following assumptions:

- For loans from the PWLB payable, borrowing rates from the PWLB have been applied to provide the fair value under PWLB debt redemption procedures. As the Debt Management Office provides a transparent approach allowing the exit cost to be calculated without undertaking a repayment or transfer it is appropriate to disclose the exit price. As an alternative, the cost of taking a new loan at PWLB new loan rates applicable to existing loans on the Balance Sheet date (which could be viewed as a proxy for transfer value) has been assessed:
- For non-PWLB loans payable, PWLB prevailing market rates have been applied to provide the fair value under PWLB debt redemption procedures;
- For loans receivable prevailing benchmark market rates have been used to provide the fair value;
- No early repayment or impairment is recognised;
- Where an instrument has a maturity of less than 12 months or is a trade or other receivable the fair value is taken to be the carrying amount or the billed amount

Market to Model Valuation for Financial Instruments – As at 31 March the Council held £25,743k financial assets and £117,521k financial liabilities for which Level 2 valuations will apply. All the financial assets are held with Money Market Funds and the Debt Management Office. The financial liabilities are held with PWLB and Market lenders. All of these investments and borrowings were not quoted on an active market and a Level 1* valuation is not available. To provide a fair value which provides a comparison to the carrying amount, a financial model valuation provided by Link Asset Services has been used. This valuation applies the Net Present Value approach, which provides an estimate of the value of payments in the future in today's terms as at the balance sheet date. This is a widely accepted valuation technique commonly used by the private sector. Our accounting policy uses New Borrowing Rates to discount the future cash flows.

The fair values calculated are as follows:

	31 March 2024		31 March 2023	
	Carrying Fair Value amount		Carrying amount	Fair Value
	£000	£000	£000	£000
Financial liabilities	127,644	93,043	129,048	103,242

The fair value of the liabilities can sometimes be greater than the carrying amount because the Council's portfolio of loans includes a number of fixed rate loans where the interest rate payable is higher than the rates available for similar loans in the market at the balance sheet date. This shows a notional future loss (based on economic conditions at 31 March 2024) arising from a commitment to pay interest to lenders above current market rates. However at 31 March 2024 they are lower due to the higher interest rate environment this year which impacts the prevailing market rates in calculating fair value.

Link Asset Services have also provided fair value calculations based on premature repayment. This shows the following comparable figures:-

	31 Mar	31 March 2024		ch 2023
	Carrying amount	, ,		Fair Value
	£000	£000	£000	£000
Financial liabilities	127,644	109,421	129,048	121,656



The Council has a continuing ability to borrow at concessionary rates from the PWLB rather than from the markets, termed the PWLB Certainty interest rates. As a result of its PWLB commitments for fixed rate loans a comparison of the terms of these loans with the new borrowing rates available from the PWLB has been used to calculate the fair value. As part of the Financial Liabilities shown in the two tables above is a PWLB carrying amount of £112.49m, the fair value using New Borrowing Rates would be £79.99m. But, if the Council were to seek to avoid the projected loss by repaying the loans to the PWLB, the PWLB would raise a penalty charge. The exit price for the PWLB loans including the additional charges would be £93.06m.

The redemption charge is a supplementary measure of the fair value of the Public Works Loan Board (PWLB) loans of £112.49m. It measures the economic effect of the terms agreed with the PWLB compared with estimates of the terms that would be offered for market transactions undertaken at the Balance Sheet date, which has been assumed as the PWLB redemption interest rates. The difference between the carrying amount and the fair value measures the additional interest that the Council will pay over the remaining terms of the loans under the agreements with the PWLB, against what would be paid if the loans were at prevailing market rates.

	31 March 2024		31 Mar	ch 2023
	Carrying amount	Fair Value	Carrying amount	Fair Value
	£000	£000	£000	£000
Deposits: short-term	35,623	35,623	63,290	63,290
Investments: short-term	-	-	4,999	4,999
Investments: long-term	243	243	247	247
	35,866	35,866	68,536	68,536

The fair value of the assets is similar to the carrying amount because the Council's portfolio of loans includes all variable rate loans where the interest rates receivable are similar to the rates available for similar loans at the Balance Sheet date.

Short-term debtors and creditors are carried at cost as this is a fair approximation of their value.

21. DEBTORS

<u>BEBTORO</u>	31 March 2024 £000	31 March 2023 £000
Trade receivables	2,636	3,063
Receivables from other Public sector bodies	12,963	12,292
Prepayments	4,426	3,943
Other accounts	4,118	5,391
Total _	24,143	24,689

^{*} Definitions of Levels 1 - 3 can be found within the Accountancy Policies - Note 1.



22. <u>DEBTORS FOR LOCAL TAXATION</u>

The past due but not impaired amount for local taxation (council tax and non-domestic rates) can be analysed by age as follows:

	31 March 2024 £000	31 March 2023 £000
Less than one year	4,114	3,416
Between one to two years	2,267	2,676
Between two and five years	5,402	4,713
More than five years	8,287	7,655
Total	20,070	18,460

The Impairment of receivables for amounts levied in year is 2% and 100% for prior year debt.

23. CASH FLOW STATEMENT – CASH AND CASH EQUIVALENTS

The balance of Cash and Cash Equivalents is made up of the following elements:

	31 March 2024 £000	31 March 2023 £000
Cash held by the Council	17	18
Bank current accounts	10,123	(1,027)
Short-term deposits	25,500	63,290
Total	35,640	62,281

24. CREDITORS

24. <u>GREDITORS</u>	31 March 2024 £000		31 March 2023 £000	
	Short-term	Long-term	Short-term	Long-term
Trade payables	(5,421)	-	(4,207)	-
Payables to other public sector bodies	(11,411)	-	(18,617)	-
Other accounts	(32,518)	(5)	(41,590)	(5)
TOTAL	(49,350)	(5)	(64,414)	(5)



25. PROVISIONS

	Teachers Maternity Pay £000	Housing Rent £000	Short- term provisions £000	SRC Operations £000	Insurance Excess £000	Long-term provisions £000
Balance at 31 March 2023	(232)	(408)	(640)	(26)	(140)	(166)
Additional provisions made in 2023/24	(388)	-	(388)	(1,359)	-	(1,359)
Amounts used in 2023/24	232	204	436	230	-	230
Unused amounts reversed in 2023/24	-	-	-	-	-	-
Balance at 31 March 2024	(388)	(204)	(592)	(1,155)	(140)	(1,295)

The Council has two short term provisions totalling £592k to cover holidays accrued whilst teachers are on maternity (£388k) and reflecting an overpayment of Universal Credit benefits made by the Department of Works & Pensions to the Housing Revenue Account (£204k).

Two long term provisions have been made in the accounts totalling £1,295k. These are made up firstly of £1,155k, a provision in respect of the former Strathclyde Regional Council's operations. Cost sharing arrangements are in place with the other eleven authorities which made up the former Strathclyde Region. East Renfrewshire Council's share of liabilities which will materialise in the future is 4.83%. Secondly, there is a provision of £140k to cover insurance excess for outstanding claims made against the Council.

26. BALANCE SHEET - UNUSABLE RESERVES

	31 March 2024	31 March 2023
	£000	£000
Revaluation Reserve Capital Adjustment Account Financial Instruments Adjustment Account Pensions Reserve Statutory Accumulating Compensated Absences Account	(321,533) (352,041) 751 16,886 8,679	(332,897) (366,453) 871 (114,498) 9,543
Total Unusable Reserves	(647,258)	(803,434)

Revaluation Reserve

The Revaluation Reserve contains the gains made by the Council arising from increases in the value of its Property, Plant and Equipment. The balance is reduced when assets with accumulated gains are:



- revalued downwards or impaired and the gains are lost
- used in the provision of services and the gains are consumed through depreciation, or
- disposed of and the gains are realised.

The Reserve contains only revaluation gains accumulated since 1 April 2007, the date that the Reserve was created. Accumulated gains arising before that date are consolidated into the balance on the Capital Adjustment Account.

	31 March 2024 £000	31 March 2023 £000	
Balance at 1 April	(332,897)	(261,341)	
Surplus or Deficit on revaluation of non-current assets not posted to the Surplus or Deficit on the Provision of Services:	(70,000)	(0.4.500)	
Upward revaluation of assets Downward revaluation of assets and impairment losses not charged to the	(70,692) 71,921	(81,592) 4,229	
Surplus/Deficit on the Provision of Services	71,921	4,229	
Difference between fair value depreciation and historical cost depreciation	10,135	5,807	
Accumulated gains on assets sold or scrapped	-	-	
Balance at 31 March	(321,533)	(332,897)	

Capital Adjustment Account

The Capital Adjustment Account absorbs the timing differences arising from the different arrangements for accounting for the consumption of non-current assets and for financing the acquisition, construction or enhancement of those assets under statutory provisions.

The Account contains revaluation gains accumulated on Property, Plant and Equipment before 1 April 2007, the date that the Revaluation Reserve was created to hold such gains.

Note 10 provides details of the source of all the transactions posted to the account, apart from those involving the Revaluation Reserve.

	2023/24 £000	2022/23 £000
Balance at 1 April	(366,453)	(371,250)
Reversal of items relating to capital expenditure debited or credited to the Comprehensive Income and Expenditure Account		
 Charges for depreciation and impairment of non-current assets Revaluation losses on Property, Plant and Equipment PPP/PFI lifecycle costs Amortisation of intangible assets Revenue expenditure funded from capital under statute Amounts of non-current assets written off on disposal or sale as part of the gain/loss on disposal to the Comprehensive Income and 	33,673 - - 58 - 6,580	17,272 - 3,054 100 - 563
Expenditure Statement	(326,142)	(350,261)



Capital financing applied in the year:

•	Capital Receipts	(12,351)	(185)
•	Capital Receipts transferred to Capital Reserve	12,204	· _
•	Grants applied to Capital Investment	(14,858)	(16,326)
•	PPP/PFI Finance lease repayments	(5,368)	(5,211)
•	Loan repayments for the financing of capital investment charged against the General Fund and HRA balances Capital Funded from Current Revenue/capital reserve	(7,431) (799)	(8,788) (494)
•	Adjustment to the statutory repayment of debt for service concession arrangements – permitted flexibility	2,704	14,812

Balance at 31 March (352,041) (366,453)

Financial Instruments Adjustment Account

The Financial Instruments Adjustment Account absorbs the timing differences arising from the different arrangements for accounting for income and expenses relating to certain financial instruments and for bearing losses or benefiting from gains per statutory provisions. East Renfrewshire Council uses the Account in the main, to manage premiums paid on the early redemption of loans. Over time, the expense is posted back to the General Fund Balance in accordance with statutory arrangements for spreading the burden on council tax. In the Council's case, this period was restricted originally to 20 years. As a result, the balance was fully charged to the General Fund as at the 31 March 2024. It is also a balancing account to allow for differences in statutory requirements and proper accounting practices for borrowing and investments.

	2023/24 £000	2022/23 £000
Balance at 1 April	871	990
Proportion of premiums incurred in previous financial years to be charged against the General Fund Balance in accordance with Statutory requirements	(108)	(108)
Amount by which finance costs charged to the Comprehensive Income and Expenditure Statement are different from finance costs chargeable in the year in accordance with statutory requirements	(12)	(11)
Balance at 31 March	751	871

Pensions Reserve

The Pensions Reserve absorbs the timing differences arising from the different arrangements for accounting for post-employment benefits and for funding benefits in accordance with statutory provisions. The Council accounts for post-employment benefits in the Comprehensive Income and Expenditure Statement as the benefits are earned by employees accruing years of service, updating the liabilities recognised to reflect inflation, changing assumptions and investment returns on any resources set aside to meet the costs. However, statutory arrangements require benefits earned to be financed as the Council makes employer's contributions to pension funds or eventually pays any pensions for which it is directly responsible.



	2023/24 £000	2022/23 £000
Balance at 1 April	(114,498)	50,357
Actuarial (gains) or losses on pension assets and liabilities	135,934	(185,547)
Reversal of items relating to retirement benefits debited or credited to the Surplus or Deficit on the Provision of Services in the Comprehensive Income and Expenditure Statement	11,912	35,423
Employer's pension contributions and direct payments to pensioners payable in the year	(16,462)	(14,731)
Balance at 31 March	16,886	(114,498)

Short term Accumulating Compensated Absences Adjustment Account

The Accumulating Compensated Absences Account absorbs the differences that would otherwise arise on the General Fund Balance from accruing for compensated absences earned but not taken in the year, e.g. annual leave entitlement carried forward at 31 March. Statutory arrangements require that the impact on the General Fund Balance is neutralised by transfers to or from the Account.

Balance at 1 April	2023/24 £000 9,543	2022/23 £000 7,946
Settlement or cancellation of accrual made at the end of the preceding year	(9,543)	(7,946)
Amounts accrued at the end of the current year	8,679	9,543
Balance at 31 March	8,679	9,543

27. CASH FLOW STATEMENT - OPERATING ACTIVITIES

The cash flows for operating activities include the following items:

	2023/24 £000	2022/23 £000
Interest received	(3,029)	(1,211)
Interest paid	4,639	4,683
Interest element of finance lease rental and PPP/PFI payment	4,888	5,277



The (surplus) or deficit on the provision of services has been adjusted for the following non-cash movements:

Depreciation and impairment	2023/24 £000 (33,673)	2022/23 £000 (17,272)
Difference between Fair Value and Historical Cost Depreciation	(10,135)	(5,807)
Amortisation of intangible assets	(58)	(100)
(Increase)/decrease in creditors	15,598	(2,079)
Increase/(decrease) in debtors	(3,688)	(4,022)
Increase/(decrease) in inventories	93	(11)
Movement in pension liability	4,550	(20,692)
Carrying amount of non-current assets and non-current assets held for sale, sold or de-recognised	(6,433)	(378)
Other non-cash items charged to the net surplus or deficit on the provision of services	14,978	16,445
	(18,768)	(33,916)
28. CASH FLOW STATEMENT – INVESTING ACTIVITIES		
	2023/24 £000	2022/23 £000
Purchase of property, plant and equipment and intangible assets	43,295	42,072
Purchase of short-term and long-term investments	534,185	709,846
Proceeds from the sale of property, plant and equipment and intangible assets	(147)	(185)
Proceeds from short-term and long-term investments	(534,185)	(709,846)
Other receipts from investing activities	(13,093)	(21,682)
Net cash flows from investing activities	30,055	20,205



29. CASH FLOW STATEMENT - FINANCING ACTIVITIES

20. OAOITE E OVERTE MENT TINANON O AOTTITIES	2023/24 £000	2022/23 £000
Financing activities as at 1 April	(196,270)	(183,306)
Cash payments for the reduction of the outstanding Liability relative to a finance lease and on Balance Sheet PFI Contract	5,368	5,211
Repayments of short and long-term borrowing	(4,626)	(18,175)
Other payments for financing activities		-
Financing activities as at 31 March	(195,528)	(196,270)

30. AGENCY SERVICES

The Council bills and collects domestic water and sewerage charges on behalf of Scottish Water with its Council Tax.

During 2023/24 the Council collected and paid over £20.9m (2022/23 £19.7m) and received £0.287m (2022/23 £0.259m) for providing the service.

In addition, the Council received a number of funding streams from the Scottish Government in 2022/23 to support financial hardship experienced by third parties (individuals and businesses) related to the Covid-19 pandemic. The Council had no discretion over the terms of the funding and could not use it for service delivery. This means that the Council acted as agent only and the grant funding received and paid out are not included in the Council's reserves, Comprehensive Income and Expenditure Statement or Balance Sheet. No such funding streams were received in 2023/24. In some cases during both 2022/23 and 203/24, an administration grant was awarded to the Council to facilitate these payments. This is accounted for as operational income and expenditure and not disclosed here.

	2023/24	2022/23
Covid-19 Grants: where the Council acted as Agent	£000	£000
Business Support Grants	-	-
£500 Bonus payments	-	-
Self-Isolation	-	153
Family Pandemic	-	-
Alternative Certification Method	-	-
Omicron Support Payments	-	-
Low Income Pandemic Payments	-	-
Child Bridging Payment	-	787

31. EXTERNAL AUDIT COSTS

The Accounts Commission for Scotland appointed Ernst & Young LLP as the Council's External Auditor for the financial years 2022/23 to 2026/27.



The Council has incurred the following costs in relation to the audit of the Annual Accounts and certification of grant claims provided by the Council's external auditors:

	2023/24 £000	2022/23 £000
Fees payable to Audit Scotland in respect of external audit services undertaken in accordance with the Code of Audit Practice	232	320
Audit fee in respect of s106 Trust Funds	_	9

32. GRANT INCOME

The Council credited the following grants, contributions and donations to the Comprehensive Income and Expenditure Statement.

and Expenditure Statement.	2023/24 £000	2022/23 £000
Credited to Taxation and Non Specific Grant Income		
Revenue Support Grant (incl. Covid-19 Funding of £13k in 2022/23)	206,938	202,076
Non Domestic Rates	15,695	9,574
Capital Grants and Contributions	18,413	18,564
Total	241,046	230,214
Credited to Services		
Housing Benefit Subsidy	12,010	11,800
Housing Benefit Administration Grant	157	156
Pupil Equity Fund	1,579	1,865
Unitary Charge – Barrhead High School	1,832	1,832
Education 1140 expansion	8,524	9,835
Funding Teachers Pay	0,324	9,833 850
Education Maintenance Allowance	- 245	312
Ukraine Education tariff	243	128
Young Persons Guarantee	24	103
Developing the Young Workforce	- 159	162
Active Schools	244	239
	2 44 221	186
Milk & Healthy snack scheme Shared Prosperity Fund	720	100
Criminal Justice Grant	903	- 808
		238
Long Term Unemployment	- 410	236 526
Private Sector Housing Grant	410 37	
Paths for all/ Bikeability	582	169
Strathclyde Passenger Transport		154
Refugee Funding	451 661	884
Capital Grants for 3 rd party funding Miscellaneous Revenue Grants		910
Miscellaneous Revenue Grants	2,164	2,114
Covid-19 Grants: where the Council acted as Principal		
Self-Isolation - admin	3	13
Business Support - admin	20	<u>-</u>
Mobilisation Fund	-	3,196
Total	271,992	266,694
		/



The Council has received a number of grants, contributions and donations that have yet to be recognised as income as they have conditions attached to them that will require the monies or property to be returned to the giver if they are not used as specified. The balances at the year-end are as follows:

Capital Grants Receipts in Advance	2023/24 £000	2022/23 £000
Developer's Contributions/ Commuted Sums	8,901	7,138
Environmental Improvement Grant	1,127	589
Town Centre Grant	-	21
Energy Grant	399	338
Education Grant	33	18
Miscellaneous	65	70
	10,525	8,174

33. RELATED PARTIES

The Council is required to disclose material transactions with related parties - bodies or individuals that have the potential to control or influence the council or to be controlled or influenced by the council. Disclosure of these transactions allows readers to assess the extent to which the Council might have been constrained in its ability to operate independently or might have secured the ability to limit another party's ability to bargain freely with the Council.

Scottish Government

The Scottish Government has significant influence over the general operations of the Council – it is responsible for providing the statutory framework within which the Council operates, provides the majority of its funding in the form of grants and prescribes the terms of many of the transactions that the Council has with other parties (e.g. Council Tax payers). Grants received from government departments are set out in note 32.

Members

Members of the Council have direct control over the Council's financial and operating policies. The total of members' allowances paid in 2023/24 is shown on page 43. The Councillors' code of conduct requires Members to complete a Register of Interest. While the Code requires Elected Members to update their register within 1 month of a change taking place, officers issue members with a reminder twice a year. Member's Registers of Interests are published on the Council website and also held in a central register retained by the Department of Business Operations & Partnerships at Council Headquarters. A Member is required to declare an interest where the objective test is met – that is where a member of the public with knowledge of the relevant facts would reasonably regard the Members' connection to a particular matter as being so significant that it would be considered as being likely to influence the discussion or decision. When this situation arises, and where appropriate, the relevant Members leave the meeting and do not take part in any discussion or decision in relation to that interest.

Officers

Senior Officers influence the Council's financial and operating policies. The Council's interpretation of the definition of Senior Officers along with the total remuneration paid to them is shown in the Remuneration report (on pages 41 & 42). All officers adhere to the Council's code of conduct which requires them to declare an interest in matters that directly or indirectly may influence, or be thought to influence their judgement or decisions taken during the course of their work. Again a register is held by the Department of Business Operations and Partnerships which records all notified declarations of interest, preventing the relevant officer, when appropriate, from taking part in any discussion or decision relating to that interest.



Entities controlled by the Council, Entities that have Joint Ventures with the Council and those entities that are Significantly Influenced by the Council

The Council has an interest in a number of entities. Where this interest is considered to be, at least, significant and material then they are consolidated with the accounts of the Council to form the Group Financial Statements and more information on these entities can be found within the notes to the Group Accounts. The following bodies have been included:

Subsidiaries – entities where the Council have more than a 50% influence over

East Renfrewshire Culture & Leisure Trust was incorporated into on 2 July 2015 as a company limited by guarantee to enhance and contribute to the health, fitness, personal development and wellbeing of the residents of East Renfrewshire (and beyond) including, but not limited to, educational, sporting, culture and heritage based and community activities. The Council's contribution to the Trust is mainly made up of a management fee, however it also pays charges for additional services provided to the Council. It is represented on the Board of Directors by 4 (plus 1 union representative) board members. In the current year the following East Renfrewshire Council transactions were made with East Renfrewshire Culture & Leisure Trust:

	2023/24	2022/23
	£m	£m
Contributions made to East Renfrewshire CLT	7.030	6.568
Service Income received from East Renfrewshire CLT	(0.496)	(0.464)
East Renfrewshire CLT balance due (to)/from the Council	0.534	0.092

Joint Ventures – where the Council has a joint arrangement whereby the parties have joint control

The East Renfrewshire Integration Joint Board was formed under the terms of the Public Bodies (Joint Working) (Scotland) Act 2014 and is a Joint Venture between East Renfrewshire Council and the Greater Glasgow & Clyde Health Board.

The Integration Joint Board receives contributions from its funding partners namely East Renfrewshire Council and Greater Glasgow & Clyde Health Board to fund its services. Expenditure is incurred in the form of charges for services provided to the Joint Board by its partners. They are responsible for planning, commissioning and delivery of services for children, adults and older people, including homelessness and criminal justice services from both partners and also have the planning responsibility for our population's use of large hospital based services along with housing aids & adaptations.

In the current year the following East Renfrewshire Council financial transactions were made with the Integration Joint Board:

	2023/24	2022/23
	£m	£m
Contributions made to East Renfrewshire IJB	92.436	82.246
Commissioning Income received from East Renfrewshire IJB	(96.618)	(96.952)
East Renfrewshire IJB balance due (to)/from the Council	2.145	9.901

Associates – where the Council has a significant influence over the entity

East Renfrewshire Council has significant influence over the following bodies, however they do not meet the criteria of Subsidiaries or Joint Ventures. Additional information on these entities, including contributions made to them, can be found within the notes to the Group Accounts:

• Strathclyde Partnership for Transport



- Strathclyde Concessionary Travel Scheme Joint Committee
- The Renfrewshire Valuation Joint Board

Other Organisations

The Council has interest in the following bodies in collaboration with other Local Authorities, but are not Associates as the Council either has no significant influence in them or the transactions between them are considered to be immaterial to the understanding of the Accounts, again further information including contributions made to them, can be found in the notes to the Group Accounts:

- Scotland Excel
- Glasgow & the Clyde Valley Strategic Development Planning Authority
- Continuing Education Gateway
- West of Scotland Archaeology Service
- Glasgow City region cabinet
- The SEEMIS Group LLP



34. CAPITAL EXPENDITURE AND CAPITAL FINANCING

The total amount of capital expenditure incurred in the year is shown in the table below, together with the resources that have been used to finance it. Where capital expenditure is to be financed in future years by charges to revenue as assets are used by the Council, the expenditure results in an increase in the Capital Financing Requirement (CFR), a measure of the capital expenditure incurred historically by the Council that has yet to be financed.

2023/24	Housing £000	General Fund £000	Total £000
Opening Capital Financing Requirement as at 31 March 2023 Capital investment	46,035	189,651	235,686
Property, Plant and Equipment	5,087	41,332	46,419
Intangible Assets	-	66	66
Revenue Expenditure Funded from Capital under Statute	_	-	-
Sources of finance			
Capital Reserve	-	-	-
Capital receipts	-	(147)	(147)
Government grants and other contributions	(1,212)	(13,646)	(14,858)
Service Concessions	-	2,704	2,704
Sums set aside from revenue			
Direct revenue contributions	-	(799)	(799)
Finance lease Principal Repayments (including PFI/PPP	-	(5,368)	(5,368)
Projects) Loans Fund Principal	(3,290)	(4,141)	(7,431)
Closing Capital Financing Requirement as at 31 March 2024	46,620	209,651	256,271
Explanation of Movements in Year	•	•	•
Increase in underlying need to borrow	585	20,000	20,585
Assets acquired under lease and lease type arrangements	-	=	-
Increase/(decrease) in Capital Financing Requirement	585	20,000	20,585
2022/23	Housing	General Fund	Total
2022/23	Housing £000	General Fund £000	Total £000
Opening Capital Financing Requirement as at 31 March 2022			
Opening Capital Financing Requirement as at 31 March 2022 Capital investment	£000 39,514	£000 168,342	£000 207,856
Opening Capital Financing Requirement as at 31 March 2022	£000	£000	£000
Opening Capital Financing Requirement as at 31 March 2022 Capital investment Property, Plant and Equipment	£000 39,514	£000 168,342 28,005	£000 207,856 40,846
Opening Capital Financing Requirement as at 31 March 2022 Capital investment Property, Plant and Equipment Intangible Assets	£000 39,514	£000 168,342 28,005	£000 207,856 40,846
Opening Capital Financing Requirement as at 31 March 2022 Capital investment Property, Plant and Equipment Intangible Assets Revenue Expenditure Funded from Capital under Statute	£000 39,514	£000 168,342 28,005 122 -	£000 207,856 40,846 122 -
Opening Capital Financing Requirement as at 31 March 2022 Capital investment Property, Plant and Equipment Intangible Assets Revenue Expenditure Funded from Capital under Statute Sources of finance Capital Reserve Capital receipts	£000 39,514 12,841 - -	£000 168,342 28,005 122 - - (185)	£000 207,856 40,846 122 - (185)
Opening Capital Financing Requirement as at 31 March 2022 Capital investment Property, Plant and Equipment Intangible Assets Revenue Expenditure Funded from Capital under Statute Sources of finance Capital Reserve Capital receipts Government grants and other contributions	£000 39,514	£000 168,342 28,005 122 - (185) (12,976)	£000 207,856 40,846 122 - (185) (16,326)
Opening Capital Financing Requirement as at 31 March 2022 Capital investment Property, Plant and Equipment Intangible Assets Revenue Expenditure Funded from Capital under Statute Sources of finance Capital Reserve Capital receipts Government grants and other contributions Service Concessions	£000 39,514 12,841 - -	£000 168,342 28,005 122 - - (185)	£000 207,856 40,846 122 - (185)
Opening Capital Financing Requirement as at 31 March 2022 Capital investment Property, Plant and Equipment Intangible Assets Revenue Expenditure Funded from Capital under Statute Sources of finance Capital Reserve Capital receipts Government grants and other contributions Service Concessions Sums set aside from revenue	£000 39,514 12,841 - - - (3,350)	£000 168,342 28,005 122 - (185) (12,976) 14,812	£000 207,856 40,846 122 - (185) (16,326) 14,812
Opening Capital Financing Requirement as at 31 March 2022 Capital investment Property, Plant and Equipment Intangible Assets Revenue Expenditure Funded from Capital under Statute Sources of finance Capital Reserve Capital receipts Government grants and other contributions Service Concessions Sums set aside from revenue Direct revenue contributions	£000 39,514 12,841 - -	£000 168,342 28,005 122 - (185) (12,976) 14,812 (491)	£000 207,856 40,846 122 - (185) (16,326) 14,812 (494)
Opening Capital Financing Requirement as at 31 March 2022 Capital investment Property, Plant and Equipment Intangible Assets Revenue Expenditure Funded from Capital under Statute Sources of finance Capital Reserve Capital receipts Government grants and other contributions Service Concessions Sums set aside from revenue Direct revenue contributions Finance lease Principal Repayments (including PFI/PPP	£000 39,514 12,841 - - - (3,350)	£000 168,342 28,005 122 - (185) (12,976) 14,812	£000 207,856 40,846 122 - (185) (16,326) 14,812
Opening Capital Financing Requirement as at 31 March 2022 Capital investment Property, Plant and Equipment Intangible Assets Revenue Expenditure Funded from Capital under Statute Sources of finance Capital Reserve Capital receipts Government grants and other contributions Service Concessions Sums set aside from revenue Direct revenue contributions Finance lease Principal Repayments (including PFI/PPP Projects)	£000 39,514 12,841 - - (3,350) - (3)	£000 168,342 28,005 122 - (185) (12,976) 14,812 (491) (2,157)	£000 207,856 40,846 122 - (185) (16,326) 14,812 (494) (2,157)
Opening Capital Financing Requirement as at 31 March 2022 Capital investment Property, Plant and Equipment Intangible Assets Revenue Expenditure Funded from Capital under Statute Sources of finance Capital Reserve Capital receipts Government grants and other contributions Service Concessions Sums set aside from revenue Direct revenue contributions Finance lease Principal Repayments (including PFI/PPP Projects) Loans Fund Principal	£000 39,514 12,841 - - (3,350) - (3) - (2,967)	£000 168,342 28,005 122 - (185) (12,976) 14,812 (491) (2,157) (5,821)	£000 207,856 40,846 122 - (185) (16,326) 14,812 (494) (2,157) (8,788)
Opening Capital Financing Requirement as at 31 March 2022 Capital investment Property, Plant and Equipment Intangible Assets Revenue Expenditure Funded from Capital under Statute Sources of finance Capital Reserve Capital receipts Government grants and other contributions Service Concessions Sums set aside from revenue Direct revenue contributions Finance lease Principal Repayments (including PFI/PPP Projects) Loans Fund Principal Closing Capital Financing Requirement as at 31 March 2023	£000 39,514 12,841 - - (3,350) - (3)	£000 168,342 28,005 122 - (185) (12,976) 14,812 (491) (2,157)	£000 207,856 40,846 122 - (185) (16,326) 14,812 (494) (2,157)
Opening Capital Financing Requirement as at 31 March 2022 Capital investment Property, Plant and Equipment Intangible Assets Revenue Expenditure Funded from Capital under Statute Sources of finance Capital Reserve Capital receipts Government grants and other contributions Service Concessions Sums set aside from revenue Direct revenue contributions Finance lease Principal Repayments (including PFI/PPP Projects) Loans Fund Principal Closing Capital Financing Requirement as at 31 March 2023 Explanation of Movements in Year	£000 39,514 12,841 - - (3,350) - (3) - (2,967) 46,035	£000 168,342 28,005 122 - (185) (12,976) 14,812 (491) (2,157) (5,821) 189,651	£000 207,856 40,846 122 - (185) (16,326) 14,812 (494) (2,157) (8,788) 235,686
Opening Capital Financing Requirement as at 31 March 2022 Capital investment Property, Plant and Equipment Intangible Assets Revenue Expenditure Funded from Capital under Statute Sources of finance Capital Reserve Capital receipts Government grants and other contributions Service Concessions Sums set aside from revenue Direct revenue contributions Finance lease Principal Repayments (including PFI/PPP Projects) Loans Fund Principal Closing Capital Financing Requirement as at 31 March 2023 Explanation of Movements in Year Increase in underlying need to borrow	£000 39,514 12,841 - - (3,350) - (3) - (2,967)	£000 168,342 28,005 122 - (185) (12,976) 14,812 (491) (2,157) (5,821)	£000 207,856 40,846 122 - (185) (16,326) 14,812 (494) (2,157) (8,788)
Opening Capital Financing Requirement as at 31 March 2022 Capital investment Property, Plant and Equipment Intangible Assets Revenue Expenditure Funded from Capital under Statute Sources of finance Capital Reserve Capital Reserve Capital receipts Government grants and other contributions Service Concessions Sums set aside from revenue Direct revenue contributions Finance lease Principal Repayments (including PFI/PPP Projects)	£000 39,514 12,841 - - (3,350) - (3)	£000 168,342 28,005 122 - (185) (12,976) 14,812 (491) (2,157)	£000 207,856 40,846 122 - (185) (16,326) 14,812 (494) (2,157)
Opening Capital Financing Requirement as at 31 March 2022 Capital investment Property, Plant and Equipment Intangible Assets Revenue Expenditure Funded from Capital under Statute Sources of finance Capital Reserve Capital receipts Government grants and other contributions Service Concessions Sums set aside from revenue Direct revenue contributions Finance lease Principal Repayments (including PFI/PPP Projects) Loans Fund Principal Closing Capital Financing Requirement as at 31 March 2023 Explanation of Movements in Year	£000 39,514 12,841 - - (3,350) - (3) - (2,967) 46,035	£000 168,342 28,005 122 - (185) (12,976) 14,812 (491) (2,157) (5,821) 189,651	£000 207,856 40,846 122 - (185) (16,326) 14,812 (494) (2,157) (8,788) 235,686



35. <u>LEASES</u>

COUNCIL AS A LESSEE

Operating Leases

The Council has operating leases within land, property, vehicles and equipment, incorporating a mix of lease lives.

The future minimum lease payments due under non-cancellable leases in future years are:

	31 March 2024 £000	31 March 2023 £000
Not later than one year	330	383
Later than one year and not later than five years	557	790
Later than five years	1,322	1,419
	2,209	2,592

The expenditure charged to the HSCP, Business Operations & Partnerships and Environmental lines in the Comprehensive Income and Expenditure Statement during the year in relation to these leases was:

	31 March 2024 £000	31 March 2023 £000
Minimum Lease payments	383	378
Contingent Rents	-	-
	383	378

COUNCIL AS A LESSOR

Operating Leases

The Council leases out land and property under operating leases for the following purposes:

- for the provision of community services
- for economic development purposes to provide suitable affordable accommodation for local businesses

The future minimum lease payments receivable under non-cancellable operating leases in the aggregate and for each of the following periods:-



	31 March 2024	31 March 2023
	£000	£000
Not later than one year	996	1,097
Later than one year and not later than five years	2,053	2,100
Later than five years	13,580	12,900
	16,629	16,097

The minimum lease payments receivable do not include rents that are contingent on events taking place after the lease was entered into, such as adjustments following rent reviews. In 2023/24 there were no contingent rents received by the Council (2022/23 no contingent rents were received by the Council).

36. PRIVATE FINANCE INITIATIVES AND SIMILAR CONTRACTS

(I) Schools PFI Contract

The Council signed a contract on 20 April 2000 with East Ren Schools Services Ltd to procure the provision of services for the Council under the government's Private Finance Initiative.

The services are the provision of a new Mearns Primary School and an extension to St Ninian's High School. The contract is for a period of 25 years commencing August 2001 and the assets will revert to the Council at the end of the contract period. These assets are recognised on the Council's Balance Sheet. Movements in their value over the year are detailed in the analysis of the movement on the Property, Plant & Equipment Balance in Note 15.

Movement in Value of Assets	£000
Valuation at 1 April 2023	34,481
Additions/Revaluations	(2,488)
Depreciation in Year	(862)
NET BOOK VALUE AT 31 MARCH 2024	31,131

The annual Unitary Charge is a fixed sum of £2.17m. This is offset by a Direct Support Payment from the Scottish Government of £1.25m leaving a net cost to the Council of £0.92m.

The total value of payments over the remainder of the contract before inflation will be £5.19m and the total value of income from the Scottish Government will be £2.92m resulting in a net outstanding undischarged obligation before inflation of £2.27m.

The Gross Unitary Charge is subject to inflation increases less than Retail Price Index but the gearing effect of the Scottish Government contribution carrying no increases results in the net burden increasing by more than the Retail Price Index.



Estimated Cash Value of Payments Due to be Made

	Liability £000	Contingent Rent £000	Interest £000	Service Charges £000	Total £000
Within 1 year Within 2 to 5 years	1,207 1,292	1,080 1,710	204 90	1,969 3,258	4,460 6,350
Within 6 to 10 years	-	-	-	-	-
ESTIMATED TOTAL	2,499	2,790	294	5,227	10,810

(II) Roads PFI Contract

The Council finalised a PFI agreement in conjunction with South Lanarkshire Council and the Scottish Executive to construct the Glasgow Southern Orbital Road and the M77 extension. Some 26.67% of the asset relates to East Renfrewshire Council.

The contract was signed on 30 April 2003 with Connect to construct and thereafter maintain the new roads for a period of 30 years commencing April 2005. At the end of the contract period the roads will revert to the respective authorities. These assets are recognised on the Council's Balance Sheet. Movements in their value over the year are detailed in the analysis of the movement on the Property, Plant & Equipment balance in Note 15.

Movement in Value of ERC Assets	£000
Valuation at 1 April 2023 Additions/Revaluations Depreciation in Year	23,365
NET BOOK VALUE AT 31 MARCH 2024	23,365

Payment for the project is made through an Annual Unitary Charge which is made up of a Fixed Availability Element and an Expected Usage Element geared to forecast traffic flow.

Direct support payments from the Scottish Government result in an annual net cost to the Council of £100,000.

The outstanding undischarged net obligation is currently £1.11m.

Estimated Cash Value of Payments Due to be Made

	Liability £000	Contingent Rent £000	Interest £000	Service Charges £000	Total £000
Within 1 year	1.142	1.457	1.035	1.475	5.109
Within 2 to 5 years	5,370	6,455	3,449	5,943	21,217
Within 6 to 10 years	9,765	8,813	2,205	5,812	26,595
Within 11 to 15 years	2,097	2,335	99	2,325	6,856
ESTIMATED TOTAL	18,374	19,060	6,788	15,555	59,777



(III) Schools PPP Project

On 10 December 2004 the Council signed a further schools PPP contract for the provision of a new Williamwood High School, a new Primary School/Community Inclusive Education Campus for Carlibar and extensions to Mearns Castle High School and Woodfarm High School. The extensions were handed over to the Council in December 2005 and the new schools were handed over on target in July 2006.

The contract for services at the new schools is for 25 years commencing in July 2006. Services at the extensions commenced in December 2005 but will have the same end date as for the new schools. At the end of the contract period the assets will revert to the Council. These assets are recognised on the Council's Balance Sheet. Movements in their value over the year are detailed in the analysis of the movement on the Property, Plant & Equipment balance in Note 15.

NET BOOK VALUE AT 31 MARCH 2024	85,510
Depreciation in Year	(2,356)
Valuation at 1 April 2023 Additions/Revaluations	94,253 (6,387)
Movement in Value of Assets	£000

The Annual Unitary Charge is a fixed sum of £6.86m and this is offset by a Direct Support Payment from the Scottish Government of £3.95m leaving a net cost to the Council of £2.91m.

The total value of payments over the remainder of the contract before inflation will be £49.74m and the total value of income from the Scottish Government will be £23.66m leaving a net outstanding undischarged obligation of £26.08m.

The Gross Unitary Charge is subject to inflation increases less than the Retail Price Index but the gearing effect of the Scottish Government contribution carrying no increases results in the net burden increasing by more than the Retail Price Index.

Estimated Cash Value of Payments Due to be Made

	Liability £000	Contingent Rent £000	Interest £000	Service Charges £000	Total £000
Within 1 year	2,597	2,653	1,894	4,112	11,256
Within 2 to 5 years	12,749	12,287	5,500	16,791	47,327
Within 6 to 10 years	10,917	8,006	1,233	8,290	28,446
Within 11 to 15 years	· -	-	· -	-	-
ESTIMATED TOTAL	26,263	22,946	8,627	29,193	87,029



(IV) Barrhead High School - Scotland's Schools for the Future NPD Project

On 21 March 2016 the Council signed a contract for the construction and maintenance of a replacement Barrhead High School to be delivered under the Scotland's Schools for the Future programme non-profit distributing (NPD) model. The new facility was handed over to the Council in August 2017.

The contract is for 25 years from August 2017 and the asset will revert to the Council at the end of the contract period. Movements in the value over the year are detailed in the analysis of the movement on the Property, Plant & Equipment balance in Note 15.

Movement in Value of Assets	£000
Valuation at 1 April 2023	39,622
Additions/Revaluations	(14,012)
Depreciation in Year	(991)
NET BOOK VALUE AT 31 MARCH 2024	24,619

The capital element of the Annual Service Payment will be fully covered by Scottish Government Revenue Funding Support payments.

The Annual Service Payment is a fixed sum of £2.105m and this is offset by Direct Support Payment from the Scottish Government of £1.832m leaving a net cost to the Council of £0.273m.

The total value of payments over the remainder of the contract before inflation will be £38.632m and the total value of income from the Scottish Government will be £34.168m leaving a net outstanding undischarged obligation of £4.464m

The Annual Service Payment is subject to inflation increases less than the Retail Price index but the Scottish Government contribution is fixed and will not increase over the lifetime of the project. This will result in an increasing net annual burden for the Council.

Estimated Cash Value of Payments Due to be Made

	Liability	Contingent Rent	Interest	Service Charges	Total
	£000	£000	£000	£000	£000
Within 1 year	547	32	1,214	538	2,331
Within 2 to 5 years	2,466	100	4,470	2,456	9,492
Within 6 to 10 years	3,991	92	4,559	3,628	12,270
Within 11 to 15 years	5,938	435	2,959	3,443	12,775
Within 16 to 20 years	5,469	602	720	2,094	8,885
ESTIMATED TOTAL	18,411	1,261	13,922	12,159	45,753



(V) Clyde Valley Waste Recycling Plant

In January 2020 the Council entered into a 25 year contract for waste recycling which utilises residual waste to obtain thermal gain. North Lanarkshire is the lead authority, with an additional four councils taking part in the project through an Inter Authority Agreement.

The estimated useful life of the asset is 25 years and the member authorities do not have any rights to use the facility beyond this point, should the asset life be extended.

Movements in the value over the year are detailed in the analysis of the movement on the Property, Plant & Equipment balance in Note 15.

NET BOOK VALUE AT 31 MARCH 2024	2,470
Valuation at 1 April 2023 Additions/Revaluations Depreciation in Year	2,588 - (118)
Movement in Value of Assets	£000

The Council makes an agreed payment each year which is increased by inflation and can be reduced if the provider fails to meet availability and performance standards in any year but which is otherwise fixed. Payments remaining to be made under the contracts as at 31 March 2024 including an adjustment for inflation and excluding any estimation of availability and performance deductions are as follows:

Estimated Cash Value of Payments Due to be Made

	Liability £000	Contingent Rent £000	Interest £000	Service Charge £000	Total £000
Within 1 year	74	37	147	2.378	2,636
Within 2 to 5 years	388	213	542	10,035	11,178
Within 6 to 10 years	281	123	562	14,583	15,549
Within 11 to 15 years	749	524	442	15,859	17,574
Within 16 to 20 years	938	637	213	18,152	19,940
Within 20 to 25 years	155	112	9	2,599	2,875
ESTIMATED TOTAL	2,585	1,646	1,915	63,606	69,752

The estimated cash values of payments due to be made are based on inflation indices ranging from 2%-5%. These rates were the base rates at the beginning of the contract and are applied to the guaranteed minimum tonnage via the ongoing inflationary factor. Future payments could be impacted by actual tonnage and actual rates of inflation.



37. <u>IMPAIRMENT LOSSES</u>

Impairment of Assets

Impairment losses/(reversals) of (£13.788m) were charged to the Comprehensive Income and Expenditure Statement. The breakdown between class of asset is as follows:-

	Losses/(Gains)	Reversal of Previous (Losses)/Gains	Net Loss/(Reversal)	
	£000	£000	£000	
Property, Plant & Equipment and Assets Held for Sale	(16,123)	2,335	(13,788)	

38. <u>TERMINATION BENEFITS</u>

The Council terminated the contracts of a number of employees in 2023/24 incurring liabilities of £2.887m (£0.458m in 2022/23). This was in respect of 44 officers (12 officers in 2022/23) from across the Council. The Remuneration Report at page 47 provides further details on exit packages.

39. PENSION SCHEMES ACCOUNTED FOR AS DEFINED CONTRIBUTION SCHEMES

East Renfrewshire Council participates in the Scottish Teachers' Superannuation Scheme. The scheme is an unfunded statutory public service pension scheme with benefits underwritten by the UK Government. The scheme is financed by payments from employers and from those current employees who are members of the scheme and paying contributions at progressively higher marginal rates based on pensionable pay, as specified in the regulations. The rate of employer contributions is set with reference to a funding valuation undertaken by the scheme actuary. The 2016 valuation set employer contribution rates at 23.0% from 1 September 2019 until 31 March 2023, although the UK Government has since stated that the rates would continue until 31 March 2024. Member contributions continued at the same rates within a range of 7.2% to 11.9% and are anticipated to deliver a yield of 9.4%.

The Council has no liability for other employers' obligations to the multi-employer scheme.

As the scheme is unfunded there can be no deficit or surplus to distribute on the wind-up of the scheme or withdrawal from the scheme.

The scheme is an unfunded multi-employer defined benefit scheme. However, it is accepted that the scheme can be treated for accounting purposes as a defined contribution scheme in circumstances where the Council is unable to identify its share of the underlying assets and liabilities of the scheme.

The employer contribution rate for the period 1 April 2022 is 23.0% of pensionable pay. The employee rate applied is variable and is anticipated to provide a yield of 9.4% of pensionable pay. In addition £0.37m was paid ($2022/23 \pm 0.34m$) in respect of added years.

While a valuation was carried out as at 31 March 2016, it is not possible to say what deficit or surplus may affect future contributions. Work on the valuation was suspended by the UK Government pending the decision from the Court of Appeal (McCloud (Judiciary scheme)/ Sargeant (Firefighters' Scheme) cases) that held that the transitional protections provided as part of the 2015 reforms were unlawfully discriminating on the grounds of age. Following consultation and an announcement in February 2021



on proposals to remedy the discrimination, the UK Government confirmed that the cost control element of the 2016 valuations could be completed. The UK Government has also asked the Government Actuary to review whether, and to what extent, the cost control mechanism is meeting its original objectives. The 2020 actuarial valuations will take the report's findings into account. The interim report is complete (restricted) and is currently being finalised with a consultation. Alongside these announcements, the UK Government confirmed that current employer contribution rates would stay in force until 1 April 2024.

The total contribution paid into the Teachers' Pension Scheme during the year ending 31 March 2023, by East Renfrewshire Council was £14.118m, equating to approximately 2.00% of the total contributions made to the scheme and the amount paid during the year ending 31 March 2024 was £17.09m. The total employee's contribution paid into the scheme during the year ending 31 March 2024 was £7.18m

40. DEFINED BENEFIT PENSION SCHEMES

Participation in Pension Schemes

The post-employment scheme for employees other than teachers is the Local Government Pension Scheme (LGPS), and is administered in the West of Scotland by Glasgow City Council in respect of all local authorities and admitted bodies in the former Strathclyde Area. This is a multi-employer scheme in which it is possible for an employer to identify its share of the assets and liabilities on a consistent and reasonable basis. Employer's liabilities can be evaluated directly by the Actuary at any time on membership data. Individual employer assets have been apportioned to each employer since 2002. Prior to that date, each employer was considered to have the same funding as the whole Fund.

Benefits

- From 1 April 2015 the pension salary will be calculated on a career average salary and the accrued rate will be based on 1/49th of this calculation and years of pensionable service.
- For the period 1 April 2009 to 31 March 2015 the LGPS was a defined benefit final salary scheme and the pension's accrual rate guarantees a pension based on 1/60th of final pensionable salary and years of pensionable service. (Prior to 2009, the accrual rate guaranteed a pension based on 1/80th and a lump sum based on 3/80th of final pensionable salary and years of pensionable service).
- There is no automatic entitlement to a lump sum. Members may opt to give up (commute) pension for a lump sum up to the limit set by the Finance Act 2004. Pensions are increased annually in line with changes to the Pensions (Increases) Act 1971 and Section 59 of the Social Security Pensions Act 1975.

Governance

- The Strathclyde Pension Fund is operated under the regulatory framework for the LGPS in Scotland and the governance of the scheme is the responsibility of the Strathclyde Pension Fund Committee. This committee is comprised solely of elected members of Glasgow City Council. Employing authorities (including East Renfrewshire Council) are represented at the Strathclyde Pension Fund Representative Forum.
- Policy is determined in accordance with the Local Government Pension Scheme (Scotland)
 Regulations. Management of the Fund's investments is carried out by the Fund's Investment
 Advisory Panel which selects and appoints a number of external investment
 managers/partners and monitors their investment performance.
- Under the Regulations, employers fall into three categories, scheme employers (also known as schedule bodies) such as East Renfrewshire Council, community admission bodies and

transferee admission bodies. Admission agreements are generally assumed to be openended. However, either party can voluntarily terminate the admission agreement by giving an appropriate period of notice to the other party. Any deficit arising from the cessation valuation will usually be levied on the departing admission body as a capital payment.

Discretionary Post-retirement Benefits

Discretionary post-retirement benefits on early retirement are an unfunded defined benefit arrangement, under which liabilities are recognised when awards are made. There are no pension plan assets built up to meet these pension liabilities.

Transactions Relating to Post-Employment Benefits

We recognise the cost of retirement benefits in the reported cost of services when they are earned by employees, rather than when the benefits are eventually paid as pensions. However, the charge we are required to make against council tax is based on the cash payable in the year, so the real cost of post-employment/retirement benefits is reversed out of the General Fund via the Movement in Reserves Statement. The following transactions have been made in the Comprehensive Income and Expenditure Statement and the General Fund Balance via the Movement in Reserves Statement during the year:

Local Government Pension Scheme

Included in net cost of services within Comprehensive Income and Expenditure Statement	2023/24 £000	2022/23 £000
 Current service cost Past service costs (including curtailments) Effect of settlement 	16,876 1,780 -	34,979 73 -
Contributions in respect of unfunded benefits	(1,325)	(1,244)
Included within Financing and Investment Income and ExpenditureNet interest cost	(5,419)	1,615
Total of LGPS Post-Employment Benefits Charged to the Surplus or Deficit on the Provision of Services Included within Other Comprehensive Income and Expenditure	11,912	35,423
Expected return on scheme assets	(34,839) (7,809)	29,399
 Actuarial (gains) and losses on changes in demographic assumptions Actuarial (gains) and losses arising on changes in financial assumptions Other 		(5,419) (245,771) 36,244
Mayamant in Dagawaa Statemant	(47,666)	(150,124)
Movement in Reserves Statement		
 Actual amount charged against the General Fund Balance for pensions in the year: employers' contributions payable to scheme Less: Total Post Employment Benefit charged to the Surplus or Deficit on 	16,462	14,731
Provision of Services	(11,912)	(35,423)
Reversal of net charges made to the Surplus or Deficit for the Provision of Services for post-employment benefits in accordance with the Code	4,550	(20,692)



Pensions assets and liabilities required in the Balance Sheet

The amount included in the Balance Sheet arising from the Council's obligation in respect of its defined benefit plans is per the table below. The net asset arising from the Council's involvement in the defined benefit scheme totals £178.62`6m at 31 March 2024. However, this has been limited to £nil in line with the accounting requirements of IFRIC 14 to limit the recognition of a pension asset to the extent to which the Council can recover the benefits through either refunds or reduced contributions. As the Council is not able to withdraw from the scheme or recover funds directly, the asset is therefore limited to the forecast reductions in contributions as compared to the forecast future service costs. This has limited the recognition of the pension asset to £nil

Separately the Council has continued to recognise the unfunded element of its pension liabilities as there are no scheme assets to cover the future costs of these liabilities as they are due going forward.

Local Government Pension Scheme

	2023/24 £000	2022/23 £000
Present value of the defined benefit obligation	(547,649)	(501,544)
Present value of the unfunded liability accounted for separately	(16,886)	(17,398)
Fair value of plan assets	743,161	679,405
Net (liability)/ asset arising from defined benefit obligation	178,626	160,463

Reconciliation of the Movements in the Fair Value of Scheme Assets. Local Government Pension Scheme

	2023/24 £000	2022/23 £000
Opening fair value of scheme assets	679,405	686,759
Effect of Settlement		
Interest income Remeasurement gain/(loss)	32,298	18,589
The return on plan assets, excluding the amount included in the net interest expenses	34,839	(29,399)
Other The effect of changes in foreign exchange rates	(4,500)	-
Contributions from employer	16,462	14,731
Contributions from employees into the scheme	4,815	4,640
Benefits paid	(20,158)	(15,915)
Closing fair value of scheme assets	743,161	679,405



Reconciliation of Present Value of the Scheme Liabilities (including the unfunded element outlined above)

Funded liabilities: Local Government Pension Scheme

	2023/24 £000	2022/23 £000
Opening balance at 1 April	(518,942)	(737,116)
Effect of Settlement	-	-
Current service cost	(16,876)	(34,979)
Interest cost	(24,696)	(20,204)
Contributions from scheme participants	(4,815)	(4,640)
Remeasurement gains and (losses) • Actuarial gains and (losses) on changes in demographic assumptions • Actuarial gains and (losses) arising on changes in financial assumptions • Other	7,809 20,104 (46,822)	5,419 291,736 (36,244)
Past service cost	(1,780)	(73)
Benefits paid	21,483	17,159
Closing balance at 31 March	(564,535)	(518,942)



Local Government Pension Scheme assets comprised:

		31-Mar-2	24			31-Mar-2	3	
Asset Category	Quoted Prices in Active Markets	Prices not quoted in Active Markets	Total		Quoted Prices in Active Markets	Prices not quoted in Active Markets	Total	
	£000	£000	£000	%	£000	£000	£000	%
Equity Securities:								
Consumer	34,322	10	34,332	4	30,395	84	30,479	4
Manufacturing	42,817	11	42,828	6	36,907	977	37,884	6
Energy and Utilities	6,740	-	6,740	1	3,401	-	3,401	1
Financial Institutions	21,227	106	21,333	3	14,413	51	14,464	2
Health and Care	19,801	36	19,837	3	24,127	40	24,167	4
Information Technology	25,188	-	25,188	3	23,429	66	23,495	3
Other	-	-	_	-	-	-	_	-
Debt Securities						<u>.</u>		
Corporate Bonds (investment grade)	-	-	-	-	-	-	-	-
Corporate Bonds (non-investment grade)	-	-	-	-	-	-	-	-
UK Government	_	_	_	_	_	_	_	_
Other	_	_	_	_	-	_		_
Private Equity:-								
All	- 1	177,423	177,423	24	- 1	166,990	166,990	25
Real Estate:442		,0	,			,		
UK Property	- 1	58,434	58,434	8	_	56,017	56,017	8
Overseas Property	_	-	-	-	-	-	-	-
Investment funds and uni	it trusts:							
Equities	3,052	253,231	256,283	34	2,927	222,223	225,150	33
Bonds	-	86,690	86,690	12	_,,,_,	78,353	78,353	11
Hedge Funds	-	-	-	-	_	-	-	_
Commodities	-	296	296	_	_	265	265	_
Infrastructure	-	-		-	_	4,363	4,363	1
Other	-	-	-	-	-	1,508	1,508	-
Derivative:						1,000	.,	
Inflation	-	-	-	-	-	- 1	-	_
Interest rate	-	-	-	-	-	-	-	_
Foreign exchange	-	-	-	-	-	(1)	(1)	_
Other	-	-	-	-	-	-	-	-
Cash and cash equivalen	ts							
All	1,158	12,619	13,777	2	9,397	3,474	12,871	2
Totals	154,305	588,856	743,161	100	144,996	534,410	679,406	100

Basis for Estimating Assets and Liabilities

Liabilities have been assessed on an actuarial basis using the projected unit credit method, an estimate of the pensions that will be payable in future years dependent on assumptions about mortality rates, salary levels, etc. Both the Local Government Pension Scheme and Discretionary Benefits liabilities have been assessed by Hymans Robertson an independent firm of actuaries, estimates for the Strathclyde Pension Fund being based on the latest full valuation of the scheme as at 31 March 2023.

The principal assumptions used by the actuary have been:-

	Local Government Pension Scheme		
	2023/24	2022/23	
Investment returns	9.9%	(1.6%)	
Mortality assumptions:			
Longevity at 65 for current pensioners:			
Men	19.9 years	19.3 years	
Women	22.9 years	22.2 years	
Longevity at 65 for future pensioners:			
Men	20.9 years	20.5 years	
 Women 	24.8 years	24.2 years	
Rate of increase in salaries	3.50%	3.65%	
Rate of increase in pensions	2.80%	2.95%	
Rate for discounting scheme liabilities	4.80%	4.75%	

The estimation of the defined benefit obligations is sensitive to the actuarial assumptions set out in the table above. The sensitivity analysis below has been determined based on reasonably possible changes of the assumptions occurring at the end of the reporting period and assumes for each change that the assumption analysed changes while all the other assumptions remain constant. The assumptions in longevity, for example, assume that life expectancy increases or decreases for men and women. In practice, this is unlikely to occur, and changes in some of the assumptions may be interrelated. The estimations in the sensitivity analysis have followed the accounting policies for the scheme, i.e. on an actuarial basis using the projected unit credit method. The methods and types of assumptions used in preparing the sensitivity analysis below did not change from those used in the previous period.

Change in assumptions at 31 March 2024:	Approximate % increase to Employer Liability	Approximate monetary amount £000
0.1% decrease in Real Discount Rate	2%	9,811
1 year increase in the member life expectancy	4%	22,581
0.1% increase in the Salary Increase Rate	-	1,370
0.1% increase in the Pension Increase Rate	2%	8,600

Asset and Liability Matching (ALM) Strategy

The main fund (Fund 1) of Strathclyde Pension Fund does not have an asset and liability matching strategy (ALM) as this is used mainly by mature funds. The Fund does match, to the extent possible, the types of assets invested to the liabilities in the defined benefit obligation. As is required by the pensions and investment regulations, the suitability of various types of investment has been considered, as has the need to diversify investments to reduce the risk of being invested into too narrow a range. The Fund invests in equities, bonds, properties and in cash.

Impact on the Council's Cash Flow

The objectives of the Fund are to keep employers' contributions at as constant a rate as possible. The Fund has agreed a strategy to achieve a funding rate of 100% in the longer term. The Scheme is a multi-employer defined benefit plan and employers' contributions have been determined so that employee and employer rates are standard across all participating Local Authorities. Employer's contributions have been set at 6.5% following completion of the triennial valuation as at 31 March



2023. This rate will remain for 2024/25 and 2025/26 before increasing to 17.5%. These rates are a reduction on the 2023/24 rate of 19.3%.

The Fund takes account of national changes to the Local Government Pension Scheme in Scotland such as the move from 1 April 2015 to a new career average revalued earning scheme (CARE) for future accruals.

The total contribution expected to be made by Council to Strathclyde Pension Fund in the year to 31 March 2025 is £5.174 million.

The weighted average duration of the defined benefit obligation for scheme members is 17.0 years (19.0 years 2022/23).

41. <u>CONTINGENT LIABILITIES</u>

There are contingent liabilities arising from insurance claims and a small number of legal cases currently in dispute. Also holiday pay issues are currently subject to Employment Law litigation on a national level and will not be resolved for a number of months. No liability has currently been accepted and no liability may arise. In addition, the potential impact of the pension rights awarded in cases with same-sex married couples and civil partnerships, known as the Goodwin case, has been identified. The Pension Fund Actuary estimates the impact is c0.1% of obligations for each admitted body. These potential costs have not been included in these accounts. Further contingent liabilities exist in relation to the Council's share of any potential future claims against the former Strathclyde Regional Council.

In terms of East Renfrewshire Culture and Leisure Trust's admission to the Strathclyde Pension Scheme, the Council has guaranteed to accept liability for any unfunded pension costs should they cease to exist, withdraw from the scheme or become unable to meet any unfunded liability. In addition, funding will be provided to the Trust should their trading activities need support beyond the agreed management fee. The Council has not quantified the possible liability.

42. NATURE AND EXTENT OF RISKS ARISING FROM FINANCIAL INSTRUMENTS

The Council's activities expose it to a variety of financial risks:

- credit risk the possibility that other parties might fail to pay amounts due to the Council
- liquidity risk the possibility that the Council might not have funds available to meet its commitments to make payments
- market risk the possibility that financial loss might arise for the Council as a result of changes in such measures as interest rates and stock market movements.

Overall Procedures for Managing Risk

The Council's overall risk management procedures focus on the unpredictability of financial markets, and are structured to implement suitable controls to minimise these risks. The procedures for risk management are set out through a legal framework in the Local Government (Scotland) Act 2003 and associated regulations. These require the Council to comply with the CIPFA Prudential Code, the CIPFA Code of Practice on Treasury Management in the Public Services and Investment Regulations issued through the Act. Overall, these procedures require the Council to manage risk in the following ways:

- by formally adopting the requirements of the CIPFA Treasury Management Code of Practice;
- by the adoption of a Treasury Policy Statement and treasury management clauses within its Financial Regulations/Standing Orders/Scheme of Delegation;



- by approving annually in advance prudential and treasury indicators for the following three years limiting:
 - the Council's overall borrowing;
 - o its maximum and minimum exposures to fixed and variable rates;
 - o its maximum and minimum exposures to the maturity structure of its debt;
 - o its maximum annual exposures to investments maturing beyond a year.
- by approving an investment strategy for the forthcoming year setting out its criteria for both investing and selecting investment counterparties in compliance with the Government Regulations.

These are required to be reported and approved at or before the Council's annual Council Tax setting budget. These items are reported with the annual treasury management strategy which outlines the detailed approach to managing risk in relation to the Council's financial instrument exposure. Actual performance is also reported after each year, as is a mid-year update.

The annual treasury management strategy for 2023/24 including the prudential indicators was approved by Council on 1 March 2023 and is available on the Council website. The key issues within the strategy were:

- The Authorised Limit for 2023/24 was set at £345.308m This is the maximum limit of external borrowings or other long term liabilities.
- The Operational Boundary was expected to be £309.855m. This is the expected level of debt and other long term liabilities during the year.
- The maximum amounts of fixed and variable interest rate exposure were set at 100% and 15% based on the Council's net debt.
- The maximum and minimum exposures to the maturity structure of debt are shown below.

These policies are implemented by a central treasury team. The Council maintains written principles for overall risk management, as well as written policies (Treasury Management Practices - TMPs) covering specific areas, such as interest rate risk, credit risk, and the investment of surplus cash. These TMPs are a requirement of the Code of Practice and are reviewed regularly.

Credit Risk

Credit risk arises from the deposits with banks and financial institutions.

This risk is minimised through the annual Treasury Management Strategy, which requires that deposits are not made with financial institutions unless they meet identified minimum credit criteria, in accordance with Fitch, Moody's and Standard and Poors Credit Ratings Services. The Annual Treasury Management Strategy also imposes a maximum sum to be invested and the time limits in respect of each financial institution.

The credit criteria in respect of financial assets held by the Council are detailed below:

The Council uses the creditworthiness service provided by Link Asset Services. This service uses a sophisticated modelling approach with credit ratings from all three rating agencies – Fitch, Moody's and Standard and Poor's, forming the core element. However, it does not rely solely on the current credit ratings of counterparties but also uses the following as overlays:

- Credit watches and credit outlooks from credit rating agencies
- CDS spreads to give early warning of likely changes in credit ratings
- · Credit ratings, as follows:-



Financial Asset Category	Criteria		
		<u>Fitch</u>	Moody's
Deposits with Bank and	Short Term:	F1	P-1 / P-2
Money Market Funds	Long Term:	A-	A3

The Council's <u>Capital Investment Strategy for 2023/24</u> was approved by Council on 1 March 2023 https://www.eastrenfrewshire.gov.uk/media/8803/Council-Item-15-1-March-2023/pdf/Council Item 15 - 1 March 2023.pdf?m=638127716600170000

The Council's maximum exposure to credit risk in relation to its investments in banks, £10m, cannot be assessed generally as the risk of any institution failing to make interest payments or repay the principal sum will be specific to each individual institution. Recent experience has shown that it is rare for such entities to be unable to meet their commitments. A risk of irrecoverability applies to all of the Council's deposits, but there was no evidence at the 31 March 2024 that this was likely to crystallise.

Amounts Arising from Expected Credit Losses

At the end of the financial year expected credit losses were calculated on all amortised assets, on a 12 month basis, with the exception of investments in central government and other local authorities. This amount totalled £Nil (2022/23 £798) during the year, the Council did not write off any financial assets.

Credit Risk Exposure

The Council has the following exposure to risk at 31 March 2024.

£000s	Credit Risk rating	Gross Carrying Amount (£)	Exposure to Credit Risk (£)
12-month expected	AAA	22,410,000	-
credit losses	AA-	3,090,000	-
	A+	-	-
	Α	-	-
Simplified approach (trade receivables	Less than 3 months and past due date	164,000	-
excluding statutory	Three to five months	219,000	-
debtors - Council Tax	Six months to one	370,000	-
and Non-Domestic	year		
Rates)	More than one year	1,362,000	-

The Council does not generally allow credit for customers, such that as at 31 March 2024 £2.115m of the £2.636m (£2.412m of £3.063m as at 31 March 2023) sundry income debtor balances are past their due date for payment.

No credit limits were exceeded during the reporting period and the Council does not expect any losses from non-performance by any of its counterparties in relation to deposits.



Liquidity Risk

The Council manages its liquidity position through the risk management procedures above (the setting and approval of prudential indicators and the approval of the treasury and investment strategy reports), as well as through a comprehensive cash flow management system, as required by the CIPFA Treasury Management Code of Practice. This seeks to ensure that cash is available when needed.

The Council has ready access to borrowings from the money markets to cover any day to day cash flow need, and the PWLB and money markets for access to longer term funds. The Council is also required to provide a balanced budget through the Local Government Finance Act 1992, which ensures sufficient monies are raised to cover annual expenditure. There is therefore no significant risk that it will be unable to raise finance to meet its commitments under financial instruments.

The maturity analysis of financial liabilities is as follows:

Less than one year
Between one and two years
Between two and five years
More than five years

31 March 2024 £000	31 March 2023 £000
16	377
16	16
7,034	5,033
120,573	122,590
127,639	128,016

All trade and other payables are due to be paid in less than one year.

Market Risk

Interest Rate Risk

The Council is exposed to risk in terms of its exposure to interest rate movements on its borrowings and investments. Movements in interest rates have a complex impact on the Council. For instance, a rise in interest rates would have the following effects:

- borrowings at variable rates the interest expense charged to the Surplus or Deficit on the Provision of Services will rise
- borrowings at fixed rates the fair value of the borrowing will fall (no impact on revenue balances)
- investments at variable rates the interest income credited to the Surplus or Deficit on the Provision of Services will rise
- investments at fixed rates the fair value of the assets will fall (no impact on revenue balances).

Borrowings are not carried at fair value, on the Balance Sheet, so nominal gains and losses on fixed rate borrowings would not impact on the Surplus or Deficit on the Provision of Services or Other Comprehensive Income and Expenditure. However, changes in interest payable and receivable on variable rate borrowings and investments will be posted to the Surplus or Deficit on the Provision of Services and affect the General Fund Balance.

The Council has a number of strategies for managing interest rate risk. The Annual Treasury Management Strategy draws together Council's prudential and treasury indicators and its expected treasury operations, including an expectation of interest rate movements. From this Strategy a treasury indicator is set which provides maximum limits for fixed and variable interest rate exposure.



The treasury team will monitor market and forecast interest rates within the year to adjust exposures appropriately. For instance during periods of falling interest rates, and where economic circumstances make it favourable, fixed rate investments may be taken for longer periods to secure better long term returns, similarly the drawing of longer term fixed rates borrowing would be postponed.

If interest rates had been 1% higher with all other variables held constant, the financial effect would be:

	£000
Increase in interest payable on variable rate borrowings	130
Increase in interest receivable on variable rate investments	-
Increase in government grant receivable for financing costs	(193)
Impact on Surplus or Deficit on the Provision of Services	(62)
Share of overall impact debited to the HRA	(19)
Decrease in fair value of fixed rate investment assets	31
Decrease in fair value of fixed rate borrowings liabilities (no impact on the Surplus or Deficit on the Provision of Services or Other Comprehensive Income and Expenditure)	10,862

The impact of a 1% fall in interest rates would be as above but with the movements being reversed.

Price Risk

The Council does not invest in equity shares and consequently is not exposed to losses arising from movement in their price.

Foreign Exchange Risk

The Council has no financial assets or liabilities denominated in foreign currencies and thus has no exposure to loss arising from movements in exchange rates.



Housing Revenue Account Income & Expenditure Statement

The Housing Revenue Account's Income and Expenditure Statement shows the economic cost in the year of providing housing services in accordance with generally accepted accounting practices, rather than the amount to be funded from rent and government grants. Authorities charge rents to cover expenditure in accordance with the legislative framework; this may be different from the accounting cost. The increase or decrease in year, on the basis on which rents are raised is shown in the movement on the Housing Revenue Account Statement.

	HRA Notes	2023/24 £000	2022/23 £000
Income			
Dwelling Rents		(13,712)	(12,790)
Non-dwelling Rents		(190)	(189)
Other Income		(1,317)	(1,045)
Total Income		(15,219)	(14,024)
Expenditure			
Repairs and Maintenance		5,738	5,898
Supervision and Management		4,432	4,786
Depreciation and Impairment on Non-Current Assets		2,492	5,258
Difference between Fair Value and Historical Cost Depreciation		3,698	3,219
Movements in the Impairment of Debtors	4	(71)	(68)
Other expenditure		252 [´]	176 [°]
Total Expenditure		16,541	19,269
Net Cost of HRA Services as included in the Comprehensive Income and Expenditure Statement		1,322	5,245
HRA Services' Share of Corporate and Democratic Core		35	38
Net Cost for HRA Services		1,357	5,283
HRA share of the operating income and expenditure included in the Comprehensive Income and Expenditure Statement:			
(Gain) or Loss on Sale of HRA Non-Current Assets		4,800	66
Interest Payable and Similar Charges		1,842	1,447
Interest and Investment Income		(52)	(26)
 Pension Interest Cost and Expected Return on Pension Assets 		(266)	`79 [°]
 Rental Income – operating lease over Property, Plant and Equipment 		(189)	(201)
Capital Grants and Contributions Receivable		(1,212)	(3,350)
(Surplus) or Deficit for the Year on HRA Services		6,280	3,298

Movement on the Housing Revenue Account Statement

	HRA Notes	2023/24 £000	2022/23 £000
(Surplus) or Deficit for the Year on HRA Income and Expenditure Statement		6,280	3,298
Adjustments between Accounting Basis and Funding Basis Under Statute	1	(6,183)	(3,229)
Net (Increase) or Decrease Before Transfers to or from Reserves		97	69
(Increase) or Decrease in Year on the HRA		97	69
Balance on the HRA at the end of the Previous Year		(1,798)	(1,867)
Balance on the HRA at the end of the Current Year		(1,701)	(1,798)



Notes to the Housing Revenue Account

Housing Revenue Account Disclosures

1. Adjustments between Accounting Basis and Funding Basis under Statute

	2023/24 £000	2022/23 £000
Gain or loss on sale of HRA non-current assets	(4,800)	(66)
Capital expenditure funded by the HRA		3
Transfer (to)/from the Capital Adjustment Account:		
 Depreciation 	(2,492)	(5,258)
Difference between Fair Value and Historical cost depreciation	(3,698)	(3,219)
Capital Grants and Contributions	1,212	3,350
Repayment of Debt	3,290	2,967
HRA share of contributions to or from the Pensions Reserve	311	(1,005)
Transfer to/from the Statutory Compensated Absences Account	(6)	` (1)
•	(6,183)	(3,229)

2. Housing Stock

Council's housing stock at 31 March 2024 was 3,136 (3,125 at March 2023) in the following categories:

	2023/24	2022/23
	Number	Number
1 Apartment	174	172
2 Apartment	974	968
3 Apartment	1,302	1,301
4 Apartment	596	595
5 Apartment	86	85
6 Apartment	4	4
Total	3,136	3,125

3. Rent Arrears

At the year-end rent arrears amounted to £1,664,515 (2022/23: £1,485,795) of which the current rent arrears were £894,595 (2022/23: £850,284) representing 5.4% (2022/23: 6.0%) of gross rent due and former tenant arrears amounted to £769,921 (2022/23: £635,511). In addition, the figure contains £27,607 (2022/23: £25,085) in respect of outstanding Housing Benefit Overpayments.

4. Impairment of Debtors

In the financial year 2023/24, the impairment of debtors for the Housing Revenue Account was decreased by £71,312, resulting in a bad debt provision balance of £1,299,187 (2022/23: £1,227,875).

5. Void Rents

The loss of rental income recoverable from houses that were not let during the year totalled £210,784 (2022/23: £219,200).



National Non Domestic Rates Account

National Non Domestic Rates (NNDR) income is collected by Councils on behalf of the Scottish Government. The amount of NNDR income distributed to the Council by the Scottish Government is aligned to the amount collected by the Council. The table below details the actual levels of NNDR collected by East Renfrewshire Council, the agreed Provisional Contribution Amount to the national pool and the Distributable amount due to the Council from the national pool.

The Business Rates Incentivisation Scheme (BRIS) is intended to encourage all local authorities to maximise their existing business rates income and also to encourage new businesses to start up. Each local Council that exceeds its calculated local buoyancy target will be able to retain a 50% share of the additional rates income generated, where it can be demonstrated that there is a corresponding increase in rateable value. In accordance with the guidance, the table below describes this element of Non Domestic Rates increase as "income retained by the Council".

	2023/24 £000	2022/23 £000
Gross rates levied and the contributions in lieu	22,271	20,163
Less:		
Reliefs and other deductions	(6,455)	(6,079)
Payments of interest	-	-
 Write-offs of uncollectable debts and allowance for impairment 	(557)	(328)
Net Non-Domestic Rate Income collected	15,259	13,756
Collection adjustment to meet Provisional Contribution Amount	452	655
Contribution to Non Domestic Rate pool	15,711	14,411
Distribution from Non Domestic Rate pool	15,695	9,574
Adjustments for years prior to the pool	-	-
Non-Domestic Rate income retained by Council (BRIS)		
Income credited to the Comprehensive Income and Expenditure Statement (as per Note 14)	15,695	9,574

Net Rateable Value Calculation

The amount paid for NNDR is determined by the rateable value placed on the property by the Assessor multiplied by the rate per £, which is determined each year by the Scottish Government. The NNDR poundage rate set by the Scottish Government for 2023/24 was £0.498 (2022/23 £0.498)

	Number	Rateable Value as at 1 April 2023 £
Shops	579	14,450,275
Offices	388	3,974,550
Hotels, Boarding Houses etc.	11	598,900
Industrial and Freight Transport	153	1,502,070
Subject Miscellaneous	443	19,326,285
Subjects Other	293	3,349,190
Total	1,867	43,201,270

Council Tax Income Account

Local Councils raise taxes from residents through the Council Tax - which is a property tax linked to property values. Each dwelling in a local council area is placed into one of 8 valuation bands (A to H). The local council determines the annual tax for a band D property and all other properties are charged a proportion of this, with lower valued properties (Bands A to C) paying less, and higher valued property (E to H) paying more. The Council Tax Income Account shows the gross income raised from Council Taxes levied and deductions made under statute. The resultant net income is transferred to the Comprehensive Income and Expenditure Statement.

	2023/24 £000	2022/23 £000
Gross Council Tax levied and contributions in lieu	75,939	70,864
Adjustments for prior years Council Tax	(221)	(129)
Adjusted for:		
Council Tax Reduction Scheme	(4,414)	(4,199)
 Council Tax Benefits (Net of Government Grants) 	-	-
 Other discounts and reductions 	(7,660)	(7,232)
 Uncollectable debt and allowance for impairment 	(820)	(693)
Net Council Tax Income included in the Comprehensive Income and Expenditure Account (as per Note 14)	62,824	58,611

Calculation of the council tax

Dwellings are valued by the Assessor and placed within valuation bands ranging from the lowest "A" to the highest "H". The council tax base is the number of chargeable dwellings across all valuation bands (adjusted for dwellings where discounts apply), after providing for non-payment, expressed as an equivalent number of band D dwellings. The band D council tax charge is calculated using the council tax base, and this in turn fixes the charge for each of the other bands that are based on predetermined proportions relative to the band D charge. The band D charge for 2023/24 was £1,415.22 (2022/23: £1,335.11).

A discount of 25% on the council tax is made where there are fewer than two residents in a property and 50% for properties that are empty for less than 6 months. Discounts of 10% are applied to unoccupied properties. Certain persons are disregarded for Council Tax purposes, including people who are in detention, students and people who are severely mentally impaired. Reductions in council tax payable are also available for people with disabilities.

Charges for water and sewerage services are the responsibility of Scottish Water. East Renfrewshire Council collects total monies and makes a precept payment to Scottish Water on the basis of collection levels based on a pre-determined formula. The figures below exclude the water and sewerage charges.



Council Tax Income Account (cont'd)

Calculation of the Council Tax Base 2023/24*

	No. of Dwellings	No. of Exemptions	Disabled Relief	Discount 10%	Discounts 25%	Discounts 50%	Total Dwellings	Ratio to Band D	Band D Equivalents
BAND A	1,321	(138)	18	-	(189)	(2)	1,010	240/360	673
BAND B	5,268	(263)	(2)	-	(644)	(7)	4,352	280/360	3,385
BAND C	4,135	(147)	9	-	(439)	(8)	3,550	320/360	3,156
BAND D	6,990	(155)	44	-	(682)	(10)	6,187	1	6,187
BAND E	8,592	(139)	(14)	-	(578)	(12)	7,849	473/360	10,313
BAND F	6,801	(77)	(4)	-	(351)	(11)	6,358	585/360	10,331
BAND G	7,091	(81)	(43)	-	(305)	(9)	6,653	705/360	13,028
BAND H	787	(1)	(8)	-	(20)	-	758	882/360	1,857
								TOTAL	48,930
						Provision f	or non-collec	ction (2%)	979
							Council	Tax Base	47,951

*Source: Renfrewshire Valuation Joint Board return as at 31 March 2024 (Please note, the sum of the individual items may not equal the totals shown due to rounding)

Dwellings fall within a valuation band between A to H which is determined by the Assessor. The Council Tax charge is calculated using the Council Tax Base i.e. Band D equivalents. This value is then increased or decreased depending on the band. Based on the Council Tax base available to East Renfrewshire Council, the band D charge for 2023/24 was £1,415.22

BAND A	£943.48	BAND E	£1,859.44
BAND B	£1,100.73	BAND F	£2,299.73
BAND C	£1,257.97	BAND G	£2,771.47
BAND D	£1,415.22	BAND H	£3,467.29

Common Good Fund

The earliest legislation which reflects the existence of the Common Good can be traced back to the Common Good Act 1491. The term common good is used to denote all property of the former Burghs not acquired under statutory powers or held under special trusts and was reserved for purposes which promoted the general good of the inhabitants or dignity of the Burgh. The Council administers these funds but they are not council assets and have not been included in the council's balance sheet. The in-year movement relates to the capital accounting entries and is not based on costs incurred or income received. A copy of the Council's Common Good register can be obtained from the Council Website: https://www.eastrenfrewshire.gov.uk/CAT

Movement in Reserves statement for the year ending 31 March 2024

	2023/24	2022/23
	Unusable	Unusable
	Reserve	Reserve
	£000	£000
Balance at 1 April	(2,083)	(2,449)
Deficit / (surplus) on the provision of services	181	578
Other comprehensive income and expenditure	(1,012)	(212)
Balance at 31 March	(2,914)	(2,083)

Comprehensive Income and Expenditure Statement for the year ending 31 March 2024

	Expenditure £000	2023/24 Income £000	Net £000	Expenditure £000	2022/23 Income £000	Net £000
Net costs of services	181	-	181	578	-	578
(Surplus) or deficit			181			578
(Surplus) / deficit on revaluation of fixed assets			(1,012)			(212)
Total Comprehensive (Income) and Expenditure			(831)			366
Balance Sheet				2023/24 £000	2022 £0	
Property, Plant and Equip	ment			2,914	2,0	83
Net Assets				2,914	2,0	83
Unusable Reserve: Revaluation Reserve Capital Adjustment Accou	ınt			(1,819) (1,095)	(8 (1,2	38) 45)
Net Reserves				(2,914)	(2,0	83)



Common Good Fund (cont'd)

PROPERTY, PLANT & EQUIPMENT

Movement on Balances (Common Good)

Movement on Balances (Common Good)	Land and Buildings 2023/24 £000	Land and Buildings 2022/23 £000
Cost or Valuation at 1 April	2,083	2,536
Additions	265	319
Donations	-	-
Revaluation increases/(decreases) recognised in the Revaluation Reserve	946	(14)
Revaluation increases/(decreases) recognised in the Surplus/Deficit on the Provision of Services	(380)	(758)
Derecognition – disposals	-	-
Derecognition – other	-	-
Assets reclassified (to)/from Held for Sale	-	-
Other movements in cost or valuation	-	-
As at 31 March	2,914	2,083
Accumulated Depreciation and Impairment at 1 April	-	(87)
Depreciation charge	(113)	(168)
Depreciation written out on disposal	-	-
Depreciation written out on Revaluation Reserve	66	226
Depreciation written out on Surplus/Deficit on the provision of Services	47	29
Derecognition – other (transfers)	-	-
As at 31 March	-	-
Net Book Value at 31 March 2024 Net Book Value at 31 March 2023 Net Book Value at 31 March 2022	2,914 2,083	2,083 2,449



Group Comprehensive Income & Expenditure Statement

This statement shows the accounting cost in the year of providing services in accordance with International Financial Reporting Standards, rather than the amount to be funded from taxation. Councils raise taxation to cover expenditure in accordance with regulations; this may be different from the accounting cost. The taxation position is shown in the Movement in Reserves Statement.

Year ended 31 March 2023

Year ended 31 March 2024

Gross Expenditure £'000	Gross Income £'000	Net Expenditure £'000		Gross Expenditure £'000	Gross Income £'000	Net Expenditure £'000
176,632	(18,787)	157,845	Education	200,041	(18,177)	181,864
149,921	(82,011)	67,910	HSCP – Provision of Services	158,821	(91,036)	67,785
47,775	(11,311)	36,464	Environment	41,432	(11,586)	29,846
23,025	(14,299)	8,726	Business Operations & Partnerships	24,198	(13,806)	10,392
561	(273)	288	Chief Executive's Office	626	(284)	342
6,434	(109)	6,325	Other Expenditure & Income	11,309	(3,113)	8,196
3,662	(248)	3,414	Support Services – Chief Executive's Office	2,874	(216)	2,658
13,441	(283)	13,158	Support Services – Business Operations & P'ships	13,280	(226)	13,054
2,030	(555)	1,475	Support Services – Environment Share of operating results of subsidiaries:-	1,610	(131)	1,479
11,686	(4,169)	7,517	ERC Leisure Trust	11,459	(4,808)	6,651
578	-	578	Common Good	181	-	181
9	-	9	Trust Funds	1	-	1
435,754	(132,045)	303,709	Net Cost of General Fund Services	465,832	(143,383)	322,449
19,269	(14,024)	5,245	HRA	16,541	(15,219)	1,322
455,023	(146,069)	308,954	Cost of Services	482,373	(158,602)	323,771
		(490)	Other operating expenditure		, ,	(6,661)
		9,561	Financing and investment income and expenditure			1,654
		(288,825)	Taxation and non-specific grant income			(303,870)
		29,200	(Surplus) / Deficit on Provision of Services			14,894
		(6)	Share of operating results of associates			(1,665)
		7,353	Share of operating results of joint venture			2,091
		36,547	Group (Surplus) / Deficit (Note 1 Group)			15,320
		(77,575)	(Surplus) / Deficit on revaluation of Non- current assets			217
		(188,840)	Actuarial (gains)/losses on pension assets/liabilities			135,934
		(662)	Share of other comprehensive expenditure and income of associates and joint venture			1,269
		(267,077)	Other Comprehensive (Income) and Expenditure			137,420
		(230,530)	Total Comprehensive (Income) and Expenditure			152,740



Group Movement in Reserves Statement

This statement shows the movement from the start of the year to the end on the different reserves held by the Council along with the share of reserves of its subsidiary, associates and joint venture, analysed into 'usable reserves' (i.e. those that can be applied to fund expenditure or reduce local taxation) and 'unusable reserves'. The statement shows how the movements in year of the Council's reserves are broken down between gains and losses incurred in accordance with generally accepted accounting practices and the statutory adjustments required to return to the movements chargeable to council tax (or rents) for the year.

The Increase/Decrease line shows the statutory Group General Fund Balance and Housing Revenue Account Balance movements in the year following these adjustments.

	Unallocated General Fund Balance £000	Earmarked General Fund Balance £000	Housing Revenue Account £000	Capital Grants & Receipts Unapplied £000	Repairs & Renewals Fund £000	Insurance Fund £000	Capital Reserve £000	Total Usable Reserves £000	Unusable Reserves £000	Share of Reserves of Subsidiary Associates and Joint Venture Usable Reserves £000	Share of Reserves of Subsidiary Associates and Joint Venture Unusable Reserves	Total Authority Reserves £000
Balance at 31 March 2023 carried forward	(6,658)	(45,456)	(1,798)	-	(3,211)	(1,946)	(5,402)	(64,471)	(803,434)	(13,497)	(16,432)	(897,834)
Movement in reserves during 2023/24												
Total Comprehensive (Income) and Expenditure	8,332	-	6,280	-	-	-	-	14,612	137,163	708	257	152,740
Adjustments between accounting basis & funding basis under regulations	(12,977)	-	(6,183)	-	-	-	147	(19,013)	19,013	837	(837)	-
(Increase)/Decrease in 2023/24	(4,645)	-	97	-	-	-	147	(4,401)	156,176	1,545	(580)	152,740
Net transfer to or from Reserves	3,967	10,992	-	-	(1,239)	(98)	(13,622)	-	-	-	-	-
Balance at 31 March 2024 carried forward	(7,336)	(34,464)	(1,701)	-	(4,450)	(2,044)	(18,877)	(68,872)	(647,258)	(11,952)	(17,012)	(745,094)
	Unallocated General Fund Balance £000	Earmarked General Fund Balance £000	Housing Revenue Account £000	Capital Grants & Receipts Unapplied £000	Repairs & Renewals Fund £000	Insurance Fund £000	Capital Reserve £000	Total Usable Reserves £000	Unusable Reserves £000	Share of Reserves of Subsidiary Associates and Joint Venture Usable Reserves £000	Share of Reserves of Subsidiary Associates and Joint Venture Unusable Reserves £000	Total Authority Reserves £000
Balance at 31 March 2022 carried forward	Unallocated General Fund Balance £000	Earmarked General Fund Balance £000	Housing Revenue Account £000	Capital Grants & Seceipts Unapplied £000	S Repairs & Renewals Fund £000	(1,903)	Capital Reserve £000	Total Usable Reserves \$29.666.	Unusable Reserves £000 £000 (573,298)	Share of Reserves of 6 Subsidiary Associates 6 and Joint Venture 6 Usable Reserves 2000	Share of Reserves of Subsidiary Associates and Joint Venture Unusable Reserves £000	Total Authority Reserves £000
								•				
carried forward Movement in reserves								•				
Movement in reserves during 2022/23 Total Comprehensive	(11,772)		(1,867)					(58,905)	(573,298)	(19,293)	(15,808)	(667,304)
Carried forward Movement in reserves during 2022/23 Total Comprehensive (Income) and Expenditure Adjustments between accounting basis & funding	23,910		3,298	-			(2,671)	(58,905)	(573,298)	(19,293) 9,339	(4,167)	(667,304)
Carried forward Movement in reserves during 2022/23 Total Comprehensive (Income) and Expenditure Adjustments between accounting basis & funding basis under regulations (Increase)/Decrease in	23,910 (29,730)		(1,867) 3,298 (3,229)	- 2,628			(2,671) - (2,443)	(58,905) 27,208 (32,774)	(573,298) (262,910) 32,774	9,339 (3,543)	(4,167) 3,543	(667,304) (230,530)



Group Balance Sheet

The Balance Sheet shows the value as at the Balance Sheet date of the assets and liabilities recognised by the Council and its Group entities. The net assets of the Council (assets less liabilities) are matched by the reserves held by the Group. Reserves are reported in two categories. The first category of reserves is usable reserves, i.e. those reserves that the Group may use to provide services, subject to the need to maintain a prudent level of reserves and any statutory limitations on their use (for example the Capital Reserve that may only be used to fund capital expenditure or repay debt). The second category of reserves is those that the Group is not able to use to provide services. This category of reserves includes reserves that hold unrealised gains and losses (for example the Revaluation Reserve), where amounts would only become available to provide services if the assets are sold; and reserves that hold timing differences shown in the Movement in Reserves Statement line 'Adjustments between accounting basis and funding basis under regulations'.

31 March 2023 £000		31 March 2024 £000
936,780	Property, Plant & Equipment	932,317
285	Heritage Assets	318
140	Intangible Assets	148
	Long-term Investments and/or Investments in	
23,362	Associates and Joint Venture	22,723
247 1,256	Investments Asset in Associates and Joint Ventures	243
1,230	Defined Benefit Asset	200
1,093,966	Long Term Assets	955,949
-	Assets Held for Sale	60
481	Short Term Intangible Assets	-
604	Inventories	695
25,385	Short Term Debtors	24,412
4,999	Short Term Investments	-
65,750	Cash and Cash Equivalents	39,000
97,219	Current Assets	64,167
(377)	Short Term Borrowing	(16)
(5,368)	Finance Leases including PFI/PPP	(5,567)
(65,452)	Short Term Creditors	(49,948)
(640)	Provisions	(592)
(71,837)	Current Liabilities	(56,123)
(166)	Provisions – long term	(1,295)
(127,639)	Long Term Borrowing	(127,623)
(5)	Long Term Creditors	(5)
(68,132)	PFI/PPP Finance Lease	(62,565)
(17,398)	Defined Benefit Liability	(16,886)
(8,174)	Capital Grant Receipts in Advance	(10,525)
(221,514)	Long Term Liabilities	(218,899)
897,834	Net Assets	745,094
(77,968)	Usable Reserves	(80,824)
(819,866)	Unusable Reserves	(664,270)
(897,834)	Total Reserves	(745,094)

W. M.Co

Margaret McCrossan CPFA Head of Accountancy (Chief Financial Officer) The unaudited financial statements were issued on 12 June 2024



Group Cash Flow Statement

The Group Cash Flow Statement shows the changes in cash and cash equivalents of the Council and its Group entities during the reporting period. The statement shows how the Group generates and uses cash and cash equivalents by classifying cash flows as operating, investing and financing activities. The amount of net cash flows arising from operating activities is a key indicator of the extent to which the operations of the Group are funded by way of taxation and grant income or from the recipients of services provided by the Group. Investing activities represent the extent to which cash outflows have been made for resources which are intended to contribute to the Group's future service delivery. Cash flows arising from financing activities are useful in predicting claims on future cash flows by providers of capital (i.e. borrowing) to the Group.

2022/23 £000		2023/24 £000
36,547	Net Group (surplus) or deficit on the provision of services	15,320
(43,359)	Group adjustments to net surplus or deficit on the provision of services for non-cash movements	(19,367)
-	Adjustments for items included in the net surplus or deficit on the provision of services that are investing and financing activities	-
(6,812)	Net cash flows from Operating Activities	(4,047)
20,205	Investing Activities	30,055
(12,964)	Financing Activities	742
429	Net (increase) or decrease in cash and cash equivalents	26,750
(66,179)	Cash and cash equivalents at the beginning of the reporting period	(65,750)
(65,750)	Cash and cash equivalents at the end of the reporting period (Including Bank overdraft)	(39,000)



Notes to the Group Accounts

1. RECONCILIATION OF EAST RENFREWSHIRE COUNCIL'S SURPLUS OR DEFICIT FOR THE YEAR TO THE GROUP SURPLUS OR DEFICIT

PURPOSE

This statement shows how the (surplus)/deficit on the Council's single entity Income and Expenditure Account for the year reconciles to the (surplus)/deficit for the year on the Group Accounts.

	2023/24 £000	2022/23 £000
(Surplus)/Deficit on East Renfrewshire Council's provision of services	14,612	27,208
(Surplus)/Deficit in year arising from subsidiaries included in Group Accounts:		
Net expenditure/(income) on Trust Funds in year	(16)	1
Common Good	181	578
East Renfrewshire Culture and Leisure Trust	117	1,413
(Surplus)/Deficit in year arising from associates included in the Group Accounts:		
Strathclyde Partnership for Transport Strathclyde Concession and Transport	(1,639)	(17)
 Strathclyde Concessionary Travel Scheme Joint Committee Renfrewshire Valuation Board 	(4) (22)	(19) 30
(Surplus)/Deficit in year arising from a joint venture included in the Group Account:		
East Renfrewshire Integration Joint Board	2,091	7,353
GROUP ACCOUNT (SURPLUS)/DEFICIT FOR THE YEAR ON PROVISION OF SERVICES	15,320	36,547



2. COMBINING ENTITIES

The following entities have been consolidated into the Group Statements as subsidiaries of the council.

Subsidiaries:-

Common Good and Charitable Trusts

Barrhead Common Good and the Council's Charitable Trust Funds are administered by East Renfrewshire Council and are treated as subsidiaries within Council's Group Accounts, with assets, liabilities, reserves, income and expenses being consolidated line-by-line.

East Renfrewshire Culture and Leisure Trust

East Renfrewshire Culture and Leisure Trust was incorporated on 2 July 2015 as a company limited by guarantee. The company is also a registered charity, with East Renfrewshire Council being the sole member. The Council provides funding to the Trust based on an agreed service plan; however, the limit of the council's liability if the company was wound up is £1. Under accounting standards, the council has a controlling interest in this company. It is therefore included in the Group Financial Statements as a subsidiary.

The company will promote, advance and further charitable purposes and activities through the provision of services which enhance and contribute to the health, fitness, personal development and wellbeing of the residents of East Renfrewshire (and beyond) including, but not limited to, educational, sporting, culture and heritage based and community activities.

After accounting for FRS 102 Retirement Benefits, the net assets of the company were £2.773m at 31 March 2024. The gain/ (loss) on ordinary activities before and after taxation for the year to 31 March 2024 (£0.117m) (2022/23 (£1.413m)).

The accounts are subject to independent audit and are available from Chief Executive, East Renfrewshire Culture and Leisure Trust, 1 Burnfield Ave, Giffnock, East Renfrewshire, G46 7TL.

The Council also exercises a significant influence over a number of entities, details of which are listed below. All of these bodies share the same financial year as the Council and have all been incorporated into the Group Accounts as either associates or joint ventures.

Associates:-

Strathclyde Partnership for Transport

This is the statutory body responsible for formulating the public transport policy for the 12 local authorities in the West of Scotland. The Council contributed £1.53m or 4.3% to the Council's running costs during 2023/24 and accounted for £21.563m (2022/23 £20.115m) of the net balance sheet assets within the Group Balance Sheet. The accounts of the Council are subject to independent audit and are available from The Treasurer to Strathclyde Partnership for Transport, 131 St Vincent Street, Glasgow G2 5JF.



Strathclyde Concessionary Travel Scheme Joint Committee

This Committee comprises the 12 Councils within the West of Scotland and oversees the operation of the concessionary fares scheme for public transport within its area. The costs of the Scheme are met by a combination of funding from the 12 constituent Councils and by direct grant funding from the Scottish Government. The Strathclyde Passenger Transport Executive administers the Scheme on behalf of the Board.

During 2023/24 the Council contributed £0.184m or 4.45% to the annual running costs and accounted for £0.228m (2022/23 £0.224m) of the net Balance Sheet assets within the Group Balance Sheet. The accounts of the Board are subject to independent audit and are available from the Treasurer to Strathclyde Concessionary Travel Scheme, Strathclyde Partnership for Transport, 131 St Vincent Street, Glasgow G2 5JF.

The Renfrewshire Valuation Joint Board

This Board is an independent public body formed in 1996 at local government reorganisation by an Act of Parliament. The Council has no shares in, nor ownership of the Board. The Board's running costs are met by the three councils of East Renfrewshire, Inverclyde and Renfrewshire. Surpluses or deficits on the Board's operation are shared between the three member councils. The accounts of the Board are subject to audit and are available from the Treasurer of the Renfrewshire Valuation Joint Board, Renfrewshire Council, Council Headquarters, Paisley PA1 1JB.

The Board maintains the electoral, council tax and non-domestic rates registers for the three councils of East Renfrewshire, Inverclyde and Renfrewshire. East Renfrewshire Council contributed £0.580m or 20.46% to the organisation's revenue costs and its share of the year-end net asset of £0.2m (2022/23 £1.256m net liability) is included in the Group Balance Sheet.

JointVenture:-

East Renfrewshire Integration Joint Board

The East Renfrewshire Integration Joint Board was formed under the terms of the Public Bodies (Joint Working) (Scotland) Act 2014 and is a Joint Venture between East Renfrewshire Council and the Greater Glasgow & Clyde Health Board.

Integration Joint Boards are specified as Section 106 bodies under the Local Government (Scotland) Act 1973 and as such are required to prepare their financial statements in compliance with the Code of Practice on Local Authority Accounting in the United Kingdom 2022/23 supported by International Financial Reporting Standards (IFRS).

The East Renfrewshire Integration Joint Board receives contributions from its funding partners, namely East Renfrewshire Council and the Greater Glasgow and Clyde Health Board to fund its services. Expenditure is incurred in the form of charges for services provided to the Joint Board by its partners.

During 2023/24 the Council contributed £92.346m or 41.91% to the annual running costs and accounted for £0.932m (2022/23 £3.023m) of the net Balance Sheet assets within the Group Balance Sheet. The accounts of the Board are subject to independent audit and are available from the Chief Financial Officer to the East Renfrewshire Integration Joint Board, Eastwood Health and Care Centre, Drumby Crescent, Clarkston, G76 7HN.



3. FINANCIAL IMPACT OF CONSOLIDATION

The effect of inclusion of the Common Good along with the subsidiary, associate and joint venture entities and the trust fund balances on the Group Balance Sheet is to increase both Reserves and net assets by £28,964, representing the Council's net share of the net assets in these entities.

	2023/24 £000	2022/23 £000
Surplus/(Deficit) on East Renfrewshire Council's net assets	716,130	867,905
Surplus/(Deficit) in year net assets from subsidiaries included in Group Accounts:		
Trust Funds in year	354	338
Common Good	2,914	2,083
East Renfrewshire Culture and Leisure Trust	2,773	2,890
Surplus/(Deficit) in year net assets from associates included in the Group Accounts:		
 Strathclyde Partnership for Transport Strathclyde Concessionary Travel Scheme 	21,563	20,115
Joint Committee	228	224
Renfrewshire Valuation Board	200	1,256
Surplus/(Deficit) in year net assets from a joint		
venture included in the Group Account: East Renfrewshire Integration Joint Board	932	3,023
GROUP ACCOUNT SURPLUS/(DEFICIT) FOR	302	3,023
THE YEAR ON NET ASSETS	745,094	897,834

4. ACCOUNTING POLICIES

The financial statements in the Group Accounts of East Renfrewshire Council are prepared in accordance with the accounting policies set out for the single entity.

5. PENSIONS

Disclosure of information relating to the pensions of East Renfrewshire Council and its associates follows the reporting requirements of IAS19 Employee Benefits. Information relating to the pensions of subsidiaries follows the reporting requirements of FRS102 (The financial Reporting Standard applicable in the UK and Republic of Ireland) and includes separate assumptions for their actuarial valuation.

6. GOING CONCERN

The Council's share of East Renfrewshire Culture & Leisure Trust's (ERCLT) net reserves is a net asset, this asset is after accounting for a pension liability. The pension liability, due in future years, will be financed by annual pension contributions and returns on pension fund investments.

ERCLT has prepared their accounts on a going concern basis, as has the Council in preparing its Group Financial Statements as it is expected that funding, aligned with robust budget processes, will continue to provide sufficient resources.



7. TRUST FUNDS

The Council acts as Trustees for 16 Trusts, 6 of which have charitable status. These are varied in nature and relate principally to legacies left by individual inhabitants over a period of years. The funds do not represent assets of the Council and are not included in the Council's single entity Balance Sheet.

		Balance 31.03.23	Expenditure	Income	Balance 31.03.24
		£	£	£	£
Charity Number					
SCO05976	Duff Memorial Fund	274	-	247	521
SCO16641	Newton Mearns Benevolent Fund	2,127	-	182	2,309
SCO19475	Janet Hamilton Fund	12,418	764	2,605	14,259
SCO19474	John Pattison Memorial	220	=	497	717
SCO19473	Hugh & Janet Martin Fund	1,298	180	849	1,967
SCO37293	Netherlee School 1937	4,375	-	975	5,350
CHARITABLE R	CHARITABLE REVENUE BALANCES		944	5,355	25,123
-					_
	Thornliebank War Memorial Fund	723	-	42	765
	Anderson Bequest	28	=	52	80
	Cathcart Cemetery Fund	6,549	=	490	7,039
	Crum Memorial	102	-	58	160
	McNiven Prize	988	-	100	1,088
	Rev Denis Reen	2,334	-	218	2,552
	James Cowan Bequest	422	-	97	519
	Cowan Park Cropping Fund	37	-	22	59
	Annie Tyson Trust Fund	51,884	-	10,524	62,408
	Rita Donnelly Memorial Prize	20	-	-	20
OTHER TRUST	FUND REVENUE BALANCES	63,087	-	11,603	74,690

			Capital Value of Fund	
			31.03.24 £	31.03.23 £
The Principal Funds	Duff Memorial Fund	For the upkeep of Duff Memorial Hall	4,646	4,646
	Janet Hamilton Fund	Assisting the sick requiring nursing or hospital treatment	40,131	40,131
	John Pattison Memorial	Assisting the deserving poor in Barrhead	9,657	9,657
	Hugh & Janet Martin Fund	For charitable and educational purposes	15,574	15,574
	Netherlee School 1937	To advance the education of the pupils of Netherlee Primary	15,000	15,000
	Other – Charitable		1,500	1,500
	CHARITABLE TOTAL RESE	RVES	86,508	86,508
	Annie Tyson Trust Fund	Assisting with special needs training	157,306	157,306
	Other Trust Funds	-	10,256	10,256
	OTHER TRUST FUND TOTAL	L RESERVES	167,562	167,562



		2023/24 £	2022/23 £
Balance Sheet	Fund balances	111,631	107,220
Charitable	Creditors	-	-
	TOTAL LIABILITIES	111,631	107,220
	Investments	-	=
	Debtors	-	-
	Due by Loans Fund	111,631	107,220
	TOTAL ASSETS	111,631	107,220
Balance Sheet – Other Trust Funds	Fund balances Creditors	2023/24 £ 242,252	2022/23 £ 230,649
	TOTAL LIABILITIES	242,252	230,649
	Investments Debtors Due by Loans Fund TOTAL ASSETS	- 242,252 242,252	230,649 230,649

8. NON MATERIAL INTEREST IN JOINT COMMITTEES

The Council has an interest in a number of Joint Committees that have not been consolidated within the group accounts. In aggregate they are considered to be immaterial to the understanding of the accounts.

- Scotland Excel took up the activities of the Authorities Buying Consortium and similar bodies across the Scottish local authority sector on 1 April 2008. It is a not-for-profit organisation funded mainly by the 32 participating Scottish local authorities. During the year, the Council made a contribution of £81,378 (2022/23, £78,587) representing 2% (2022/23, 2%) of the organisation's estimated running costs for the year to 31 March 2024.
- The Glasgow and the Clyde Valley Strategic Development Planning Authority Joint Committee covers the eight councils within its area. Under the Town and Country Planning (Scotland) Act 1997, each member Council not only has responsibilities for local planning matters in its area but also the strategic issues that cover the wider area of the Glasgow & Clyde Valley. Accordingly, the committee prepares, monitors and reviews the Strategic Development Plan on behalf of member councils and liaises with Central Government, Scottish Enterprise and other bodies. During the year, the Council contributed £53,000 (£2022/23 £68,375) representing 12.5% (2022/23, 12.5%) of the Committee's estimated running costs for the year to 31 March 2024.
- Continuing Education Gateway is a consortium of 11 local authorities in the West of Scotland. It was formed in April 2000 to further the provision of careers and education guidance services. During the year, the Council made a contribution of £16,400 (2022/23, £16,400) representing 4.20% (2022/23 4.20%) of the consortium's estimated running costs for the year to 31 March 2024.



- The **West of Scotland Archaeology Service** was set up in 1997 as a Committee of 11 authorities in the region. It is currently funded by 12 local authorities and by Historic Scotland for specific projects. Its primary purpose is to provide planning related archaeological advice to its members, permitting them to discharge their duties in respect of Scottish Government planning guidance for the treatment of archaeological remains in the planning process. During the year, the Council made a contribution of £7,619 (2022/23, £7,619) representing 4.05% (2022/23 4.47%) of the Committee's estimated running costs for the year to 31 March 2024.
- The Glasgow City Region Cabinet is a Joint Committee established on 20 January 2015. The purpose of the Committee is to determine the strategic Development priorities for the Clyde Valley Region and to monitor and ensure the delivery of the City Deal Programme as agreed between member authorities and the UK and Scottish Governments. The City Deal Programme aims to deliver a £1.1bn investment programme, including delivery of labour market and innovation programmes. During the year the Council made a contribution of £70,336 (2022/23, £70,336) representing 5.22% (2022/23 5.22%) of the organisation's running costs for the year to March 2024.
- The **SEEMIS Group LLP** was incorporated on 11 May 2009 and commenced trading on 1 July 2010. It is funded by the 32 authorities and the principal activity of the LLP is the provision of information technology solutions to education services. During the year, the Council made a contribution of £137,431 (2022/23, £137,431) representing 2.51% (2022/23 2.51%) of the organisation's running costs for the year to 31 March 2024.



Glossary of Terms

Much of the terminology used in this Report is intended to be self-explanatory. However, the following additional definitions and interpretations of terms used may be helpful.

1. Gross Expenditure

This includes all expenditure attributable to the service / activity including employee costs, expenditure relating to premises and transport, supplies & services, third party payments and capital charges.

2. Gross Income

This includes the charges to individuals and organisations for the direct use of the Council's services.

3. Corporate and Democratic Core

Corporate and Democratic Core costs include the costs of policy making and all other member based activities together with costs which relate to the general running of the Council. The Service Reporting Code of Practice for Local Authorities stipulates that such costs are to be excluded from the Total Cost relating to the Housing Revenue Account service activity.

4. Capital Charges

A charge to service revenue accounts to reflect the cost of fixed assets used in the provision of services.

5. Financing Costs

This includes the annual costs of financing the sums borrowed by the Council covering its capital repayment of loans, interest charges and debt management expenses.

6. Specific Government Grant

This includes grants received from Central Government in respect of a specific purpose or service e.g. Gaelic Grant.

7. Capital Expenditure

This is expenditure incurred in creating, acquiring or improving assets where the expenditure is normally financed by borrowing with repayment over a period of years, or by utilising the income from the sale of existing assets.

8. Non-Current Assets

These are created by capital expenditure incurred by the Council. This includes buildings and property, vehicles, plant and machinery, roads, computer equipment etc.

9. Revaluation Reserve

The Revaluation Reserve represents the accumulated gains on the revaluation of fixed assets not yet realised through sales. This account cannot be used to support spending.

10. Capital Adjustment Account

The capital adjustment account represents the accumulation of capital resources set aside to meet past expenditure. This account cannot be used to support spending.

11. Financial Instruments Adjustment Account

This account is a balancing account to allow for differences in statutory requirements and proper accounting practices for borrowing and lending. This account cannot be used to support spending.

12. Capital Grant Receipts in Advance

This contains any capital grants or contributions which have been received where the related capital expenditure has not yet been incurred and will be released to meet the costs of that capital expenditure as appropriate.



Glossary of Terms (cont'd)

13. Pension Reserve

The Local Government Pension Fund (Scotland) Regulations 2003 came into force on 20 December 2003 and require Local Authorities to set up a pension reserve fund for pension scheme surpluses and deficits. This fund is separate from a Council's General Fund and means that any pension scheme surplus / deficit will not impact on local taxation.

14. Generally Accepted Accounting Practice in the UK (UK GAAP)

The overall body of regulation establishing how Company accounts must be prepared in the United Kingdom. The basis on which Local Authority accounts were previously prepared.

15. International Financial Reporting Standards (IFRS)

The basis on which Local Authority accounts are currently prepared.

16. Subsidiary

An entity over which the Council has overall control through the power to govern its financial and operating policies so as to obtain benefits from the entity's activities.

17. Associate

An entity other than a subsidiary or joint venture in which the reporting Council has a participating interest and over whose operating and financial policies the reporting Council is able to exercise significant influence.

18. Joint Venture

A contractual or binding arrangement whereby two or more parties are committed to undertake an activity that is subject to joint control.

19. Entity


A body corporate, partnership, trust, unincorporated association, or statutory body that is delivering a service, or carrying on a trade or business, with or without a view to profit. It should have a separate legal personality and is legally required to prepare its own single-entity accounts.

20. Common Good

Denotes all assets of the former Burghs not acquired under statutory powers or held under special trusts and reserved for purposes which promoted the general good of the inhabitants or dignity of the Burgh.







EAST RENFREWSHIRE COUNCIL

AUDIT AND SCRUTINY COMMITTEE

20 June 2024

Report by Director of Business Operations and Partnerships

CODE OF CORPORATE GOVERNANCE

PURPOSE OF REPORT

1. To update the Audit and Scrutiny Committee on progress against improvement actions in the 2023/24 Code of Corporate Governance and to approve a new Code for 2024/25.

RECOMMENDATIONS

- 2. The Audit and Scrutiny Committee is asked to:-
 - (a) Note progress on the 2023/24 Code of Corporate Governance improvement actions, and:
 - (b) Approve the Code of Corporate Governance updates and actions for 2024/25 (Annex 1).

BACKGROUND

- 3. East Renfrewshire Council is responsible for ensuring that business is: conducted in accordance with the law and proper standards; and that public money is safeguarded, properly accounted for, and used economically, efficiently and effectively.
- 4. In discharging this responsibility, elected members and senior officers are responsible for putting in place proper arrangements for the governance of the Council's affairs and the stewardship of resources. Since December 2002, the Council has adopted and updated annually a Code of Corporate Governance which is consistent with the principles and requirements of the CIPFA/SOLACE Framework: *Delivering Good Governance in Local Government*.
- 5. The Code of Corporate Governance is a statement of the structures and processes that govern internal policy-making, community leadership, partnership working and the mechanisms to ensure proper control and accountability are in place.
- 6. The *Delivering Good Governance in Local Government* framework was revised in 2016. The Code comprises of seven governing principles and a set of supporting principles. The full set of principles is listed in the draft code in Annex 1, alongside some examples of high-level evidence. A matrix diagram providing a list of all evidence and links to the code to demonstrate good corporate governance is included at the end of Annex 1 for ease of reference.

- 7. Under the framework councils should complete the following requirements:
 - Publication of an annual progress summary on the previous year's Code, including any actions taken to improve compliance.
 - Publication of an annual Code of Corporate Governance update. This must include an update on any new evidence we can present. It must also include self-assessment scoring of the evidence we have regarding: compliance with national guidance on each governance requirement; and details of any action planned to improve compliance during 2024/25.
 - Inclusion of an Annual Governance Statement in the Council's Annual Report and Accounts.

PROGRESS ON 2023/24 ACTIONS

- 8. In April 2024 an update on the actions from the 2023/24 Code of Corporate Governance was produced. Available here.
- 9. Seven improvement activities listed in the 2023/24 code were completed. These are listed below. Note the letters and numbers e.g. A1.2 refer to which principle/sub-principle the action is presented under in the Code
 - **B3.1-** Complete review of Community Council scheme (Head of HR, December 2023). (Completed).
 - **C2.3** The Get to Zero Action Plan was published in February 2024, following public consultation on the document, which included an Environmental Report. (**Completed**).
 - **C2.3** Initial funding has been secured by Voluntary Action East Renfrewshire to scope a Climate Action Hub. This hub would support community interaction on the topic of climate change and climate adaptation. (**Completed**).
 - **C2.4** Enhance the role of Equality and Fairness Risk Assessments in the budget process. (Director of Business Operations and Partnerships, March 24) (**Completed**).
 - **D2.4** Phase 1 management insight dashboards (Head of Communities and Transformation, April 24). (Completed).
 - **E2.7** Re-establish leadership and manager networks to promote corporate working, develop leadership skills and assist with succession planning and health and wellbeing, (Head of HR, Apr 24). first network held on 29 May 2024. (**Completed**).
 - **E2.8** The Health and Well-being annual action plan was delayed as the Wellbeing Survey planned for October 2022 was postponed until April 2023 due to budget engagement. The action plan will be developed by September 2023. **(Completed).**
- 10. The remaining activities have been carried forward into the 2024/25 plan (activities are organised by their corresponding supporting principle within the Code):
 - A1.2 Following the consideration of Vision for the Future in June 2023, further scoping
 and development with community partners and local residents, with a view to a broader
 review of outcomes and the 'golden thread' of strategic planning planned for 2024/25.
 (Head of Communities and Transformation, by June 2024.) Delayed due to the general
 election carry forward to September 2024.
 - A1.3 Conduct a review of the Council's Schemes of Administration and Delegated Functions and standing orders. (Democratic Services Manager, December 2023). Delayed due to staff turnover and election preparations carry forward to March 2025.
 - A2.3 Continue with manual checks by Procurement of all Housing invoices or certificated payments over £50k until the new Servitor/Integra interface is in place (Chief Procurement Officer, March 2025).

- **C2.1** A draft Local Heat and Energy Efficiency Strategy (LHEES) was published in February 2024, with the final version of the strategy, and a Delivery Plan, to be published August 2024 (Director of Environment).
- D3.4 The National Care Service Bill is currently at Stage 2, having passed Stage 1 in February 2024. The Council will continue to monitor the progress of the Bill and will respond to detailed proposals accordingly.
- **E2.4** Review elected member training and development, including provision of Equality and Fairness Risk assessment training and ensuring coverage of mandatory cyber essentials training (Head of HR/Director of Business Operations and Partnerships, December 2023). Delayed due to staff turnover and election preparations carry forward to March 2025.
- **F4.1** The development of a new Information Asset Register was completed in April 2024. Work is now underway to update and import existing records, undertake staff training and co-ordinate arrangements for departments to populate the system with upto-date information over the coming months (Head of Communities and Transformation, March 2025).
- **F5.2** Accelerate development of an interface between Housing's Servitor system and the Council's Integra financial system (Director of Environment, March 2024) Carry forward due to pressure of work in Housing, September 2025

UPDATED CODE OF CORPORATE GOVERNANCE FOR 2024/25

- 11. The updated Code of Corporate Governance for 2024/25 is included at Annex 1 and sets out arrangements which demonstrate how we fulfil the seven governance principles outlined in the national guidance.
- 12. The CIPFA / SOLACE framework emphasises that councils should:
 - keep codes of corporate governance under review;
 - carry out a process of self-evaluation scoring; and
 - develop actions to address any gaps or areas for improvement in governance arrangements.

REVIEW OF CODE

13. The review of the 2023/24 Code of Corporate Governance to inform the new code involved engagement with key representatives across relevant services of the Council and HSCP. Senior colleagues provided critical input, assessing our compliance and suggested improvement actions and new evidence. The review of the 2023/24 code identified a small number of areas that were partially compliant. Given the reviews of the Council's Schemes of Administration and Delegated Functions were delayed last year, because of staff turnover and election preparations, the sub principles A1.3¹ and B1.3² were scored as 2, partially compliant, until the improvement action is completed.

14. As part of the review a new action was also identified to review the Council's strategic and community planning frameworks and governance arrangements. This review will take place following the approval of the Council's new long term vision in September. Therefore, the sub-

¹ Code sub principle A1.3: Leading by example and using these standard operating principles or values as a framework for decision making and other actions.

² Code sub principle B1.3: Providing clear reasoning and evidence for decisions in both public records and explanations to stakeholders and being explicit about the criteria, rationale and considerations used. In due course, ensuring that the impact and consequences of those decisions are clear

principles B2.2³ and G3.5⁴ were scored as 2, partially compliant until this action is completed. The remaining parts of the code were scored as fully compliant with a number of further enhancements identified.

- 15. As well as the activities that have been carried forward from last year's plan a number of new actions have been identified to further improve compliance with the Code. Key actions for 2024/25 are:
 - **B2.2 and G3.5** Review the Council's strategic and community planning frameworks and governance arrangements. (Head of Communities and Transformation, March 2025)
 - **B3.6 & F5.1** Increase profile of financial resilience measures in longer term financial planning reports (Head of Finance, February 2025)
 - **C2.4** Implement a proportionate response to the new Consumer Duty (Director of Business Operations & Partnerships, March 2025).
 - **E1.3** Engage with External Audit Best Value annual theme of workforce innovation (Head of HR & Corporate Services, September 2024).
 - **E2.5** A review of the Community Council Scheme of Establishment will be undertaken to incorporate new national guidance (Head of HR& Corporate Services, March 2025).
- 16. Once approved, the Code of Corporate Governance 2024/25 and improvement actions will be made available on the Council's website and a progress update on the actions will be made in May 2025 after the close of the 2024/25 financial year.

ANNUAL GOVERNANCE STATEMENT

17. As part of the SOLACE/CIPFA corporate governance framework the Leader and the Chief Executive are responsible for ensuring the inclusion of the Annual Governance Statement in the Annual Report and Accounts. The 2024/25 Annual Report and Accounts will be published later in the year. This Statement includes a progress summary of the 2023/24 Code of Corporate Governance actions and also references the 2024/25 Code.

CONCLUSION

18. Based on the evidence presented here East Renfrewshire Council is governed by sound and effective internal management controls and continues to demonstrate compliance with the requirements of the CIPFA/SOLACE Framework: "Delivering Good Governance in Local Government.

19. As part of the annual review process the Code of Corporate Governance has been updated and scored in line with evidence and in consultation with colleagues across the Council. Progress on planned actions for last year (2023/24) has been posted on the Council's website, accessible here. Subject to Audit and Scrutiny Committee's approval the new revised Code for 2024/25 will also be posted on the Council's website in June 2024.

³ Code sub principle B2.2: Reviewing operational and strategic governance and structures for the Community Planning Partnership after 'Vision for the Future' has been agreed to ensure they are fit for purpose; enable effective prioritisation of partnership activity; embed continuous improvement; facilitate strong partnership working and ensure shared accountability.

⁴ Code sub principle G3.5 Ensuring that when working in partnership, arrangements for accountability are clear and that the need for wider public accountability has been recognised and met

RECOMMENDATIONS

- 20. The Audit and Scrutiny Committee is asked to:-
 - (a) Note progress on the 2023/24 Code of Corporate Governance improvement actions.
 - (b) Approve the Code of Corporate Governance updates (Annex 1) and actions for 2024/25.


Louise Pringle Director of Business Operations and Partnerships 20 June 2024

Report authors:

Aidan Holligan and Morag Brown, Strategic Services

BACKGROUND PAPERS

• Code of Corporate Governance, Audit & Scrutiny Committee, June 2023.



Annex 1 EAST RENFREWSHIRE COUNCIL CODE OF CORPORATE GOVERNANCE 2024/2025

Evaluation Scoring – 1 not complaint, 2 partially compliant, 3 fully compliant

Principle A: behaving with integrity, demonstrating strong commitment to ethical values, and respecting the rule of law				
Supporting principle 1: behaving with integrity		Evaluation	Further action required	
Requirement	Examples of supporting evidence			
A1.1 Ensuring members and officers behave with integrity and lead a culture where acting in the public interest is visibly and consistently demonstrated thereby protecting the reputation of the organisation	 Codes of Conduct for Members & Employees Commissioner for ethical standards in public life Scotland Monitoring Officer role Audit and Scrutiny Committee reporting 	3		
A1.2 Ensuring members take the lead in establishing specific standard operating principles or values for the organisation and its staff and that they are communicated and understood. These should build on the Seven Principles of Public Life (the Nolan Principles)	 Council Values HR policies and procedures e.g. discipline and grievance Codes of Conduct for Members & Employees 	3	Carried forward On consideration of Vision for the Future in June 2023, further development with community partners and residents, with a view to a broader review of outcomes and 'golden thread' of strategic planning. (Head of Communities & Transformation), June 2024. Delayed due to general election – carry forward to September 2024	
A1.3 Leading by example and using these standard operating principles or values as a framework for decision making and other actions	Council Standing OrdersAudit and Scrutiny Committee	2	Carried forward Conduct a review of Council's Schemes	

	 Schemes of Administration and Delegated Functions Council values Register of interests 		of Administration & Delegated Functions & Standing orders. (Democratic Services Mgr, December 2023). Delayed due to staff turnover & election preparations carry forward to March 2025.
A1.4 Demonstrating, communicating and embedding the standard operating principles or values through appropriate policies and processes which are reviewed on a regular basis to ensure that they are operating effectively	 HR policies and procedures e.g. discipline and grievance Data Protection Policy Social Media Policy & Media Protocol Fraud, Bribery & Theft Policy (updated April 2022) Registers of interests (Councillor and Employee) Codes of Conduct for Members & Employees Fraud Response Statement 	3	
Supporting principle 2: demonstrating strong commitment to ethical values		Evaluation	Further action required
Requirement	Examples of supporting evidence		
A2.1 Seeking to establish, monitor and maintain the organisation's ethical standards and performance	 Audit and Scrutiny Committee chaired by non-Administration councillor Scheme of Administration Scheme of Delegated Functions 	3	
A2.2 Underpinning personal behaviour with ethical values and ensuring they permeate all aspects of the organisation's culture and operation	Codes of Conduct for Members & Employees Scheme of Delegated Functions Council Values	3	
A2.3 Developing and maintaining robust policies and procedures which place emphasis on agreed ethical values	HR policies and procedures e.g. discipline and grievance	3	Carried forward Continue with manual checks by

	 Data Protection Policy and DPIA Framework Contract Standing Orders Recruitment and Selection Code of Practice Audit and Scrutiny Committee Corporate Procurement Strategy Modern Slavery Charter New People Strategy 		Procurement of all Housing invoices or certificated payments over £50k until the new Servitor/Integra interface is in place (Chief Procurement Officer, March 2025).
A2.4 Ensuring that external providers of services on behalf of the organisation are required to act with integrity and in compliance with high ethical standards expected by the organisation	 Codes of Conduct for Members & Employees Contract Standing Orders General Conditions of Purchase Corporate Procurement Strategy Integration scheme for ER HSCP ERCLT governance arrangements 	3	2020).
Supporting principle 3: respecting the rule of law		Evaluation	Further action required
Requirement	Examples of supporting evidence		
A3.1 Ensuring members and staff demonstrate a strong commitment to the rule of the law as well as adhering to relevant laws and regulations.	 Scheme of Administration Contract Standing Orders Other statutory provision (e.g. planning legislation, placing requests) Financial Regulations 	3	
A3.2 Creating the conditions to ensure that the statutory officers, other key post holders and members are able to fulfil their responsibilities in accordance with legislative and regulatory requirements	Declarations of Employee interests Codes of Conduct for Members & Employees Scheme of Delegated Functions Financial Regulations Council Standing Orders	3	
and members are able to fulfil their responsibilities in accordance with legislative and	 Declarations of Employee interests Codes of Conduct for Members & Employees Scheme of Delegated Functions Financial Regulations 	3	

Other statutory provision (e.g. planning
legislation, placing requests)

Principle B: ensuring openness and comprehensive stakeholder engagement	Principle B: ensuring openness and comprehensive stakeholder engagement				
Supporting principle 1: openness		Evaluation	Further action required		
Requirement	Examples of supporting evidence				
B1.1 Ensuring an open culture through demonstrating, documenting and communicating the organisation's commitment to openness	 Council website Council Standing Orders Annual Complaints report Fol annual report and requests (check with Craig) Communications Strategy and media reporting Programme reporting & governance 	3			
B1.2 Making decisions that are open about actions, plans, resource use, forecasts, outputs and outcomes. The presumption is for openness. If that is not the case, a justification for the reasoning for keeping a decision confidential should be provided	 Council meetings and webcasts Council Standing Orders Audit and Scrutiny Committee Scheme of Administration Scheme of Delegated Functions 	3			
B1.3 Providing clear reasoning and evidence for decisions in both public records and explanations to stakeholders and being explicit about the criteria, rationale and considerations used. In due course, ensuring that the impact and consequences of those decisions are clear	 Scheme of Administration Call-in procedure Scheme of Delegated Functions Committee Minutes and reports Reporting arrangements Council Standing Orders 	2	Carried forward Conduct a review of the Council's Schemes of Administration and Delegated Functions and standing orders. (Democratic Services Manager, December 2023). Delayed due to staff turnover and election preparations —		

			carry forward to March 2025.
B1.4 Using formal and informal consultation and engagement to determine the most appropriate and effective interventions/ courses of action	 Community Plan Community Planning Partnership Commonplace community engagement tool Budget Engagement Community Benefits Wish List 	3	
Supporting principle 2: engaging comprehensively with institutional stakeholders		Evaluation	Further action required
Requirement	Examples of supporting evidence		
B2.1 Effectively engaging with institutional stakeholders to ensure that the purpose, objectives and intended outcomes for each stakeholder relationship are clear so that outcomes are achieved successfully and sustainably	 Community Planning Partnership arrangements Key Council strategies (eg. ODP) Locality Planning - targeted and joint approaches to improving outcomes in specific communities 	3	
B2.2 Developing formal and informal partnerships to allow for resources to be used more efficiently and outcomes achieved more effectively	Revised Community Planning Partnership arrangements Terms of reference Notes of key partnership meetings	2	New action Review the Council's strategic and community planning frameworks and governance arrangements. (Head of Communities and Transformation, March 2025)
B2.3 Developing formal and informal partnerships to allow for resources to be used more efficiently and outcomes achieved more effectively	 Budget Consultation/Engagement research outputs Community Planning Partnership Voluntary organisations and Community Groups database HSCP Partnership & Engagement Network 	3	,

B2.4 Ensuring that partnerships are based on: trust, a shared commitment to change, a culture that promotes and accepts challenge among partners, and that the added value of partnership working is explicit	 Community Planning Partnership Integration scheme for ER HSCP ERCLT – Transfer of Services Agreement/ articles of Association 	3	
Supporting principle 3: engaging stakeholders effectively, including individual citiz	ens and service users	Evaluation	Further action required
Requirement	Examples of supporting evidence		
B3.1 Establishing a clear policy on the type of issues that the organisation will meaningfully consult with or involve individual citizens, service users and other stakeholders to ensure that service (or other) provision is contributing towards the achievement of intended outcomes	 Community Planning Partnership arrangements Participatory Budgeting HSCP Partnership & Engagement Network 	3	
B3.2 Ensuring that communication methods are effective and that members and officers are clear about their roles with regard to community engagement	 Online Citizen engagement tool Communications Strategy Citizens' panel Community engagement training 	3	
B3.3 Encouraging, collecting and evaluating the views and experiences of communities, citizens, service users and organisations of different backgrounds including reference to future needs	 Citizens' panel research Online Citizen engagement tool Budget Engagement Equality and Human Rights Mainstreaming report including equality outcomes 	3	
B3.4 Implementing effective feedback mechanisms in order to demonstrate how their views have been taken into account	 Online Citizen engagement tool Social media & Council website Citizens' Panel reports and newsletters Locality Planning HSCP Partnership Engagement Group 	3	
B3.5 Balancing feedback from more active stakeholder groups with other stakeholder groups to ensure inclusivity	 Online Citizen engagement tool Social media & Council website Locality Planning HSCP Partnership Engagement Group 	3	
B3.6 Taking account of the interests of future generations of tax payers and service users	Budget Engagement Vision for the Future (VFTF) strategy Financial Planning including resilience HSCP Needs Assessment	3	New Action Increase profile of financial resilience measures in

	longer term financial planning reports (Head of Finance, Feb
	2025)

Supporting principle 1: defining outcomes		Evaluation	Further action required
Requirement	Examples of supporting evidence		
C1.1 Having a clear vision which is an agreed formal statement of the organisation's purpose and intended outcomes containing appropriate performance indicators, which provides the basis for the organisation's overall strategy, planning and other decisions	 Community Plan / VFTF strategy Key Council strategic plans (e.g. ODP; Locality plans) Public Performance reporting 	3	
C1.2 Specifying the intended impact on, or changes for, stakeholders including citizens and service users. It could be immediately or over the course of a year or longer	 Outcome Delivery Plan VFTF strategy Communications Strategy Locality Planning Budget setting process (including public engagement) 	3	
C1.3 Delivering defined outcomes on a sustainable basis within the resources that will be available	 Annual updates on Community Plan and Outcome Delivery Plan Annual report and accounts Council Report – Financial Planning 	3	
C1.4 Identifying and managing risks to the achievement of outcomes	 Strategic, Departmental and other risk registers Audit and Scrutiny and CMT risk monitoring Risk Management Strategy & monitoring 	3	
C1.5 Managing service users' expectations effectively with regard to determining priorities and making the best use of the resources available	 Public performance reporting 3 Year Budget consultation exercise. Participatory budgeting (PB) Outcome Participation Request policy and process. 	3	
Supporting principle 2: sustainable economic, social and environmental benefits		Evaluation	Further action required
Requirement	Examples of supporting evidence		

C2.1 Considering and balancing the combined economic, social and environmental impact of policies, plans and decisions when taking decisions about service provision	 Capital Investment Strategy City Deal Procurement strategies and policies Budget Strategy Group 	3	Carried forward A draft Local Heat & Energy Efficiency Strategy (LHEES) was published in Feb 2024, with final version of strategy and Delivery Plan, to be published Aug 2024 (Director of Environment)
C2.2 Taking a longer-term view with regard to decision making, taking account of risk and acting transparently where there are potential conflicts between the organisation's intended outcomes and short-term factors such as the political cycle or financial constraints	 Capital Investment Strategy Budget Strategy Group and annual & multi-year budget process Strategic Risk Register monitoring 	3	
C2.3 Determining the wider public interest associated with balancing conflicting interests between achieving the various economic, social and environmental benefits, through consultation where possible, in order to ensure appropriate trade-offs	 Council Standing Orders and Scheme of Administration Budget consultation exercise Main Issues Report & Local Development Plan 	3	
C2.4 Ensuring fair access to services.	 Integrated Impact Assessment (Equality, Fairness and Rights) Equality Outcomes Mainstreaming Plan and Report Fairer Scotland Duty 	3	New Action Implement a proportionate response to the new Consumer Duty, March 2025, Director of Business Operations & Partnerships.

Principle D: determining the interventions necessary to optimise the achievement of the intended outcomes				
Supporting principle 1: determining interventions		Evaluation	Further action required	
Requirement	Examples of supporting evidence			
D1.1 Ensuring decision makers receive objective and rigorous analysis of a variety of options indicating how intended outcomes would be achieved and including the risks associated with those options. Therefore ensuring best value is achieved however services are provided	 Options appraisals process Council Standing Orders Agendas, reports and minutes of meetings Corporate template - options 	3		
D1.2 Considering feedback from citizens and service users when making decisions about service improvements or where services are no longer required in order to prioritise competing demands within limited resource available including people, skills, land and assets and bearing in mind future impacts	 Financial planning and financial management Budget setting process (including Strategy group and public engagement) Using online community engagement tool Citizens' Panel 	3		
Supporting principle 2: planning interventions		Evaluation	Further action required	
Requirement	Examples of supporting evidence			
D2.1 Establishing and implementing robust planning and control cycles that cover strategic and operational plans, priorities and targets	Annual Cabinet work planMid and end-year performance reporting	3		
D2.2 Considering and monitoring risks facing each partner when working collaboratively including shared risks	 Community Planning Partnership including thematic outcome delivery groups Risk Management Strategy Strategic Risk Register 	3		
D2.3 Establishing appropriate key performance indicators (KPIs) as part of the planning process in order to identify how the performance of services and projects is to be measured	 Performance Management Framework Evaluative approach to Service Improvement Planning Outcome Delivery Plan and Community Plan 	3		
D2.4 Ensuring capacity exists to generate the information required to review service quality regularly	Performance Management SystemMid and end-year performance reporting	3		

D2.5 Preparing budgets in accordance with organisational objectives, strategies and the medium-term financial plan	 Analysis and reporting of Local Government Performance Framework Financial planning and management Budget Strategy Group 	3	
Supporting principle 3: optimising achievement of intended outcomes		Evaluation	Further action required
Requirement	Examples of supporting evidence		
D3.1 Ensuring the medium term financial strategy integrates and balances service priorities, affordability and other resource constraints	 CMT budget planning Budget Strategy Group Capital Investment Strategy Treasury Management Strategy Participatory budgeting (PB) 	3	
D3.2 Ensuring the budgeting process is all-inclusive, taking into account the full cost of operations over the medium and longer term	 Asset Management Plans Capital Project Appraisal Forms Revenue Savings Templates Corporate Resource Planning Treasury Management Strategy 	3	
D3.3 Ensuring the medium-term financial strategy sets the context for ongoing decisions on significant delivery issues or responses to changes in the external environment that may arise during the budgetary period in order for outcomes to be achieved while optimising resource usage	 Financial Planning and management Workforce planning Get to Zero plan 	3	
D3.4 Ensuring the achievement of 'social value' through service planning and commissioning	 Economic Development & City Deal approaches to community benefits Corporate procurement Alternative models of service delivery - National Care Service 	3	Carried forward The National Care Service Bill is currently at Stage 2, having passed Stage 1 in February 2024. The Council will continue to monitor the progress of the Bill and will respond to

	detailed proposals
	accordingly.

Supporting principle 1: developing the entity's capacity	Evaluation	Further action required	
Requirement	Examples of supporting evidence		
E1.1 Improving resource use through appropriate application of techniques such as benchmarking and other options in order to determine how the authority's resources are allocated so that outcomes are achieved effectively and efficiently	 Procurement Strategy Option appraisals Participation in benchmarking groups & Local Government Benchmarking Framework report 	3	
E1.2 Recognising the benefits of partnerships and collaborative working where added value can be achieved	 COSLA and Improvement Service engagement Community Planning Partners City Deal Clyde Valley arrangements Shared Civil Contingencies Service 	3	
E1.3 Developing and maintaining an effective workforce plan to enhance the strategic allocation of resources	 Workforce Plan Planning for the Future staff profile VFTF strategy New people strategy 	3	New Action Engage with External Audit Best Value annual theme of workforce innovation (Head of HR & Corporate Services, September 2024)
Supporting principle 2: developing the capability of the entity's leadership an	d other individuals	Evaluation	Further action required
Requirement	Examples of supporting evidence		
E2.1 Developing protocols to ensure that elected and appointed leaders negotiate with each other regarding their respective roles early on in the relationship and that a shared understanding of roles and objectives is maintained	 Scheme of delegated functions and Scheme of Administration Elected member inductions 	3	

E2.2 Publishing a statement that specifies the types of decisions that are delegated and those reserved for the collective decision making of the governing body	•	Codes of Conduct for Employees & Members Scheme of Delegated Functions Scheme of Administration Council and Contract Standing Orders	3	
E2.3 Ensuring the leader and the chief executive have clearly defined and distinctive leadership roles within a structure, whereby the chief executive leads the authority in implementing strategy and managing the delivery of services and other outputs set by members and each provides a check and a balance for each other's authority	•	Scheme of Delegated Functions Quality Conversations Six monthly corporate performance reporting and departmental reviews	3	
E2.4 Developing the capabilities of members and senior management to achieve effective shared leadership and to enable the organisation to respond successfully to changing legal and policy demands as well as economic, political and environmental changes and risks		Vision for the Future strategy Briefings to Members and Development Plans Corporate Training and Quality Conversations	3	Carried forward Review elected member training and development, including provision of Equality and Fairness Risk assessment training and ensuring coverage of mandatory data protection and cyber essentials training - (Head of HR & Corporate Services, March 2025).
E2.5 Ensuring that there are structures in place to encourage public participation	•	Citizens' Panel Online engagement tools Participatory budgeting Community Councils and Tenant group support	3	New Action A review of the Community Council Scheme of Establishment will be undertaken to incorporate new national

E2.6 Taking steps to consider the leadership's own effectiveness and ensuring	guidance (He of HR& Corpo Services, Mar 2025). Chief Executive and Member meetings Member Training and Development Plans	orate
leaders are open to constructive feedback from peer review and inspections	Leadership training 360 feedbackInspection regimes	
E2.7 Holding staff to account through regular performance reviews which take account of training or development needs	 Quality Conversations Training and Development Plans Chief Executive and Member meetings New People Strategy 	
E2.8 Ensuring arrangements are in place to maintain the health and wellbeing of the workforce and support individuals in maintaining their own physical and mental wellbeing	 HR and Health and Safety policies Employee counselling provision and Occupational Health provision Stress risk assessment New Health and Well-being Strategy and action plan New People Strategy 	

Supporting principle 1: managing risk	Evaluation	Further action required	
Requirement	Examples of supporting evidence		
F1.1 Recognising that risk management is an integral part of all activities and must be considered in all aspects of decision making	 Scheme of Administration and Scheme of Delegated Functions Risk Management Strategy Strategic Risk Register, Department Risk Registers and other operational risk registers Data Protection Impact Assessment Framework 	3	
F1.2 Implementing robust and integrated risk management arrangements and ensuring that they are working effectively	Risk Management Strategy	3	
F1.3 Ensuring that responsibilities for managing individual risks are clearly allocated	 Risk Management Strategy Audit and Scrutiny Committee role Strategic Risk Register, Department Risk Registers and other operational risk registers 	3	
Supporting principle 2: managing performance		Evaluation	Further action required
Requirement	Examples of supporting evidence		
F2.1 Monitoring service delivery effectively including planning, specification, execution and independent post-implementation review	 Strategic planning and performance arrangements (Outcome Delivery Plan, Community Plan) Performance Management Framework Digital Transformation programme governance 	3	
F2.2 Making decisions based on relevant, clear objective analysis and advice pointing out the implications and risks inherent in the organisation's financial, social and environmental position and outlook	Member Support team Corporate report format guidance Council Minutes and Committee reports	3	

F2.3 Ensuring an effective scrutiny or oversight function is in place which encourages constructive challenge and debate on policies and objectives before, during and after decisions are made thereby enhancing the organisation's performance and that of any organisation for which it is responsible (OR, for a committee system) Encouraging effective and constructive challenge and debate on policies and objectives to support balanced and effective decision making	 Scheme of Administration and Scheme of Delegated Functions Internal Audit / External scrutiny arrangements Audit and Scrutiny Committee and Reports 	3	
F2.4 Providing members and senior management with regular reports on service delivery plans and on progress towards outcome achievement	 Directors' 1:1s with Convenors Corporate Management Team briefings Performance management framework 	3	
F2.5 Ensuring there is consistency between specification stages (such as budgets) and post-implementation reporting (e.g. financial statements)	 Contract Standing Orders Financial planning and management Annual Report and Accounts 	3	
Supporting principle 3: robust internal control		Evaluation	Further action required
Requirement	Examples of supporting evidence		
F3.1 Aligning the risk management strategy and policies on internal control with achieving objectives	 Risk Management Strategy Strategic Risk Register Internal audit plan and reports Risks linked to outcomes in key plans 	3	
F3.2 Evaluating and monitoring risk management and internal control on a regular basis	Risk Management StrategyBudget monitoring arrangements	3	
F3.3 Ensuring effective counter fraud and anticorruption arrangements are in place	 Fraud, Bribery & Theft Policy (updated April 2022) Compliance with the Code of practice on managing the risk of fraud and corruption Anti-Money Laundering Policy Fraud Response Statement 	3	
F3.4 Ensuring additional assurance on the overall adequacy and effectiveness of the framework of governance, risk management and control is provided by the internal auditor	 Annual Governance Statement Annual Report and Accounts Audit and Scrutiny Committee oversight of Internal /External Audit and Strategic Risks 	3	
F3.5 Ensuring an audit committee or equivalent group or function which is independent of the executive and accountable to the governing body: provides a	Audit and Scrutiny Committee chaired by non-Administration councillor	3	

further source of effective assurance regarding arrangements for managing risk and maintaining an effective control environment, that its recommendations are listened to and acted upon Supporting principle 4: managing data	Audit and Scrutiny Committee oversight of Internal /External Audit and Strategic Risks Audit and Scrutiny Committee – Report Activity	Evaluation against code (1–	Further action required
		not; 2– partial; 3– fully)	
Requirement	Examples of supporting evidence		
F4.1 Ensuring effective arrangements are in place for the safe collection, storage, use and sharing of data, including processes to safeguard personal data	 Codes of Conduct for Members and Employees Fraud, Bribery & Theft Policy (updated April 2022) Corporate training and guidance notes (Fol, Data Protection etc.) Information Governance Officer and Framework Records Management Plan Fraud Response Statement 	3	Carried forward The development of a new Information Asset Register was completed in April 2024. Work is now underway to update and import existing records, undertake staff training and co- ordinate arrangements for departments to populate the system with up-to- date information over the coming months.
F4.2 Ensuring effective arrangements are in place and operating effectively when sharing data with other bodies	 Data Loss Prevention programme Information Governance Officer Data protection policies Information Sharing Protocols and Datasharing agreements 	3	

F4.3 Reviewing and auditing regularly the quality and accuracy of data used in decision making and performance monitoring Supporting principle 5: strong public financial management	 Performance Management Framework Mid and end year reporting and review meetings Local Government Benchmarking Framework analysis 	3 Evaluation	Further action
Requirement	Examples of supporting evidence		required
F5.1 Ensuring financial management supports both long-term achievement of outcomes and short-term financial and operational performance	 Financial planning and management arrangements Capital Investment Strategy Treasury Management Strategy Outcome Delivery Plan 	3	New action Increase profile of financial resilience measures in longer term financial planning reports (Head of Finance, Feb 2025).
F5.2 Ensuring well-developed financial management is integrated at all levels of planning and control, including management of financial risks & controls	Budget monitoring reports Annual report and accounts Finance Business Partner Approach	3	Carried forward Accelerate development of an interface between Housing's Servitor system and the Council's Integra financial system (Director of Environment, September 2025).

Principle G: implementing good practices in transparency, reporting, and au	dit to deliver effective accountability		
Supporting Principle 1: implementing good practice in transparency		Evaluation	Further action required
Requirement	Examples of supporting evidence		
G1.1 Writing and communicating reports for the public and other stakeholders in an understandable style appropriate to the intended audience and ensuring that they are easy to access and interrogate	Council websiteCorporate Reporting Format guidanceCommunications strategy	3	
G1.2 Striking a balance between providing the right amount of information to satisfy transparency demands and enhance public scrutiny while not being too onerous to provide and for users to understand	3		
Supporting principle 2: implementing good practises in reporting	Evaluation	Further action required	
Requirement	Examples of supporting evidence		
G2.1 Reporting at least annually on performance, value for money and the stewardship of its resources.	 Annual report and accounts Annual Public Performance Report Local Government Benchmarking Framework and report Strategic mid and end year reporting Annual External Audit work on Best Value 	3	
G2.2 Ensuring members and senior management own the results	Discussion at Council/Cabinet/Committees/CMT Chief Executive review meetings Chief Executive's 'Quality Conversation'	3	
G2.3 Ensuring robust arrangements for assessing the extent to which the principles contained in the Framework have been applied and publishing the	Annual governance statement	3	

results on this assessment including an action plan for improvement and evidence	Code of Corporate Governance improvement actions published online		
to demonstrate good governance G2.4 Ensuring that the Framework is applied to jointly managed or shared service organisations as appropriate	improvement actions published online Annual governance statement- included in annual accounts and publicly available	3	
G2.5 Ensuring the performance information that accompanies the financial statements is prepared on a consistent and timely basis and the statements allow for comparison with other similar organisations	Recent review of annual account format to improve accessibility	3	
Supporting principle 3: assurance and effective accountability	Evaluation	Further action required	
Requirement	Examples of supporting evidence		
G3.1 Ensuring that recommendations for corrective action made by external audit are acted upon	 Recommendations made by external audit acted upon Audit Scotland Annual Audit Report to Members and the Controller of Audit East Renfrewshire Best Value reports 	3	
G3.2 Ensuring an effective internal audit service with direct access to members is in place which provides assurance with regard to governance arrangements and recommendations are acted upon	Compliance with CIPFA's statement on the role of the head of internal audit Compliance with public sector internal audit standards	3	
G3.3 Welcoming peer challenge, reviews and inspections from regulatory bodies and implementing recommendations	Recommendations made by peer reviews/inspections/regulatory and bodies considered and included in plans for implementation e.g. thematic review cycle in schools	3	
G3.4 Gaining assurance on risks associated with delivering services through third parties and that this is evidenced in the annual governance statement	Annual Governance Statement	3	
G3.5 Ensuring that when working in partnership, arrangements for accountability are clear and that the need for wider public accountability has been recognised and met	 Community Planning Partnership governance arrangements Ongoing approach to community engagement, participation and feedback on decisions 	2	New action Review the Council's strategic and community planning frameworks and governance

	arrangements. (Head of Communities and
	Transformation, March 2025)

Evidence Matrices Guide

The following evidence matrices correspond to the coding in the previous tables. Principles are labelled alphabetically and supporting principles are labelled numerically. The requirements/evidence continue with the numerical labelling system. For example, B3.6 refers to core principle B, supporting principle 3, and requirement.

Evidence Matrix A – plans, policies and reports

Principle		Α			В		(C		D		E	E			F				G	
Evidence	A. 1	A. 2	A. 3	B. 1	B. 2	B. 3	C. 1	C. 2	D. 1	D. 2	D. 3	E. 1	E. 2	F. 1	F. 2	F. 3	F. 4	F.5	G. 1	G. 2	G. 3
Annual Cabinet work plan										✓											
Annual Report & Accounts							✓								✓	✓		✓		✓	
Asset Management Plans											✓				✓						
Audit & Scrutiny Reports	✓						✓								✓	✓					
APSE benchmarking reports												✓									
Budget Consultation and accompanying Report				✓	✓	✓	✓	✓			✓										
Change & Investment programmes								✓			✓										
Chief Social Work Officer Annual Report				✓																	
Citizens' Panel research/ report	✓		l	✓	✓	✓			✓				✓								
City Deal								✓				✓									
Commissioner for ethical standards in public life Scotland	✓																				
Committee minutes and reports				✓											✓					✓	
Community Councils and Tenant group support													✓								

Community Plan (including FairER)				✓	✓	✓	✓													
Complaints Procedure and report	✓			✓																
CP (and FairER) performance reports	✓					✓	✓													
Data Protection Governance Report															✓					
Equality & HR Mainstreaming report						✓														
Equality Mainstreaming Plan								✓												
Financial Planning Report						✓	✓	✓	✓	✓	✓			✓			✓			
Fol annual report and requests				✓																
Fraud, Bribery & Theft Policy (updated April 2022)	✓												✓	✓	✓	✓				
Get to Zero plans											✓									
HSCP Strategic Plan				✓			✓	,												
Internal Audit reports				✓										✓	✓					
LGBF Benchmarking Report				✓						✓		✓				✓			✓	
Local Development Plan 2 development								✓	✓		✓									
Meeting Agenda and Minutes	✓	✓					✓	✓	✓					✓					✓	
Outcome Delivery Plan			✓	✓	✓		✓									_	✓			
Planning for the Future				✓		✓						✓								
Public Performance Report				✓		✓	✓											✓	✓	
Records Management Plan				✓												✓				

Service Business Plans										✓				
Strategic Performance Reports			✓	✓		✓			✓	✓	✓		✓	
Unacceptable Actions Policy	✓		✓											
Workforce Plan							✓	✓						

Evidence Matrix B – strategies, standards and statements

Principle		Α		l.	В			3		D		E				F				G	
Evidence	A. 1	A. 2	A. 3	B. 1	B. 2	B. 3	C.	C. 2	D. 1	D. 2	D. 3	E. 1	E. 2	F. 1	F. 2	F. 3	F. 4	F.5	G. 1	G. 2	G. 3
Annual Governance Statement															✓	✓				✓	✓
Capital Investment Strategy							✓	✓			✓							✓			
Codes of Conduct for Members & Employees	✓	✓	✓										✓		✓		✓				
Communications Strategy and media reporting	✓			✓	✓	✓	✓												✓		
Corporate Procurement Strategy		✓						✓			✓	✓									
Customer Care Standards	✓			✓		✓															
Council Values	✓	✓	✓	✓			✓														
Declaration/Register of Employee Interests	✓		✓																		
Digital Information Asset Register																	✓				
Digital Transformation Strategy and Programme				✓			✓		✓	✓					✓			✓			
Fraud Response Statement	✓															✓	✓				

HSCP Participation & Engagement Strategy/ network				✓	✓	✓												
Locality Planning				✓	✓	✓												
National Care Service Bill									✓									
New Health and Well-being Strategy and Action Plan											✓							
New People Strategy		✓																
Modern Slavery Charter		✓																
Procurement Contract Register								✓										
Register of Interests	✓												✓		✓			
Risk Management Strategy			✓			✓		✓				✓		✓				
Social Media Policy & Protocol	✓		✓		✓													
Strategic Risk Register						✓	✓	✓				✓		✓				
Treasury Management Strategy						✓	✓		✓							✓		
Vision for the Future	✓		✓	✓	✓	✓				✓	✓							

Evidence Matrix C – supporting processes, systems and monitoring

Principle		Α			В		(C		D		E	1			F				G	
Evidence	A. 1	A. 2	A. 3	B. 1	B. 2	B. 3	C. 1	C. 2	D. 1	D. 2	D. 3	E. 1	E. 2	F. 1	F. 2	F. 3	F. 4	F.5	G. 1	G. 2	G. 3
Adherence to Local Government in Scotland Act			✓												✓						
Adopting recommendations included in External Audit Reports and inspections															✓						✓
Audit and Scrutiny Committee	✓	✓		✓										✓		✓					
Budget planning and monitoring							✓	✓	✓	✓	✓					✓		✓			
Business Continuity Planning							✓			✓				✓							

	I			ı	ı	ı	ı	1	ı	1	1	1					1	1	1		
Commonplace				✓		✓			✓				✓								
Chief Executive performance review meetings		✓																			
Call-in procedure			✓	✓											✓	✓					
Capital Project appraisal forms											✓										
Chief Executive and Member meetings													✓							✓	
Community Benefits Wish List				✓							✓										
Community Councils support													✓								
Community engagement and participation (FairER/ PB)					✓	✓	✓				✓		✓								✓
Community and voluntary organisations mapping database					✓																
Community Planning Partnership				✓	✓	✓	✓			✓		✓									✓
Compliance with CIPFA statement on role of Chief Financial Officer and head of Internal Audit			✓																		√
Corporate Management Team briefings															✓						
Corporate Management Team monitoring														✓							
Corporate Reporting Format guidance															✓				✓		
Corporate Resource Planning											✓										
Council meetings and webcasts				✓																	
Council Standing Orders	✓	✓	✓	✓				✓					✓		✓						
Council website	✓			✓		✓		✓											✓		
ERCLT – Transfer of Services Agreement and Articles of Association		✓			✓							✓									
Data Protection/Information Governance policies and frameworks	✓	✓		√										✓			✓				

					1			ı	1	1								
Directors' 1:1's with Convenors														✓				
Discipline & Grievance procedures		✓																
Economic Forecasts/Benchmarking							✓											
Employee Counselling													✓					
Fair Working Practices											✓							
Finance Business Partner Approach																✓		
Financial Regulations			✓								✓							
Three capabilities (prevention, digital change and empowering communities)							✓											
General conditions of purchase		✓																
HSCP & CPP Needs Assessments						✓												
HSCP and Locality networks and groups				✓	✓	✓												
H&S ICT system Core Systems development													✓					
hubWest												✓						
HR policies and procedures	✓	✓											✓					
Inductions and training				✓		✓							✓		✓			
Information Governance Framework															✓			
Information Governance Officer															✓			
Information Sharing Protocols															✓			
Inspection regimes													✓					✓
Integrated Impact Assessment (Equality, Fairness and Rights)	_	_		✓				✓										
Integration scheme for ER HSCP		✓			✓									 	 		 	_
Job Descriptions			✓										✓					

Leadership Competencies	✓	√																
Management & Leadership	•	,	_									√			_	_		
Development Programmes												•						
Member support team												✓		✓				
Members' Induction Programme	✓	✓										✓						
Monitoring Officer	✓		✓															
Options appraisal guidance and training				✓					✓		✓							
Organisational Development Board												✓						
Partnership networks (inc. COSLA, IS, LG Digital Partnership, Clyde Valley, hubWest, VAER)											✓							
Participation Requests Framework						✓												
Performance Management Framework										✓				✓		✓		✓
Quality Conversations framework	✓	✓										✓						√
Recruitment Code of Practice		✓														✓		
Risk Monitoring							✓						✓		✓			
Scheme of Administration	✓	✓	✓	✓				✓				✓	✓	✓				
Service/User design as part of change programme												✓						
Contract Standing Orders		✓	✓						✓			✓		✓				
Scheme of Delegated functions	✓	✓	✓	✓								✓	✓	✓				
Scoping citizen engagement software									✓									
Statutory provision and guidance			✓					✓										
Supporting community groups												✓						
Third Sector Interface via Voluntary Action East Renfrewshire					✓													

EAST RENFREWSHIRE COUNCIL

AUDIT AND SCRUTINY COMMITTEE

20 June 2024

Report by Clerk

CONSULTANCY EXPENDITURE

PURPOSE OF REPORT

1. This report provides feedback on consultancy expenditure following the end of the 2023/24 financial year.

RECOMMENDATION

- 2. It is recommended that the Committee:-
 - (a) consider the feedback provided and discuss if any further action is to be taken regarding that; and
 - (b) otherwise, note that a further report on such expenditure will be submitted to the Committee after the end of the 2024/25 financial year.

CONSULTANCY EXPENDITURE AND RELATED LOG

- 3. Reflecting the interest the Committee has taken over a number of years in the extent to which consultants have been used within the Council, in January 2019 the Committee agreed, at the end of the 2019/20 financial year, to review the content of the log the Council had agreed to establish in relation to the appointment of consultants and related issues. The first such report on this issue (Consultancy Expenditure and Related Log), which included a summary of historical discussions on consultancy expenditure by the Committee, was submitted to the Committee in June 2020.
- 4. Amongst other things, the report considered in June 2020 referred to concerns the then Chair had expressed at the Council meeting in October 2018, and subsequent Audit and Scrutiny Committee meeting, on the extent to which external consultants were being used by the authority, following which the Committee had agreed to look at the level of and reasons for such expenditure; and which consultants had been used. Reference was also made in the same report to some detailed work the Committee had progressed during the previous Administration on consultancy expenditure, reasons for that and the outcome.
- 5. The report also explained that in December 2018 the Council had agreed to reduce the threshold for allowing directors to appoint consultants under Contract Standing Orders from £50k to £10k, and to approve related logging arrangements. In addition to providing information on the consultancy log for 2019/20, the June 2020 report confirmed that the log was published on the corporate procurement section of the Council's website and updated on a 6-monthly basis.

- 6. When the Committee considered the report on consultancy costs in June 2020, it was agreed that a report on such expenditure be submitted to the Committee annually after the end of each financial year. Such a report has been submitted annually since then.
- 7. In April 2021, the Committee agreed that when future such reports were provided, feedback on consultancy should be grouped by department and section for ease of review. Subsequently, also for ease of review, in June 2022 and May 2023 respectively, the Committee requested that the feedback provided be modified slightly to clarify if any costs listed would not ultimately be met by the Council but rather a third party, and to confirm the total annual cost and total annual net cost of consultancy to the Council. A copy of the log is attached.

RECOMMENDATIONS

- 8. It is recommended that the Committee:-
 - (a) consider the feedback provided and discuss if any further action is to be taken regarding that; and
 - (b) otherwise, note that a further report on such expenditure will be submitted to the Committee after the end of the 2024/25 financial year.

Local Government Access to Information Act 1985


Report Author: Linda Hutchison, Clerk to the Committee (Tel No. 0141 577 8388)

e-mail: linda.hutchison@eastrenfrewshire.gov.uk

Background Papers:-

- 1. Information provided by departments on the use and costs of consultants in 2013/14 and 2014/15 in accordance with the definition agreed by the Committee at the time
- 2. Reports submitted to the Committee on its previous work on consultants, including the meetings of the committee held on March 2016, January 2019, June 2020, April 2021, June 2022 and May 2023.
- 3. Consultancy Log on Council Website

CONSULTANCY SPEND FOR 1 APRIL 2023 - 3	1 March 2024										
Description of the services to be provided	Rationale for appointment	Supplier Name	Town/City	Contract Award Sum	Actual spend incurred	Cost being met by Third Party i.e. Scot Gov, Sustrans etc - detail below	Start date	End Date	Department	Section	Dept Contact Name
Survey work for Bellrock handing back Mearns PS and St Ninians HS to ERC	Contract: Hub West Territory Partnering Agreement.	HUB West Scotland Surveying Services	Glasgow	£21,725.00	£21,725.00	N/A	01/06/2023	31/03/2024	Education	Schools	Mark Ratter
Consultancy Services - Glen Family Centre	Specialist Support.	Hub West Scotland	Glasgow	£750.00	£750.00	N/A	01/04/2023	31/03/2024	Education	Schools	Joe McCaig
Preparation of various Education databases / Assessment timetabling	Specialist Projects.	Robert Tennant	Dunoon	£15,973.00	£15,780.95	N/A	01/10/2023	31/03/2024	Education	Central	Janice Collins
Quanity Surveying Services	Project advice.	Storrier Donaldson	Glasgow	£1,018.00	£1,018.00	N/A	30/06/2023	30/06/2023	Education	Schools	Joe McCaig
Completion of Strategic Environmental Assessment for Get to Zero Action Plan	Specialist knowledge of Strategic Environmental Assessment.	LUC	Edinburgh	£28,821	£28,821	Funded from Get to Zero Fund	19/04/2022	31/08/2023	Environment	Get to Zero	Andy Dick
Knowledge Partnership Large Scale Tenants Survev	QQ Award for Consultancy Services, Large Scale Tenant Satisfaction Survey.	Knowledge Partnership	Edinburgh	£8,485.00	£8,485.00	N/A	05/09/2023	21/02/2024	Environment	Housing Services	Suzanne Conlin
Performance & Governance Review	Performance & Governance Revie	Olga Clayton	Paisley	£5,075.00	£5,075.00	N/A	21/09/2023	30/11/2023	Environment	Directorate	Caitriona McAule
	External site survey re: inv. any subsoil contamination risk.	Johnson, Poole & Bloomer Ltd.	Glasgow	£1,100.00	£1,100.00	N/A	01/05/2023	31/05/2023	Environment	Major Capital Projects	Steven Renwick
Neilston Learning Campus - To enable RIBA stages 5 and 6	BIM Information Management.	BakerHicks Ltd	Glasgow	£11,280.00	£1,210.00	N/A	01/01/2021	01/06/2024	Environment	Major Capital Projects	Steven Renwick
Employers Agent/Quantity Surveying Services for Council New Build	Employers agent/quantity surveying services for council new build.	Langmuir & Hay	Glasgow	£305,447.46	£98,650.03	N/A	01/06/2020	01/06/2024	Environment	Housing Services	Suzanne Conlin
Provision of presentation drawings for design for A77 Ph. 2 Cycle Path.	To assist with our responses to inquiries from public, Elected Members and funders. Mott MacDonald were the original designers, only they could carry out the work due to proprietary nature.	Mott MacDonald	Newton Mearns	£595.00	£595.00	S.P.T.	01 May '23	30 June '23	Environment	s STS	Alan Reid
ATC Traffic Surveys (speed/volume) through East Renfrewshire.	To monitor traffic speeds and volume over a 3-year period.	Nationwide Data	East Renfrewshire	£49,999.00	£3,840.00	No	01/05/2023	01/11/2024	Environment	STS	Laurence Liu
18-month programme with seven cycling promotional campaigns and events to be held throughout East Renfrewshire	To encourage cycling throughout East Renfrewshire.	Love to Ride	East Renfrewshire	£49,720.00	£18,147.00	Paths for All (SCSP)	01/06/2023	01/09/2024	Environment	t STS	Laurence Liu
RIBA (Royal Institute of British Architects) Stage 0-2 from initial concept; public consultation to Concept Design for five active travel projects	Progress projects through the Sustrans Places for Everyone programme.	Atkins	Glasgow	£360,111.72	£0.00	Sustrans	02/10/2023	31/03/2024	Environment	s STS	Richard Hughes
East Renfrewshire Local Transport Strategy - Main Issues Consultation - Additional Engagement	Facilitate follow up community engagement to support refreshed Local Transport Staretgy.	Voluntary Action	Barrhead	£4,000.00	£0.00	Sustrans	13/09/2023	31/03/2024	Environment	s STS	John Shelton
Contract for Transport Planners Specialist Consultants	to resource the delivery of Grant Funded Active and Sustainable Travel projects(Smarter Choices Smarter Places, Cycling Walking Safer Routes, EV Infrastructure Fund).	Mott MacDonald	East Renfrewshire	£100,000.00	£19,947.48	Paths for All (SCSP)	01/04/2023	31/03/2024	Environment	STS	Richard Hughes
Barrhead Office Refurbishment - Design Development to RIBA Stage 4	Continuation of previous appointment for Stage 2 design through Teritorial Partnership Agreement to provide design and PM services to deliver the refurbishment of the Barrhead Office.	HubWest Scotland	Glasgow	£105,573.50	£0.00	N/A	28/06/2023	01/07/2024	ENV	Strategic Services	Alastair Ross
Community Transport Scoping Study	Refreshed local transport strategy.	Community Transport Association	East Renfrewshire	£3,125.00	£0.00	Sustrans	05/02/2024	31/03/2024	ENV	STS	John Shelton
Shared Transport Scoping Study	Refreshed local transport strategy.	ComoUK	East Renfrewshire	£4,000.00	£0.00	Sustrans	05/02/2024	31/03/2024	ENV	STS	John Shelton
Decarboniation Pathway Scoping & Baseline	Refreshed local transport strategy.	WSP UK Ltd	East Renfrewshire	£5,000.00	£0.00	Sustrans	05/02/2024	31/03/2024	ENV	STS	John Shelton
Parking & Kerbside Management Scoping Study	Refreshed local transport strategy.	Mott MacDonald	East Renfrewshire	£5,480.00	£0.00	Sustrans	05/02/2024	31/03/2024	ENV	STS	John Shelton
Major Capital Project Management Resource	Provision of consultancy resource to lead and manage major capital projects.	Turner & Townsend	East Renfrewshire	£54,503.00	£27,203.00	N/A	16/01/2024	01/07/2024	ENV	Major Capital Projects	Caitriona McAule
Eastwood Leisure Centre - Strategic Support Partnering Services.	Ongoing design & project management service to deliver Eastwood Leisure Centre.	HUB West Scotland	Glasgow	£2,575,054.00	£787,627.00	N/A	01/09/2023	30/04/2025	ENV	Major Capital Projects	Steven Renwick
Consultant Structural / Civil Engineer - Various Education Establishments.	Provision of civil and structural pre and post contract consultancy services.	RPS Consulting Services	Abbingdon	£14,928.00	£14,928.00	N/A	01/02/2024	31/07/2024	ENV	Major Capital Projects	Steven Renwick
Neilston Learning Campus - Dashboard Development Services.	Digital Twin Dashboard. Agreement with SFT to implement design and build dashboard.	Acuma Solutions Limited	Stockport	£20,831.00	£20,822.53	SFT	01/09/2023	20/12/2023	ENV	Major Capital Projects	Steven Renwick
Consultant to support DCE Team with Integrated unified Communication System for Customer Contact Centre & Provide Professional Mentoring Support	Short term expertise required QQ 21 -22 -042.	Gunn Stewart Solutions	Glasgow	£49,999.00	£2,600 (Oct 23 - Mar 24)	N/A	01/11/2019	31/03/2024	ВОР	Customer Services	Sharon Dick



EAST RENFREWSHIRE COUNCIL

AUDIT AND SCRUTINY COMMITTEE

20 June 2024

Report by Clerk

AUDIT AND SCRUTINY COMMITTEE 2023/24 AND 2024/25 WORK PLANS

1. To provide an update on the 2023/24 Audit and Scrutiny Committee Work Plan; consider related performance; and seek approval of the 2024/25 Work Plan, to the extent it has been developed thus far.

RECOMMENDATIONS

- 2. It is recommended that the Committee:-
 - (a) note and consider performance against the Committee's 2023/24 Annual Work Plan;
 - (b) approve the draft 2024/25 Annual Work Plan, to the extent it has been developed thus far;
 - (c) agree that development of the 2024/25 Work Plan continue; and
 - (d) note that performance on delivering the 2024/25 Work Plan will be reviewed by the Committee in due course, in respect of which a report will be submitted to a future meeting.

AUDIT AND SCRUTINY WORK PLAN

- 3. In June 2019, as recommended by the Committee, the Council approved a *Guide to Scrutiny and Review* which was distributed to all committees and Members of the Council for their use. An updated version of the Guide was noted by the Committee in June 2022, it having been reviewed, just to ensure it and links within it remained up to date.
- 4. To help the Committee schedule and prioritise its work over the course of each year, the Guide refers to the preparation of an Annual Work Plan. This is to help provide transparency, openness and evidence of the Council's ongoing commitment to demonstrating Best Value and continuous improvement in the interests of local residents, customers and service users in accordance with the strategic priorities and outcomes of the Community Plan, Corporate Plan and the Outcome Delivery Plan. As appropriate, such Work Plans would include reference to any specific areas of interest or investigation, if and when identified and agreed by the Committee, and related timescales to progress these.

2023/24 WORK PLAN AND RELATED PROGRESS

5. In May 2023, the Committee approved its 2023/24 Annual Work Plan to the extent it had been developed by that stage, noting it was effectively a 'live' document, that its development would continue (such as to take account of decisions made by the Committee itself on progressing issues), and that progress on delivering it would be reviewed in due course. As for previous Work Plans, the 2023/24 Plan included reference to recurring reports considered every year, such as on treasury management, Internal Audit work and risk management. It also took account of national and local external audit reports which had been

or were to be published, to the extent that was known at the time, to allow comments on the local position on issues raised within them to be sought from officers for the Committee's consideration.

6. An updated version of the 2023/24 Work Plan, referring to progress made on various issues and related matters during the year is attached (Appendix 1 refers). The Committee is invited to note and consider performance against the Plan.

2024/25 WORK PLAN

- 7. This report also presents a draft Work Plan for 2024/25, to the extent it has been possible to develop it thus far (Appendix 2 refers). As for the 2023/24 Plan, it includes reference to recurring reports routinely submitted to the Committee, and takes account of national and local external audit reports being published, to the extent the exact position on publication dates is known at present, to allow comments on the local position on issues raised within them to be sought from officers for the Committee's consideration. The Plan will be updated further over time as necessary, such as to reflect when other external audit reports are published.
- 8. It is proposed that the Committee approve the draft 2024/25 Annual Work Plan, to the extent it has been possible to develop it thus far, and agree that its development continue and that performance delivering the Plan be reviewed in due course.

CONCLUSION

9. This report reflects the range of work progressed by the Committee during 2023/24. Amongst other things, such Work Plans provided the Committee with greater oversight than before regarding the scheduling of work and consideration of issues. The 2024/25 Work Plan, which is subject to further development, is also referred to in this report and will be considered a live document and refreshed periodically.

RECOMMENDATIONS

- 10. It is recommended that the Committee:-
 - (a) note and consider performance against the Committee's 2023/24 Annual Work Plan;
 - (b) approve the draft 2024/25 Annual Work Plan, to the extent it has been developed thus far;
 - (c) agree that development of the 2024/25 Work Plan continue; and
 - (d) note that performance on delivering the 2024/25 Work Plan will be reviewed by the Committee in due course, in respect of which a report will be submitted to a future meeting.

Report Author: Linda Hutchison, Clerk to the Committee (0141 577 8788)

E-mail address: linda.hutchison@eastrenfrewshire.gov.uk

Background Papers

Proposed Guide to Scrutiny and Review - Report by Chief Executive (*Jun 2019*); Potential Areas for Scrutiny & Review Investigations - Report by Chief Executive (*Aug 2019*) Various reports on Audit & Scrutiny Committee Work Plans – Reports by Clerk (*Sept 2019*; *Jun 2020*; *Jan & April 2021*; *Jan, Apr & Jun 2022*; and *Jan and May 2023*).

APPENDIX 1

Audit and Scrutiny Committee Completed 2023/24 Work Plan

Planned Report Date	Report Subject	Report by	Date Considered by Audit & Scrutiny Committee
11 May 2023	Chair's Report	Chair	11/5/23
	Clarification Received on Queries Raised at Previous Meetings	Clerk to Committee	Not Required
	Consultancy Expenditure and Related Log	Clerk to Committee in Liaison with Chief Procurement Officer	11/5/23
	National External Audit Report - Resourcing the Benefit Service	Clerk to Committee in Liaison with Director of Business Operations and Partnerships	11/5/23
	Internal Audit Plan 2022/23 – Implementation Progress – January to March 2023	Chief Auditor	11/5/23
	Audit and Scrutiny Committee 2022/23 and 2023/24 Work Plans	Clerk to Committee	11/5/23
22 June 2023	Chair's Report	Chair	22/6/23
	Clarification Received on Queries Raised at Previous Meeting on Consultancy Costs	Clerk to Committee	22/6/23 (See 10 August meeting also)
	2022/23 Unaudited Annual Accounts	Head of Accountancy (Chief Financial Officer)	22/6/23
	Code of Corporate Governance	Director of Business Operations and Partnerships	22/6/23

Planned Report Date	Report Subject	Report by	Date Considered by Audit & Scrutiny Committee
22 June 2023 (Continued)	Council Tax Collection	Director of Business Operations and Partnerships	22/6/23
	National External Audit Report - Local Government in Scotland - Financial Bulletin 2021-22	Clerk to Committee in Liaison with Head of Accountancy (Chief Financial Officer)	22/6/23
	Change of Date of Meeting	Clerk to Committee	22/6/23
10 August 2023	Chair's Report	Chair	10/8/23
	Clarification Received on Further Queries Raised at Previous Meetings on Consultancy Costs	Clerk to Committee	10/8/23 (See 22 June meeting also)
	Annual Treasury Management Report 2022/23	Head of Accountancy (Chief Financial Officer)	10/8/23
	Internal Audit Report – Review of External Wall Insulation and Roofing Contract and Related Management Response	Clerk to Committee in Liaison with Director of Environment	10/8/23
	Managing Absence – 2022/23 Annual Report	Director of Business Operations and Partnerships	18/1/24
	Internal Audit Plan 2023/24 - Implementation Progress - April to June 2023	Chief Auditor	10/8/23
	Public Sector Internal Audit Standards (PSIAS) Assessment	Chief Auditor	18/1/24

Planned Report Date	Report Subject	Report by	Date Considered by Audit & Scrutiny Committee
26 September 2023	Chair's Report	Chair	26/9/23
	Clarification Received on Queries Raised at Previous Meetings on Internal Audit Report on Council Tax System - Recovery and Enforcement	Clerk to Committee	26/9/23
	2022/23 Annual Accounts for Council's Charitable Trusts and Related External Audit Reports	Head of Accountancy (Chief Financial Officer) and External Auditor	26/9/23
	2022/23 Annual Accounts and Draft Annual Audit Report for East Renfrewshire Council	Head of Accountancy (Chief Financial Officer) and External Auditor	26/9/23
	Local External Audit Report - Best Value Thematic Report - Leadership of the Development of New Local Strategic Priorities	External Auditor	26/9/23
	Interim Treasury Management Report 2023/24 – Quarter 1	Head of Accountancy (Chief Financial Officer)	26/9/23
	National Fraud Initiative - Update	Director of Business Operations and Partnerships	26/9/23
	National External Audit Report - Local Government Overview - Local Government in Scotland 2023	Clerk to Committee in Liaison with Director of Business Operations and Partnerships	In consultation with members of Committee, not considered necessary given other reports submitted to Committee or full Council

Planned Report Date	Report Subject	Report by	Date Considered by Audit & Scrutiny Committee
26 September 2023 (Continued)	Managing the Risk of Fraud and Corruption - East Renfrewshire Council Fraud Response Statement 2022/23 (Including Audit Scotland Fraud and Irregularity Report 2022/23)	Chief Executive	26/9/23
	Review of the Council's Risk Appetite in Relation to Reputational Risk	Chief Executive	26/9/23
	Strategic Risk Register and Risk Management Progress – Biannual Report	Chief Executive	26/9/23
	Internal Audit Annual Report 2022/23	Chief Auditor	26/9/23
23 November 2023	Chair's Report	Chair	23/11/23
2023	Clarification Received on Queries Raised at Previous Meetings on Expenditure of Unspent COVID Grants; and Reduction in Income in Relation to Health and Social Care Partnership	Clerk to Committee	23/11/23
	Interim Treasury Management Report 2023/24 – Quarter 2	Head of Accountancy (Chief Financial Officer)	23/11/23
	Summary of Early Retirement/ Redundancy Costs to 31 March 2023	Director of Business Operations and Partnerships	18/1/24
	National External Audit Report - City Region and Growth Deals – Progress on 2020 Audit Report	Clerk to Committee in Liaison with Director of Environment	23/11/23
	National External Audit Report - Early Learning and Childcare - Follow Up – Progress Delivering 1140 Hours Expansion	Clerk to Committee in Liaison with Director of Education	23/11/23

Planned Report Date	Report Subject	Report by	Date Considered by Audit & Scrutiny Committee
23 November 2023 (Continued)	Internal Audit Plan 2023/24 – Implementation Progress – July to September 2023	Chief Auditor	23/11/23
18 January 2024	Chair's Report	Chair	18/1/24
	Clarification Received on Queries Raised at Previous Meetings	Clerk to Committee	Not Required
	Interim Treasury Management Report 2023/24 – Quarter 3	Head of Accountancy (Chief Financial Officer)	18/1/24
	National External Audit Report – Adult Mental Health Services	Clerk to Committee in Liaison with Chief Officer, Health and Social Care Partnership	18/1/24
22 February 2024	Chair's Report	Chair	22/2/24
	Clarification Received on Queries Raised at Previous Meetings	Clerk to Committee	Not Required
	Treasury Management Strategy 2024/25	Head of Accountancy (Chief Financial Officer)	22/2/24
	Internal Audit Plan 2023/24 – Implementation Progress - October to December 2023	Chief Auditor	22/2/24
28 March 2024	Chair's Report	Chair	28/3/24
	Clarification Received on Queries Raised at Previous Meetings	Clerk to Committee	Not Required
	Interim Treasury Management Report 2023/24 – Quarter 4	Head of Accountancy (Chief Financial Officer)	28/3/24

Planned Report Date	Report Subject	Report by	Date Considered by Audit & Scrutiny Committee
28 March 2024 (Continued)	Strategic Risk Register and Risk Management Progress – Biannual Report	Chief Executive	28/3/24
	East Renfrewshire Council – Provisional External Annual Audit Plan 2023/24	External Auditor	28/3/24
	National External Audit Report - Local Government in Scotland - Financial Bulletin 2022-23	Clerk to Committee in Liaison with Head of Accountancy (Chief Financial Officer)	9/5/24 (See 2024/25 Work Plan)
	Internal Audit Strategic Plan 2024/25 – 2028/29	Chief Auditor	28/3/24

APPENDIX 2

Audit and Scrutiny Committee 2024/25 Work Plan

Planned Report Date	Report Subject	Report by	Date Considered by Audit & Scrutiny Committee
9 May 2024	Chair's Report	Chair	9/5/24
	Clarification Received on Queries Raised at Previous Meeting on Maintenance of Private Land	Clerk to Committee	9/5/24
	National External Audit Report - Local Government in Scotland - Financial Bulletin 2023-24 (See Note 3 Below)	Clerk to Committee in Liaison with Head of Accountancy (Chief Financial Officer)	9/5/24
	Internal Audit Plan 2023/24 – Implementation Progress – January to March 2024 (Quarter 4)	Chief Auditor	9/5/24
20 June 2024	Chair's Report	Chair	20/6/24
	Clarification Received on Queries Raised at Previous Meetings	Clerk to Committee	Not Required
	2023/24 Unaudited Annual Accounts	Head of Accountancy (Chief Financial Officer)	20/6/24
	Code of Corporate Governance	Director of Business Operations and Partnerships	20/6/24
	Consultancy Expenditure	Clerk to Committee in Liaison with Chief Procurement Officer	20/6/24

Planned Report Date	Report Subject	Report by	Date Considered by Audit & Scrutiny Committee
20 June 2024 (Continued)	Internal Audit Report on Payroll– Discussion with HR Manager on Issues Relating to Payroll System	Clerk in Liaison with HR Manager	20/6/24
	Audit and Scrutiny Committee 2023/24 and 2024/25 Work Plans	Clerk to Committee in liaison with appropriate senior officers	20/6/24
8 August 2024	Chair's Report	Chair	
	Clarification Received on Queries Raised at Previous Meetings (<i>If Required</i>)	Clerk to Committee	
	Annual Treasury Management Report 2023/24	Head of Accountancy (Chief Financial Officer)	
	Managing Absence – 2023/24 Annual Report	Director of Business Operations and Partnerships	
	Advantages and Disadvantages of Home Working	Director of Business Operations and Partnerships	
	National External Audit Report – Local Government Budgets 2024/25	Clerk in liaison with Head of Accountancy (Chief Financial Officer)	
	Internal Audit Plan 2024/25 - Implementation Progress - April to June 2024 (Quarter 1)	Chief Auditor	
	Internal Audit Charter	Chief Auditor	

Planned Report Date	Report Subject	Report by	Date Considered by Audit & Scrutiny Committee
26 September 2024	Chair's Report	Chair	
	Clarification Received on Queries Raised at Previous Meetings (If Required)	Clerk to Committee	
	Interim Treasury Management Report 2024/25 – Quarter 1	Head of Accountancy (Chief Financial Officer)	
	2023/24 Annual Accounts and Draft Annual Audit Report for East Renfrewshire Council	Head of Accountancy (Chief Financial Officer) and External Auditor	
	Managing the Risk of Fraud and Corruption - East Renfrewshire Council Fraud Response Statement 2023/24 (Including Audit Scotland Fraud and Irregularity Report 2023/24)	Chief Executive	
	Strategic Risk Register (SRR) and Risk Management Progress – Biannual Report and Presentation on Use of the SRR	Chief Executive	
	Local External Audit Report - Best Value Thematic Report - Workforce Innovation	External Auditor	
	Internal Audit Annual Report 2023/24	Chief Auditor	
	Audit and Scrutiny Committee Self-Evaluation – Proposed Approach (See Note 5)	Clerk to Committee	
21 November 2024	Chair's Report	Chair	
	Clarification Received on Queries Raised at Previous Meetings (If Required)	Clerk to Committee	

Planned Report Date	Report Subject	Report by	Date Considered by Audit & Scrutiny Committee
21 November 2024 (Continued)	Interim Treasury Management Report 2024/25 – Quarter 2	Head of Finance (Chief Financial Officer)	
	Summary of Early Retirement/ Redundancy Costs to 31 March 2024	Director of Business Operations and Partnerships	
	Internal Audit Plan 2024/25 – Implementation Progress – July to September 2024 (Quarter 2)	Chief Auditor	
January 2025 (Exact Date to be Confirmed)	Chair's Report	Chair	
	Clarification Received on Queries Raised at Previous Meetings (If Required)	Clerk to Committee	
	Interim Treasury Management Report 2024/25 – Quarter 3	Head of Finance (Chief Financial Officer)	
February 2025 (Exact Date to be Confirmed)	Chair's Report	Chair	
	Clarification Received on Queries Raised at Previous Meetings (If Required)	Clerk to Committee	
	Treasury Management Strategy 2025/26	Head of Finance (Chief Financial Officer)	
	Internal Audit Plan 2024/25 – Implementation Progress - October to December 2024 (Quarter 3)	Chief Auditor	

Planned Report Date	Report Subject	Report by	Date Considered by Audit & Scrutiny Committee
March 2025 (Exact Date to be Confirmed)	Chair's Report	Chair	
	Clarification Received on Queries Raised at Previous Meetings (If Required)	Clerk to Committee	
	Interim Treasury Management Report 2024/25 – Quarter 4	Head of Finance (Chief Financial Officer)	
	Strategic Risk Register and Risk Management Progress – Biannual Report	Chief Executive	
	East Renfrewshire Council – External Annual Audit Plan 2024/25	External Auditor	
	Internal Audit Strategic Plan 2025/26 – 2029/30	Chief Auditor	
	Audit and Scrutiny Committee Self-Evaluation – Outcome (See Note 5)	Clerk to Committee	

NOTES ON WORKPLAN

Note 1 (Meeting Dates)

The exact dates of the Committee meetings from January to March 2025 are subject to approval of the calendar of meetings by the Council in due course.

Note 2 (National External Audit Reports)

In due course, reference will be added to the Plan to further national External Audit reports, on which feedback is to be sought from officers, when the actual publication date is confirmed (see reference to Accounts Commission (AC) authored reports on Audit Scotland website: https://audit.scot/what-we-do/our-work-programme)

Note 3 (National External Audit Report - Local Government Overview - Local Government in Scotland; and National External Audit Report - Local Government in Scotland - Financial Bulletin)

Further to Note 2, Audit Scotland publishes a *Local Government Overview* annually. A significant range of topics is covered in such reports (which summarise conclusions of several Audit Scotland reports on which feedback is provided to the Committee), and some reports are submitted to the full Council which also comment on issues covered in these Overviews. Furthermore, identifying officer capacity to provide and collate a detailed response to this wideranging report can be challenging. Against this background and reflecting the approach taken regarding the 2023 Overview report, it is intended to consult Members of the Committee on which issues, by exception and if any, they consider feedback requires to be prepared for the Committee when the 2024 Overview is published.

It is intended to adopt the same approach regarding the Financial Bulletin published annually, given the wide range of issues covered within it.

Note 4 (Feedback Requested by Committee on Issues)

The position on feedback requested by the Committee on the following issues is as follows:-

- (1) On 23 November 2023, further to discussions on the Internal Audit Plan Progress Report, it was agreed to seek feedback from appropriate officers on the implementation of the recommendations within the Internal Audit Report on *Debtor Control* for submission to the Committee. It has recently been confirmed that the Chief Auditor will commence work on this issue in Quarter 1 of 2024-25, the outcome of which will be reported to the Committee as part of her normal reporting. It is now therefore intended to provide feedback to the Committee on that basis.
- (2) On 18 January 2024, further to discussions on the National External Audit Report on Adult Mental Health in Scotland, the Committee noted that the Head of Adult Services, Learning Disability & Recovery, would provide additional information for circulation to members of the Committee on referrals to GPs and the use of prescription medication to help address adult mental health issues. This will be provided on receipt.

Note 5 (Audit and Scrutiny Committee Self-Evaluation)

In June 2021, the Committee endorsed self-evaluation recommendations made by the Audit and Scrutiny Committee prior to the Local Government Elections that year. As reported previously, self-evaluations are considered useful by the Committee, such as for analysing performance, enhancing its own practices and identifying how it can support the work of the Internal Audit service for example. However, the Committee's view remains that progressing these as frequently as annually is neither a necessary nor efficient use of its limited time and resources.

In June 2022, when endorsing the recommendations made following the most recent self-evaluation, the Committee supported a mid-Administration and an end of Administration evaluation in future. It is intended to pursue the next self-evaluation towards the end of 2024 and start of 2025, reference to which has been included in the Committee's 2024/25 Work Plan.