### EAST RENFREWSHIRE COUNCIL

### 29 June 2022

Report by Director of Business Operations and Partnerships

COMMUNITY PLAN: ANNUAL PERFORMANCE REPORT 2021-22
FAIRER EAST REN: TRANSITION PLANS 2022-2023
LOCAL CHILD POVERTY ACTION REPORT: YEAR 4

#### **PURPOSE OF REPORT**

- 1. The purpose of this report is to provide the annual performance reports and action plans relevant to East Renfrewshire Community Planning Partnership. Specifically, these are:
  - The 2021-22 annual progress report on the Community Plan, including Fairer East Ren (Local Outcome Improvement Plan) and Locality Plans required under the Community Empowerment Act Scotland 2015 (Annex 1)
  - The proposed 2022-23 transition plans for Fairer East Ren (Local Outcome Improvement Plan) required under the Community Empowerment Act Scotland 2015 (Annex 2)
  - the fourth East Renfrewshire Local Child Poverty Action Report required under the Child Poverty Scotland Act 2017 (Annex 3)

### **RECOMMENDATIONS**

- 2. It is recommended that Council:
  - (a) Considers and approves the Community Plan Annual Progress Report for 2021-22 (Annex 1)
  - (b) Considers and approves the Fairer East Ren transition plans for 2022/2023 (Annex 2)
  - (c) Considers and approves the Local Child Poverty Action Report (Annex 3)

### **BACKGROUND AND CONTEXT**

- 3. East Renfrewshire's Community Planning Partnership comprises of key public bodies including the Council, NHS Greater Glasgow and Clyde, Police Scotland, Scottish Fire and Rescue Service, Scottish Enterprise alongside Voluntary Action East Renfrewshire (VAER) representing the Third Sector. The partnership works for and with communities with a focus on reducing inequalities.
- 4. The Community Empowerment (Scotland) Act 2015 introduced new duties on public bodies including the requirement for developing Local Outcome Improvement Plans on which Community Planning Partnerships must report progress annually. In East Renfrewshire we refer to these as our Fairer East Ren Plans, they are a layer of outcomes set to focus on the

greatest socioeconomic inequalities. Fairer East Ren sits within our Community Plan, which is the Community Planning Partnership's (CPP) 10-year vision for communities across the whole of East Renfrewshire.

- 5. The Child Poverty (Scotland) Act 2017 sets out ambitious targets for the Scottish Government to significantly reduce child poverty in Scotland by 2030. The Act also places a duty on health boards and local authorities to work together to develop, produce and deliver Local Child Poverty Action Reports (LCPARs). The reports are expected to represent a 'step change' in action to address child poverty locally, both describing the current excellent work underway in many areas and outlining plans for new and innovative efforts to tackle child poverty. The LCPAR is produced in partnership with the Health Board and there are agreed high level approaches which apply across all 6 NHSGGC local authorities. Where specific board level activity or actions are relevant to East Renfrewshire, this is referenced.
- 6. The Community Plan Annual Progress Report (Annex 1) highlights progress against the Community Plan indicators as well as progress against the Fairer East Ren delivery plans and Locality Plans. Key findings from this report include:

### Community Plan indicators

- Seven of the 18 Community Planning indicators are progressing in the intended direction of travel. These include factors such as: school leavers entering a positive destination, increases in qualifications achieved, crime levels and dwelling fires.
- Three indicators are increasing or decreasing against the intended direction of travel.
   This means they are performing less favourably than we would hope. There are some links between these three indicators: economic activity, working age population and median earnings. All of these aspects have seen a decline throughout the pandemic, but as noted above, data is showing early indications of economic recovery.
- Four indicators have shown little or no change in terms of progress over the past year.
- Three indicators have no up-to-date or available data, so we are unable to comment on progress at this time.

### Fairer East Ren

- The indicator data provides a mixed picture in terms of the socio-economic disadvantage over the past year and we acknowledge that there are a number of gaps and lags in relation to the available data. At this point it is challenging to fully understand the impact that the pandemic will have on poverty in East Renfrewshire.
- At the end of 2021, the Council commissioned Humanitarian Research¹ into the impact of the pandemic in East Renfrewshire focusing on four areas of harm- Direct Health Impacts; Indirect Health and Social Care Impacts; Societal, wellbeing and Quality of Life Impacts and Economic Impacts. This report identifies priority areas and will help to inform future planning of the Council and Community Planning Partnership. The findings showed that those who were experiencing poverty before the pandemic were likely to have seen this worsened, and that those who were previously 'just about managing' were likely to have moved into poverty. Further, there has been a change in the profile of those households requiring financial wellbeing support, with more inwork residents and more residents in 'traditionally affluent areas'.
- The findings of this study will continue to inform the Fairer East Ren plans going forward.

2

<sup>&</sup>lt;sup>1</sup> https://www.eastrenfrewshire.gov.uk/covid-19-impact-report

- 7. The Fairer East Ren transition plans (Annex 2) outline the intended delivery plans for 2022/2023. It should be noted that these only show slight amends against the previous plans. The Fairer East Ren plans were reviewed in early 2021 and partners agreed that a transitional Fairer East Ren Plan was required for 2021/2022 while communities and services were recovering from the impact of Covid-19. There have been minimal changes for 2022/2023 as we take an opportunity to review our strategic planning approach and work with the incoming administration on priorities for post-pandemic recovery and the cost of living crisis.
- 8. The Local Child Poverty Action Report (Annex 3) intends to highlight the key areas of progress between April 2021 and March 2022 to tackle the drivers of poverty, as well as identify the future actions planned for April 2022 and beyond. It also notes actions taken to mitigate the impacts for those families experiencing poverty. Key findings of note from this report include:

### **Employment**

- Increase in the number of Living Wage accredited employers in East Renfrewshire over the past year. Work in this area will continue in 2022 and beyond.
- Early indications that unemployment rates are beginning to recover. Work on the Parental Employability Support Fund (PESF) will continue to support parents to gain and progress within employment in 2022 and beyond.
- Participation rates for 16–19-year-olds remain high, with almost all young people participating in learning, training, or employment.

### Social Security

- Slight decrease in the number of families accessing financial wellbeing advice and support from the Money Advice and Rights Team (MART) but this is still around a third higher than the pre-pandemic numbers. We intend to respond to projected demand increases, caused by cost-of-living crisis, by providing debt and benefit advice, increased referral pathways and producing digital self-service guides.
- Scottish Welfare Fund applications have increased by around a third this year. It is anticipated that demand on SWF will continue to remain higher than pre-pandemic level for some years to come, which will have budgetary implications.

### Costs of Living

- All eligible 3 and 4 year-olds are registered for their funded early learning and childcare
  place in 2021, providing parents with affordable childcare options to enhance their
  employment opportunities. From 2022 onwards, we will work to provide a hot meal to
  all eligible children attending and East Renfrewshire Early Learning and Childcare
  setting, irrespective of their attendance pattern.
- 12 of our schools have undertaken audits of the cost of the school day over the last year. The revised policy places increased emphasis on the importance of reducing the cost of uniform to families and stipulates that all school uniforms must be able to be purchased within the total amount of the school clothing grant (£120 per primary school pupil and £150 per secondary school pupil).
- 9. This item reflects the work and performance of the Community Planning Partnership. Council Performance is presented in a separate paper considered for this meeting called the Strategic End Year Council Performance Report 2021/2022.

### **FINANCE & EFFICIENCY**

10. There are no specific financial implications arising from this report.

#### CONSULTATION

- 11. Community engagement and participation is integral to the success of the Community Plan, including Fairer East Ren. The key audience for this progress report and plans is our local residents and community groups therefore the content has been designed to be meaningful to them.
- 12. As part of the Humanitarian research into the impact of Covid-19, interviews and consultations were conducted with residents, community groups, businesses and service providers to highlight key priorities and needs that will inform future planning
- 13. The case studies in each of the progress reports demonstrate some of the broad range of work that is delivering the outcomes contained in these plans. Case studies have been developed in consultation with staff, partners and members of the community.

#### **PARTNERSHIP WORKING**

- 14. The Community Planning Partnership is responsible for the Community Plan, including Fairer East Ren therefore a partnership approach is essential to developing and delivering the outcomes in the plans. To comply with governance arrangements, Community Planning Partners have had the opportunity to review and contribute to the progress report and plans. The progress report and plans will be shared to the Community Planning Board meeting later this year.
- 15. The case studies contained within the annexes demonstrate where partnership working has successfully achieved positive outcomes for our communities

### **IMPLICATIONS OF REPORT**

- 16. As this report is primarily a progress and performance update, there are no particular implications in terms of staffing, property, legal, IT, equalities or sustainability. Each of these issues has been mainstreamed through service plans and equality impact assessments carried out where appropriate.
- 17. A full-scale Equality Fairness and Right Impact Assessment (EFRIA) of the Community Plan and ODP was completed in 2021 to ascertain and address any potential equality issues. As the Community Plan is a high-level strategic document, the expectation continues to be that other plans and strategies will also undertake impact assessments where relevant.

### **CONCLUSION**

18. This report details the successful partnership working which has taken place over the past year in delivering against our Community Planning outcomes during an exceptionally challenging year. It also identifies the need for us to review the most critical activities to ensure we support the most vulnerable residents in the immediate future and beyond. Through these plans all local public sector partners are committed to making East Renfrewshire the best place to live and work.

#### **RECOMMENDATIONS/...**

### **RECOMMENDATIONS**

- 19. It is recommended that Council:
  - (a) Considers and approves the Community Plan Annual Progress Report for 2021-22 (Annex 1)
  - (b) Considers and approves the Fairer East Ren transition plans for 2022 onwards (Annex 2)
  - (c) Considers and approves the Local Child Poverty Action Report (Annex 3)

### June 2022

Louise Pringle, Director of Business, Operations and Partnerships

Councillor Owen O'Donnell, Leader of the Council

### **REPORT AUTHORS**

Claire Coburn, Strategic Services Lead, <a href="mailto:claire.coburn@eastrenfrewshire.gov.uk">claire.coburn@eastrenfrewshire.gov.uk</a> and Christine Cairns, Strategic Services Officer, <a href="mailto:Christine.cairns@eastrenfrewshire.gov.uk">Christine.cairns@eastrenfrewshire.gov.uk</a>

### **BACKGROUND PAPERS**

• Community Plan, including Fairer East Ren: https://www.eastrenfrewshire.gov.uk/community-planning-partnership





Community Planning and Fairer East Ren: Annual Report 2021-2022

## Contents

Executive Summary	3
Introduction	4
About East Renfrewshire Community Planning Partnership (CPP)	5
Our Community Planning Priorities	5
Data Summary	6
Strategic Priority 1: Early Years and Vulnerable Young People	7
Community Plan Indicators	8
Fairer East Ren Progress	10
Snapshot of success in 2021-22	13
Strategic Priority 2: Learning, Life and Work	15
Community Plan Indicators	16
Fairer East Ren progress	17
Snapshot of success in 2021-22	19
Strategic Priority 3: Economy and Environment	21
Community Plan Indicators	22
Snapshot of success 2021-22	24
Strategic Priority 4: Safe, Supportive Communities	25
Community Plan Indicators	26
Fairer East Ren Progress	27
Snapshot of success 2021-22	28
Strategic Priority 5: Older people and People with Long Term Conditions	32
Community Plan indicators	33
Fairer East Ren Progress	34
Snapshot of success 2021-22	35
Locality Planning in Auchenback, Barrhead, Neilston and Thornliebank	37
Next steps	39

### **Executive Summary**

The following report summarises where key progress has been made under the Community Planning and Fairer East Ren outcomes, and identifies areas where ongoing attention and action is required.

### **Outcome 1: Early Years and Vulnerable Young People**

There has been no change to performance on these indicators this year. Three indicators have remained the same: male life expectancy at birth, female life expectancy at birth and child poverty. Where data is available, East Renfrewshire indicators generally remain favourable against the national average.

### Fairer East Ren outcome: Child poverty in East Renfrewshire is reduced

There has been positive progress in relation to the number of Real Living Wage employers; the unemployment rate; children and young people participation rate; and uptake of funded early learning and childcare. There has been a slight decrease in the number of families requiring financial wellbeing advice over the past year, but demand remains significantly higher than the pre-pandemic level.

#### **Outcome 2: Learning, Life and Work**

There has been an increase in the number of school leavers entering a positive destination, and this remains comparatively high against the national average. However, there has been a decline in the percentage of the population who are economically active, and this compares unfavourably to the national level.

# Fairer East Ren: Residents have the right skills, learning opportunities and confidence to secure and sustain work

There has been an increase in the percentage of workless households and a decrease in the percentage of working age in employment; both of which are likely to mean more socioeconomic disadvantage. However, there has been an increase in S4 pupil achievement and a reduction in 16–19-year-old unemployment so this provides a positive prospect for the future.

#### **Outcome 3: Economy and Environment**

Three indicators show positive progress whilst three others show negative progress in relation to this outcome. The past year has seen an increase in qualifications; increased business survival rates; and reduced carbon dioxide emissions; and all of these compare favourably to the national levels. However, we have seen a reduction in the percentage of population of working age; a reduction in the satisfaction with East Renfrewshire as a place to live and a reduction in median earnings.

### Fairer East Ren: East Renfrewshire's transport links are accessible, attractive and seamless

There are currently no measures in place to monitor progress in this area.

### **Outcome 4: Safe, Supportive Communities**

The past year has seen a reduction in the number of crimes and a reduction in the number of dwelling fires. Both levels compare favourably to the national average.

### Fairer East Ren: Residents' mental health and wellbeing is improved

There has been a decline in the percentage of adults who have a strong sense of belonging to their community and who have someone they can rely on for help since the last measure (2 years ago).

### **Outcome 5: Older people and people with Long Term Conditions**

Male life expectancy at 75 years has remained steady over the past year, while female life expectancy, at 75 years, has increased since last estimate. Both are higher than the national average.

### Fairer East Ren: Residents are safe and more socially connected with their communities

The number of 'Confidence at Home' packages (designed to keep residents safe from predatory fraudsters) has increased. However, less positively, we have seen an increase in domestic abuse and also public nuisance calls over the past year.

### Introduction

The East Renfrewshire Community Plan sets out how local services work together to create stronger and fairer communities together with the people of East Renfrewshire.

The Community Plan (2018-28) reflects residents' top priorities and serves as the main strategic document for the East Renfrewshire Community Planning Partnership (CPP). The Plan also includes Fairer East Ren — our Local Outcomes Improvement Plan - as required by the Community Empowerment Act. Fairer East Ren focuses on reducing inequality of outcome across groups and communities.

This is the fourth annual report on progress made towards the outcomes and shows some of the improvements that have been achieved. The report is structured around our five strategic priorities. For each priority, there is key performance data and progress updates on partnership delivery against Fairer East Ren outcomes.

While East Renfrewshire has much to celebrate in terms of life expectancy and longevity, educational attainment and average household incomes; the cost-of-living crisis is beginning to take its toll with uptake rates for benefits, Scottish Welfare Fund and Money Advice support rising. The pandemic has had a lasting impact in terms of wellbeing, isolation and employment meaning it's more important than ever to have a Community Planning Partnership approach to reducing socio-economic inequality in East Renfrewshire.

This report demonstrates the commitment of the CPP towards achieving the vision of making East Renfrewshire:

### an attractive and thriving place to grow up, work, visit, raise a family and enjoy later life

It reflects actions taken in 2021-22, building on the significant partnership working carried out in response to the Covid-19 pandemic. It focuses on recovery and renewal, building back better in line with our vision.

### About East Renfrewshire Community Planning Partnership (CPP)

These are our community planning partners:

- East Renfrewshire Council
- NHS Greater Glasgow and Clyde
- Police Scotland
- Scottish Fire and Rescue Service
- Scottish Enterprise
- Department for Work and Pensions
- East Renfrewshire Culture and Leisure Trust
- East Renfrewshire Integration joint board (Health and Social Care Partnership)
- Skills Development Scotland
- Strathclyde Partnership for Transport
- Voluntary Action East Renfrewshire
- West College Scotland

### **Our Community Planning Priorities**

The Community Plan is structured around five strategic priorities:

- 1. Early Years and Vulnerable Young People
- 2. Learning, Life and Work
- 3. Economy and Environment
- 4. Safe, Supportive Communities
- 5. Older People and People with Long Term Conditions

The five Fairer East Ren outcomes below are focused on tackling inequality. These outcomes were determined following extensive community engagement and informed by our local socioeconomic data and evidence of local need.

- 1. Child poverty in East Renfrewshire is reduced
- 2. Residents have the right skills, learning opportunities and confidence to secure and sustain work
- 3. East Renfrewshire's transport links are accessible, attractive, and seamless
- 4. Residents' mental health and wellbeing is improved
- 5. Residents are safe and more socially connected with their communities

## **Data Summary**

Community Plan indicators	Number of	Number of	Number of	Number of
	indicators	indicators	indicators	indicators
	increasing or	increasing or	remaining the	with no
	decreasing <u>as</u>	decreasing against	same or	trend data
	intended over the	intended direction	changing by less	available
	last year	of travel over the	than 0.5%	
		last year		
	11	11		
Outcome 1: Early Years and Vulnerable Young People	0	0	3	2
Outcome 2: Learning, Life and Work	1	1	0	0
Outcome 3: Economy and Environment	3	3	0	0
Outcome 4: Safe, Supportive Communities	2	0	0	1
Outcome 5: Older people and people with Long Term conditions	1	0	1	0
TOTAL	7	3	4	3

### Key:

East Renfrewshire's performance significantly exceeds Scottish level performance	
East Renfrewshire's performance is similar to the Scottish level performance	
East Renfrewshire's performance compares unfavourably to Scottish level performance	
No Scottish comparison data available	UNAVAILABLE
Not appropriate to compare	N/A

### Benchmarking:

As well as comparing to Scotland, East
Renfrewshire's performance is benchmarked
with local authorities with similar
demographic characteristics, referred to in
this report as the "Family Group". These are:
Aberdeen City
Aberdeenshire
City of Edinburgh
East Dunbartonshire
East Renfrewshire
Orkney Islands
Perth and Kinross
Shetland Islands

## Strategic Priority 1: Early Years and Vulnerable Young People



The outcome we want is...

All children in East Renfrewshire experience a stable and secure childhood and succeed

Our steps along the way to achieving this are...

- Child poverty in East Renfrewshire is reduced\*
- Parents provide a safe, healthy and nurturing environment for their families
- Children and young people are cared for, protected and their wellbeing is safeguarded

<sup>\*</sup>Fairer East Ren outcome

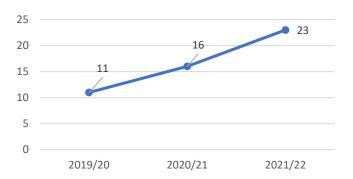
## Community Plan Indicators

Indicator	Rationale for inclusion	Source	ERC Baseline	Aim to Maximise (♠) or Minimise (♥)	Direction of travel over the last year	ERC Performance against Scotland	Comments
Male life expectancy at birth	This indicator provides an estimate of the age a baby boy born in East Renfrewshire today can expect to live to, based on mortality rates at the time.	National Records of Scotland	<b>80.5</b> (Year 2015-17)	1	<b>***</b>		Consistently above the national average
Female life expectancy at birth	Provides an estimate of the age a baby girl born in East Renfrewshire today can expect to live to, based on mortality rates at the time.	National Records of Scotland	<b>83.7</b> (Year 2015-17)	1	<b>***</b>		Consistently above the national average
Healthy birthweight (singleton babies) *CPOP Indicator	Birth weight that is not within normal ranges (between 2.5 kg and 4 kg) has a strong association with poor health outcomes in infancy, childhood and across the whole life	NHS ISD	89.9% (Year 2015/16)	1	No new data available		East Renfrewshire's rate of healthy birth weight is higher than the national average.

	diabetes and coronary heart disease.						
Children and Young People Dependency Ratio	This is the ratio of children and young people aged 0-15 to the working age population (age 16-64). Data is shown as the proportion of dependents per 100 working-age population.	National Records of Scotland population estimates data	33.9 (For every 100 people aged 16- 64 there are 33.9 children and young people) (Year 2019)	N/A	No new data available	N/A	No new data available
Children living in poverty	The is the percentage of children living in relative poverty (as per Scottish Government definition) before housing costs are taken into consideration	End Child Poverty annual data	16% (2021 published data)	1	<b>***</b>		Delay with 2022 data publication

### Fairer East Ren Progress

### Real Living Wage employers in East Renfrewshire



Source: Number of real Living Wage accredited employers: Living Wage Scotland 2022.

East Renfrewshire Council, Business Gateway East Renfrewshire and Living Wage Scotland worked in partnership to promote Living Wage accreditation to employers based in East Renfrewshire. The Economic Development team will continue to promote and pay for this initiative in 2022/23.

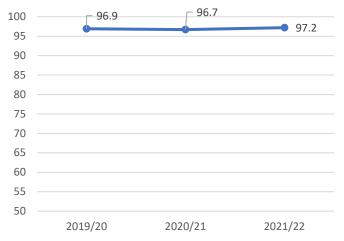
### Working age unemployment level (%)



Source: %age of economically inactive residents who want a job: NOMIS Data source timeframe Jan-Dec.

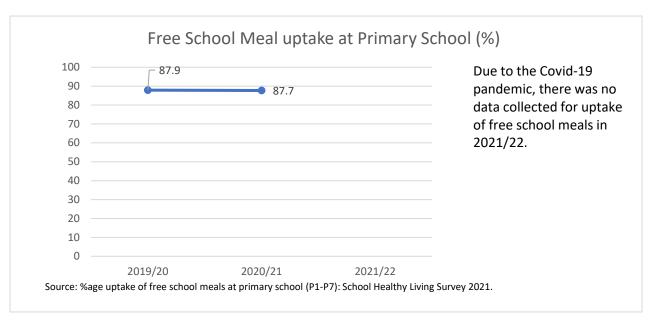
17.1% represents 2,500 of the population of East Renfrewshire. 19.6% for the national level. There has been a slight decrease in the % of economically inactive residents who want a job. This is largely due to impacts of Covid on the local economy. Work EastRen and employability partners will continue to promote and engage with local residents who are seeking employment.

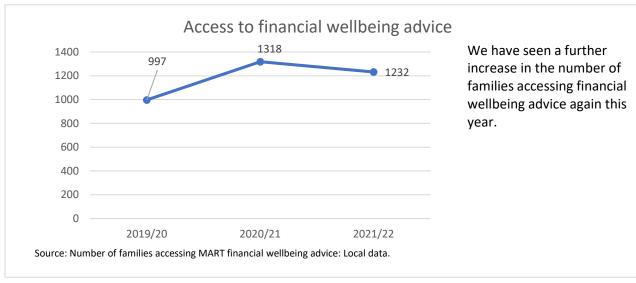
### Children and young people participation level (%)

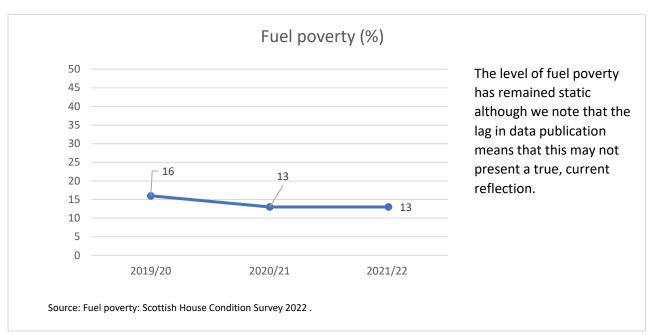


East Renfrewshire continues to perform well against % age of 16-19 In year olds participating in learning, training or employment. The highest participation rate was in East Renfrewshire (97.2%) which increased by 0.4 pp from 2020.

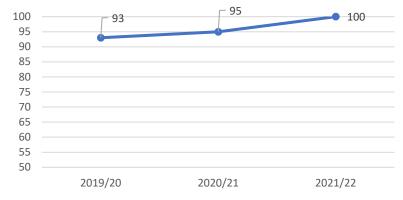
Source: %age of 16-19 year olds participating in learning, training or employment: SDS Annual Participation Measure Report .











All eligible 3 and 4 year olds are registered for their funded early learning and childcare place in 2021 which is a great achievement and should provide parents with affordable childcare options to enhance their employment opportunities.

Source: % age of 3 & 4 year olds registered for funded early learning and childcare Dec 2022: Scottish Government Schools.

### Snapshot of success in 2021-22

• The Work EastRen team continue to deliver the Scottish Government funded Parental Employability Support Fund (PESF). The PESF is collaboratively managed by Scottish and Local Government, providing dedicated support for low -income families. To date the Work EastRen team have registered 38 clients with 16 moving into employment and 6 who have entered into further vocational training. Those registered on the programme also have financial support with travel to



work and interview clothing, as well as individual financial inclusion support.

- Between April 2021 and March 2022, the Money Advice and Rights Team (MART) worked with 1232 families with children and generated income of £852,000. In total MART assisted 3420 clients and generated income of £5,600,000.
- East Renfrewshire Citizens Advice Bureau provided assistance to 1141 families within the Child Poverty key groups, including assistance for 248 families who experienced a family breakdown, 37 parents seeking maintenance from a non-resident parent, and 27 application for pregnancy and baby payments.
- We administered Family Bridging payments on behalf of Scottish Government and also provided additional 'top-up' payments from Humanitarian Support funding. £948,000 of Family Bridging Payments were made during 2021/22 (during summer, autumn, winter and spring). These payments supported around 1,700 school pupils. Free School Meal payments of £93,000 were also made, replacing the voucher scheme which had been used previously. Two "top up" payments were made during the Winter/Spring from Humanitarian funding, with an additional £84,000 supporting pupils receiving Free School Meals and a further £78,000 supporting 500 pupils receiving Clothing Grants only.
- Throughout 2021-22, we operated a discretionary grant aimed at low-income households
  affected by the pandemic. Approximately £83,000 was paid to 390 households, 186 of which
  were families with children.
- East Renfrewshire Council has employed an Energy Cost Advisor to provide holistic advice and support to households facing energy poverty. The support includes reviewing bills and tariffs; switching suppliers; applying for grants; wiping out debts from pre-pay meters; reducing customer's payments; and helping people to get back on supply. The service started in October 2021 and the Energy Cost Advisor has helped over 40 households saving them approximately £10,000.



• East Renfrewshire Citizens' Advice Bureau (ERCAB) worked in partnership with Barrhead Housing Association and East Renfrewshire Council to provide a **fuel support scheme** to help households with gas and electricity costs. Payments were made to households to support them with the weekly or monthly energy costs, and also as one-off payments to manage any energy debt. The scheme ran between June 2020 and March 2022 and during that time over **350 households have been supported**, with approximately **£100,000** being paid out.

- East Renfrewshire Citizen's Advice Bureau (ERCAB) is one of six bureaus in the country participating in a Scottish Government pilot aimed at eradicating the need for foodbanks. As part of this pilot, ERCAB has been providing shopping cards in place of referrals to the Foodbank, whilst also providing access to emergency income, money advice and wider holistic support services. We have issued £40,000 worth of vouchers to over 600 households with children; 1360 children reached in total.
- 12 schools across the authority area have worked in partnership with the Education
  department since May 2021 to audit the cost of the school day. The revised policy places
  increased emphasis on the importance of reducing the cost of uniform to families and
  stipulates that all school uniforms must be able to be purchased within the total amount of
  the school clothing grant.
- During Summer 2021, we provided a range of Get into Summer activities which were planned and delivered in partnership between Education, Community Learning and Development, Culture and Leisure Trust, Social Work and East Renfrewshire Carers Centre. In total over 2200 children and young people had first-hand experience of Get Into Summer activities. Many other family members, in particular parents and carers, will have benefitted through removing the need for them to provide childcare and lunch.



 The Community Learning and Development (CLD) team continued to provide targeted building based support to young people who were most isolated and vulnerable, including those with additional support needs, those from the LGBTi community, young parents and those who struggled to re-engage with formal education and learning.

## Strategic Priority 2: Learning, Life and Work



The outcome we want is...

East Renfrewshire residents are healthy and active and have the skills for learning, life and work

Our steps along the way to achieving this are...

- Residents have the right skills, learning opportunities and confidence to secure and sustain work\*
- Children and young people are included
- Children and young people raise their educational attainment and develop the skills they need
- Residents are as healthy and active as possible

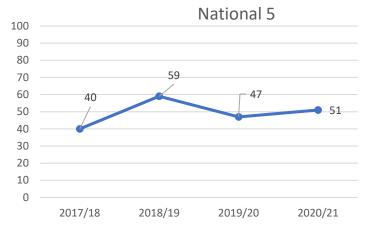
<sup>\*</sup>Fairer East Ren outcome

## Community Plan Indicators

			Learning,	Life and Work			
Indicator	Rationale for inclusion	Source	ERC Baseline	Aim to Maximise (♠) or Minimise (♥)	Direction of travel over the last year	ERC Performance against Scotland	Comments
% of School Leavers in a Positive Destination *CPOP Indicator	To help raise attainment and support school improvement, information is gathered annually on the attainment and destinations of school leavers across Scotland. East Renfrewshire generally has high levels of positive School Leaver Destinations. This will now be tracked rather than setting targets against this.	Scottish Government	<b>96.6%</b> (Year 2016/17)	1			2021 saw an increase of 1.2 percentage points and compares favourably with the Scottish average of 95.5%.
% of East Renfrewshire' s population who are economically active	Proportion of 16-64 year olds in employment or actively seeking employment. East Renfrewshire requires an active working age population to provide the goods and services demanded by our residents.	NOMIS, Annual Population Survey	<b>75.9%</b> (Year 2018)	1	1		In 2021 there was a decrease of 4.1 percentage points from the previous year and 3.7 percentage points lower than the Scottish average of 76.2%.  These numbers are estimates based on a sample survey (Annual Population Survey data). True values will lie between + or - 3% of the quoted figure.

### Fairer East Ren progress





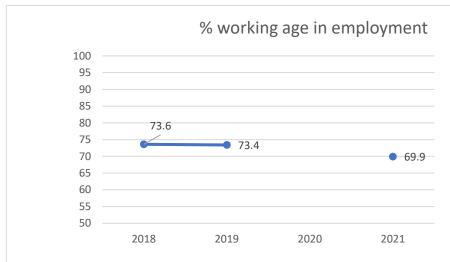
2021 saw an increase from the previous year of 8 percentage points. This data was sourced locally and as such there is no national comparison.

Source: %age of pupils entitled to free school meals that achieved 5+ awards at National 5: Education local data.



There was an increase in 2021 and this indicator remains above the Scottish average of 18.1%.

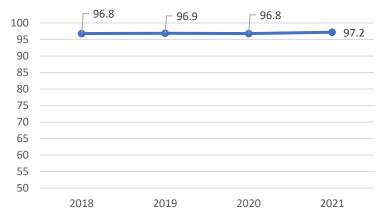
Source: %age of households that are workless: NOMIS Statistics. Data source timeframe Jan-Dec.



There was a decrease of 3.5% of the latest 2019 data. This indicator remains below the Scottish average of 73.1.

Source: Employment rate - aged 16-64: Improvement Service Statistics. Data source timeframe Jan-Dec.

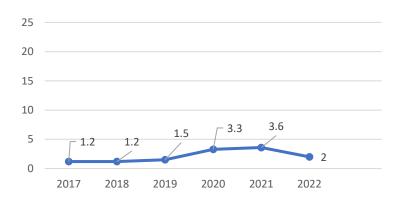




There was an increase of 0.4% in the last year. This indicator remains above the Scottish average of 92.1.

Source: Annual Participation Measure: Skills Development Scotland (SDS). Data source timeframe Jan-Dec.

### % 16-19 year olds claiming out of work benefits



There has been a decrease in the last year of 1.6 percentage points, and is below the Scottish average of 3.8%.

Source: 16-19 year old Claimant Count: Skills Development Scotland (SDS). Data source timeframe Jan-Dec.

### Snapshot of success in 2021-22

 The Work EastRen team, Local Employability Partnership and employability partners have continued to work in partnership to promote and deliver sustainable pathways into employment for local residents.



- Employability partners have been able to access the Young Person's Guarantee and No One Left Behind funding to deliver a wider range of services aimed at getting 16–24-year-olds into vocational training/sustainable employment. Activity has included childcare, modern apprenticeships, care experienced young people, additional support needs and Positive Pathways programme. We have supported more than 190 young people through a range of provisions offered internally and through our third sector providers locally. 43 young people have started employment, 26 have started Modern Apprenticeships and 15 have entered further educations.
- The Work EastRen team also delivered employability support to those at risk from redundancy via the Partnership Action for Continuing Employment (PACE) programme. The PACE Client Adviser supported 15 people who had been made redundant during Covid, with 9 progressing to further employment. Training courses were also delivered to help those with criminal convictions into employment; this supported 5 clients and this support is ongoing. The Work EastRen team has continued to provide specialised employability support to the Syrian community. The Refugee Client Advisor worked with a caseload of 20 clients from Syria supporting them with a range of training, volunteering and employment opportunities.




- DYW (Developing the Young Workforce) School Co-ordinators continue to co-ordinate work related and work-based learning; collaborate with employers to develop the curriculum offer and progress the development of learner pathways, establish employers and school partnerships. An employer networking brunch took place with the aim to ensure every school will have an effective and sustainable partnership with at least one employer, and to strengthen links between education and employers.
- Membership of the Local Employability Partnership groups has been extended to include East
  Renfrewshire Chamber of Commerce, Business Gateway East Renfrewshire, and Include Me
   Through the Young Persons Guarantee funding, Include Me 2 provide dedicated and
  specialised employability support for those residents with additional support needs. The
  programme provides a range of individual and small group approaches to help develop the
  skills, confidence, awareness and understanding to reach a positive destination in the young
  person's employment journey.
- Significant resources have been awarded by the Scottish Government's No One Left Behind
  and Young Person's Guarantee Programme and in particular, employer recruitment
  incentives (ERI). Individuals (including graduates) are eligible for ERI support if they are
  unemployed (or on a paid work experience programme) and if they meet certain criteria. We
  have supported 15 employment recruitment incentives aimed at young people with a range
  of local employers. Employment has included: hairdressing, green keeping, child minding,

administration, social media, floor laying, heating engineering, support working for a third sector organisation and welding. In addition, a further 6 'all age' ERIs were supported.

- Funding was also secured to help deliver the **Kickstart programme** via DWP, **creating new jobs for 16-24 year olds on Universal Credit** who are **at risk of long term unemployment.** Young people can enter a work placement with an employer and the UK Government pays them 6 months minimum wage. We supported 38 Kickstart placements during 2020/21.
- The Council's Economic Development team continues to promote its grants and loans programme to local businesses, while the Business Gateway team continues to support new and existing business in ER. The Economic Development team has been responsible for the processing and payment of various Covid business grant programmes since March 2020. To date the team has processed over £22m in grant payments.
- The Council's Economic Development team, Business Gateway East Renfrewshire and local employability partners continue to encourage local employers to adopt Fair Work practices. Business development grant applications to the Council requires applicants to demonstrate how they have adopted Fair Work practices. The Work EastRen team does not advertise or put forward clients for any zero hour contracts and works with clients to access living wage jobs. The Council's Economic Development and Business Gateway teams offered funding to help employers pay their staff the real Living Wage.
- Through the Parental Employability Support Fund (PESF), the Council has been allocated Scottish Government budget to support parents in employment and at risk of in-work poverty. In partnership with DWP, Skills Development Scotland and the Third Sector interface, the Council developed a model exclusively focusing on providing in-work support. This will address all barriers to work including lack of skills, experience, health support, money advice and childcare access. To date the team have registered 38 clients with 16 moving into employment and 6 who have entered into further vocational training.
- The CLD team delivered a range of wider accreditation opportunities for our young people including; Duke of Edinburgh, Junior Awards Scheme for Schools (ASDAN), Dynamic Youth Awards and SQA Personal Development.

## Strategic Priority 3: Economy and Environment



The outcome we want is...

East Renfrewshire is a thriving attractive and sustainable place for business and residents

Our steps along the way to achieving this are...

- East Renfrewshire's transport links are accessible, attractive and seamless\*
- East Renfrewshire is a thriving place to invest and for businesses to grow
- East Renfrewshire is an attractive place to live with a good physical environment
- East Renfrewshire is a great place to visit
- East Renfrewshire is environmentally sustainable

<sup>\*</sup>Fairer East Ren outcome

## Community Plan Indicators

			Economy a	nd Environmen	<u>t</u>		
Indicator	Rationale for inclusion	Source	ERC Baseline	Aim to Maximise (♠) or Minimise (♥)	Direction of travel over the last year	ERC Performance against Scotland	Comments
% of adult population with qualifications at NVQ level 4 (HND/Degree) and above	Gives an indication of how skilled our working age population is.	NOMIS, Annual Population Survey	<b>54.6%</b> (Year 2018)	1	1		The current rate of 63.6% is higher than the Scottish average of 50.1%.  These numbers are estimates based on a sample survey (Annual Population Survey data). True values will lie between + or – 3.9% of the quoted figure.
% of population aged 16-64	East Renfrewshire relies on its working age population to contribute to the production of the local economy as well as providing vital services for our children, young people and older people.	NOMIS, Annual Population Survey	<b>59.8%</b> (Year 2018)	1	1		The working age population has slowly been decreasing over the last few years and the latest figure of 59.3% is lower than the Scottish average of 63.9%.
% of residents who are satisfied or very satisfied with East Renfrewshire	Gives a general sense as to how residents feel about living in the East Renfrewshire area.	Citizens Panel	94% (Year 2018)	1	1	N/A	Satisfaction remains high although a slight decrease may be as a result of the Covid-19 pandemic.  As the Citizens Panel survey is bespoke to East Renfrewshire,

as a place to live						there are no national comparisons available.
Business Survival Rates	A ratio of the number of businesses still trading after 3 years against the number of new business set up at the same time	Scottish Government	<b>60.29</b> (Year 2014)	1	1	The 3-Year business survival rate for 2017 is 57.6, i.e. 57.6% of businesses that were 'born' in 2017 were still active in 2020.
Median Earnings for residents living in the East Renfrewshire area who are employed *CPOP	Provides a measure of median earnings for full-time workers who are resident in the area.	Office for National Statistics – Annual Survey of Hours and Earnings	£590.70 (Provisional figure for Year 2017/18)	1	1	The current median earnings has reduced to £809.40 but is still significantly higher than the Scottish average of £622.
Carbon Dioxide (CO2) Emissions per Resident *CPOP Indicator	In recent years, increasing emphasis has been placed on the role of regional bodies and local government in contributing to energy efficiency improvements, and reductions in carbon dioxide emissions.	Department for Business, Energy & Industrial Strategy	<b>4.6</b> (Year 2015-16)	1		The number of CO2 emissions per resident has been decreasing steadily since 2015.

### Snapshot of success 2021-22

#### **Community Transport**

The Community Hub established a Vaccination Centre Volunteer Transport Network to provide local residents with information on all available transport options for travel to and from local vaccination centres, including the offer of volunteer drivers providing a transport service. Although the service was not as busy as original estimates predicted, it did illustrate a working model that could be pursued for future Community Transport provision.

The Community Hub (including Talking Points) received **28 calls** regarding transport issues from residents seeking to attend activities in the area or to access community services. Almost one third of these calls were from Newton Mearns residents. After further consultation, a number of these calls resulted in residents organising their own transport. However, Alzheimer Scotland was able to provide transport solutions for their activities. The Hub has also signposted 17 calls to CTER for medical appointments and two calls for *Driving Miss Daisy* (a local social enterprise).



Following completion of two transport studies just before the outbreak of Covid-19 (including one on **community transport**), a Transport Delivery Plan was scheduled to be developed based on the key issues, recommendations and actions from the studies. As a reminder, some of the key issues which were identified were:

- Anticipated population growth and ageing population
- Reducing inequality
- Sustainability to minimise car use
- Routes in and around the area

Due to the focus over the past year on the response to Covid-19, the Transport Delivery Plan has not yet been produced. Confidence in using particular modes of transport have been impacted and certain groups are faced with decisions based on risk of health. Disadvantaged and low income groups may not have any choice and will require to use the same modes – regardless of social distancing or fare increases due to falling passenger numbers. This may increase the gap between those that have options and those that don't.

Moving forward, the Plan will now need to take cognisance of a shifting landscape due to the pandemic and the changes that this will have on travel patterns – both short-term and long-term.

#### **Climate Action**

The CLD team secured funding which was distributed by Youthlink to provide support to young **Climate Change Ambassadors**. As a result, the 'Go Green' group has been formed to create a longer-term, embedded offer for climate action and sustainable education programmes through youth work.

## Strategic Priority 4: Safe, Supportive Communities



The outcome we want is...

### East Renfrewshire residents are safe and live in supportive communities

Our steps along the way to achieving this are...

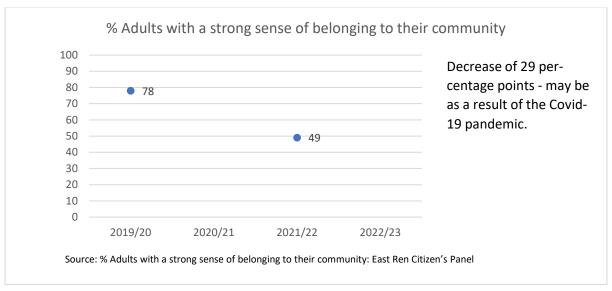
- Residents' mental health and wellbeing is improved\*
- Residents live in safe communities with low levels of crime and anti-social behaviour
- Residents are protected from harm and abuse and public protection is safeguarded
- Residents live in communities that are strong, self-sufficient and resilient
- Residents are protected from drug and alcohol related harm

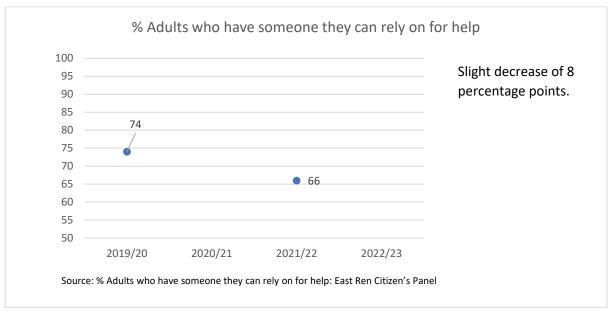
<sup>\*</sup>Fairer East Ren outcome

## Community Plan Indicators

			Safe, Supporti	ve Communiti	es		
Indicator	Rationale for inclusion	Source	ERC Baseline	Aim to Maximise  (1) or Minimise  (1)	Direction of travel over the last year	ERC Performance against Scotland	Comments
Number of crimes per 10,000 population *CPOP Indicator	Measure of crimes taking place in the area, indicating how safe the area is to live in.	Scottish Government (Police Scotland)	<b>262</b> (Year 2017-18)	•	1		Decrease of 7 crimes per 10,000 population
Number of dwelling fires per 100,000 population *CPOP Indicator	Seeks to establish the number of deliberate fires and the work of Scottish Fire and Rescue within the CPP in reducing deliberate fires. Also supports the work of SFR education communities and making residents safer from the risks of accidental fires.	Scottish Fire and Rescue (data provided to the CPOP)	68 (Year 2016-17)	1			This figure has decreased from the previous year, having seen a significant spike in 2019/20.
% of residents who feel crime in ERC has increased over the last two years	Perception measure of rates of local crime from East Renfrewshire residents.	Citizens' Panel	29%	1	No new data available	N/A	Bespoke to East Renfrewshire.

### Fairer East Ren Progress





<sup>2020/21</sup> data missing due to pandemic therefore not shown in chart

### Snapshot of success 2021-22

While many of the groups and clubs which had positively impacted on residents' mental health and wellbeing pre-pandemic have still not been able to re-start face-to-face, there have still been some key successes to report.

- Nine health walks have been offered across East Renfrewshire, supported by 14 volunteers. Between October 2021 and March 2022, 19 new walk members registered, with an average of 70 regular walkers meeting every week. Six Strength & Balance classes also started for people who were inactive during the pandemic but didn't yet feel able to start joining the walks. Twelve people attended each class every week with venues including Neilston Development Trust, Dunterlie Resource Centre in Barrhead and Mearns Kirk Helping Hands.
- The Community Hub responded to almost 850 calls on its community helpline:
  - > 154 calls about shopping assistance
  - > 791 calls for general information about local activities and supports
  - > 764 calls relating to social isolation resulting in a Community Hub Wellbeing call

More than 200 callers were signposted in the last year, which resulted in around 240 separate signpost interventions to more than 40 local organisations including community groups, the Council, the HSCP and Third Sector organisations. The most common request were residents seeking information on what local activities were available, what groups had re-started and how people could access them. As a result, the Community Hub's Pandemic Emergency Response directory has been re-designed to reflect **more community-based activities** rather than pandemic supports: <a href="https://eastrencommunityhub.org.uk/">https://eastrencommunityhub.org.uk/</a>



- A new two year Scottish Government fund to support adult mental health and wellbeing was distributed within East Renfrewshire via Voluntary Action East Renfrewshire (VAER) in partnership with the local Integrated Joint Board, Community Planning Partnership and community organisations through its Wellbeing Network. Over £230,000 was awarded to 17 local groups in the first year. The second round of funding is due to open in the Summer of 2022.
- The Community Link Service continued to have a high demand with over 800 referrals in the period April 2021 March 2022. There are currently 10 workers (4 WTE), offering telephone appointments due to ongoing restrictions at the GP practices. Over two thirds of referrals are female, continuing previous trends, and the most common female age group seeking support are aged 26-35 followed by 36-55 years. The most common age group for men was 46-55 years. Reasons for needing support are similar to previous years, anxiety and stress, followed by depression. In 2021-22, family issues (including bereavement / loss) was also one of the top three reasons. The main interventions provided by link workers in the last year were: mental health and emotional wellbeing support, liaising/signposting to other supports such as welfare advice, and counselling.

- Some of the key emerging evidence around suicide in light of the pandemic indicates that there has been no significant increase in deaths by suicide to date. Prevention and early intervention, therefore, have an even more significant role and there continues to be a lot of activity around staff awareness raising and social media promotion of available supports and services. There are 172 staff from statutory and third sector booked on to the current online wellbeing programme commissioned by the HSCP from Scottish Association for Mental Health. This programme includes sessions on supporting others with their mental health and suicide awareness.
- Suicide prevention action planning workshops are due to take place later this year and the East Renfrewshire action plan will be informed by the publication of the national strategy in September 2022. This work will require wide involvement across all front facing services, reflecting the message that suicide is "everyone's business". A working group will lead the work with the Mental Health and Recovery Planning group taking an oversight role and signing off the draft plan. Bereavement through suicide is also a key area which will be explored.
- The CLD team delivered a programme of detached youth work across East Renfrewshire, this resulted in **3437 contacts** with young people from April 2021 to March 2022.
- VAER digital network sessions have helped us to understand the barriers that prevent residents going online. Barriers include: cost (device & connectivity), safety, skills, literacy, and disabilities. Barriers are considered on an ongoing basis in all development work and communications, for example digital inclusion questions are to be embedded in Talking Points 'Good Conversations'.
- A map showing free Wi-Fi access at ERCL venues is on the Community Hub website. Libraries
  are replacing all public access PCs with new Windows 10 devices (including most up-to-date
  versions of Office) in Spring 2022. Code Clubs in libraries, aimed at primary school children,
  will be re-introduced in during 2022. Work is underway to migrate the public WiFi offer away
  from current Virgin Media managed service to WiFi Spark by the Summer 2022, enabling more
  joined- up public WiFi across more sites.
- ER Citizens' Advice is continuing to offer twice weekly HERO (Help East Renfrewshire Online) appointments to clients without access to computers, allowing them to apply for jobs under their claimant commitment, update their UC (Universal Credit) journal and adapt their skills. The appointments also allow clients to develop their CVs clients are shown how to use Microsoft packages and how to edit these easily. Clients are becoming more computer literate through this and are now confident in checking their emails on their phones, logging onto their UC and updating their journals without assistance. It is hoped that the re-introduction of HERO drop-in sessions at libraries over the forthcoming months will facilitate group learning

• Adult Learning Services continue to support recipients of devices through the Connecting Scotland Programme and it is hoped that clients will be able to progress with their devices more quickly through face to face learning opportunities. Some residents, previously provided with a device from a partner service, now want a course to show them how to use it. As a result, a new IT course will shortly commence in the Foundry in Barrhead (where most of the current need is), allowing people to bring their devices with them, learning together in a small group.



- **ER Citizens' Advice** has been working with **Include Me 2** to provide **drop-in sessions** to local residents. Other organisations can also send clients along **for digital support**.
- The Market Place in Newton Mearns has been providing one-to-one digital support to residents and a total of **34 Cyber Resilience sessions** were provided to partner organisations by the end of March 2022.
- Libraries have been providing support to complete the 2022 Scotland's Census online and ER
   Citizens' Advice have also been supporting clients with no access to computers or the skills on
   how to use them to complete the Census online.

### **Case Studies**

### Helen\* –Remote IT Support Sessions (Care documents)

Helen had been given a brand new PC and, as a carer for her disabled daughter, she needed to set it up, print pro forma updates from her daughter's support team regarding her care and to type, save and print important documents herself. She also wanted to print PDF files of meeting minutes from a committee she's a member of.

Helen had more than a dozen one-to-one Support Sessions with the tutor over the phone, then video calls via WhatsApp and Zoom, to set up her PC, printer and speakers. Over the course of the sessions she learned how to:

- use Word Online to create, access and print her own documents
- reset her e-mail password to access her messages
- clear space on her phone to allow other apps to be downloaded onto it
- retrieve her contacts list and back up her photos on her phone
- install anti-virus software onto her PC
- use the Translate tool to keep in touch with Spanish and Swedish friends.

Following subsequent printer problems, the tutor helped her to un-install then re-install her printer.

#### June\* - Remote IT Support Sessions (Post-Bereavement support)

June's mother passed away during the pandemic and, after many years of being her carer, she had been receiving bereavement counselling over Zoom on her phone, but wasn't too confident using Zoom plus the screen was very small.

June was also trying to get back into some hobbies to aid her recovery and mental health and was keen to use her new Chromebook laptop to look further into her family tree; access e-mail and Facebook to keep in touch with people; clear space on her phone to allow a software update; manage the music on her phone for walks in the park and gym sessions.

June had 12 one-to-one Support Sessions with the tutor over Zoom, through which she became more confident in using the technology, finding out information online and managing her devices herself. The tutor showed her a family history website and June later enrolled on a Genealogy course at college to help her with her research. She was even able to add details of her ancestors onto the Ancestry website to create her own family tree. She found a Mindfulness Walking session by searching online and subsequently attended the group in-person. June can now access Facebook and e-mail on her Chromebook and is now able to organise the storage space and music on her phone.

#### June:

"I had a bereavement in lockdown. I lost my mum after caring for her for some time. My confidence and self-esteem are low. I am trying to learn new things as well as maximising the use of things I already have and don't know how to use eg new Chromebook, Zoom, Facebook, musical and digital storage, Genealogy. [Tutor] has a wealth of knowledge. She has advised me on IT issues that I would never have been able to resolve on my own."

#### **Heather\*** – Remote IT Support Session (Retirement form)

Heather was e-mailed an important form to be completed regarding her impending retirement but had been unable to retrieve what she had filled in so far, tick the check-boxes or add her signature to the form. Following a one-to-one Support Session with the tutor over Microsoft Teams, Heather learned how to locate her saved form, add ticks to the check-boxes, save the file correctly and attach it to an e-mail to send back.

#### Heather:

"An enormous thank you for today... you were absolutely marvellous!! There's no way I could have done that myself."

# Strategic Priority 5: Older people and People with Long Term Conditions



The outcome we want is...

Older people and people with Long Term Conditions in East Renfrewshire are valued; their voices are heard and they enjoy full and positive lives

Our steps along the way to achieving this are...

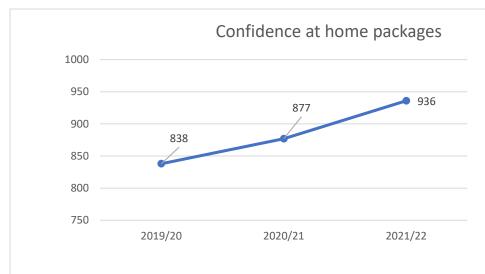
- Residents are safe and more socially connected within their communities\*
- Older people and people with Long Term Conditions stay as healthy as possible
- Older people and people with Long Term Conditions live safely and independently in the community
- Carers are valued and can maintain their own health and wellbeing

<sup>\*</sup>Fairer East Ren outcome

# Community Plan indicators

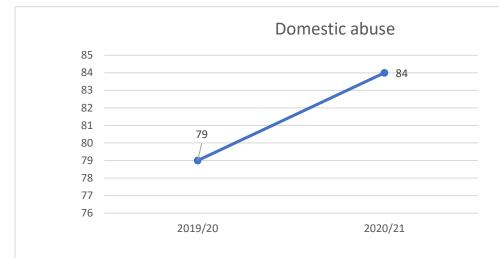
Older People and People with Long Term Conditions							
Indicator	Rationale for inclusion	Source	ERC Baseline	Aim to Maximise  (1) or Minimise  (1)	Direction of travel over the last year	ERC Performance against Scotland	Comments
Older Age Dependency Ratio (Ratio of people aged 75+ to the working age population aged 16-64)	Ratio of older people 75+ to the working age population (16-64). A rise in this ration, coupled with the cost of care for older people, indicates that the CPP may have a greater challenge in providing care for its older population.	National Records of Scotland Population Estimates	<b>15.8</b> (Year 2018)	N/A	N/A	N/A	No new data available
Male Life Expectancy at age 75 Years	Provides an estimate of how many further years a 75 year old male residing in East Renfrewshire today can expect to live. Based on mortality rates at the time.	National Records of Scotland	11.7 (Year 2015-17)	1	<b>***</b>		Male life expectancy at age 75 has remained steady. East Renfrewshire has a higher life expectancy rate than the Scottish average.
Female Life Expectancy at age 75 Years	Provides an estimate of how many further years a 75 year old female residing in East Renfrewshire today can expect to live. Based on mortality rates at the time.	National Records of Scotland	<b>13.1</b> (Year 2015-17)	1	1		Female life expectancy at age 75 has increased by nearly a year since the last estimate and has been consistently higher than the Scottish average.

#### Fairer East Ren Progress



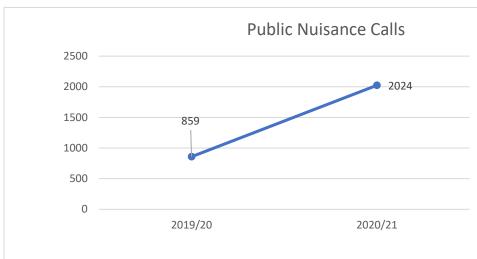
Increase of over 150 confidence at home packages supplied. This data was sourced locally and as such there is no national comparison.

Source: Number of packages active and Number of nuisance calls blocked: Local data.



This increase is highly significant particularly regarding the impact of the COVID pandemic on victims/survivors of domestic abuse and reflects the intensive wrap around support provided to women and children.

Source: Domestic Abuse Outcomes: Violence Against Women & Girls Update Report.



Public nuisance calls more than doubled in the last year, perhaps as a result of residents staying local due to Covid-19 restrictions. This data was sourced locally and as such there is no national comparison.

Source: Public Nuisance Calls reported: ERC Community Safety.

#### Snapshot of success 2021-22

East Renfrewshire Trading Standards are now working with Police Scotland to deter home
maintenance fraudsters. The multi-agency GRIP (Greater Results in Partnership) meetings
continue to take place weekly to discuss the previous week's activity around crime and antisocial behaviour and to identify any emerging trends. Community Safety and Youth
Services also meet with Police Scotland & British Transport Police weekly to discuss planning
for events and staff resourcing over the upcoming weekend.



• Talking Points continues to develop as the main point of contact for residents across East Renfrewshire around guidance and advice with all aspects of community supports. A founding member of the Community Hub, Talking Points has distributed 30,000 postcards across the authority, built links with over 70 organisations and developed an online referral system and new media outlets. Going forward, Talking Points

will be hosting three weekly community "*Talking Points*" where residents can either pop in or make an appointment.

- We continue to strengthen the capacity of our services and action across the whole system to
  address the long-term effects of trauma and abuse experienced by women, children and
  young people. Monthly Domestic Abuse Risk Assessment training is delivered and is well
  attended with representation from Adult Social Work, NHS, Children and Families Social Work,
  Addictions, Housing, Education, Psychological Services, Fire and Rescue. Additional training is
  being delivered to Home Care Staff.
- East Renfrewshire is one of eight pilot sites in Scotland contributing to the national programme Equally Safe at Work. The pilot is progressing with the first e-learning module centred on gender being available and to date 120 staff have enrolled for the first module.
- The Council also participated in the national campaign 16 Days of Action to **end violence against women and girls** by developing a specific local programme of key messaging and campaign activity delivered throughout the 16 days.
- East Renfrewshire Women's Aid has continued to provide emotional and practical support to women, children and young people throughout the Covid-19 crisis. Almost 1,230 women and children were supported across the three core services, helpline and drop-in enquiries compared to 805 during the same period last year an increase of 52%. Between April 2021 and March 2022, ER Women's Aid service reported significant change and improvement for women across all reported outcomes 125 reviews were completed with 87% of women assessed noting improvement in progress in their outcomes overall. Reduction in risk is reflected in the significant increases in the areas of safety with 91% improvement, health & wellbeing 82%, and empowerment & self-esteem 78%.
- Domestic abuse referrals are expected to continue to increase longer term. Recovering from
  the social and economic effects of Covid-19 and mitigating the long-term effects of trauma
  and abuse experienced by women, children and young people will require continued action
  to strengthen the capacity of our services and action across the whole system to ensure
  their recovery needs are recognised and addressed.
- Almost 650 fire home safety visits were carried out between April 2021 and March 2022.

• Older residents have attended two 'Digital Newbies' face-to-face sessions with two Digital Champions at the Museum in Barrhead to learn how they could better use their devices.



- Mearns Kirk Helping Hands (MKHH) has two young volunteer champions trained and supporting older people to use technology. A volunteer is matched to an older person who is looking for one to one help with technology. Community visits are facilitated by MKHH staff. Six older people have been supported on a one to one basis to date.
- Since 1 April 2021 ER Trading Standards has installed 82 call blockers to protect older and vulnerable people from scam phone calls. To date, more than 11,000 nuisance and scam phone calls have been blocked and it is estimated that 18 scams have been prevented. On average, 20 of these calls are received each month. Almost a quarter of all calls received were nuisance calls or scam calls and almost all were blocked by trueCall technology. It is also estimated that over the four-year life cycle of these units, they will have blocked around 76,500 nuisance calls, prevented 124 scams, saved vulnerable households £366,500, led to a reduction of £340,400 in NHS, social care and police costs and an increase in wellbeing & quality of life valued at almost £367,000 total benefits of over £1m.

#### Multi-agency approach to prevent falls in the home

Brenda\* is a 76-year-old woman who lives on her own. She has deteriorating breathing problems due to COPD and had recently been discharged from hospital with medical oxygen to use if required. Although independent, she had lost confidence with some of her daily activities such as showering, preparing meals and going out due to her fear of falls. As a result, she had become increasingly reliant on her daughter. Following a fall in her bathroom, Brenda managed to phone her daughter who called the emergency services as she was unable to assist her mother up from the floor and she had also sustained a minor injury to her lower leg.

The Scottish Ambulance Service (SAS) responded and following full clinical assessment, treated the injury on scene. Brenda agreed to SAS making a referral to East Renfrewshire HSCP to request urgent follow-up by the Community Rehabilitation Team (CRT) for a falls multifactorial assessment and any additional supports which could be offered.

A home visit was carried out by the CRT the following day to assess Brenda when it was discovered that there were a number of factors contributing to her risk of falls. Over the next ten weeks, Rehabilitation Support staff helped Brenda to improve her function, strength, balance, mobility, independence and confidence by working through the rehabilitation programme devised between Brenda, the Physiotherapist and the Occupational Therapist. Dietetic advice was also provided to improve Brenda's nutrition. Equipment was provided to help her get in and out of bed, off and on the toilet and access her shower. A mobility aid was also provided to help Brenda move safely around her home independently and outdoors with family. A community alarm referral was made and Telecare was installed comprising of a wrist strap "red button" alarm to press for assistance if, for example, she had another fall. A referral was made to the Scottish Fire and Rescue Service for a home fire safety visit and advice was given to her daughter about the local Carer's Centre.

Brenda is independent with all her daily activities and she and her daughter know how to access advice about additional supports, if they require them, through Talking Points and the Initial Contact Team. She is going to start the local vitality exercise classes which run in the leisure centre with the help of her daughter, in order to continue with her strength and balance programme

<sup>\*</sup> Names have been changed

# Locality Planning in Auchenback, Barrhead, Neilston and Thornliebank



Our Community Planning Partnership (CPP) continues to work to reduce the inequalities experienced by residents in those areas where outcomes in health, employment, education and experience of crime can be disproportionately poorer when compared with other areas of East Renfrewshire. As a reminder, these areas are Auchenback; Dunterlie, Arthurlie & Dovecothall; Neilston and Thornliebank. The 'locality planning' approach which we use to address these inequalities considers residents' needs, priorities and aspirations and aims to improve them using resources across our CPP organisations and local community groups.

During the pandemic we continued to engage with residents in different ways. The Community Learning and Development (CLD) Team adopted a detached Community Engagement approach with its staff being out and around local communities, speaking to residents in outdoor spaces about their communities and the issues facing them. In addition to this, an online survey was promoted through the Council's social media platforms to residents living within the locality planning areas. The survey aimed to gather residents' views about their communities and identify local priorities in relation to renewal and recovery from Covid-19. The survey was completed by residents from across all four locality planning areas. When asked 'what topic(s) are important to you and your community?', local residents identified the following key priorities:

My community members feel safe in their locality					
My community has improved physical					
environments including greenspaces					
Increased & targeted services for young people					

My community is a thriving locality as a result of	34%
investment in people and the physical	
environment	

Residents also identified new and emerging priorities such as **loneliness and isolation**, **living costs** and **ongoing concerns in relation to Covid-19**.

Those who completed the survey were invited to come along to a virtual session where they could discuss these issues with members of the CLD team and other residents. The virtual session also allowed residents the opportunity to start discussing how communities can drive forward and refocus locality plans, work with services to influence change and make decisions that will have a positive impact on their communities.

Residents were keen to have face-to-face sessions and the recent changes in restrictions will now allow us to have more face-to-face engagement with communities and discussions from this will be reflected in the community planning process to drive services forward. Sessions have been planned to take place after the local elections and these will go partway to contributing to forward planning for the locality planning areas.

Some face-to-face delivery of community engagement has already taken place which has allowed us to work with local people to find out how they want to be involved, what the next steps should be and what their priorities for their communities are.

## **Next steps**


With the recent local elections and incoming administration, and as we continue with our post-pandemic recovery and renewal, the 2021-22 Fairer East Ren Recovery Transition Delivery Plans will be rolled forward for 2022/ 2023. This will allow us to work together in partnership to review our strategic planning approach and develop ambitious, longer term delivery plans that allow East Renfrewshire to thrive and work to create a fairer future with all.



Report produced by Strategic Services Team, East Renfrewshire Council

#### Contact:

Claire Coburn, Strategic Services Lead Officer: <a href="mailto:Claire.Coburn@eastrenfrewshire.gov.uk">Claire.Coburn@eastrenfrewshire.gov.uk</a>



# Fairer East Ren: Transitional Delivery Plans 2022/2023

Delivering the outcomes of the East Renfrewshire Community Plan

## Background

- Fairer East Ren is the Local Outcome Improvement Plan for East Renfrewshire Community Planning Partnership.
- A requirement of the Community Empowerment (Scotland) Act 2015, is that a Local
  Outcomes Improvement Plan (LOIP) is produced to outline how community planning
  partners will work with communities to improve outcomes for individuals, families and
  communities and reduce socio-economic inequality.
- Fairer East Ren is set out in a number of themed delivery plans:
  - Child poverty in East Renfrewshire is reduced (Local Child Poverty Action Report)
  - Residents have the right skills, learning opportunities and confidence to secure and sustain work
  - Residents' mental health and wellbeing is improved
  - · Residents are safe and socially connected within their communities
- The partners reviewed these plans in early 2021 and agreed that a transitional Fairer East
  Ren Plan was required for 2021/2022 while communities and services were recovering from
  the impact of Covid-19. The relevant thematic groups considered the strategic and
  intermediate outcomes, progress indicators and critical activities from previous plans and
  updated them accordingly.
- As we continue with our post-pandemic recovery, and with a newly elected council
  administration, the 2021-22 Fairer East Ren Recovery Transition Delivery Plans will be rolled
  forward for 2022/ 2023. This will allow us to work together in partnership to review our
  strategic planning approach and develop ambitious, longer-term delivery plans to create a
  fairer future with all.
- This one-year plan ensures that critical activities to reduce socio- economic inequality continue in the interim.

Child poverty in East Renfrewshire is reduced (Local Child Poverty Action Report)

Responsible Delivery Partnership: Child Poverty Oversight Group, Chairs Louise Pringle (ERC) and Julie Murray (HSCP)

Whilst East Renfrewshire has one of the lowest levels of child poverty in Scotland, there are still around 3,000 of our children and young people living in low income families; that is 16% of all children and young people living in the area. East Renfrewshire has the highest proportion of children in any local authority in Scotland; one in every five people in the area are aged 0-15 years. Migration has had a large impact on the population of East Renfrewshire and especially the child population; in 2019/20 over 570 more children (0-14) migrated into the area, with none leaving, and in 2018/19 this figure was also nearly 500, meaning over 1000 more children have been added to the area in this two year period. There are currently around 2,400 lone parents with one or more children and it is projected that this will increase. There are fewer young mothers in East Renfrewshire than the Scottish average; 6% of all births in East Renfrewshire were to mothers under the age of 25, compared to 16% nationally. Child poverty can be reduced by supporting parents to increase their income from employment and/or from social security, while also reducing their costs of living.

18.4% of households in East Renfrewshire are 'workless' meaning there is no individual over the age of 16 in the household who is employed, an increase of 4% from the previous year. About a third of children in East Renfrewshire come from 'mixed households'. This means a household contains at least one person aged 16 to 64, where at least one person aged 16 and over is in employment and at least one other is either unemployed or inactive.

Those living in East Renfrewshire receive the highest average weekly pay in Scotland; the average weekly full time pay is £809 and the average weekly part time pay £308. However, those working in East Renfrewshire receive the lowest average weekly pay in Scotland; the average weekly full time pay is £626 and the average weekly part time pay is £225. Further, around a third (31%) of employees over 18 earn less than the living wage in East Renfrewshire which is double the Scottish average.

East Renfrewshire residents are less likely than the Scottish average to receive income from social security and benefits. 7.5% of all primary pupils from P5 to P7 are registered for free school meals which is lower than the Scottish average of 21.3%. 7.7% of secondary pupils are registered for free school meals, again lower than the Scottish average of 17%.

The costs of living in East Renfrewshire are higher than average, particularly in relation to housing costs. The average property price in East Renfrewshire in 2022 has increased by 9.2% since early 2021 to rise to £274,223. The average weekly local authority rent is £77.39.

We recognise the lower than average levels of poverty in the area but we understand that we have not yet seen the full impact of Covid-19 and therefore we need to continue to work together as a Community Planning Partnership to tackle poverty, with a particular focus on the most vulnerable group including lone parents, young parents and larger families. The cost-of-living crisis is beginning to take its toll with uptake rates for benefits, the Scottish Welfare Fund and Money Advice support rising. East Renfrewshire's approach to child poverty is linked closely with the priority outcomes of employability and promoting positive mental health and wellbeing as outlined in the other Fairer East Ren plans to follow.

# 1.1 Child Poverty in East Renfrewshire is reduced

#### Intermediate Outcome **Population Outcome Critical Activities Our Contribution** We will know we are making good The Outcome we So what we need to achieve is ... Ву..... steps along the way WHEN... want is... Encouraging more local businesses to become real Living Wage accredited Improved income from employment Increasing support for inactive and in-work parents to All children in East remain active in the workplace, train and gain progression, for parents Child poverty is reduced Renfrewshire experience a stable Designing inputs to employability programmes via and secure childhood Participatory Budgeting and succeed Delivering of new Parental Transition Fund and Best Start, Bright Futures programme Critical Indicators Ensuring all parents involved with employability programmes are offered financial inclusion support Enhanced gains for families from Children living in poverty Improving knowledge of financial wellbeing among school income maximisation and social Real Living Wage employers in aged residents, parents and carers and staff security East Renfrewshire Working age unemployment level Improving parental access to benefits and income maximisation Children and Young people information and advice, including new referral pathways participation level Improving availability of affordable credit options within Free School Meal uptake at East Renfrewshire Primary School Access to financial wellbeing Enhancing the use of data to provide insights and advice in East Renfrewshire interactivity **Fuel Poverty** Uptake of funded early learning Reducing energy costs for vulnerable families and childcare entitlement Reduced costs of living Increasing provision of affordable housing options to vulnerable groups Reducing cost to families of school attendance and participation Reducing cost to families of Early Learning and Childcare Reducing cost to families of the pregnancy pathway

#### **Inclusive Economic Recovery and Growth**

#### Responsible Delivery Partnership: East Renfrewshire Local Economic Partnership (LEP), Chair, Michael McKernan (ERC)

In 2020, East Renfrewshire's population was 96,060 with around 57,000 (59.5%) of these residents of working age. Around 72% of working age residents are economically active.

However, over the past year we have seen a rise in unemployment, like the rest of the country. On average, 2090 people In East Renfrewshire claimed Job Seekers Allowance or Universal Credit with a requirement to look for work between July 2020 and June 2021. 18.4 % of households in East Renfrewshire are workless' meaning there is no individual over the age of 16 in the household who is employed.

Although there are comparatively high employment levels within the authority compared with Scotland as a whole, local socioeconomic data shows that there are areas of higher unemployment in our most deprived areas. The number of 16–64-year-olds claiming out of work benefits increased during the pandemic, however we are seeing early indications that this rate is beginning to fall again in 2022.

Whilst it is acknowledged that employment remains the best route out of poverty, it is not a protection against poverty, for example, around one third of people working in East Renfrewshire continue to earn less than the living wage. This is double the Scottish average.

97% of 16–19-year-olds are participating in education, employment or training; this compares favourably to the Scottish average of 92%. It is acknowledged however that the participation rates will vary in different communities within the authority.

East Renfrewshire's Local Employability Partnership (LEP) has an important role ensure that the Inclusive Growth agenda is considered and mainstreamed across a wide range of Council and partner activities. Inclusive Growth means economic growth that combines increased prosperity with greater equality, creates opportunities for all, and distributes the benefits of increased prosperity fairly. This is done by promoting fair work and tackling inequality; and ensuring that success and opportunity is shared across the whole of East Renfrewshire.

We need to consider the importance of inclusive growth as a 'preventative' measure. If, for example, a development helps a vulnerable group or community to improve its skills and access to jobs, evidence shows that demands on a range of key services- social work, housing, criminal justice, health etc.-will be reduced.

East Renfrewshire's approach to employability is linked closely with the priority outcomes of tackling poverty and promoting positive mental health and wellbeing.

# 2.1 East Renfrewshire residents are healthy and active and have the right skills for learning, life and work

#### Intermediate Outcome **Population Outcome Critical Activities Our Contribution** We will know we are making good The Outcome we So what we need to achieve is ... Ву..... steps along the way WHEN... want is... Raising awareness of and developing pathways for employability support for local residents with barriers to secure and sustain work. Support will be provided to those newly East Renfrewshire Targeted and personalised support for unemployed as a result of the pandemic and deemed 'job ready', Residents of East Renfrewshire have the residents are healthy people facing barriers eg mental health, as well as ongoing and more intensive support for those right skills, learning opportunities and and active and have additional support needs, disabilities residents with barriers to employment identified as 'not job confidence to secure and sustain work the right skills for ready'. learning, life and work Delivery of 5 stage pipeline model to ensure young people and residents have the right skills to take advantage of employment opportunities created and accessible through the City Deal and other local developments. Increased variety and type of jobs with a Critical Indicators greater awareness of range of Improving employer engagement with the LEP, with greater opportunities available participation from the private and third sector with a focus on Real Living Wage employers in East changing perceptions of particular cohorts with barriers to employment. Renfrewshire Decrease in working age Identifying and securing resources for additional and enhanced services unemployment level to support employers to hire people with barriers to securing/ Children and young people sustaining work participation level Educational attainment gap Sharing and making effective use of local data sources to create a shared understanding of local conditions, requirements, Households with no adult in barriers to employment employment **Employment rate** A stronger partnership approach to Aligning vocational, apprenticeship and employment address gaps in employability provision All (working) age out of work benefit opportunities more closely with key areas of growth within the claimants community Supporting multi agency relationships and planning to ensure recruitment of young people from key equity groups, including care experienced Ongoing mapping of services requirements across the employability skills pipeline to identify gaps and avoid duplication. Ensure information on services is accessible online for all residents. Enabling new and existing businesses to grow and prosper through a co-ordinated package of advice, recruitment, financial and training support. ERC using its position as a large employing organisation & Increased employment opportunities procurer of goods & services to maximise income through employment of low income families Encouraging more local businesses to become real Living Wage Increasing support for in-work parents to remain active in the workplace, train and gain progression

#### **Community Wellbeing and Connectivity**

Responsible Delivery Partnerships: East Renfrewshire Wellbeing Network, Chair, Ruth Gallagher (Voluntary Action East Renfrewshire); East Renfrewshire Digital Inclusion Partnership, Christine Cairns (ERC)

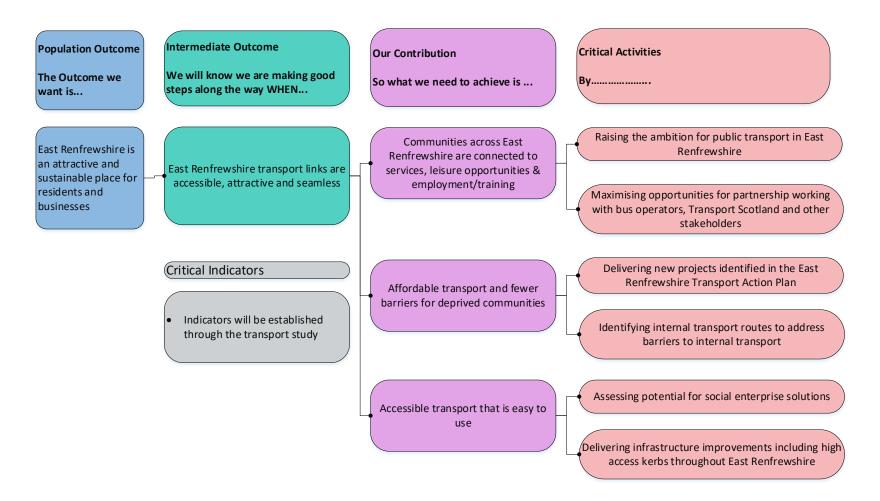
The effects of the Covid-19 pandemic over the past two years has further highlighted the importance of good mental health and wellbeing for residents. Whilst the lockdowns provided opportunities for many to help others in their community, for example, through volunteering, loneliness and isolation remain issues for many residents within our communities which has led us to identify social isolation as a priority area. <a href="https://example.com/humanitarian Research">https://example.com/humanitarian Research</a> carried out on behalf of the Council at the end of 2021 found that loneliness and mental health issues increased significantly during the pandemic. 23% of residents reported a fall in happiness with 11% reporting an increase in anxiety. One in three adults reported an increase in alcohol consumption.

These issues are high on the agenda at national level with a national mental health strategy in place and the Scottish Government's 'A Connected Scotland' plan highlights the role of connected communities in tackling social isolation and loneliness. East Renfrewshire's outcome delivery approach will contribute to national efforts around mental health and social isolation.

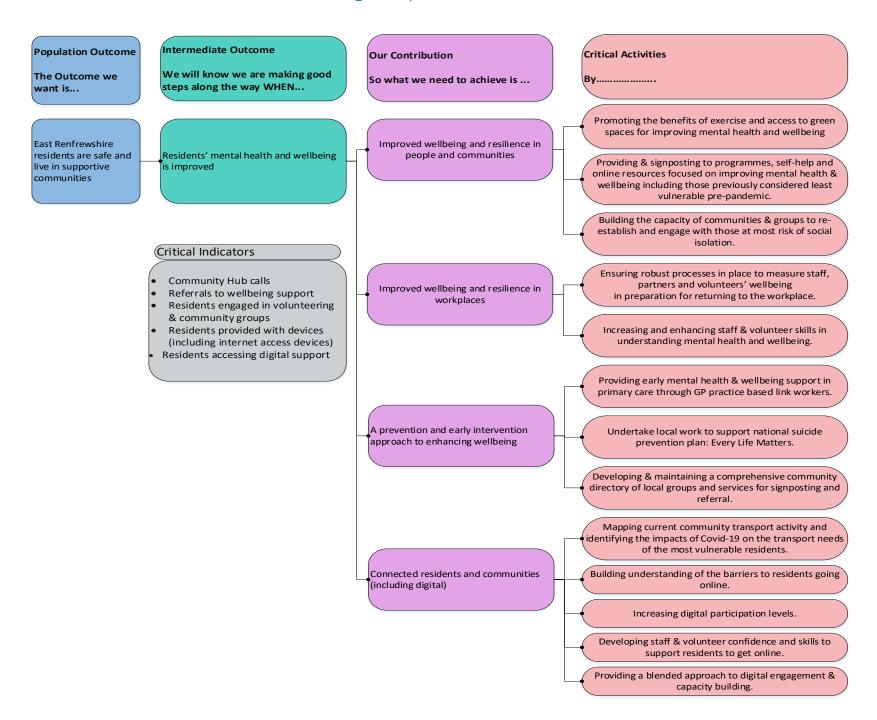
Demographic changes projected in our population emphasise the need to prepare for increased numbers of older people and increased numbers of single person households. During our engagement, residents also repeatedly highlighted the benefits and importance of a strong sense of community, social connections together with feeling safe. This delivery plan is focused on an early intervention approach to promoting wellbeing, through self-help and community support.

This is separate to the strategic approach in place to support people with specific mental health conditions through appropriate medical care and support services, which is a high priority in the HSCP Strategic Plan. Specific mental wellbeing supports for young people are a priority within the Integrated Children's Services Plan.

# 3.1 East Renfrewshire's transport links are accessible, attractive and seamless



# 4.1 Resident' mental health and wellbeing is improved



#### Residents are safe and more socially connected within their communities

#### Responsible Delivery Partnership: Safe East Renfrewshire, Chair Murray Husband (ERC)

Loneliness and isolation are key issues for many within our communities and this has been particularly prevalent during Covid-19. All residents have faced restricted movements during lockdown and this has reduced the opportunity to engage with others, particularly for residents who have been shielding, those with restricted digital access and those with limited local supports.

Through previous engagement and our Humanitarian Research, we know the value resident place on the benefits and importance of a strong sense of community, social connections together with feeling safe. These issues are high on the agenda at national level with a national mental health strategy in place and the Scottish Government's 'A Connected Scotland' plan which highlights the role of connected communities in tackling social isolation and loneliness. East Renfrewshire's outcome delivery approach will contribute to national efforts around mental health and social isolation.

This delivery plan acknowledges a range of good work already underway by partners and opportunities for people to get more involved in their community and reduce isolation-including Voluntary Action East Renfrewshire's Community Hub and the HSCP's Talking Points.

East Renfrewshire population projections suggest increased numbers of older people and increased numbers of single person households going forward. Work in Fire and Rescue, Police Scotland and Trading Standards and Prevention Services has highlighted the links between social isolation and safety. The Community Planning Partnership can work to identify those who are isolated and refer people on for support through joint working. This will allow action to help keep residents safe from harm, both at home and in their communities. East Renfrewshire's approach to safety and social connections is linked closely with the priority outcomes of promoting positive mental health and wellbeing.

# 5.1 Residents are safe and more socially connected within their communities

#### Intermediate Outcome **Population Outcome Critical Activities** Our Contribution We will know we are making good The Outcome we So what we need to achieve is ... steps along the way WHEN... want is... Maximising the use of different resources and tools to engage with residents innovatively (inc. Market Places, libraries and Talking Points) Older people and Residents are safe and Communities have people with long access to information and resources more socially connected term conditions in within their Developing and maintaining a comprehensive community East Renfrewshire communities directory of local groups & services for signposting & are valued; their referral voices are heard and they enjoy full and positive lives Building the capacity of communities to develop and deliver their own inclusive activities Critical Indicators Confidence at home packages Increasing awareness of the 'Talking Points' locations as an Domestic violence data Socially isolated approach to support and link people with local assets to Park footfall people are identified find more local sustainable solutions Youth disorder data and connected to their communities Working with local community groups to engage with groups and individuals at most risk of social isolation Using data to identify crime and disorder trends and patterns within communities and inform targeted actions Identifying and raising awareness of safe public places for Residents feel safe in vulnerable people in the community through I am me: their communities Keep Safe project Creating safe open spaces and parks for all Co-ordinating a multi-agency approach to prevent falls in the home Residents are safe from harm Delivering fire home safety visits which signpost individuals to relevant services & identify fire & non-fire related risks in the home Co-ordinating a multi-agency approach to reducing Domestic Abuse Raising awareness in recognising opportunities to tackle financial harm to our residents

#### 170

The Community Planning Partners will oversee the progress towards a Fairer East Ren and will publish updates on our webpages at <a href="https://eastrenfrewshire.gov.uk/community-planning-partnership">https://eastrenfrewshire.gov.uk/community-planning-partnership</a>

As we continue to deliver a Fairer East Ren we will create opportunities for working together with local people to ensure the plans meet their needs.



#### Introduction

This past year has continued to be challenging for families experiencing financial difficulties. The ongoing and cumulative impacts of COVID-19, Brexit and the Cost of Living Crisis has seen families facing more financial pressures than ever before. Those previously experiencing poverty have seen this worsened and many previously 'just about managing' are now finding themselves in poverty.

We are fortunate in East Renfrewshire to have a comparatively low level of child poverty, however the challenges faced by families who do experience poverty are the same regardless of location. So we continue to focus on tackling the drivers of poverty whilst also mitigating the impacts of those who are in poverty.

As a Community Planning Partnership, we have worked together throughout the year to provide the support required to the families most in need. Inevitably, some of this support has been short-term, crisis response whilst other has been medium and longer-term with a focus on creating and embedding lasting change.

This report outlines the actions we have taken under each of the three drivers of poverty and describes the impact which these actions have had where possible. It also describes how we have listened to the experiences of local families experiencing poverty and used these to shape our ongoing actions and inform our future plans to tackle poverty.

At the time of writing this report, the Scottish Government recently released a new national Child Poverty Delivery Plan called Best Start, Bright Futures. We acknowledge the actions within this may subsequently impact our local delivery actions, therefore those noted in the report may be subject to change throughout the lifespan of this document.

We want all children in East Renfrewshire to experience a stable and secure childhood and succeed. We will continue to tackle child poverty to create a fairer future with all and make people's lives better.

# Contents

Introduction	2
Executive summary	4
Context	5
Governance	6
Lived Experience and the Impacts of the COVID-19 Pandemic	6
Measures of progress	8
The format of our report	10
Chapter 1: Income from employment	15
Workstream	15
Data and lived experience feedback	15
Action taken	16
Future Actions 2022 onwards	19
Chapter 2: Income from Social Security	21
Workstream	21
Lived experience	21
Action taken	23
Future Actions 2022 onwards	29
Chapter 3: Costs of Living	32
Workstream	32
Lived experience feedback	32
Action taken	33
Future Actions 2022 onwards	37
Child poverty mitigating actions	40
Conclusion	44
Annex 1: Future Actions 2022 onwards	45
Annex 2: Agreed long term objectives for NHSGGC and associated local authorities	46
Annex 3: Full profile of Fast Renfrewshire	47

## **Executive summary**

- East Renfrewshire has the highest proportion of children in any Scottish local authority, with almost 20,000 children aged 0-15 years
- The proportion of children living in relative poverty (low incomes compared to average UK household) in East Renfrewshire is the (joint) lowest in Scotland; around 3,000 children or 16%
- Almost one in five households (18%) are 'workless' meaning there is no individual in the household employed
- Those *living* in East Renfrewshire receive the highest average weekly pay in Scotland. However, those *working* in East Renfrewshire have the lowest average weekly pay
- East Renfrewshire residents are less likely than the Scottish average to receive income from social security and benefits. However, since the beginning of Covid-19, there has been a significant increase for financial support
- Uptake rates for benefits, Scottish Welfare Fund and Money Advice support are rising and, more recently, amongst new groups including those in work and those living in traditionally more affluent areas

#### **EMPLOYMENT SOCIAL SECURITY COST OF LIVING Local Indicators: Local Indicators: Local Indicators**: Uptake of Free School Increase in Living Fuel poverty remains Meals & Clothing Grants Wage Employers static but is expected to worsen Decrease in Slight decrease in All 3- & 4-year-olds unemployment number of families registered for funded accessing financial Early Learning & Childcare advice but higher than pre-pandemic Increase in 16-19-Increase in Scottish Increase in referrals year-olds in work, Welfare Fund for money advice and training or applications use of food supports employment **Local Actions: Local Actions: Local Actions: Encourage Living Wage** Offer financial inclusion Reduce energy costs support to all parents accreditations Increased affordable Support parents in the receiving employability housing options support workplace, train and gain Reduce the cost of school progression Provide financial wellbeing attendance and support in schools including Use participatory participation budgeting to design parents, carers and staff Reduce the cost of Early employability programmes Increase affordable credit Learning and Childcare Implement a new Parental options in the area Reduce the cost of the Transition Fund and Best Make use of data to best pregnancy pathway Start, Bright Futures target supports to eligible families programme

#### Context

The Scottish Government's first Child Poverty Delivery Plan 2018-22, <u>Every Child, Every Chance</u>, was produced in response to the Child Poverty (Scotland) Act 2017. The Act places a duty on local authorities and health boards to work together to report annually on what we are doing to tackle child poverty with a sharp focus on the three key drivers of poverty:

- Income from employment
- Income from social security and benefits in kind
- Costs of living

In March 2022, Scottish Government published its second delivery plan 2022-2026, <u>Best Start, Bright Futures</u>. This delivery plan continues to focus on the drivers of poverty whilst also considering how best to support those who are currently experiencing poverty. The structure of this delivery plan is:

- Providing the opportunities and integrated support parents need to enter, sustain and progress in work
- Maximising the support available for families to live dignified lives and meet their basic needs
- Supporting the next generation to thrive

Given the recent publication of this new delivery plan and the, as yet unknown, impact this might have on local delivery, the following report will focus on actions taken to tackle three drivers of poverty but with an additional section to highlight mitigating actions to support the next generation to thrive.

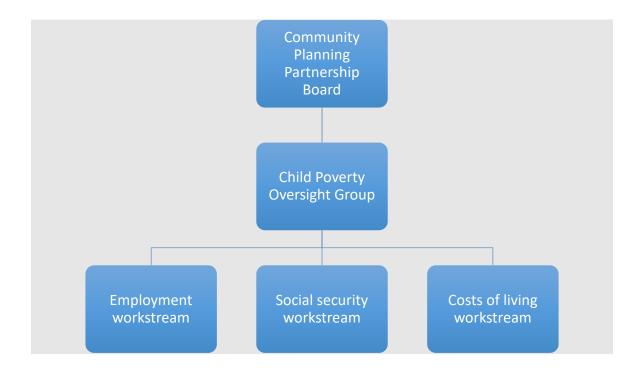
Both the previous and the new national delivery plans identify a number of priority groups where there is strong evidence that the risk of poverty is higher, specifically:

- Lone parents
- Families where a member of the household is disabled
- Families with 3 or more children
- Minority ethnic families
- Families where the youngest child is under 1
- Mothers aged under 25

In East Renfrewshire, we continue to be committed to addressing the issue of child poverty. It is seen as integral to achieving the vision set out in our Community Plan to create an "attractive thriving place to grow up, work, visit, raise a family and enjoy later life". The Community Plan contains our Local Outcome Improvement Plan priorities which are focused on reducing inequality across groups and communities in East Renfrewshire. Our locality planning approach also seeks to reduce the inequalities in outcomes between deprived communities and the rest of East Renfrewshire; this is more relevant now than ever given our renewed focus on recovery of our services and building back better and fairer.

#### Governance

The Community Planning Partnership is responsible overall for the Local Child Poverty Action Report and is supported by a Child Poverty Oversight Group. The oversight group has responsibility for creating a strategic environment which cultivates step-change in relation to tackling child poverty. The oversight group is jointly chaired by the council's Director of Business, Operations and Partnerships and the Health and Social Care Partnership (HSCP) Chief Officer, and includes senior representatives from Education, HSCP, Employability, Money Advice, Environment Services, the Third Sector Interface, the Health Board and partner organisations including Barrhead Housing Association and Citizens Advice Bureau. The oversight group is supported by three workstreams aligned to each of the drivers of poverty. The workstream groups develop and deliver on critical activities to encourage step-change and identify critical indicators to measure progress.



#### Lived Experience and the Impacts of the COVID-19 Pandemic

The COVID-19 pandemic – through the direct impact of the virus and the secondary effects of measures introduced to control its spread – has been unprecedented in in the breadth and depth of its impact on Scotland's society and economy. The pandemic has resulted in multiple prolonged periods where most schools and businesses were required to close, where a large proportion of the workforce were furloughed or required to adapt to new work from home directives, where public services were set on an emergency footing to protect the most vulnerable, and where there has been extensive disruption to community activities.

In Autumn 2021, we commissioned a study with the overall aim to improve our understanding of the impact of the pandemic. This included a particular focus on the lived experience of residents and

communities, how these have varied across key socio-economic groups, and the extent to which the pandemic may have added to existing inequalities.

The research used a mixed method approach, incorporating a desk-based review to make best use of available evidence, alongside fieldwork using a mix of survey and in-depth qualitative research to produce a rich set of evidence around the lived experience of the pandemic.

The research findings highlighted a number of key poverty-related impacts including:

- An increase in the number of benefit claimants
- Increased demand for financial support
- Increased applications for Scottish Welfare Funding
- A change in profile of those households requiring financial support, with more in-work residents facing difficulties and also more residents in 'traditionally affluent areas'
- An increase in 'work-ready' employability clients, often following redundancy
- Increased demand for support with fuel debt
- Increased use of Food Larders and Food Train
- Early indications of a worsening of the poverty-related attainment gap
- An increased awareness and better understanding of 'hidden poverty' within communities and people having a better understanding of the struggles many face

Further details of these findings are included within the relevant chapters of this report and the full findings are available <a href="here">here</a>. These findings will continue to inform the work of the CPP to tackle child poverty going forward.

# Measures of progress

Whilst the overall level of child poverty will continue to provide a high level view of the profile of the area, we intend to monitor progress at a local level through a number of critical indicators relating to the three drivers of poverty. These are as follows:

Indicator	Measure and	Year 2	Year 3	Current	Comments	
	source	data	data	data		
OVERALL			ı			
Children living in poverty	% age of children living in poverty (after housing costs) in East Renfrewshire: End Child Poverty 2019	16%	16%	No new data	This data has been delayed due to Covid	
INCOME FROM	1 EMPLOYMENT					
Real Living Wage employers in East Renfrewshire	Number of real Living Wage accredited employers: Living Wage Scotland 2021	11	16	23	East Renfrewshire Council, Business Gateway East Renfrewshire and Living Wage Scotland worked in partnership to promote Living Wage accreditation to employers based in East Renfrewshire. The Economic Development team will continue to promote and pay for this initiative in 2022/23.	
Working age unemployme nt level	%age of economically inactive residents who want a job: NOMIS Jan-Dec 2020	18.1%	24.7%	17.1%	17.1% represents 2,500 of the population. 19.6% for the national level. There has been a slight decrease in the % of economically inactive residents who want a job. This is largely due to impacts of Covid on the local economy. Work EastRen and employability partners will continue to promote and engage with local residents who are seeking employment.	
Children and young people participation level	%age of 16-19 year olds participating in learning, training or employment: SDS Annual Participation Measure Report 2019	96.9%	96.7%	97.2%	East Renfrewshire continues to support 16-19 In year olds participating in learning, training or employment.	
INCOME FROM SOCIAL SECURITY AND INCOME MAXIMISATION						
Free School Meal uptake at Primary School	%age uptake of free school meals at primary school (P1-P7): School	87.9%	87.7%	No data availabl e	There was no data collected for uptake of free school meals in 2021. Data was collected in	

	healthy living survey 2020				Spring 2022 and will be published later in 2022.
Access to financial wellbeing advice	Number of families accessing MART financial wellbeing advice: Local data	997	1318	1232	There has been a slight decrease in the number of families accessing financial wellbeing advice this year but this is remains higher than prepandemic level.
COSTS OF LIVI	NG				
Fuel poverty	Fuel poverty: Scottish House Condition Survey	16%	13%	13%	The level of fuel poverty has remained static although we note that the lag in data publication
Uptake of funded early learning and childcare entitlement	%age of 3 & 4 year olds registered for funded early learning and childcare Dec 2020: Scottish Government Schools Statistics	93%	95%	100%	means that this does not present a true, current reflection.  All eligible 3 and 4 year olds are registered for their funded early learning and childcare place in 2021 which is a great achievement and should provide parents with affordable childcare options to enhance their employment opportunities.

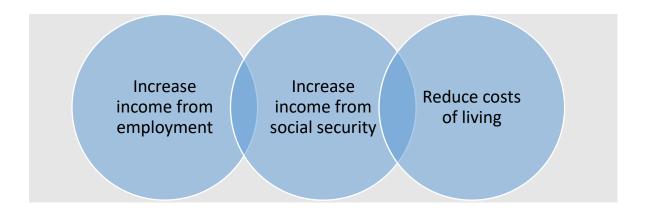
# The format of our report

This report starts with a profile of East Renfrewshire highlighting key data which has been used to shape the plan.

We have organised the core of our report into three chapters looking at each of the three key poverty drivers:

- Income from employment
- Income from social security
- Costs of living

For each we have outlined our progress and achievements in 2021-2022 including case studies where relevant to evidence the real impacts for families. We then present our plans for further action over the year ahead (2022-2023).



# PROFILE OF EAST RENFREWSHIRE

#### **OVERALL**

**East Renfrewshire** has a population over

96,000

and this is continually growing and is expected to grow at an average rate of around 600

people a year until East Renfrewshire has the highest proportion of children in any local authority in Scotland with

19.646 individuals aged between 0 and 15 vears

One in every five people living

in East Renfrewshire is a child

Migration has a large impact on the population of East Renfrewshire and especially the child population

> In 2018-2020 over 1,000 more children migrated into the

The proportion of children living in poverty in East Renfrewshire is the (joint) lowest in Scotland

There are around 3,000 children living poverty in East Renfrewshire, which amounts to 16% of our children

There are fewer young mothers in East Renfrewshire than the Scottish average 6% of all births in East Renfrewshire were to mothers under the age of 25, compared to 16% in Scotland

The number of lone parent households is predicted to increase in the coming years



There are around 2,400 lone parent households in East Ren currently

It is projected that 6% of households will be lone parents by 2026.

#### **EMPLOYMENT**

Those LIVING in East Renfrewshire receive the HIGHEST average weekly pay in Scotland



However, East Renfrewshire ranks LOWEST average weekly pay in Scotland average when both full-time and part-time workers salaries are combined

The average weekly full time pay is



and the average weekly part time pay is £224.90



Further, 31% of employees over 18 earn less than the living wage in East Renfrewshire which is double the Scottish average of 15%



18.4% of households in East Renfrewshire are 'workless' meaning there is no individual over the age of 16 in the household who is employed. This is up 4% from last year \_\_\_\_

Over a third of children in East Renfrewshire come from 'mixed households'

This means a household contains at least one person aged 16 to 64, where at least one person aged 16 and over is in employment and at least one other is either unemployed or inactive



East Renfrewshire remains a generally active local economy, with early indications that unemployment rates are beginning to recover from the last two years











There are 1,500 of the working age population who are unemployed, which is a decrease of approximately 100 people since last year

Working age are economically active

#### **SOCIAL SECURITY/BENEFITS**



**East Renfrewshire** residents are less likely than the Scottish average to receive income from social security and benefits



Nearly 1,130 individuals are claiming for out-of-work benefits

This is approximately 2% | 165 of these claimants which is lower than the were between the Scottish average of 4% ages of 16 and 24

7% of pupils from P5-7 are registered for free school meals

which is lower than the Scottish average of 21% 8% of secondary pupils are registered for free school meals

which is, again, lower than the Scottish average of 17%



There are 15,920 children in families that are registered for child benefit, which equates to 81% of all children in East Renfrewshire

This is among the lowest proportion when compared to other Scottish local authorities



430 young people receive an Education **Maintenance Allowance** 



East Renfrewshire has £120 clothing grant for Primary school pupils and £150 clothing grant for pupils in Secondary school



Since the beginning of COVID-19, there has been significant increase in demand for financial support

37% for Welfare Fund, 81% for MART, approximately 50% for food larders/food train

#### **COSTS OF LIVING**



The costs of living in East Renfrewshire are higher than average, particularly in relation to housing costs The average weekly local authority rent is £77.39



The average property price in East Renfrewshire is £274,223 which is a 9.2% increase since early 2021

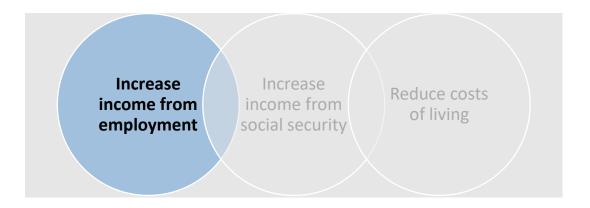


Nearly three quarters of East Renfrewshire's houses are classified as being Council Tax band D or above, compared to the Scottish average of 41% On average art, drama and sports activities, cost

£45.50 for a three month class



Chapter 1: Income from employment



#### Workstream

The East Renfrewshire Local Employability Partnership (LEP) is leading on this workstream and includes representatives from East Renfrewshire Council's Work EastRen team, Skills Development Scotland, Education including Adult Learning, Scottish Enterprise, Mental Health services, Department for Work and Pensions, Money Advice and Rights Team and East Renfrewshire Chamber of Commerce.

NHS Greater Glasgow and Clyde has broadly been able to continue employability programmes as part of our Widening Access To Employment (WATE) strategy. Where activity was paused due to the pandemic this is now being rescheduled. New areas have included our Kickstart programme with Facilities and our wider focus on Community Wealth Building.

#### Data and lived experience feedback

As mentioned in the 'Context' chapter above, we gathered feedback from lived experience, community and stakeholder engagement and desk-based data sources to understand the impact of Covid in East Renfrewshire. There were several findings which related to employment and access to work.

We have seen a change in profile of those seeking employability support during the pandemic. Business Gateway and Economic Development services have seen a significant increase in the number of 'work ready' people looking for support, for example following redundancy. While these residents typically require less intensive support from services, the range of assistance available is limited by Scottish Government funding being primarily targeted towards those who are not job ready. Nevertheless, this change in profile of demand means that the 'core' client group (e.g. those facing multiple barriers to employment) are facing increased competition from more 'work ready' residents.

A significant increase in contacts from self-employed residents was seen in the early months of the pandemic, including those ineligible for government support programmes. However, these cases appear to have fallen back as public health restrictions on businesses have eased.

We have also seen the benefit claimant count significantly higher than pre-Covid level and particularly so for 16–25-year-olds which could include young mothers (one of the key priority groups).

The research further tells us about the challenges faced in terms of mental health impacts, particularly for those caring for young children. This included some evidence of differences in impact across genders, with several female participants highlighting a loss of structure in their day and the challenges of balancing child-care with remote learning and other pressures. However, it should be noted that support services have also seen an increase in male clients, some with some with significant existing mental health needs and others with anxiety associated with employment or income.

#### Action taken

During 2021/2022 the Community Planning Partners across East Renfrewshire have taken action to increase income from employment. This includes;

#### Encouraging more local businesses to become Real Living Wage accredited

Living Wage Scotland worked in partnership with Business Gateway East Renfrewshire and East Renfrewshire Council to promote Living Wage accreditation to employers based in East Renfrewshire.

Businesses can apply online to become an accredited Real Living Wage employer and the Council offered funding to cover the cost of accreditation for the first year.

There are now over 2000 employers in Scotland who pay the real Living Wage. This includes 23 employers in East Renfrewshire, across the public, private and third sector, including the Council and Barrhead charity Include Me 2 Club (IM2C).

Paul McIlvenny, of IM2C said: "We decided to register for the Living Wage accreditation as we operate in sectors that, for a long time, felt devalued, always entry-level and have historically paid the national minimum wage. The Living Wage accreditation enables us to recognise the fantastic effort, energy and impact our team have in people's lives and across our communities."

The Economic Development and Business Gateway East Renfrewshire will continue to promote the Living Wage accreditation to employers based in East Renfrewshire

#### Increased support for in-work parents to remain active in the workplace, train and gain progression

The Work EastRen team continue deliver the Scottish Government funded Parental Employability Support Fund (PESF). The Parental Employability Support Fund (PESF) is collaboratively managed by Scottish and Local Government, providing dedicated support for low-income families. PESF offers support to:

- Lone Parents
- Parents with disabilities
- Young parents age 25 years and less
- Minority ethnic families
- Families with a disabled child
- Families with 3 or more children
- Families where the youngest child is under 1 year

Key Workers take a holistic approach where parents are supported to upskill and/or re-train, increasing family income, lifting themselves and their families out of poverty.

The fund will provide personalised support for parents who face barriers to progressing their careers, including help to gain qualifications, improving skills or work experience; money advice, and motivational support.

To date the Work EastRen team have registered 38 clients with 16 moving into employment and 6 who have entered into further vocational training.

Those registered on the programme also have to financial support help with travel to work and interview clothing.

#### **Case Study**

#### Concern

Rebecca\* is a 30 year old single parent living in East Renfrewshire, with a daughter that has additional support needs. Unfortunately, she has a criminal record relating to charges that were brought about when she was a teenager. Rebecca has always worked in hospitality and has managed to work her way to a supervisor in a well-known Glasgow Hotel. She hoped to move into work in the care sector but had concerns that her criminal record would prevent this.

#### Solution

Rebecca received financial support from the Parental Employability Support Fund (PSEF) to apply for a PVG which showed she would be able to work in this sector. The PES Adviser then worked alongside a job broker to find a work placement at a care home and supported her to complete an online learning course in Mental Health. This online course provided Rebecca with a boost for starting her work placement.

Rebecca attended a work placement which went really well. She was invited for an interview and the PES advisor supported her in preparing for this, so that she could attend feeling confident in her skills and knowledge and answer the questions given. Rebecca was offered a role with 21 hours and this works well with her childcare needs.

#### **Impact**

Rebecca is currently £34 a week better off and has explored her options in detail with the Money Advice Support Officer. Her mental health is much better and she feels she has gained some selfworth. Previously, Rebecca would not have taken this step, out of fear as to what her past had restricted her from doing, that people would judge her and that she wouldn't be able to work in the care sector. Now, with the help of the PES advisor, Rebecca has gained some care training, is in the process of starting to achieve qualifications related to her role and has progressed into a permanent position with further prospects.

#### Improving availability, access and update of good quality in-work support programmes

The NHS Greater Glasgow and Clyde employability programmes continue to provide ongoing recruitment of modern apprentices and support to existing apprentice cohorts; delivery of sector-based work academies and development of alternative pathways into employment; revised provision of careers awareness activity. They are further considering the feasibility of developing 'Academy approach' within HSCPs recruitment, adopting of Young Person's Guarantee and Kickstart.

Work EastRen undertook significant promotional work around the Parental Employability Support This included a new social media campaign and flyers that were Fund programme in 2020/21. distributed to partners.



## **Employability support** for disabled parents

We know it is difficult for parents with a disability to increase the family income, but our new support service can help.

Through the Parental Employability Support Rund, our dedicated officer can help parents with a disability learn new skills, check they are accessing any benefits they are entitled to and help search for jobs.

So if you are a parent with a disability, then get in touch: Call: 07501388115 or email: lynsey.ross@eastrentrewshire.gov.uk

For more information on how Work EastRen can help, visit www.workeastren.co.uk













## **Parental Employability Support Fund**

If you're a working parent on a low income or would like to get a better paid job and increase your family income, then we can help.

Through this Scottish Government fund, we can help you:

- learn new skills to improve your employment prospects,
- maximise your income from employment as well as from benefits, search for jobs and prepare for interviews.

#### So, if you are a:

- lone parent,
- family where the parent or child has a disability,
- parent with 3 or more children, parent from an ethnic minority,
- parent with youngest child under 1 years old or parent aged under 25 years old.

then get in touch with us to find out more.

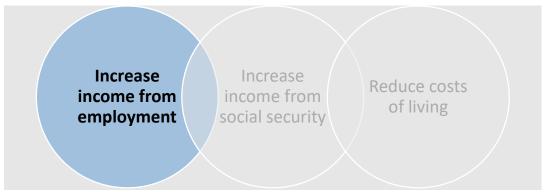
You can call 07920781991 or email naomi.nicol@eastrenfrewshire.gov.uk











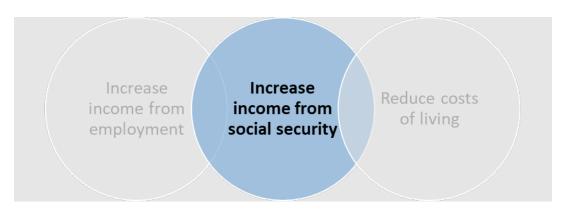
These actions are as accurate as possible at the time of writing. However, it is important to remember that actions will be subject to review as community planning partners further establish their recovery and renewal plans and once the impact of COVID-19 on the economy, jobs and income is more fully understood and priorities ahead are reshaped.

Change required: Encouraging	What we will do: Establish the East Renfrewshire Living Wage Action	How we will measure progress:
more local businesses to become	Group to encourage and support new and existing employers,	Increased number of accredited
real Living Wage accredited	including NHS GGC, to work towards real Living Wage accreditation.	real Living Wage employers.
	Leads: Local Employability Partnership, NHSGGC	Increased number of local
	Resources: Within existing resources	employers working towards real
	Target Groups: Low income families	Living Wage accreditation.
Change required: Increased	What we will do: Implement the East Renfrewshire local model of the	How we will measure progress:
support for inactive and in-work	Parental Employability Support programme and the UK Shared	<ul> <li>Number of participants achieving</li> </ul>
parents to remain active in the	Prosperity Fund. This will include employability support, vocational	qualification, increasing skills
workplace, train and gain	training and new employer recruitment incentives for businesses	<ul> <li>Number of participants achieving</li> </ul>
progression	employing local residents	an increase in income
	<b>Lead:</b> Work EastRen and delivered in partnership with Money Advice.	Number of employed participants
		gaining new employment or self-
	Resources: To be confirmed	employment
		<ul> <li>Number of participants sustaining</li> </ul>
		employment or self-employment

	<b>Target Groups:</b> Lone parents, economically inactive parents, person with a disability, 3+ children, ethnic minorities, youngest child <1, parents aged <25	<ul> <li>13/26/52 weeks after new employment start date</li> <li>Increase in the take up of employer recruitment incentives</li> </ul>
Change required: Design and inputs to employability programmes via Participatory Budgeting	What we will do: Engage with relevant stakeholders to help shape the design of future PES activity via a pilot scheme.  Lead: Work EastRen in partnership with the Local Employability Partnership  Resources: To be confirmed  Target Groups: Women, lone parents, person with a disability, 3+ children, ethnic minorities, youngest child <1, parents aged <25	<ul> <li>How we will measure progress:         <ul> <li>Number of participants achieving qualification, increasing skills</li> <li>Number of participants achieving an increase in income</li> <li>Number of employed participants gaining new employment or self-employment</li> </ul> </li> <li>Number of participants sustaining employment or self-employment 13/26/52 weeks after new employment start date</li> </ul>
<b>Change required:</b> Delivery of new Parental Transition Fund and Best Start, Bright Futures programme	What we will do: Design and delivery new Parental Transition Fund and Best Start, Bright Futures Programme via Scottish Government monies to meet local needs and to tackle the financial barriers parents face in	How we will measure progress:  • Number of participants achieving qualification, increasing skills
	entering the labour market, particularly over the initial period of employment and provide pathways into sustainable employment.  Lead: Work EastRen in partnership with the Local Employability Partnership  Resources: Budget from Scottish Government to be confirmed  Target Groups: Women, lone parents, person with a disability, 3+ children, ethnic minorities, youngest child <1, parents aged <25	<ul> <li>Number of participants achieving an increase in income</li> <li>Number of employed participants gaining new employment or self-employment</li> <li>Number of participants sustaining employment or self-employment 13/26/52 weeks after new employment start date</li> </ul>

As part of Fairer East Ren (our Local Improvement Outcome Plan), we have a specific plan to ensure residents have the right skills, learning opportunities and confidence to secure and sustain work.

Chapter 2: Income from Social Security



#### Workstream

The East Renfrewshire Social Security working group is leading on this workstream. This is a partnership group with representatives from the Council Revenues and Benefits department, the Money Advice and Rights Team, Department for Work and Pensions/Job Centre Plus, Adult Learning, Social Security Scotland Agency, the Council's Housing team, Citizens Advise Bureau and a local Housing Association.

In NHSGGC, financial advice services have continued and are returning to hospital settings. This includes the Special Needs in Pregnancy and Royal Hospital for Children financial advice and advocacy services which between them have supported over 400 families, many on very low incomes. A high proportion of these families fall in to one or more of the child poverty priority groups.

#### Lived experience

As mentioned in the 'Context' chapter above, we gathered feedback from lived experience, community and stakeholder engagement and desk-based data sources to understand the impact of Covid in East Renfrewshire. There were several findings which related to employment and access to work.

The Council's Money Advice and Rights Team (MART) and East Renfrewshire CAB both report that a significant proportion of those seeking financial advice and support during the pandemic were also experiencing mental health challenges. Research participants made clear that loneliness and isolation have been a key challenge for many, and that extended periods of isolation without in-person contact with family members have affected all parts of the community. In addition to the widespread effects of social isolation, some also highlighted the extent to which their mental wellbeing had been affected by job and financial insecurity, including reduced hours of work and reduced income.

There has been a significant increase in cases being handled by the Council's Money Advice and Rights Team (MART), and in Scottish Welfare Fund applications:

MART case numbers in 2020/21 represented a 75% increase from 2019/20, and an 83% increase from 2018/19. This was in large part due to MART being involved in COVID relief efforts during 2020/21, although by summer 2021 case numbers remained above pre-COVID levels

- Applications to the Scottish Welfare Fund increased by 37% between Jan-Mar 2020 and Jan-Mar 2021, translating into a 46% increase in Fund awards
- This increase was driven primarily by a 94% increase in Community Care Grant applications, translating into a 108% increase in awards
- CAB has also experienced a significant increase in demand for services, with 46% of CAB customers in August 2021 using the service for the first time

The experience of local services providing financial advice and support also indicates some shift in the profile of households requiring support. This has included an increasing number of in-work residents experiencing financial difficulties as a result of reduced hours and/or increased living costs, and more families affected by poverty for the first time. This contrasted with the more typical profile of demand for financial advice and support, and included residents in more affluent areas struggling with high housing costs and little or no savings following a reduction in their income.

Other key trends in the characteristics of those experiencing financial difficulties during the pandemic are summarised below:

- A significant increase in contacts from self-employed residents was seen in the early months
  of the pandemic, including those ineligible for government support programmes. However,
  these cases appear to have fallen back as public health restrictions on businesses have eased.
- An initial reduction in debt-related cases appeared to be the result of mortgage and credit freezes, and the Council ceasing to pursue arrears. However, this now appears to be changing as creditors begin to pursue debt that was on hold during the pandemic, and which may have increased over this period.
- Services have been contacted by substantial numbers of residents who have not had to ask
  for help before. These residents were typically referred via other services (such as schools or
  health services) or through the Council website. While services have sought to raise awareness
  of available support for those encountering difficulties for the first time, there is potential that
  some of these residents will be unaware of their options.

Between April 2021 and March 2022, the Money Advice and Rights Team (MART) worked with 1232 families with children and generated income of £852,000. In total MART assisted 3420 clients and generated income of £5,600,000.

Priority Group	Count Number of Cases
Carer for a disabled person	124
Child under 1 in household	16
Household with a disability	561
Lone Parent	147
Minority Ethnic Household	42
Parent/guardian 25 or under	3
Three or more children household	35

East Renfrewshire Citizens Advice Bureau provided assistance to 1141 families within the Child Poverty key groups, including assistance for 248 families who experienced a family breakdown, 37 parents seeking maintenance from a non-resident parent, and 27 application for pregnancy and baby payments.

#### Action taken

During 2021/2022 the Community Planning Partners across East Renfrewshire have taken action to increase income from social security, including;

#### Providing all PACE and PESF employability clients with financial inclusion support

All clients involved in either the Partnership Action for Continuing Employment (PACE) programme or the Parental Employability Support Fund (PESF) programme were offered individual financial inclusion support. This resulted in 62 families with children being given financial inclusion support in conjunction with employability advice and support and generated a financial gain for families of £514,000.

#### **Case Study**

#### Concern

Amy\* first approached the team with struggles financially having just moved home and in the midst of one of the coronavirus lockdowns. She is a single parent with a son who is not yet two years old. She had signed up to Universal Credit, however this led to her getting into debt through advanced payments which she was desperate for at the time.

#### Solution

The adviser gathered some of Amy's information, implementing an approach that ensured that while the immediate problems were dealt with, she was also supported to make a long-lasting change in her life.

Firstly adviser talked Amy through the process of a benefit check, making sure every step had been completed and that all information was up to date and accurate. This showed an opportunity to improve the council tax reduction she receives, which the adviser completed for her, leading to a saving of around £900 a year. To ensure that Amy was coping, weekly budgeting meetings were arranged to help her maintain a budget and avoid future debt, she was especially struggling with their utility bills.

Over the next four months these meetings continued with adviser helping arrange crisis grants and the team supporting person with a food bundle over Christmas. The adviser supported Amy in a holistic and bespoke way, assisting with communication with employability and internet usage as well. The adviser has also managed to arrange refunds and the cancellation of a contract client mistakenly took out several months ago.

#### **Impact**

Today Amy is feeling much more positive and in control. She is putting £10 a month aside into a savings account for their son, which is boosting her self-esteem tremendously. The adviser and the team have arranged for an energy grant to be paid to Amy to alleviate the stress, this will cover the energy bills for up to the next 3 months.

Amy is now looking forward to the future with their son and has built up the confidence and energy to arrange to move, currently saving for a deposit and looking for a job that will lead to a career.

#### Improving the knowledge of financial wellbeing within education

We have identified two primary schools as part of a pilot to embed advice services into an education setting. This will be delivered from April 2022. We have also agreed to provide training to nursery staff in identifying the signs of poverty.

Working alongside Early Learning and Childcare colleagues, the Money Advice and Rights Team have agreed a new referral process and policy to look at financial disadvantage when considering discretionary nursery placements for 0-3 years olds

# Improved parental access to benefits and income maximisation information and advice, including new referral pathways

We have continued to work in partnership to improve the Cancer Journey Service and have a well-established two-way referral system between Macmillan Cancer and money advice services. 51 referrals were received from MacMillan Cancer.

The Council Housing Team introduced a new direct referral process to the Money Advice and Rights Team (MART) for any tenant in arrears.

In addition to the 6 priority groups, we have identified staff as a key group to support and treat any employee from the ER family organisations as a priority group. This includes referrals to MART from Human Resources case officers. With the backdate pay award MART were available to offer advice to staff on how the backdate may impact their Universal Credit. 16 members of East Renfrewshire Council staff have been assisted by this service.

Further to this, to support employees with families at risk of child poverty, NHSGGC has a range of family friendly working policies and personal development programmes for career enhancement including bursary scheme. A pilot, in partnership with Home Energy Scotland, of staff energy and money advice has had good uptake extending the number of staff using our fuel poverty and staff money worries programme, although we cannot quantify how many of these are East Renfrewshire residents.

We continue to work in close partnership to deliver poverty-related training and briefing sessions to frontline staff including midwives, the Carers Centre, health visitors, GP Practices and others.

We are working in partnership to deliver the 'The Promise' including offering bespoke and dedicated services for income maximisation, debt reduction and employability advice to all care experienced young people and carrying out a financial assessment and benefit check for all kinship carers. All of East Renfrewshire's kinship carers have been offered a financial assessment and social security advice as part of the Kinship care support offered by HSCP and the council.

#### Case study

#### Concern

Luke\* is young 22 year old single parent, with a two-year old daughter. His daughter has complex medical needs and receives Disability Living Allowance. He is a former care leaver and was referred to MART from the Care Experienced Young People team. He recently split up from his partner who was claiming Child Benefit and Carers' Allowance in respect of their daughter. They were joint tenants, therefore the Universal Credit housing element was split between them.

When his partner moved out, Luke failed to notify DWP or HMRC. He was also only receiving 50% of Universal Credit because ERC housing needed partners to complete the relevant paperwork to allow housing to verify full housing costs with UC. This led to a build-up in rent arrears of £1124.

#### Solution

MART worked in partnership across the Council in order to support Luke to maximise his income and reduce his debts. MART worked with the Housing service to advise that they were assisting Luke and helped him get his UC housing costs backdated. They also worked with the HSCP, to get a supporting letter which was sent to UC, HMRC and DWP to get the DLA, Child Benefit and Carers Allowance paid to him. Lastly, MART provided a Humanitarian grant to Luke, to allow him to buy additional items like clothing and furniture for his daughter.

#### **Impact**

This partnership work allowed for housing costs to be backdated and ensured that Luke and his daughters' income from social security was maximised. This support and guidance allowed Luke to pay his arrears and helped him to manage his budget an ongoing basis. This has massively helped his confidence and his mental health. He is no longer burdened with the anxiety of debt or confusion around his entitlements, and can now focus on parenting his daughter and improving both of their lives.

# Improved parental access to benefits and income maximisation advice within NHSGGC health services

A pilot quality improvement programme to increase financial enquiry and referral to support within maternity has been progressed in one (GCC) area in 2021/22, learning from this will be shared more widely in 2022/23. Improving access to maternity services will be considered as part of ongoing Best Start implementation. The first awareness raising session with the Springburn Community Midwifery team was completed in March 2022. Referral pathways have been updated and supporting guidance has been developed and disseminated. Baseline and follow up referral data is being extracted from Badgernet to track progress. Data from local money advice providers for each HSCP/sector show the following **direct** referrals from maternity services as follows:

HSCP/Sector	21/22	20/21
North East Glasgow	93	48
North West Glasgow	200	107
South Glasgow	130	81
East Dunbartonshire	1	3
Inverclyde	0	1
Renfrewshire	15	18
West Dunbartonshire	61	36
East Renfrewshire	4	10

A Scottish Government financial inclusion quality improvement practicum to increase financial enquiry and referral to support within Health Visiting has been progressed in one (GCC) area in 2021/22, learning from this will be shared more widely in 2022/23. The QI approach will be supported and rolled out to support the delivery of the Universal Pathway in NHSGGC. Data from local FI service providers for each HSCP/sector show the following **direct** referrals from Health Visitors as follows:

HSCP/Sector	21/22	20/21
North East Glasgow	674	737
North West Glasgow	620	312
South Glasgow	1290	1424
East Dunbartonshire	69	49
Inverclyde	0	10
Renfrewshire	137	32
West Dunbartonshire	51	250
East Renfrewshire	14	7

The Money & Debt with Advocacy Service - Maternity Matters supports any women and when required her family, who attends the Special Needs In Pregnancy (SNIP) Maternity Service in Glasgow. It sees women who have multiple vulnerabilities. The service supports women to develop an action plan and an Advocate will work with the women to support the plan and facilitate attendance at other services from anything from 3 months upwards. A total of 243 referrals were made to the service during 2021/22 and a total of 258 repeat clients were also seen. 46% of new clients seen had an annual income of <£6k, 37% had an annual income of <£10k and a further 15% had an annual income of <£15k. Only 1% of new clients seen had an annual income >£15k to £25k. Therefore 99% of those the service has seen would be classed as living in poverty before seeing the service. 61% of service users identified that they had a disability. Financial gains were a total of £381,978.34 and a total of £51,380.85 in both housing and non-housing debt was managed for clients. A total of 49% of new service users were BAME and a total of 52% of service users needed an interpreter to engage with the service. 53% of those who used the service were <25 years old. 22% were lone parents with dependants and a further 43% were single parents who were expecting their first child. A total of 40 travel cards were provided to women who had no money to pay for travel to their Maternity Appointments. 8 clients who used this service lived in East Renfrewshire.

The NHSGGC Children's Hospital money advice service saw 339 referrals in 2021/2022 with a total 406 repeat clients also seen. There was a total of £2,007,066.33 in financial gains and a total of £146,799.19 in debt, housing and non-housing managed. Of those who used the service 77% had an annual income of <£15k before seeing the service and were living in poverty. 46% of those who used the service identified as having a disability with the service reaching families with a total of 238 children (<16) who also had a disability. 17% of those who used the service were BAME and 20% required a translator for their appointments. 11 clients were from East Renfrewshire.

NHSGGC has an equality outcome to improve perinatal care for women in poverty, minority ethnic communities and those experiencing gender based violence. Of the 10,472 women who booked for maternity care in 2021/22, 45% were in SIMD 1 and 2 zones. For those requiring an interpreter, 78% were in SIMD 1 and 2 zones. Baseline research with minority ethnic women, including women in persistent poverty, highlighted barriers to service access (including use of interpreting) and ways in which the experience could be improved. Initial actions to address structural barriers in the maternity pathway include piloting video interpreting in the early pregnancy pathway and improving access to the Maternity Booking Line through use of a patient interpreting code.

NHSGGC aims to understand families experience and impact of poverty for families with a child with a disability around the 3 key drivers of poverty. Plans to convene a Steering Group, scope out and commission research into needs of families with children and a disability in NHSGGC are underway. This research will identify themes and make recommendations for progress.

#### Additional demand on existing social security supports

Free School Meal (FSM) and Clothing Grant (CG) recipients have both increased from 2020/21 to 2021/22, with an 18% increase in FSM and 5% increase in CGs. There has been an increase in demand, and the new Revenues & Benefits system now automatically awards where applicable.

Council Tax Reduction (CTR) caseload has also increased – since March 2020, CTR has increased by 8% reflecting the impact of residents' changed financial circumstances over the past 2 years since Covid-19. Demand for the Scottish Welfare Fund (Crisis and Community Care Grants) has also increased significantly during this period.

#### New, pandemic related social security supports

Throughout 2021 – 2022 we have worked to deliver the Covid Self Isolation Support Grants and Low-Income Pandemic Payments. Residents accessing either of these grants were provided with the opportunity for a benefit check and information on managing debt.

We administered Family Bridging payments on behalf of Scottish Government and also provided additional 'top-up' payments from Humanitarian Support funding. £948,000 of Family Bridging Payments were made during 2021/22 (during Summer, Autumn, Winter and Spring). These payments supported around 1,700 school pupils. Free School Meal payments of £93,000 were also made, replacing the voucher scheme which had been used previously. Two "top up" payments were made during the Winter/Spring from Humanitarian funding, with an additional £84,000 supporting pupils receiving Free School Meals and a further £78,000 supporting 500 pupils receiving Clothing Grants only.

In addition to this, we provided a cash payment to all Looked After and Accommodated in December 2021 towards the cost of Christmas.

Throughout 2021-22, we operated a discretionary grant aimed at low-income households affected by the pandemic. Approximately £83,000 was paid to 390 households, 186 of which were families with children.

East Renfrewshire Citizen's Advice Bureau (ERCAB) is one of six bureaus in the country participating in a Scottish Government pilot aimed at eradicating the need for foodbanks. As part of this pilot, ERCAB has been providing shopping cards in place of referrals to the Foodbank, whilst also providing access to emergency income, money advice and wider holistic support services. We have issued £40,000 worth of vouchers to over 600 households with children; 1360 children reached in total. ERCAB are participating in an analysis with Citizens Advice Scotland and Scottish Government to assess the pilot, and if it can be progressed.

#### **Case Study**

#### Concern

In March 2021, Laura\* was supported to complete a Personal Independence Payment (PIP) review form by a ERCAB welfare advisers. In September 2021 Laura received a decision of 'no points' meaning the award of Standard Rate Daily Living and Enhanced Rate Mobility had now ended. Losing a vital 'gateway' Benefit such as PIP has had a devastating impact on Laura and her husband as they lost their entitlement to; Carers Allowance, Income Support and Housing Benefit. With no other source of income, the only suitable option was for them to make a joint Universal Credit claim. Being on UC has provided the couple with a regular income, but unfortunately they are financially worse off as entitlement only covered Standard Allowance and Housing Element.

#### Solution


While the PIP award is being challenged ERCAB have been able to relieve some of their financial pressures by providing regular fuel and food assistance – currently totalling to an estimated £500 client financial gain.

#### **Impact**

Having the shopping cards has made an incredible difference to this family as they have the freedom of going into a shop, browsing and picking up items of their choice, on a day that suits them.

From Jan 2022, the Money Advice and Rights Team (MART) has worked alongside ER Carers Centre to deliver a discretionary carers grant. MART carried out benefit checks for all applications. This grant was advertised via partners to focus on carers who have not been in touch with services before. The Carers Centre registered all applicants to their service and promoted their 'respitality' card: a local discount scheme aimed at carers. MART referred 104 clients to the carers centre and 72 grants were paid out.

#### Future Actions 2022 onwards



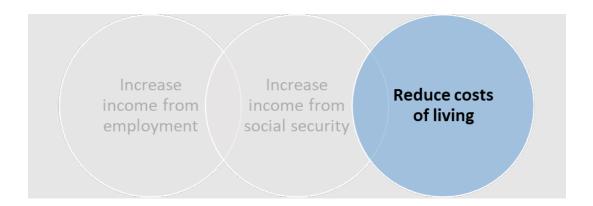
These actions are as accurate as possible at the time of writing. However, it is important to remember that actions will be subject to review as community planning partners further establish their recovery and renewal plans and once the impact of COVID-19 is more fully understood and priorities ahead are reshaped. Maximising income from benefits and entitlement will be key to mitigate impacts of anticipated rises in unemployment and under employment.

Change required: All parents involved with	What we will do: Employ a 1 year temporary Income Maximisation Officer to support clients seeking employment	How we will measure progress:
employability programmes are offered financial inclusion support	support  Lead: Money Advice and Rights Team  Resources: c.£30,000 for 1 Grade 7 post  Target Groups: recently redundant, people on furlough and those facing redundancy, those on low wage seeking to enhance skills and income	<ul> <li>Number of clients accessing services</li> <li>Number of clients having a positive outcome</li> <li>Verified financial gain</li> </ul>
Change required: Improved knowledge of financial wellbeing among school aged residents, parents and carers and staff.	What we will do: Deliver the Government's financial inclusion plan Lead: Education Department / Money Advice and Rights Team Resources: within existing resources Target Groups: school pupils , parents, carers and staff	Number of participants     Feedback from events

Change required: Improved parental access to benefits and income maximisation information and advice, including new referral pathways	What we will do: Provide debt and benefit advice in local communities through a Community Hub.  Lead: ERC Money Advice, Social Security Scotland, Citizen's Advice and Neilston Development Trust.  Resources: Staff from each agency  Target Groups: Low income families living in and around Neilston	<ul> <li>How we will measure progress:         <ul> <li>Number of families seeking assistance</li> <li>Number of clients having a positive outcome</li> <li>Verified financial gain</li> <li>Soft outcome feedback analysis</li> </ul> </li> </ul>
	What we will do: Develop a GP referral pathway to money advice services  Lead: ERC Money Advice and Rights Team  Resources: within existing resources  Target Groups: all priority groups	How we will measure progress: <ul> <li>Number of GP referrals</li> <li>Number of clients having a positive outcome</li> <li>Verified financial gain</li> <li>Soft outcome feedback analysis</li> </ul>
	What we will do: Produce digital resources aimed at residents more able to self-serve. 'How to guides' will be added to the Internet page along with links and descriptions to other services.  Lead: MART, CAB and Barrhead Housing Association  Resources: within existing resources  Target Groups: all priority groups, particularly new social security claimants	How we will measure progress:  • Page 'hits'  • Social media post 'reach'
	What we will do: Financial Assessments/Income maximisation for all priority HSCP children and family cases in East Renfrewshire Council including midwifery / health visiting and capitalising on NHSGGC's improvement work with BME communities and families with a disability  Lead: Health and Social Care Partnership / Money Advice and Rights Team / NHSGGC  Resources: within existing resources  Target Groups: Care experienced families	<ul> <li>How we will measure progress:</li> <li>Number of clients accessing the service</li> <li>Verified financial gains</li> <li>Soft outcome feedback analysis</li> <li>For NHSGGC, assessing patient experience of maternity pathway</li> </ul>

	What we will do: Provide non English speakers with access to volunteer interpretation services for assistance in claiming Social Security  Lead: Voluntary Action East Renfrewshire / Money Advice and Rights Team  Resources: within existing resources  Target Groups: non-English-speaking residents, residents with English as a second language	<ul> <li>How we will measure progress:</li> <li>Number of clients accessing the service</li> <li>Client feedback</li> <li>Verified financial gain</li> </ul>
*NEW* Change required: Improved availability of affordable credit options within East Renfrewshire	What we will do: Explore affordable credit options available for and seek to implement one or more provider within East Renfrewshire  Lead: Child Poverty Oversight Group  Resources: within existing resources  Target Groups: all priority groups	How we will measure progress:  • Affordable credit available for East Renfrewshire residents
*NEW* Change required: Enhanced use of data to provide insights and interactivity	What we will do: Explore options to enhance the use of data to allow the characteristics of those in poverty to be better understood and. In turn, to design and implement impactful solutions  Lead: Insights and Data Team  Resources: within existing resources  Target Groups: all priority groups	Availability of insight reports     Enhanced understanding of characteristics (including intersectionality) of child poverty in East Renfrewshire

Chapter 3: Costs of Living



#### Workstream

The Costs of Living group was newly formed to support this identified area of need as there was no existing 'natural home' for it. The group membership includes several East Renfrewshire Council departments including Economic Development, Housing Services, Education Department and Early Years Services. The group also includes members from partner organisations including Citizens' Advice Bureau, Home Energy Scotland and Citrus Energy.

NHSGGC continues to have a partnership agreement with Home Energy Scotland for patients and staff. To support our staff with money worries; another Staff Money Worries campaign was run in March 2022 and we are working in partnership with Home Energy Scotland to provide online information sessions

#### Lived experience feedback

As mentioned in the 'Context' chapter above, we gathered feedback from lived experience, community and stakeholder engagement and desk-based data sources to understand the impact of Covid in East Renfrewshire. There were several findings which related to employment and access to work

Fuel debt has been a significant factor during the pandemic, reflecting increased energy use as more people worked from home and continuing fuel price inflation. CAB has distributed around £80,000 in fuel vouchers during the pandemic to date, primarily to help those who had accumulated debt.

Services have seen an increase in demand for other support services for those in financial difficulty, such as food larders and clothing banks. This is also reflected in a 50%+ increase in demand for the Food Train service at the peak of lockdown, and the establishment of two food larders during the pandemic. Food larders appear to have played a particularly important role for households who may have fallen into financial difficulties for the first time, and for whom stigma associated with existing food banks may have been an issue (also reflected in the successful trialling of shopping vouchers being offered as an alternative to food banks). While this has clearly been a positive change for many residents, it is unclear the extent to which food larders have been as effective as other food banks in referring residents to other sources of advice and support.

In addition to the changing profile of demand during the pandemic, services also expressed concern around potential for a significant increase in need for financial support and advice over the coming period. This reflected concern that 'hidden' debt cases could emerge as creditors continue to reactivate pursuit of debt, and the impact of recent and further anticipated increases in fuel costs for levels of fuel debt. In relation to the latter group, it was noted that fuel poverty cases can take time to emerge as residents accumulate debt, and suggested that "the worst is still to come" in terms of the impact of fuel costs.

Similar concerns were also expressed in relation to other pressures on household finances. This included the effect of housing market inflation on private rent levels and concern around a potential rise in evictions, and a "perfect storm" of removal of the Universal Credit uplift, planned national insurance increases, and continuing price inflation.

#### Action taken

During 2021/2022 the Community Planning Partners across East Renfrewshire have taken action to reduce the costs of living, including;

#### Reducing energy costs for vulnerable families

East Renfrewshire Council has employed an Energy Cost Advisor to provide holistic advice and support to households facing energy poverty. The support includes reviewing bills and tariffs; switching suppliers; applying for grants; wiping out debts from pre-pay meters; reducing customer's payments; and helping people to get back on supply.

The Energy Cost Advisor works in partnership with other Council services, Barrhead Housing Association, support workers, Barrhead Health and Care Centre, RCA Trust and Home Energy Scotland.

The service started in October 2021 and the Energy Cost Advisor has helped over 40 households saving them approximately just over £10,000.

#### **Case Study**

#### Concern

Sharon\* is a 46-year-old single parent to a 22-year-old son and a 13-year-old daughter. Sharon has severe mental health issues as well as physical issues. Sharon had no electricity after tampering her meter and her gas was capped. Sharon's energy supplier wanted to remove her meter and would only replace it if she paid off the full debt and £300 for a new meter.

#### Solution

The Energy Cost Advisor arranged a home visit with Sharon along with her Housing Officer, Social Worker and her Community Psychiatry Nurse. The Advisor then worked with the provider on Sharon's behalf and arranged to have her electric meter fixed free of charge and get her gas uncapped.

#### **Impact**

Fortunately, this enabled Sharon to get her supply back on just before Christmas. This meant her son, who is in the army, was able to stay with her whilst home on leave and her daughter was able to spend Christmas in a warm home.

The Energy Advisor continued to work with the Housing Officer, Social Worker, Psychiatry Nurse and the Adult Support and Protection team to ensure Sharon in well-supported in a warm and comfortable home.

East Renfrewshire Citizens' Advice Bureau (ERCAB) worked in partnership with Barrhead Housing Association and East Renfrewshire Council to provide a fuel support scheme to help households with gas and electricity costs. Payments were made to households to support them with the weekly or monthly energy costs, and also as one-off payments to manage any energy debt. The scheme ran between June 2020 and March 2022 and during that time over 350 households have been supported, with approximately £100,000 being paid out.

#### Case study

#### Concern

Emily\* had been in debt with British Gas and was struggling to setup a payment plan which was affordable to her. Emily is a single parent to three young children and is in receipt of Universal Credit. Emily struggles with poor mental health.

#### Solution

Emily discussed her situation with ERCAB and was able to receive a lump sum of £400 towards her debt. This brought the debt down significantly meaning she was now able to afford a payment plan for the rest of the debt.

#### **Impact**

Emily was extremely grateful as this reduced the financial pressure on a day-to-day basis and she was now able to afford her gas and electricity payments. This has improved her financial situation and also helped with her mental wellbeing.

#### Increasing provision of affordable housing options to vulnerable groups

East Renfrewshire Council's Housing Service lets up to 250 empty homes per year and has a new build programme which aims to deliver an additional 362 new council homes. To date 98 homes have been delivered with a further 91 due for completion in 1st half of 2022/23. In addition, as the Strategic Housing lead for East Renfrewshire, the Housing Service supports the delivery of an additional affordable housing through Strategic Housing Investment Plan (SHIP). The SHIP and the Council's lettings plan aims to ensure that all existing and new social housing in East Renfrewshire is target to those most in need.

#### Reducing costs to families of school attendance and participation

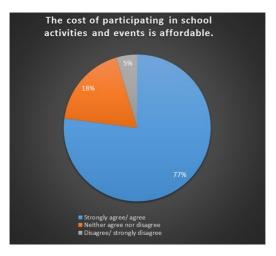
12 schools across the authority area have worked in partnership with the Education department since May 2021 to audit the cost of the school day. This builds on work undertaken together with all schools to raise awareness and deepen understanding of child poverty, including hidden poverty. The cost of

the school day practice sharing group met in October, January and March to collaborate on the audit process and create local action plans based on findings.

The audit process has been designed to allow analysis and comparison of the most significant costs to families in different school communities. Due to the impact of Covid-19 there have been delays in the audits in some locations therefore the audit overview is not yet complete. However, early indications suggest that school uniform is by far the most challenging costs for families in connection with school attendance and participation. Further results and analysis will be available later in the year.

The Education Department revised the Dressing for Excellence school uniform policy in February 2022 following thorough consultation with a wide range of stakeholders. The revised policy places increased emphasis on the importance of reducing the cost of uniform to families and stipulates that all school uniforms must be able to be purchased within the total amount of the school clothing grant. Adjustments to the lists of approved items have been made to enable savings for families where possible.

In a recent East Renfrewshire Council parental involvement and engagement census, more than three quarters of parents agreed that the cost of participating in school activities and events is affordable.



East Renfrewshire Council worked in partnership with local school uniform charity Back to School Bank to fund approximately 60 full uniform packs including winter items. The charity noted an ongoing increase in demand since 2020 including higher demand from older pupils and higher demand for Winter items, which both come with higher associated costs.

#### Reducing costs to families of Early Learning and Childcare

Pandemic restrictions meant that the Scottish Government delayed the legislative requirement to deliver 1140 hours of funded Early Learning and Childcare until August 2021. East Renfrewshire Council was able to implement 1140 hours from August 2020 in order to support families, but with reduced flexibility and without the provision of lunches for every child. However, during this period we did provide lunches to vulnerable children and families, including those impacted by poverty. A self-referral scheme was put in place and was publicised well within each Early Learning and Childcare setting, including during parents' inductions. With full implementation from August 2021, every child who is eligible for funded Early Learning and Childcare now receives a lunch as part of their provision in addition to milk and healthy snacks.

Within local authority settings food is provided by Facilities Management for 1875 three to five year old children and 123 eligible two year olds. 565 children access their 1140 hours entitlement with childminders and private or voluntary nurseries. These funded providers received an additional payment to cover food ensuring that all children receive this part of their ELC entitlement no matter where they access their provision.

#### Reducing costs to families of the pregnancy pathway

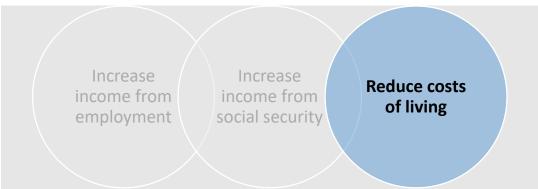
NHS Greater Glasgow and Clyde has progressed a pilot quality improvement project to increase financial enquiry and referral to support within maternity in one local authority area in 2021/22. The learning from this will be shared more widely with the other local authority areas within NHSGGC, including East Renfrewshire, in 2022/23. Improving access to maternity services will be considered as part of ongoing Best Start implementation

#### **NEW: Humanitarian Food Access Fund**

This one-off, temporary fund using Scottish Government Covid Funding, was administered through the East Renfrewshire Humanitarian Covid Response group. This fund was focused on providing financial resource to those food banks/larders that set up in response to the pandemic.

Three newly established food larder groups received a share of the £25,000 fund. The groups were set up as a direct response to the increased demand on local food banks to provide access to food for those hardest hit by the pandemic. East Ren Food Larder provides breakfast, lunch and dinner packs to over 50 households per week and offers a delivery service. Eaglesham Food Larder offers a trolley service open to anyone to help themselves once a week. Neilston Primary School Larder provides a breakfast trolley outside the school gates each morning, and also offers a holiday and weekend provision.

## Future Actions 2022 onwards



Change required: Reduced energy costs for vulnerable families	What we will do: Employ a fuel poverty officer to develop advice and guides to support those struggling to manage the costs of their household fuel.  Leads: East Renfrewshire Council  Resources: £35,000 (funded until March 2023, but unclear source of funding thereafter)  Target Groups: Workless households, low income households, lone parents	Number of people receiving energy advice     Increase in the number of people with affordable household fuel costs
	What we will do: NHSGGC partnership with Home Energy Scotland Leads: NHSGGC Resources: NHSGGC Health Improvement staff time Target Groups: Workless households, low income households, lone parents	

Change required: Increased provision of affordable housing options to vulnerable groups	What we will do: Work with local Housing Associations to consider their allocation policy in line with the priority groups  Lead: Housing Department and local Housing Associations  Resources: Within existing resources  Target Groups: Low income families	How we will measure progress:
Change required: Reduced cost to families of school attendance and participation	What we will do: Develop a Social Justice Strategy with a focus on resources, equity, participation, diversity and rights. This will incorporate our approaches to Pupil Equity Funding, Cost of the School Day and Closing the Poverty Related Attainment Gap. Reporting will continue to include a requirement to report on impact of interventions to reduce CoSD  Lead: Education Department  Resources: School PEF awards  Target Groups: Families in receipt of Free School Meals, other groups of children and young people identified by schools as experiencing poverty-related inequality and all families experiencing hidden poverty	**Mode will measure progress:     **School PEF Plans and Reports detailing planned interventions and positive impact on reducing the cost to families of attendance and participation in school     **Outcomes of Cost of the School Day audits across the authority area will be evaluated and used to plan next steps
	What we will do: Work with equalities coordinators and Head Teachers on CoSD including discussion on the clothing grant, Dressing for Excellence Policy and increased national provision of Free School Meals to P4 and P5 pupils  Lead: Education Department  Resources: School PEF awards  Target Groups: Families in receipt of Free School Meals, other groups of children and young people identified by schools as experiencing poverty-related inequality and all families experiencing hidden poverty.	We will measure progress     Schools actively adopting CoSD approaches will increase     Schools with universal uniform support strategies in place will increase
Change required: Continue to reduce cost to families of Early Learning and Childcare	What we will do: Continue to provide a hot meal for all eligible children attending an Early Learning and Childcare setting in East Renfrewshire, irrespective of their attendance pattern Lead: Education Department	How we will measure progress     Increase in the number of children and families accessing free food entitlement

## 

	Resources: Within existing resources Target Groups: Children aged 2, 3, 4 and 5 attending Early Learning and Childcare settings as part of their funded entitlement	Reduced food bill costs to families of children attending nursery
Change required: Reduced cost to families of the pregnancy pathway	What we will do: Work in partnership to look at how the cost of attending services can be reduced and how families can be supported to reduced costs of purchasing items for a new baby from the learning within this report.  Lead: NHS GGC  Resources: Within existing resources  Target groups: Children <1, other groups	Reduced costs to families during pregnancy

### Child poverty mitigating actions

It should be noted that this report outlines the changes to tackle the three drivers of poverty and therefore reduce the level of child poverty in East Renfrewshire. In addition to this, we recognise the importance of additional actions to mitigate the impact of child poverty. The wider Children's Services planning landscape combines a range of such actions, including under the Children and Young People's Plan 2020-2023 which involves a priority to increase social and economic opportunities.

#### **Family Wellbeing**

In 2021-22, in addition to fulfilling their statutory duties, East Renfrewshire's HSCP Children and Families Social Work teams have supported families to gain access to their early years' childcare entitlement and helped young people return to face-to-face teaching in schools' full time.

The continuous sharing of data and insights between HSCP and Education colleagues has ensured that all vulnerable families have access to the practical, emotional and financial support that they require, including individuals experiencing domestic abuse (particularly women) and families affected by parental mental health concerns and addiction. In turn, this has minimised incidents of crisis, family breakdown and ultimately, helped to keep children safe. Our close partnership work with Police, Women's Aid and Recovery Services has also reduced these risks and prevented more children and young people from being placed into care settings.

Our Social Work staff are vigilant to the signs of poverty and are familiarized with East Renfrewshire's approach to tackling this; being particularly conscious of the stigma surrounding this issue and the vulnerability for hidden poverty in our Local Authority.

The Social Work service also direct some of their activities towards supporting financial inclusion for families, working in partnership with the Money Advice and Rights Team (MART) to consider income maximisation as part of routine contacts. This helps to improve their income from social security, in order to mitigate the impact of poverty on children and families.

In addition, we identified our most vulnerable families and offered them assistance in purchasing items for winter wellbeing activities, including winter clothing such as wellies, waterproofs and insulated clothing. This provision helped to reduce the stress and financial burden in fraught households and encouraged healthy wellbeing and positive interactions that helped support their children. Our Support Workers also assist families by making charitable applications on their behalf for essential items such as white goods, beds, duvets, curtains etc.

Our Health Visiting Service play a vital role in mitigating the impacts of families most at risk of poverty. The team work alongside MART to identify and refer families onwards who would most benefit from assistance with income maximisation. This support includes promotion of the Best Start Grant and Early Learning Payment for families who are eligible, as well as highlighting and signposting families to local foodbanks and food share services.

Health Visitors will also refer at risk families to the Council Employability Officer for assistance with skills development and job applications. Alongside this, there is also continuous communication between the Team and the Job Centre, so that awareness of any local enterprise initiatives can be shared to parents/guardians. Referrals to Housing are also supported and promoted where existing accommodation is identified as a health and wellbeing barrier.

Overall, East Renfrewshire Council's HSCP Children and Families Social Work teams have worked in partnership with a multitude of wider Council services to provide wrap-around support that mitigates the impact of poverty and prevents further social inequalities for children and families most at risk, whilst also improving their physical and emotional wellbeing.

#### **Adult Learning**

During 2021 – 2022 Adult Learning Services worked with 48 parents to deliver blended learning opportunities supporting them to achieve their learning goals across the four areas of life: personal, family, work and community. Programmes included Literacy and Numeracy for Work & Family, Digital Cafés, ESOL for Work and Conversation Clubs to increase skills and confidence.

Within our ESOL provision, we supported 36 parents to engage and improve their English language using online learning options including WhatsApp groups and video calls. We created videos and padlets to support families who were new to Scotland and East Renfrewshire; sharing information and signposting to support services. ESOL for Parents courses have been delivered to ensure parents understand the Scottish education system and feel confident to support their children with learning and develop the language required to become more involved with educational establishments. This year, there was a demand for numeracy support and this programme has been supported by teachers from the ERC Maths Champions Network. We continue to run the ESOL for Parents Hub to share information and offer support.

Adult Learning Services delivered 12 digital devices and mobile Wi-Fi connections to parents this year through the Connecting Scotland programme. The team are trained as Digital Champions and continue to support the families to get online and gain confidence using the devices to support their children's learning, their own learning journey including completion of accredited courses, attending college courses and searching and applying for work.

As a team, we supported 17 parents to gain SQA qualifications working in partnership with Clyde College and West College Scotland, supporting them to work towards their employability goals. Courses included; ESOL, IT and Early Years & Childcare and Wellbeing. 5 parents were also supported to pass the B1 Life in the UK test.

#### **Get into Summer 2021**

During Summer 2021, we provided a range of Get into Summer activities which were planned and delivered in partnership between Education, Community Learning and Development, Culture and Leisure Trust, Social Work and East Renfrewshire Carers Centre.

Children and young people who were allocated places in the ERCL summer camps met a wide range of the criteria set out by the government. This included: 22 care experienced children and young people; 17 young carers; 83 from low income families; and 90 who were defined on SEEMIS as having an additional support need.

Of the 107 young people, aged 14 to 18, who took part in the range of trips and activities they codesigned with our CLD team: 27% live in poverty; 11 care experienced and 4 were young mothers who benefitted from provisions made for their young children (aged 2 and under) to join them. Certain activities were co-designed with our LGBT+ Youth group, and ring fenced for their participation at their request.

All families (770 children) who were provided with play kit bags lived in SIMD1-2. Furthermore, 41 of these children were care experienced.

Our two ASN summer programmes were targeted at 130 children and young people with significant additional support needs, most of whom attend specialist educational provision within East Renfrewshire. It should be noted that many other children and young people with significant additional support needs participated in other summer activities, such as the ERCL Trust summer camps, and adaptations were made as required to ensure they were able to enjoy the best possible experience.

In total over 2200 children and young people had first-hand experience of Get Into Summer activities. Many other family members, in particular parents and carers, will have benefitted through removing the need for them to provide child care and lunch.

#### Feedback

"It was great to get out of the house and try different sport. I really liked basketball and netball." (Child)

"I really liked the camps, getting outdoors and making new friends." (Child)

"I liked all the different activities and I wish I could go back to the camp again." (Child)

"a good way to catch up with... (community worker)" (Young person)

"the first thing I've done apart from school since before covid" (Young person)

"Just wanted to send a message to you and the team to say thank you so much for the time and effort you put into the activities during the summer holiday! Hope you guys realise the great impact you all had on child and all of us by giving child the opportunity to go out and experience activities he would never have done!" (Parent)

"Just thought I'd let you know child had a great time at Castle Semple, came home, said how tired they were, went upstairs for a shower then feel asleep. He even never came down for dinner, it's great what you are offering the young people, they normally don't do activities like these." (Parent) "She has been more confident with a new group and being outdoors." (Parent)

"He has gained confidence within himself, showing us what he's learned." (Parent)

"So crucially important for all of our family; provided respite for siblings, allowed mum to work and I cannot state how important it was for child to be back in his familiar school environment (over the summer) as he is so thoroughly routine driven." (Parent)

"Child is not able to visit many places or enjoy summer holiday activities the way other children can. So having a dedicated club for him to attend where his needs are well understood and well catered for is absolutely fantastic. It helps him enjoy activities outside of the home and to have a little exposure to socialising with other children." (Parent)

#### Provision of breakfast carts

Children and young people from 2 Secondary School and 8 Primary Schools in Barrhead, Neilston and Thornliebank have benefited from a no cost grab-n-go breakfast provision funded by the Humanitarian Fund. Over the course of this session, pupils have been able to help themselves to toast, cereal and fruit from a breakfast cart, prior to the start of the school day. Approximately 400 children and young people have benefited from this on a daily basis.

#### Removal of charges for instrumental lessons

As part of the first 100 days commitments of the new parliament, the Scottish Government abolished fees for instrumental music tuition in schools with effect from the start of session 2021/22. Funding was provided to support this policy with the intention that pre-pandemic levels of provision in local authorities could be sustained at no cost to families, and is intended to cover the cost of instrument hire as well as tuition. In terms of impact, families will no longer need to pay the £300 (or £225 for each sibling) annual charge for instrumental music lessons. Pupils eligible for free school meals or those studying music as part of national qualifications already received a full concession.

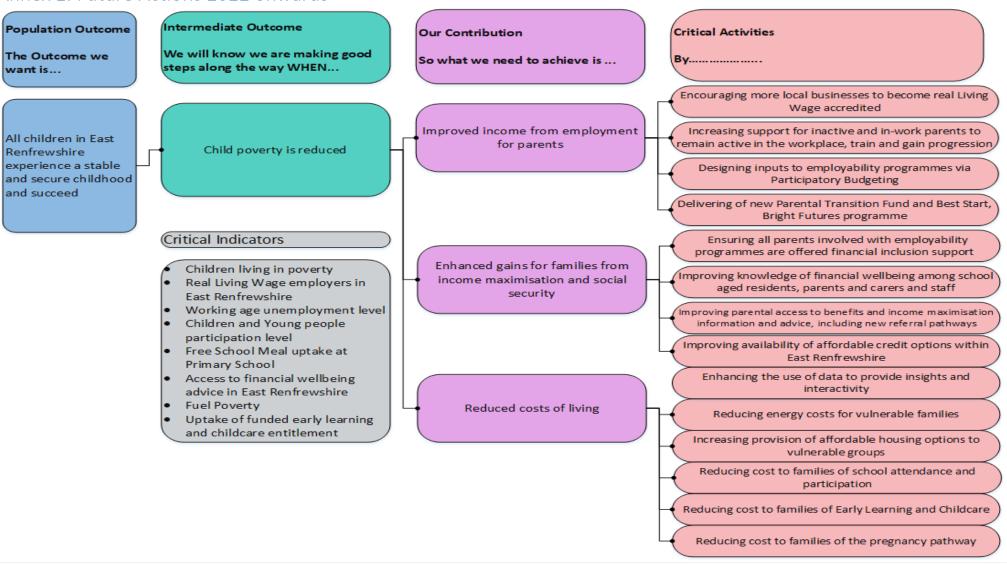
#### Conclusion

East Renfrewshire Community Planning Partnership has continued to keep a strong focus on child poverty and our role in both prevention and mitigation actions. We have engaged with those with lived experience of poverty, both directly and through frontline staff feedback, to inform and drive the required step-change in our area. Further, we have sought to increase the level and quality of data we collect to best identify the priority target groups.

This report outlines our intended future actions to continue to tackle child poverty. However, we acknowledge that the profile of poverty and demand on services continues to evolve as a result of the pandemic. Therefore, we will continue to monitor data and listen to lived experience feedback and use this to shape our decision making, actions and resources.

Child Poverty will remain a priority in East Renfrewshire and we will continue to monitor and drive step-change to response the immediate, medium and longer term needs of families in our area.

#### Annex 1: Future Actions 2022 onwards



# Annex 2: Agreed long term objectives for NHSGGC and associated local authorities

NHSGGC and the 6 associated Local Authorities have agreed the following high level approaches:

#### 1. Role as an employer

- Increase family friendly working approaches
- Attaining and maintaining Living Wage Employer Accreditation
- Parents as a priority group for interventions with staff who have money and debt worries
- Parents as a priority group in our Employment and Health approach
- Parents as a priority group for recruitment initiatives
- Child poverty a feature, as appropriate of Learning and Education programmes
- Child poverty outcomes in community benefit clauses

#### 2. Role as a service provider (Children and Families Settings)

- Ensure every opportunity is used to maximise income and reduce outgoings
- Develop innovative co-location models (e.g. with Social Security Services Scotland, Department of Work and Pensions)
- Ensure engagement with people with lived experience of child poverty to inform planning and review
- Analysis, where possible, of reach of interventions by Child Poverty Act priority groups (i.e. children of lone and/or young parents, children with disabilities and/or children of parents with a disability and black and minority ethnic children and also kinship carers)

#### 3. Role as a partner

- Leadership on child poverty at Community Planning Partnership Boards
- Influencing, from local and regional perspectives, key national partners (e.g. SSS, DWP, Health Scotland)
- Influencing, from a child poverty perspective, housing policy
- Influencing, from a child poverty perspective, transport policy

In addition, NHSGGC will -

- Ensure child poverty is comprehensively addressed in the Children and Families Universal Pathway
- Develop child poverty, as appropriate, as a 'golden thread' in Acute health improvement programmes
- Provide public health data for use in Acute and CPP areas

## Annex 3: Full profile of East Renfrewshire

Our analysis of the available datasets identifies the scale of child poverty in East Renfrewshire, compared to the benchmarking authorities, and Scotland as a whole. The data profile looks at differences in East Renfrewshire communities. We would expect this profile in upcoming reports, as more data becomes available in relation to the impact of COVID-19, particularly around the 'four harms'.

#### General

# East Renfrewshire has the highest proportion of children in any local authority in Scotland. And this is expected to grow

East Renfrewshire has a proportionately large population of children living in the area and a proportionately low level of child poverty in comparison to the national average.

East Renfrewshire has a population over 96,000<sup>[1]</sup> and this is continually growing and is expected to grow at an average rate of around 600 people a year until 2028<sup>[2]</sup>. Based upon National Records of Scotland (NRS) figures, this increase will be proportionally, the fourth largest of any local authority in Scotland.

There are 19,646 individuals aged between 0 and 16, this is the highest proportion of children in any local authority in Scotland. One in every five people living in East Renfrewshire is a child. 14.5% of people who report having a limiting long-term mental or physical condition have dependent children.

#### The proportion of children living in poverty in East Renfrewshire is the (joint) lowest in Scotland

Migration has a large impact on the population of East Renfrewshire and especially the child population. In 2019/20 over 570 more children (0-14) migrated into the area, with none leaving and in 2018/19 this figure was also nearly 500, meaning over 1000 more children have been added to the area in this two year period.

#### Child poverty rates are higher in some ward areas than others

There are around 3,000 children living poverty within East Renfrewshire. This amounts to 16% of children living in East Renfrewshire<sup>[4]</sup>. This is lower than the Scottish average and comparable with East Renfrewshire's family group in the Local Government Benchmarking Framework<sup>[5]</sup>.

In Barrhead, Liboside and Uplawmoor Ward has the highest rate of child poverty; whilst Clarkston, Netherlee and Williamwood Ward has the lowest. Poverty rates are very much influenced by housing costs therefore the overall rates are reported as poverty level 'after housing costs'. Housing data is not available at this level therefore the measures at ward level are 'before housing costs' therefore they are not comparable with the overall measures and we should assume the true levels of poverty are higher than those reported. With that caveat in mind, the before housing cost child poverty levels by ward are as follows:

Barrhead, Liboside and Uplawmoor	21%
Newton Mearns North and Neilston	12%
Giffnock and Thornliebank	9%
Newton Mearns South and Eaglesham	8%
Clarkston, Netherlee and Williamwood	5%

#### There are fewer young mothers in East Renfrewshire than the Scottish average

There were 48 children born in 2020 to mothers who were under the age of 25, this accounted for 6% of all births in East Renfrewshire. This was the lowest rate amongst the LGBF group authorities, along with being lower than the Scottish Average of 16% [6]

#### The number of lone parent households is predicted to increase in the coming years

Within East Renfrewshire there are over 11,650 households with children. Around 2,400 of these are lone parent households, a priority group highlighted by the Child Poverty Act as being at greater risk of poverty. It is projected that lone parent households will make up a greater proportion of the households in East Renfrewshire by 2026 growing to  $6\%^{[7]}$ , which is higher than the average Scottish increase.

#### Income from employment

East Renfrewshire remains a generally economically active local authority, with early indications that employment levels are beginning to recover from the last two years.

Generally, residents of East Renfrewshire are economically active, with low unemployment rates and low proportion of workless households.

There are around 57,000 individuals in East Renfrewshire of working age and 72% of these individuals are economically active which is slightly lower than the Scottish rate of 78% [8].

There are 1,500 people who are unemployed who are of working age which is a decrease of approximately 100 people compared to the previous year. This remains the lowest rate of the LGBF group.

18.4% of households in East Renfrewshire are 'workless' meaning there is no individual over the age of 16 in the household who is employed. This is an increase of 4% from the previous year. There is no reliable data available to identify how many of these households have children living in them, however the Scottish figure is 12.1% and it is assumed that the rate in East Renfrewshire is significantly lower than the Scottish average.

East Renfrewshire residents receive the highest average weekly full time pay in Scotland. However, residents are unlikely to be employed locally as those working in East Renfrewshire have the lowest weekly pay in the benchmarking group, with many workers earning less than the living wage

31% of children in East Renfrewshire come from mixed households (where a household contains at least one person aged 16 to 64, where at least one person aged 16 and over is in employment and at least one other is either unemployed or inactive)<sup>[10]</sup>. Local knowledge suggests this could be due to a common family dynamic of one high-earner parent and one stay-at-home parent, however there is no data available to evidence this. This type of household could be particularly vulnerable to poverty should their circumstances change, for example a relationship breakdown or loss of employment which many may have experienced in the two years.

The average weekly full time pay of residents in East Renfrewshire is £809, the highest in Scotland, and the average part time pay for residents is £308, which is also the highest in Scotland. However, we recognise that many of these residents are not employed locally as compared to the other LGBF groups, East Renfrewshire ranks as having the lowest weekly pay average when both full time and part time workers' salaries are combined. The average weekly pay for those working within the authority

for full time workers is £626 and for part time workers is £224.90<sup>[11]</sup>. Further, 31% of employees over 18 earn less than the living wage in East Renfrewshire, which is the highest rate against the LGBF local authorities and is more than double the Scottish average of 15.2%<sup>[12]</sup>.

There are 2,500 individuals in East Renfrewshire who have no formal qualifications, this translates to 4.4% of the working age population, compared to 5.7% the previous year. This is lower than the Scottish average of 7.7% and is the fourth lowest rate in Scotland.

#### Income from social security and benefits in kind

# East Renfrewshire residents are less likely than the Scottish average to receive income from social security and benefits

There are 2,096 children in low income families within East Renfrewshire. Of these, 880 children are in families where there is a lone parent<sup>[13]</sup>. 1,130 individuals are claiming for out-of-work benefits, this rate in East Renfrewshire (2%) is lower than the Scottish average of 3.8%<sup>[14]</sup> and 165 of these claimants were between the ages of 16 and 24. Overall, there are 15,920 children in families that are registered for child benefit, which equates to 81% of all children in East Renfrewshire however this is among the lowest proportion when compared to other Scottish local authorities<sup>[15]</sup>.

Overall, 57.2% of pupils in East Renfrewshire are registered for free school meals, with the figure being so high due to the universal roll out for pupils in P1-4. Within East Renfrewshire 7.5% of all primary pupils from P5 to P7 were registered for free school meals, which is lower than the Scottish average of 21.3%. In secondary schools 7.7% of pupils are registered for free school meals, which is, again, lower than the Scottish average of 17%, however this figure has been rising every year since 2018 when 6.2% of pupils were receiving free school meals<sup>[16]</sup>.

East Renfrewshire has a £120 for primary and £150 for secondary school uniform grant which parents/carers can apply for. We have an automated system to issue this grant each subsequent year without having to reapply. In East Renfrewshire 430 young people receive an Education Maintenance Allowances, across Scotland over 31,000 receive an EMA<sup>[17]</sup>.

#### Costs of living

The costs of living in East Renfrewshire are higher than average, particularly in relation to housing costs. Average house prices, average local authority rent and average council tax paid are all comparatively high.

The average property price in East Renfrewshire in 2022 has increased by 9.2% since early 2021 to rise to £274,223. This average is the second highest of Scotland's local authorities behind only the City of Edinburgh, with the average house price there being £315,070, with the Scottish average being £161,847<sup>[18]</sup>. The average weekly local authority rent for a property in East Renfrewshire is £77.39, which is the 7th highest weekly rent for a Scottish local authority<sup>[19]</sup>. This average is affected by the proportion of larger properties within the housing stock in the area. Anecdotally, we are aware of a high private rental market across the authority, with associated high weekly costs. However, there is no data available at a local level to evidence this as private rent statistics are broken down into Broad Rental Market Areas, with East Renfrewshire being part of Greater Glasgow.

In East Renfrewshire, 73% of households are in Council Tax Band D-F, 33% more than the Scottish average. The average amount of council tax that is paid in East Renfrewshire is £1,573, the highest price paid in Scotland. In the period 2017-2019, the fuel poverty rate varied from 13% in East Renfrewshire, although it is expected that this figure is much higher in 2022, due to energy costs climbing significantly.

There are a wide range of activities available to children in East Renfrewshire. On average art, drama and sports activities, run by East Renfrewshire Culture & Leisure, cost £45.50 for a three month class and there are classes that are paid for on arrival, which cost between £3.15 and £5 $^{[20]}$ . On average there is a 30% discount in these prices for concessions. There are also a wide range of more expensive privately run activities, and we believe this to be a thriving market, however there is no available data to evidence this.

The Active Schools programme delivered over 7,200 activity sessions in the 2018/19 academic year involving 8,200 individual children in East Renfrewshire<sup>[21]</sup>. The number of sessions and the number of participants has increased compared to those observed in the previous three academic years.

- ONS mid-year population estimates 2021
- [2] NRS 2018-based Population Projections by Council Area in Scotland
- [3] NRS Total Migration to or from Scotland
- [4] End Child Poverty 2019
- <sup>[5]</sup> These are local authorities that have similar characteristics, having similar levels of relative deprivation and affluence. These authorities are paired together for comparison over areas such as children, social work and housing.
- [6] NRS Vital Events Births
- NRS Household projections for Scotland, 2018-2028
- [8] ONS Annual Population Survey 2021
- <sup>[9]</sup> ONS Annual Population Survey 2021
- [10] ONS Annual Population Survey 2021
- [11] ONS Annual Survey of Hours and Earnings 2021
- [12] Annual Survey of Hours and Earnings Scotland, 2021
- DWP Households Below Average Income, 2019
- [14] ONS Claimant Count March 2022
- [15] HMRC Child Benefit Statistics, 2021

- [16] Scottish Government Pupils Census 2021
- [17] Scottish Government, Education Maintenance Allowances 2018
- [18] UK House Price Index Scotland, February 2022
- [19] Housing Revenue Account Statistics 2020-2021
- [20] East Renfrewshire Culture and Leisure
- [21] Local Authority Active Schools data 2018-2019