Business Operations and Partnerships Department

Director of Business Operations & Partnerships: Louise Pringle Council Headquarters, Eastwood Park, Giffnock, East Renfrewshire, G46 6UG Phone: 0141 577 3000 website: <u>www.eastrenfrewshire.gov.uk</u>

Date: 21 September 2023 When calling please ask for: Linda Hutchison (Tel. No 0141 577 8388) e-mail: <u>linda.hutchison@eastrenfrewshire.gov.uk</u>

TO: Councillor Andrew Morrison (Chair), Tony Buchanan (Vice-Chair), Provost Mary Montague and Councillors Paul Edlin, Annette Ireland, David Macdonald and Gordon Wallace.

AUDIT AND SCRUTINY COMMITTEE

A meeting of the Audit and Scrutiny Committee will be held in the Council Chamber, Council Headquarters, Eastwood Park, Giffnock, on <u>Tuesday, 26 September 2023 at 2.00pm</u>.

The agenda of business is as listed below.

Yours faithfully

Louise Pringle

L PRINGLE DIRECTOR OF BUSINESS OPERATIONS & PARTNERSHIPS

AGENDA

- 1. Report apologies for absence.
- 2. Declarations of interest.
- 3. Chair's Report.
- 4. Clarification Received on Queries Raised at Previous Meetings Report by Clerk (copy attached, pages 3 10).
- 5. 2022/23 Annual Accounts for the Council's Charitable Trusts and External Audit (International Standard on Auditing 260) Report – Report by Head of Accountancy (Chief Financial Officer)(copy attached, pages (11 - 28).

- 6. 2022/23 Annual Accounts and Draft Annual Audit Report for East Renfrewshire Council – Report by Head of Accountancy (Chief Financial Officer)(copy attached, pages 29 - 238).
- 7. Interim Treasury Management Report 2023/24 Quarter 1 Report by Head of Accountancy (Chief Financial Officer)(copy attached, pages 239 254).
- 8. National Fraud Initiative Update Report by Director of Business Operations and Partnerships (copy attached, pages 255 258).
- 9. Managing the Risk of Fraud and Corruption Fraud Response Statement 2022/23 (Including Audit Scotland Fraud and Irregularity Report 2022/23) – Report by Chief Executive (copy attached, pages 259 - 266).
- 10. Strategic Risk Register and Risk Management Progress Biannual Report Report by Chief Executive (copy attached, pages 267 290).
- 11. Review of Council's Risk Appetite in Relation to Reputational Risk Report by Chief Executive (copy attached, pages 291 296).
- 12. Local External Audit Report Best Value Thematic Report Year Ended 31 March 2023 - Leadership of the Development of New Local Strategic Priorities – Report by External Auditor (copy attached, pages 297 - 324).
- 13. Internal Audit Annual Report 2022/23 Report by Chief Auditor (copy attached, pages 325 344).

For information on how to access the virtual meeting please email:linda.hutchison@eastrenfrewshire.gov.uk

A recording of the meeting will also be available following the meeting on the Council's YouTube Channel <u>https://www.youtube.com/user/eastrenfrewshire/videos</u>

This document can be explained to you in other languages and can be provided in alternative formats such as large print and Braille. For further information, please contact Customer First on 0141 577 3001 or email <u>customerservices@eastrenfrewshire.gov.uk</u>

EAST RENFREWSHIRE COUNCIL

AUDIT AND SCRUTINY COMMITTEE

26 September 2023

Report by Clerk

CLARIFICATION RECEIVED ON QUERIES RAISED AT PREVIOUS MEETING

PURPOSE OF REPORT

1. To summarise the clarification received and circulated on queries raised at the meeting of the Committee held on 10 August regarding the Internal Audit Report on the *Council Tax System – Recovery and Enforcement*.

RECOMMENDATION

2. It is recommended that the Committee notes the position.

REPORT

3. In June 2022, the Committee endorsed the final observations and recommendations made by the Committee in April 2022 arising from its self-evaluation, agreeing to implement recommendations made as appropriate.

4. One of the self-evaluation observations made was that when queries on reports are raised at meetings, it is not always possible for answers to be provided at the meeting itself. Although the provision of clarification or assurances subsequently was considered acceptable, it was agreed, in the interests of transparency, that the Clerk should submit a summary of clarification received and circulated to the next meeting.

5. A related observation endorsed by the Committee was that it is useful, where possible, for Members to alert the Clerk or Chair in advance to issues they wish to raise at meetings. This is with a view to helping to ensure that answers can be requested, prepared and made available to the Committee where possible at its meetings, also in the interests of transparency. Members of the Committee are therefore encouraged to alert the Clerk or Chair to issues in advance to the extent possible.

6. The clarification provided on queries raised at the meeting on 10 August, which has already been circulated through correspondence, is itemised in Appendix 1 to this report.

RECOMMENDATION

7. It is recommended that the Committee notes the position.

Local Government Access to Information Act 1985

Report Author: Linda Hutchison, Clerk to the Committee (Tel.No.0141 577 8388) e-mail: <u>linda.hutchison@eastrenfrewshire.gov.uk</u>

Background Papers:-

1. Audit and Scrutiny Committee Agenda – 10 August 2023 (Item 7- Internal Audit Progress Report)

CLARIFICATION SOUGHT AND CIRCULATED FOLLOWING MEETING ON 10 AUGUST 2023 ON INTERNAL AUDIT REPORT ON COUNCIL TAX SYSTEM – RECOVERY AND ENFORCEMENT


DATE OF MEETING AND ITEM	ITEM AND ISSUE(S) RAISED	CLARIFICATION
10 August (<i>Item 7</i>)	INTERNAL AUDIT PROGRESS REPORT - APRIL TO JUNE 2023	
	It was agreed to seek comments from appropriate officers on various issues regarding the implementation of the new Council Tax system	Clarification was provided on a range of issues (see Appendix A). In summary, it was highlighted that the past few years have been challenging for the Council Tax Team. They have delivered a new system, with both back office processing functionality and customer facing functionality (Council Tax online), achieving this during a pandemic when staff and the supplier were working remotely. The Team also required to deliver several other large projects, with no additional resource and negligible funding at a time of reduced budgets. Room for improvement has been recognised and audit actions are being progressed and on track for completion.

CLARIFICATION CIRCULATED

ISSUES RAISED		CLARIFICATION				
(1)	Are the system reports non-standard to the software; if not, who is responsible for this; and why was this not anticipated upon planning for the software implementation?	 System reports are standard and Business Intelligence functionality allows ad hoc reports to be developed. Appropriate reports are produced every time recovery is run by the Team. It has taken time for changes to be embedded and the Team have continued to learn how to use appropriate reports and what follow up action is required. Reports are now believed to be sufficient and the audit action on this is closed. 				
(2)	Likewise for reports showing suppressed accounts and length of suppression.	 A new report has been developed using Business Intelligence allowing suppressions to be identified in a more concise format than the standard report and the audit action on this is now closed. 				
(3)	Regarding lack of functionalities resulting in little or no monitoring in key areas, what was considered when weighing up different software options and was this identified at the time?	 When the need for a change of system was identified, a full tender exercise was done. Suppliers in the Revenues & Benefits area are limited (only 1 responded to the tender exercise). NEC, the current supplier, is used extensively within the UK (19 Scottish Councils use this supplier for Revenues & Benefits). Issues experienced within the Team related to stretched resource, system change, operational demands, and other Scottish and UK Government demands through the pandemic and cost of living crisis. 				
(4)	How does the Council's software implementation compare to other local authorities, and why change from what was used previously?	 Change was driven by the previous Revenues & Benefits system, which was over 20 years old, coming to the end of its life, and its self-service options were limited. The move to the new system was challenging due to a significant change and it taking place during a pandemic when most of the Team and the supplier worked remotely. Despite these challenges, the back office system went live in December 2020 and Council Tax online went live in May 2022. Education Benefits online went live in July 2022 and Benefits online in May 2023. 				

(5)	What benefits were expected to be achieved by moving to the new system?	•	The main benefit expected and being realised is from the customer facing (self-service) functionality, rather than back office processing. Recent feedback from NEC (the supplier) highlighted that the Council is performing well and in the top quartile for customer facing statistics and engagement. This has been noticeable at forum engagements with the supplier, where other councils (which have used the system for some time) are asking East Renfrewshire Council staff for input to their own system development More than 6,000 residents have signed up to Council Tax online, and more than 50% of data is being processed through the online service.
	Why have several recommendations made in the previous council tax audit on reductions and liabilities (May 2022) not been implemented?	•	 As outlined, the Council Tax Team required to deliver a complex system change during a pandemic and subsequently had to support both Scottish and UK Governments:- Autumn 2021 - Delivery of over 5000 Low Income Pandemic Payments for the Scottish Government on top of daily activity, with no new resource and negligible funding for administration; Spring 2022 - Delivery of Cost of Living payments at short notice during the annual billing cycle (approximately 18,000 credits processed against Council Tax bills, requiring significant data analysis, new files and transactions); Autumn 2022 - With no new resource or funding, significant work to enable the Environment Team to deliver the <i>Scotland Loves Local</i> gift cards (Approximately 4,500 cards delivered involving data analysis and engagement, particularly to resolve residents' queries); and Spring 2023 - With no new resource and negligible funding for administration, the delivery of 2 types of Energy Support payments for the UK Government (although only around 100 payments were processed, this involved a time consuming new process requiring access to UK Government systems).
(7)	Further to (6) above, the revised timescale for this and if further follow- up work is to be carried out to ensure belated implemented?	•	The actions are in progress and on track for completion within the revised timescales.

(8) What is the nature of the errors made on customers' accounts and are they recurring or similar across different accounts?	 The spreadsheet for this shows where an arrangement is in place with a customer to repay debt owed for Council Tax (at the time of the audit in April, 13 customers were listed (none were due to error). Arrangements are entered into, either where there is severe hardship or could be where an error has resulted in a debt issue. If an error is made, the Team learn from this with continuous improvement of processes a priority.
(9) Are there any improvements to timescales for processing discounts and exemption applications arising from the transition to the new Council Tax administration software?	 The main benefit is the introduction of Council Tax online. This has resulted in target processing times for discounts and exemptions moving from 20 days (paper based) to 1 week (Council Tax online).
(10) Have the new systems resulted in revisions to procedure notes?	• Yes, standard operating procedures have been developed (audit action on track).
(11) Regarding procedure notes, is version control applied to identify updates and ensure staff are working to the most up to date ones?	 Yes, audit action on this recognised and on track.



EAST RENFREWSHIRE COUNCIL

AUDIT AND SCRUTINY COMMITTEE

26 September 2023

Report by Head of Accountancy (Chief Financial Officer)

2022/23 ANNUAL ACCOUNTS FOR THE COUNCIL'S CHARITABLE TRUSTS AND EXTERNAL AUDIT (ISA 260) REPORT

PURPOSE OF REPORT

1. The audited 2022/23 Annual Accounts for the seven charitable trusts that the Council acts as trustee for, have been amalgamated into one document and a copy is now submitted for consideration by the Audit and Scrutiny Committee. In addition, the External Auditor has prepared a report in respect of the Trusts, which is in compliance with the International Standard on Auditing (ISA) 260, for consideration. This report is included within the overall Council Annual Audit Report.

RECOMMENDATION

- 2. The Committee is invited to: -
 - Consider the report by External Audit;
 - Note and comment on the content of the 2022/23 amalgamated Annual Accounts for the seven charitable trusts that the Council acts as trustee for; and
 - Remit the report to the Council for consideration.

REPORT

3. The external audit of the 2022/23 Annual Accounts for the seven charitable trusts that the Council acts as trustee for has now been completed and the Council has been awarded an audit certificate for the amalgamated accounts, which has no qualifications. A copy of the Accounts is attached as Appendix 1.

ANNUAL AUDIT REPORTS

4. A copy of the Annual Audit Report, which provides an overview of the main issues arising from the 2022/23 Audit of the Trust Accounts has been prepared and forms part of the overall Council Audit Report. The Committee is invited to consider the document. The External Auditors will be attending the Audit and Scrutiny Committee meeting to speak to and discuss the report.

RECOMMENDATION

- 5. The Committee is invited to: -
 - Consider the report by External Audit ;
 - Note and comment on the content of the 2022/23 amalgamated Annual Accounts for the seven charitable trusts that the Council acts as trustee for; and

• Remit the report to the Council for consideration.

REPORT AUTHOR

Head of Accountancy -	Margaret McCrossan
Chief Accountant -	Barbara Clark Tel 0141 577 3068
	E-mail. Barbara.Clark@EastRenfrewshire.gov.uk
Report Date -	8 September 2023

BACKGROUND PAPERS

This report refers to the 2022/23 amalgamated Annual Accounts for the seven charitable trusts that the Council acts as trustee for (Lieutenants Duff Memorial Institute, Newton Mearns Benevolent Association, Janet Hamilton Memorial Fund, John Pattison Memorial Fund, Hugh & Janet Martin Memorial Fund, Netherlee School 1937 Endowment, Endowment for Talented Children and Young People) and the External Auditor's 2022/23 ISA 260 report in respect of the trusts.



East Renfrewshire Council Trusts Trustees' Annual Report and Financial Statements For Year Ended 31 March 2023

13



East Renfrewshire Council Table of contents

Trustees' Annual Report	3 - 7
Independent Auditors Report	8 - 10
Statement of Receipts and Payments for Year Ended 31 March 2023	11
Statement of Balances as at 31 March 2023	12
Notes to the Financial Statements	13



17 TRUSTEES' ANNUAL REPORT FOR THE YEAR ENDED 31 MARCH 2023

1. INTRODUCTION

The Trustees present the annual report together with the financial statements and the Auditor's Report for the year ended 31 March 2023.

ADMINISTRATION INFORMATION

Charity		<u>Charity</u>	
<u>Number</u>	Charity Name	<u>Number</u>	Charity Name
SC005976	Lieutenants Duff Memorial Institute	SC019475	Janet Hamilton Memorial Fund
			Netherlee School 1937
SC016641	Newton Mearns Benevolent Association	SC037293	Endowment
			Endowment for Talented Children
			& Young People (Wound up as at
SC019473	Hugh & Janet Martin Memorial Fund	SC037925	31 st March 2023)
SC019474	John Pattison Memorial Fund		

Contact Address East Renfrewshire Council Accountancy Section Rouken Glen Road Glasgow G46 6UG

	Names of Charity Trustees during the year and to date
Charity Name	of approval of Trustees' Annual Report
Lieutenants Duff Memorial Institute	Margaret McCrossan
Newton Mearns Benevolent Association	Margaret McCrossan
Hugh & Janet Martin Memorial Fund	Margaret McCrossan
John Pattison Memorial Fund	Margaret McCrossan
Janet Hamilton Memorial Fund	Margaret McCrossan
	Margaret McCrossan,
	Yvonne Donaldson
	Julie Roberts
Netherlee School 1937 Endowment	Lynn Sweeny
	Margaret McCrossan,
Endowment for Talented Children & Young	Mark Ratter
People	

Rob Jones Partner Ernst & Young LLP 5 George Square Glasgow G2 1DY

Trust DeedsCopies of Trust Deeds are available for Lieutenants Duff Memorial, Netherlee
School and Endowment for Talented Young People and can be obtained
from:

East Renfrewshire Council Rouken Glen Road Glasgow G46 6UG

Deeds for other charitable trusts are unavailable as this information was not passed to the Council at Local Government reorganisation from the outgoing authorities. All trusts are registered as charities with OSCR, and activity reflects historically agreed and approved activity in line with the descriptions outlined through registration with OSCR, approved on an annual basis by the Trustees.

2. STRUCTURE AND GOVERNANCE

East Renfrewshire Council Trust Funds are registered with the Office of the Scottish Charity Regulator (OSCR).

The trustee of all of the charities is the Chief Financial Officer of East Renfrewshire Council. For the Netherlee School 1937 Endowment, the Head, Depute Head and Principal Teachers also assume the role. The Director of Education and Chief Financial Officer are trustees for Endowment for Talented Children and Young People.

Endowment for Talented Children and Young People Trust was wound up as at 31 March 2023.

The Chief Financial Officer is the designated officer within East Renfrewshire Council with responsibility for the proper administration of the charitable trust's financial affairs. The Chief Financial Officer is responsible for keeping proper accounting records that are up to date and which ensure that financial statements comply with the Charities Accounts (Scotland) Regulations 2006.

3. MANAGEMENT OF FUNDS AND INVESTMENT POLICY

The trustees rely on the expertise of East Renfrewshire Council to manage the investments to ensure the maximum return at the least risk to each charity. In this way, the income stream for the future benefit of each charity is protected.

The funds of each charity are deposited with East Renfrewshire Council (see note 6).

4. OBJECTIVES AND ACTIVITIES

The objectives of each trust are as follows:

Charity Name	Purpose
	Provision of a building to house the Busby School District
Lieutenants Duff Memorial Institute	library and fund repairs to the building as required.
	Provision of comforts for the needy of the parish of
Newton Mearns Benevolent Association	Mearns.
	Charitable and Educational purposes for the residents of
Hugh & Janet Martin Memorial Fund	Barrhead
John Pattison Memorial Fund	Assisting the deserving poor in Barrhead
	Assisting the sick of Barrhead requiring nursing or
Janet Hamilton Memorial Fund	hospital treatment.
	Advance the education of the pupils and former pupils of
	the school by the provision of financial assistance and
Netherlee School 1937 Endowment	support.
	For the benefit of exceptionally talented children and
Endowment for Talented Children &	young people in the fields of the arts, culture and sport
Young People	having attended an East Renfrewshire School.

5. PERFORMANCE

Income comes from investment returns and any donations. Awards totalling £8,584 were made during the year to 31 March 2023, awards were disbursed as follows:

Charity Name	Awards Disbursed during the year to 31 March 2023
	1 application received. Payment totalling £7,530 was
Lieutenants Duff Memorial Institute	made
Newton Mearns Benevolent Association	2 Applications received. Payments totalling £95 were
Newton Means Benevolent Association	made
Hugh & Janet Martin Memorial Fund	1 application received. Payment totalling £50 was made
John Pattison Memorial Fund	1 application received. Payment totalling £52 was made
Janet Hamilton Memorial Fund	4 Applications received. Payments totalling £267 were made
Netherlee School 1937 Endowment	No applications received and no disbursement of funds.
	£590 balance provided to deserving pupils from schools
Endowment for Talented Children &	within the East Renfrewshire Council perimeter to progress
Young People	their musical talents. Trust wound up as at 31 March 2023

6. FINANCIAL REVIEW

Overview

In the year to 31 March 2023, Trust funds received income and held cash and bank balances as follows:

Charity Name	Income from Investments £	Income from Donations £	<u>Cash and</u> <u>Bank</u> <u>Balances</u> £
Lieutenants Duff Memorial Institute	£274	£0	£4,920
Newton Mearns Benevolent Association	£87	£0	£3,627
Hugh & Janet Martin Memorial Fund	£376	£0	£16,872
John Pattison Memorial Fund	£219	£0	£9,877
Janet Hamilton Memorial Fund	£1,183	£0	£52,549
Netherlee School 1937 Endowment	£427	£0	£19,375
Endowment for Talented Children & Young People	£13	£0	£0

21

Reserves Policy

Reserves are held by East Renfrewshire Council on behalf of each Trust and revenue income, generated from capital that has not been disbursed at 31 March each year, is invested in East Renfrewshire Council's Loans Fund.

7. DECLARATION

This report was signed on behalf of the Trustees on 26th September 2023 by:

Margaret McCrossan Head of Accountancy (Chief Financial Officer) East Renfrewshire Council

INDEPENDENT AUDITOR'S REPORT

INDEPENDENT AUDITOR'S REPORT

INDEPENDENT AUDITOR'S REPORT

STATEMENT OF RECEIPTS AND PAYMENTS FOR THE YEAR ENDED 31 MARCH 2023

The Statement of Receipts and Payments, as required by the Charities Accounts (Scotland) Regulations 2006, provides an analysis of the incoming and outgoing cash and bank transactions for the year.

If applicable, this Statement would also show any cash movements in relation to fixed assets. There are no such transactions for the current period.

Period ended 31 March 2023

	Nete	<u>Lieutenants</u> <u>Duff</u> £	<u>Newton</u> <u>Mearns</u> <u>Benevolent</u> £	<u>Hugh &</u> Janet Martin £	<u>John</u> <u>Pattison</u> £	<u>Janet</u> <u>Hamilton</u> £	<u>Netherlee</u> <u>School</u> £	<u>Talented</u> <u>Children/</u> <u>Young People</u> £
RECEIPTS	Note	Unrestricted	Unrestricted	Unrestricted	Unrestricted	Unrestricted	Unrestricted	Unrestricted
Donations		0	0	0	0	0	0	0
Income from Investments		274	87	376	219	1,183	427	13
Total Receipts		274	87	376	219	1,183	427	13
PAYMENTS								
Charitable Activities- Grants		(7,530)	(95)	(50)	(52)	(267)	0	(590)
Total Payments		(7,530)	(95)	(50)	(52)	(267)	0	(590)
Surplus/(Deficit) for the Year		(7,256)	(8)	326	167	916	427	(577)

Period Ended 31 March 2022

	<u>Lieutenants</u> <u>Duff</u> £ Unrestricted	<u>Newton</u> <u>Mearns</u> <u>Benevolent</u> £ Unrestricted	<u>Hugh &</u> Janet Martin £ Unrestricted	<u>John</u> <u>Pattison</u> £ Unrestricted	<u>Janet</u> <u>Hamilton</u> £ Unrestricted	<u>Netherlee</u> <u>School</u> £ Unrestricted	<u>Talented</u> <u>Children/</u> <u>Young People</u> £ Unrestricted
RECEIPTS							
Donations	0	0	0	0	0	8,789	0
Income from Investments	15	5	20	12	63	23	0
Total Receipts	15	5	20	12	63	8,812	0
PAYMENTS							
Charitable Activities- Grants	0	(317)	0	0	(1,451)	(6,875)	0
Total Payments	0	(317)	0	0	(1,451)	(6,875)	0
Surplus/(Deficit) for the Year	15	(312)	20	12	(1,388)	1,937	0

STATEMENT OF BALANCES AS AT 31 MARCH 2023

The Statement of Balances, as required by the Charities Accounts (Scotland) Regulations 2006, reconciles the cash and bank balances at the start and end of the financial year, with any surpluses shown in the Statement of Receipts and Payments.

The Statement of Balances also shows the final closing balances at the end of the year.

		<u>Lieutenants</u> <u>Duff</u>	<u>Newton</u> <u>Mearns</u> <u>Benevolent</u>	<u>Hugh &</u> Janet Martin	<u>John</u> <u>Pattison</u>	<u>Janet</u> <u>Hamilton</u>	<u>Netherlee</u> <u>School</u>	<u>Talented</u> <u>Children/</u> Young People
	Note	Unrestricted	Unrestricted	Unrestricted	Unrestricted	Unrestricted	Unrestricted	Unrestricted
		Funds	Funds	Funds	Funds	Funds	Funds	Funds
Bank and Cash in Hand								
Opening Balance		12,176	3,635	16,546	9,710	51,633	18,948	577
Surplus/(Deficit) for the year		(7,256)	(8)	326	167	916	427	(577)
Closing Balance		4,920	3,627	16,872	9,877	52,549	19,375	0
Investments Market Value at 31 March 2023				-				
Total Assets		-	-	-	-	-	-	-

The unaudited financial statements were issued on 7thJune 2023 and the audited financial statements were authorised for issue by the Head of Accountancy on 26 September 2023

Margaret McCrossan Head of Accountancy (Chief Financial Officer) East Renfrewshire Council The financial statements have been prepared in accordance with the Charities & Trustee Investment (Scotland) Act 2005 and the Charities Accounts (Scotland) Regulations 2006. They are designed to give a true and fair view of the financial performance and position of each Trust for the financial year.

27

2. Accounting Policy

Income, cash and investments are all administered in line with the Council's approved Treasury Strategy. <u>https://www.eastrenfrewshire.gov.uk/media/7401/Council-Item-05-ii-03-March-2022/pdf/Council Item 05ii - 03 March 2022.pdf?m=637813801413000000</u>. No investments are held by the Trusts.

3. Taxation

East Renfrewshire Council Trusts are not liable to income or capital gains tax on its activities. Irrecoverable VAT is included in the expense to which it relates.

4. Trustee Remuneration, Expenses and Related Party Transactions

a) No remuneration or expenses were paid to the trustees or any connected persons during the year 2022/23, however all Trustees are employed by East Renfrewshire Council and all costs associated with their employment are borne by the Council;

b) The Trusts received interest totalling £2,579 from East Renfrewshire Council at 31 March 2023 and all transactions incoming and outgoing are made via the Council's bank accounts;

c) The Council has not charged the charity any fees for legal, financial or administrative services provided during the year.

5. Grants

There were grants awarded totalling £8,584 during 2022/23.

6. Cash and Bank Balances

During the year the trust's balances were held by East Renfrewshire Council, which manages the administration of the funds on behalf of the Trustees. No costs were incurred by the trust for this administration. The Council also acts as the banker for the charity and, as detailed above, all transactions incoming and outgoing are made via the Council's accounts. The balances are repayable on demand. Interest is paid on balances.

7. Audit Fee

The audit fee of £8,704 for 2022/23 was borne by East Renfrewshire Council.

8. Subsequent Event

The Endowment for Talented Children and Young People was would up on 31 March 2023 and the balance will be disbursed in agreement with the purposes of the Trust.



EAST RENFREWSHIRE COUNCIL

AUDIT AND SCRUTINY COMMITTEE

26 September 2023

Report by Head of Accountancy (Chief Financial Officer)

2022/23 ANNUAL ACCOUNTS AND DRAFT ANNUAL AUDIT REPORT FOR EAST RENFREWSHIRE COUNCIL

PURPOSE OF REPORT

1. The Audit of the Council's Annual Accounts for 2022/23 has been completed and a copy of the Accounts is now submitted for consideration by the Audit and Scrutiny Committee. In addition, the draft Annual Audit Report to the Council and the Controller of Audit for 2022/23 has been prepared by the External Auditors making reference to the International Standard on Auditing (ISA) 260 report to those charged with governance.

RECOMMENDATION

- 2. The Committee is invited to: -
 - Consider the draft 2022/23 Annual Audit Report to the Council and the Controller of Audit and related ISA 260 report;
 - Note and comment on the content of the Council's Annual Accounts for 2022/23; and
 - Remit the report to Council for consideration.

BACKGROUND

3. The external audit of the Council's Annual Accounts for 2022/23 has now been completed and the Council has been awarded an audit certificate which has no qualifications. A copy of the Accounts is attached as Appendix 1.

REPORT

4. The financial position of the Council continues to be satisfactory. In particular, the Accounts show that: -

- The Council's affairs have again been managed within its operational budget, resulting in an overall improved position of £5.739m, much of which was of a one-off nature. The main variances were made up as follows:
 - improved income of £2.2m, including interest earned on temporary investment balances and higher Council Tax collection arising from new build completions
 - a lower requirement for miscellaneous budgets in relation to redundancies & other contingencies of £1.2m,

- teachers industrial action £1m and
- departmental underspends and increased service income, including staff vacancies and contract savings of £1.339m as a result of tight financial controls over service spending
- Transfers totalling £5,600k have been made to following reserves to address current pressures faced by the Council:

•	Modernisation Fund	£2,000k
•	Workforce Restructuring Fund	£1,500k
•	Repairs & Renewals Fund	£1,000k
•	Employee Wellbeing & Development Fund	£400k
•	Community Capacity Building Fund	£400k
•	Get to Zero Fund	£200k
•	Feasibility Fund	£100k

- After taking account of the budgeted drawdown of £5,253k, the £139k balance on the overall surplus has been allocated to the non-earmarked reserve resulting in a net decrease in this reserve of £5,114k.
- The balance in the Council's non-earmarked reserve as at 31 March 2023 is £6,658k which equates to 2.3% of the annual budgeted net revenue expenditure and is within the Council's Reserves policy to hold a minimum level of around 2% and an upper target of 4%.
- Significant Covid-19 spend of £8,744k has been incurred during the year of which £5,523k was funded from the reserve set up at the end of 2020/21. Further funding was also received during the year totalling £3,221k. The year-end Covid-19 reserve balance was £8,562k which will be allocated fully in 2023/24 to support residents and the local economy.
- The Council's overall General Fund reserve balance (including earmarked funds) as at 31 March 2023 totals £52.114m. This is an increase of £5.925m from last year and mainly reflects the establishment of the new £14.8m Service Concession Reserve, after seeking approval to revise the PFI debt arrangements. In total, over £45.456m of General Fund reserve balance is earmarked for specific purposes.
- Capital Expenditure of £46.189m was invested during 2022/23 despite progress on sites being impacted by increased costs and resource shortages.
- An operational deficit of £0.069m has been made on the Housing Revenue Account, this decreasing the accumulated surpluses brought forward on that Account to £1.798m.

DRAFT ANNUAL AUDIT REPORT AND RELATED ISA 260 REPORT

5. A copy of the draft Annual Audit Report, which provides an overview of the main issues arising from the 2022/23 Audit of the Council, has been prepared along with the associated ISA 260 report to those charged with governance. The Committee is invited to consider the documents. The External Auditors will be attending the Audit and Scrutiny Committee meeting

to speak to and discuss these. The finalised Annual Audit Report will be circulated to members in due course.

RECOMMENDATION

- 6. The Committee is invited to: -
 - Consider the draft 2022/23 Annual Audit Report to the Council and the Controller of Audit and related ISA 260 report;
 - Note and comment on the content of the Council's Annual Accounts for 2022/23; and
 - Remit the report to Council for consideration.

REPORT AUTHOR

Head of Accountancy -	Margaret McCrossan
Chief Accountant -	Barbara Clark Tel 0141 577 3068
	E-mail. Barbara.Clark@EastRenfrewshire.gov.uk
Report Date -	8 September 2023

BACKGROUND PAPERS

This report refers to the Council's Annual Accounts for 2022/23 and the External Auditor's Annual report to the Council and the Controller of Audit for 2022/23.



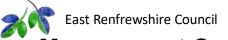
AUDITED ANNUAL ACCOUNTS 2022/23



Management Commentary	4 – 31
Statement of Responsibilities	32
Annual Governance Statement	33 – 39
Remuneration Report	40 – 48
Comprehensive Income and Expenditure Statement	49
Movement in Reserves Statement	50
Balance Sheet	51
Cash Flow Statement	52
Note 1 Accounting Policies	53 – 65
Note 2 Expenditure and Funding Analysis	66
Note 3 Note to the Expenditure & Funding Analysis	67 – 68
Note 4 Accounting Standards that have been issued but have not yet been adopted	68
Note 5 Expenditure and Income Analysed by Service	69
Note 6 Critical Judgements in Applying Accounting Policies	70
Note 7 Assumptions Made about the Future and Other Major Sources of Estimation Uncertainty	70 – 71
Note 8 Comprehensive Income and Expenditure Statement –Items of Income and Expense	72
Note 9 Events After the Balance Sheet Date	72
Note 10 Movement in Reserves Statement – Adjustments between Accounting Basis and Funding Basis under Regulations	73 – 74
Note 11 Movement in Reserves Statement – Transfer to/from Earmarked Reserves	75
Note 12 Comprehensive Income & Expenditure Statement – Other Operating Expenditure	76
Note 13 Comprehensive Income and Expenditure Statement – Financing and Investment Income and Expenditure	76
Note 14 Comprehensive Income and Expenditure Statement – Taxation and Non-specific Grant Income	76
Note 15 Property, Plant and Equipment	77 – 80
Note 16 Heritage Assets	80
Note 17 Heritage Assets: Five Year Summary of Transactions	80
Note 18 Intangible Assets	81
Note 19 Financial Instruments	82 – 84
Note 20 Debtors	84
Note 21 Debtors for Local Taxation	85
Note 22 Cash Flow Statement – Cash and Cash Equivalents	85
Note 23 Creditors	85

East Renfrewshire Council Contents (cont'd)

<u>contents (cont d)</u>	
Note 24 Provisions	86
Note 25 Balance Sheet – Unusable Reserves	86 - 89
Note 26 Cash Flow Statement – Operating Activities	89 – 90
Note 27 Cash Flow Statement – Investing Activities	90
Note 28 Cash Flow Statement – Financing Activities	91
Note 29 Agency Services	91
Note 30 External Audit	91 – 92
Note 31 Grant Income	92 – 93
Note 32 Related Parties	93 – 95
Note 33 Capital Expenditure and Capital Financing	96
Note 34 Leases	97 – 98
Note 35 Private Finance Initiatives and Similar Contracts	98 – 102
Note 36 Impairment Losses	102
Note 37 Termination Benefits	103
Note 38 Pension Schemes Accounted for as Defined Contribution Schemes	103
Note 39 Defined Benefit Pension Schemes	104 – 109
Note 40 Contingent Liabilities	109
Note 41 Contingent Assets	109
Note 42 Nature and Extent of Risks Arising from Financial Instruments	109 – 114
Note 43 Prior Year Restatements	114
Housing Revenue Account Income and Expenditure Statement	115
Notes to the Housing Revenue Account	116
National Non Domestic Rates Account	117
Council Tax Income Account	118 – 119
Common Good Fund	120 – 121
Group Comprehensive Income and Expenditure Statement	122
Group Movement in Reserves Statement	123
Group Balance Sheet	124
Group Cash Flow Statement	125
Notes to the Group Accounts	126 – 132
Glossary of Terms	133 – 134
Independent Auditor's Report	135 - 138



Management Commentary

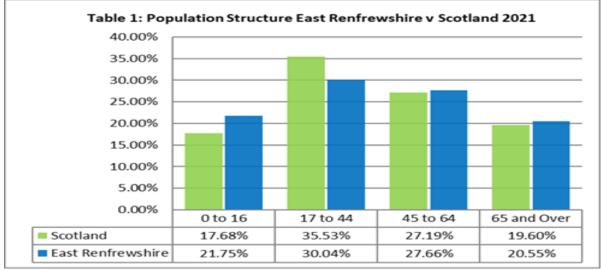
1. Introduction

This statement outlines key messages on the objectives and strategy of the Council and its financial performance during 2022/23 and also indicates issues and risks which may impact upon the finances of the Council in the future.

East Renfrewshire and the local authority

East Renfrewshire is situated to the south of Glasgow. It covers an area of 67 sq miles (174 sq km). The north of the area comprises the urban areas of Giffnock, Newton Mearns, Clarkston, Thornliebank and Barrhead. Each of these settlements has a distinctive character. In the extensive hinterland to the south, lie the villages of Uplawmoor, Neilston, Waterfoot and Eaglesham. Approximately 16% of the area is urban and 84% is rural.

The population of East Renfrewshire at 30th June 2021 was 96,580*. This is our highest ever population, with an increase from 2020 of 0.54%. The 2018-2028** Population Projections show that East Renfrewshire's population will steadily increase by 6.4%. The table below compares the current population of Scotland and East Renfrewshire, and shows that East Renfrewshire has a higher proportion of the population under the age of 16, compared to that of Scotland, as well as a higher proportion of those aged 45 to 64, and 65 and overs.



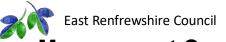
*Source 2021 Mid-Year Population Estimates, National Records of Scotland published 3rd August 2022.

** The publication 2020 Based Population has been delayed

The council provides a wide range of vital services to the public such as schools, social care, highways and footpaths, parks, refuse collection and housing. There are eighteen councillors, across five multi-member wards, representing the interests of the community. The administration during 2021/22 was made up of a coalition comprising of 5 SNP, 4 Labour and 1 Independent. Following the Local Government elections in May 2022 the composition of both the council and administration changed to 6 SNP, 5 Labour, 5 Conservative and 2 independent, with a minority administration comprising 5 labour and 1 independent. The management of East Renfrewshire was led by the Chief Executive, Lorraine McMillan who retired in the summer of 2023 and has been followed by Steven Quinn on 14 August 2023, who is the fourth Chief Executive of East Renfrewshire Council.

Annual Accounts

The Accounts for East Renfrewshire Council are set out on the following pages in the form of statements which, as certified by the Chief Financial Officer in the Statement of Responsibilities,



present a true and fair view of the financial transactions of the Council operating as a going concern during the year to 31st March 2023. The Accounts are prepared in accordance with the Code of Practice on Local Authority Accounting in the United Kingdom.

The financial statements show the Council's main sources of funding and provide an account of expenditure on service activities. A summary of the Council's Financial Performance is provided later in this Commentary.

The accounts identify two major categories of expenditure, Revenue and Capital. Revenue spending covers the day to day operational expenditure for each service while capital spending covers expenditure on the acquisition, construction and improvement of assets needed to provide services where the benefits will be derived over a number of years.

1. Objectives and Strategy of the Council

East Renfrewshire Council's vision is to be a modern, ambitious council creating a *fairer future with all*. Following an in-depth analysis of need in our communities we have identified 5 ambitious outcomes that we are delivering on with our partners as set out in our Community Plan incorporating Fairer East Ren. Our Outcomes are:-

Early Years and Vulnerable Young People	All children in East Renfrewshire experience a stable and secure start to their lives and are supported to succeed	
Learning, Life and Work	East Renfrewshire residents are healthy and active and have the skills for learning, life and work.	
Environment and Economy	East Renfrewshire is a thriving, attractive and sustainable place for businesses and residents.	
Safer, Supported Communities	East Renfrewshire residents are safe and live in supportive communities.	Ring and Report 0400 013 0076
Older People and People with Long-term Conditions	Older people and people with long-term conditions in East Renfrewshire are valued; their voices are heard and they enjoy full and positive lives.	



In order to deliver these outcomes well, we have also identified 5 capabilities that we need to excel at as a Council. These are the focus of our improvement work to maintain our position as one of the best councils in Scotland. They are:

FIVE CAPABILITIES

PREVENTION	 We will Choose to prevent problems from occurring in our communities, rather than trying to fix what has already gone wrong. We will Instinctively take a preventative approach in our daily work, placing children, early years and the reablement of our elderly at the heart of how we plan services.
EMPOWERING COMMUNITIES	We will Place a high value on listening to local people and asking for their views. We will work hand in hand to plan and deliver the services that truly make lives better. We will Listen, understand and respect, empowering our communities to do more for themselves.
DATA	 We will Seek and share meaningful information to plan our services and measure if we are getting it right. We will not collect numbers for the sake of it. We will Use data to plan, we will evidence what works, and we will benchmark what we do with those who might be doing it better.
MODERNISATION	We will Continually look for ways to modernise and improve how we do things. We will make it easier for local people to access our services. We will Put a stop to bureaucracy and inefficient processes. We will focus on what is best for local people and not what is easiest for us.
DIGITAL	 We will Choose to be digital by default wherever possible. We will examine and digitise our processes to make it easy for people to access our services online. We will Encourage local people to use our website and social media to speak to us, and each other, 24/7, 365 days a year.

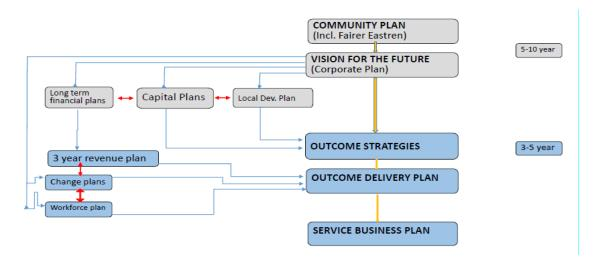
38



Strategic Planning and Performance Outcomes

The Council has well established strategic planning and performance management arrangements which are embedded into the work of all employees linking our vision, strategic plans and outcomes through to services' business plans and employees' roles. All employees are working towards achieving our vision to be '*A modern ambitious Council creating a fairer future with all*', with the ultimate aim to make people's lives better.

We have an integrated approach to strategic and operational planning. The diagram below illustrates how our medium and long term strategies and operational plans are integrated.



Our **Vision for the Future** sets out a forward direction and ambition for the Council over a 10 year time period. The Council approved an updated Vision for the Future in February 2020. Vision for the Future is currently being updated with stakeholders and Council considered a report on progress, with an outline forward plan, in June 2023. The vision will be further shaped by engagement taking place with community planning partners, networks and groups throughout 2023.

Our **Community Plan** (incorporating Fairer East Ren, East Renfrewshire's Local Outcome Improvement Plan) sets out the strategic outcomes and priorities for the Community Planning Partnership. For the Partnership and the Council there are joint strategic outcomes spanning individuals' life stages highlighted above. Link to plan click <u>here.</u> <u>https://www.eastrenfrewshire.gov.uk/media/8378/Community-plan-2018-to-</u>2028/pdf/Community_Plan_2018_V4_FINAL_26_June_1.pdf?m=638029010808800000

Fairer East Ren is the part of the Community Plan focusing on tackling inequalities and closing the gap between communities. In 2020-21 a set of themed transitional plans for Fairer East Ren was approved covering child poverty, inclusive economic recovery, community well-being and connectivity and safe and connected communities. A one year update of the plan was agreed at Council in April 2023. Link to plan click <u>here</u>. <u>https://www.eastrenfrewshire.gov.uk/media/8297/Fairer-East-Ren-transition-plan-</u>

202220223/pdf/Fairer East Ren transition plan 202220223.pdf?m=638011746726930000

Our **Outcome Delivery Plan (ODP) 2022/23** builds on Vision for the Future and conveys what the Council is doing to contribute to the delivery of the agreed Community Planning local outcomes as well as a set of organisational outcomes focusing on our customers, employees and our levels of efficiency. A one year update of the plan was agreed at Council in April 2023. Link to plan click <u>here</u>. <u>https://www.eastrenfrewshire.gov.uk/media/7939/Outcome-Delivery-Plan-2022-</u>2023/pdf/Read the Outcome Delivery Plan 2022 to 2023.pdf?m=637926985033670000



Our performance

The Council's strategic performance management arrangements include a six monthly cycle of performance review meetings involving the Chief Executive, each Director and service managers, as well as elected members' scrutiny of performance at Council. The annual strategic end year performance report 2022/23 was considered at Council on 28 June 2023 and can be found using the following link: <u>https://www.eastrenfrewshire.gov.uk/media/9288/Council-Item-10-28-June-2023/pdf/Council Item 10 - 28 June 2023.pdf?m=638231204317170000</u>

40

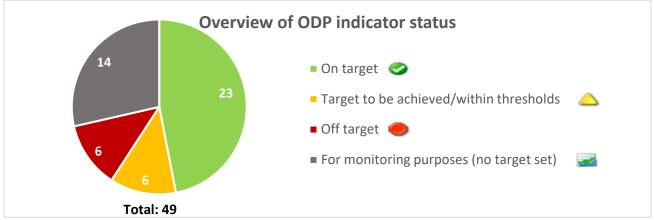


Figure 1: Performance overview Outcome Delivery Plan (2022-23)

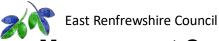
A high level analysis of the strategic indicators in the Council's Outcome Delivery Plan (2022/23), shows 23 targets were met, six indicators had an amber status (where although target was still to be achieved at year this was not concerning. Targets were not set for 14 indicators, these were included for monitoring purposes. Of these 13 were education based measure, targets were not set given post-pandemic impact issues, as well as the changing context at the national level prompted by Scottish Attainment Funding requirements. The issues are currently being considered with new targets set for the academic year time period 2022-26. The Health and Social Care Partnership (HSCP) indicator on percentage of adults supported at home who agreed that they are supported to live as independently as possible, is a data only indicator and no specific target is set. Latest data (21/22) shows improving direction of travel on this indicator. Six indicators were off target and these are discussed below, as well as examples of the work being undertaken to achieve the outcomes for our residents, businesses and communities. Absence data for 22/23 is under review and therefore performance against the indicator target will be reported at a later date, when the data is verified.

Despite the challenging circumstances and the additional demands still being placed on services overall we performed extremely well across our strategic outcomes including educational attainment, supporting local businesses, providing new affordable housing, improving the energy efficiency of our street lighting, reducing carbon emissions, and recycling rates. Further information on progressing our strategic outcomes is listed below.

Strategic Outcome 1 - All children in East Renfrewshire experience a stable and secure childhood and succeed.

Status	Definition	Number	
0	On target	1	
\triangle	Target to be achieved/within thresholds	1	
	Off target	2	
	For monitoring purposes (no target set)	1	

Outcome 1 - Indicator status summary



East Renfrewshire continues to be the sector leading in Children's Services, supporting parents to provide a safe, healthy and nurturing environment for their families. The ODP measures shows that 100% of children with multi-agency child protection plans have seen an increase in their level of safety at three monthly review periods. However, provision of advocacy services to children indicator is off target (red) at 61% and work is being undertaken to ensure a more consistent offer. There has been a significant increase in breastfeeding in our most deprived (SIMD 1) areas from 7.5% to 17.9% (red), however there is still work required to meet our target of 25%. The gap between breastfeeding rates in the most affluent (SIMD 5) and the most deprived (SIMD 1) areas, has decreased for the second year in a row, which is a positive change of direction from the increasing gap seen between 2017 and 2020.

41

Supporting children and families to recover from the global pandemic continues to be a priority. In East Renfrewshire the Family First team work with parents across the authority to help develop confidence and increase their skills by building on their strengths and supporting them to make links within their local community. A total of 340 families were supported by Family First service with 80% reporting an increase in confidence in various aspects of their life impacted by the pandemic. In addition, those participating reported an increase in communication between family members, providing an opportunity for a more sustainable and independent approach to recovery. Bespoke and targeted support to 24 families, focusing on increasing confidence and reducing concerns about leaving their children when entering employment has taken place, funded by Economic Recovery Funding. Reports indicate an improvement in wellbeing and employability skills.

All eligible children, including those choosing to defer entry to primary 1, are able to access their statutory entitlement of up to 1140 hours of funded early learning and childcare in a flexible way to suit their circumstances. Responding to feedback from families through the biennial consultation, increased flexibility has been made available, with families able to supplement their child's entitlement by purchasing additional hours to meet different commitments, such as employment, training or caring commitments.

The Healthier Minds Service, established with support of a range of stakeholders during the pandemic, has also continued to support the mental health and wellbeing of children and young people, with 416 individual children and young people supported during the year. It continues to have a significant impact, with 93% of children & young people supported reporting improved mental health and wellbeing.

Strategic Outcome 2 - East Renfrewshire residents are healthy and active and have the skills for learning, life and work.

Status	Definition	Number
0	On target	2
\triangle	Target to be achieved/within thresholds	2
	Off target	1
	For monitoring purposes (no target set)	12

Outcome 2 - Indicator status summary

East Renfrewshire Council continues to perform at the highest level across all attainment measures, meeting our ambition to be one of Scotland's top performing education authorities. In addition, the department continues to perform strongly across all other achievement measures. This performance is achieved very efficiently, ranking average in terms of cost per pupil place. It is recognised that performance in tackling the attainment gap has been impacted by the Covid-19 pandemic, which continues to offer challenges across our education establishments. This has particularly impacted on pupils from more deprived backgrounds, resulting in the widening of the gap in primary attainment.

East Renfrewshire Council

Through planned interventions, including the refresh of Pupil Equity Fund guidance and the launch of the Strategic Equity Fund, the department will continue to focus on efforts to tackle the attainment gap.

The participation rates amongst young people remains the highest level nationally, with 97% of 16-19 year olds participating. The proportion of school leavers (latest data) entering positive destinations was 98.5% the highest to date and well above the national average of 95.7%. The number of school learners undertaking and successfully completing a wide range of vocational qualifications with our further and higher education partners continued to grow in 2021/22 with 462 young people enrolled in a broad range of courses, a welcome increase following the reduction during the pandemic.

Attendances at sports/leisure centres and library visits have met target and positively we are continuing to see growing numbers of residents participating in leisure activities and people returning to use the libraries. Citizens' Panel respondents' on perceptions of their own levels of participation in fitness activities have dropped, however, East Renfrewshire Culture and Leisure Trust are working hard with customers to understand customers' needs and are regaining pre-pandemic levels of attendance and usage.

Strategic Outcome 3 - East Renfrewshire is a thriving, attractive and sustainable place for businesses and residents

Status	Definition	Number
0	On target	7
\triangle	Target to be achieved/within thresholds	2
	Off target	0
	For monitoring purposes (no target set)	0

Outcome 3 - Indicator status summary

East Renfrewshire Council continues to work with partners to help implement post Covid recovery measures. A particular focus has been to assist those furthest from the labour market into sustainable employment as well as helping increase footfall in our town centres by encouraging people to shop local via the Scotland Loves Local initiative and our Shop Local campaigns. We continue to provide a wide range of support and advice services in relation to town centre resilience, business survivability and growth and support to those looking for work or better paid work. Although there has been some underspend in the City Deal budget (off target) due to delays in two projects involving third parties, there has been progress in other regeneration projects. The Placed Based Investment Programme in 2022/23 funded over £553,000 in local regeneration projects which included the refurbishment of the Barrhead Waterworks for the local community food growing initiatives. Recycling rates increased in 2021/22 (56.6% to 58.1%) placing East Renfrewshire back as top recycling council in Scotland. This figure is well above the national average of 42.7% and is showing a significant bounce back as Covid-19 restrictions are lifted.

Despite a slight decrease in satisfaction, the majority of respondents to our Citizens' panel (86%) continued to rate our parks and open spaces positively. We completed a range of projects in 2022/23 to improve the quality and ensure variety in the type of open space, play and sports facilities available to residents.

Our Council target of building 270 new affordable homes (cumulative Local Housing Strategy target 2017-2023) has been exceeded with 344 being completed. 64 new build Council homes were delivered in 2022/23, 63% of a total of 102 new homes, as part of this programme. There remain challenges with the delivery of homes due to market conditions and the availability of labour and



materials, however, there are a further 60 or so new affordable homes expected in 2023/24. £5m has been invested in capital programme improvements for our tenants during 2022/23, covering a range of works including new kitchen installations and heating system upgrades.

Our Capital Improvement Programme continues with the additional investment of £3m per year up to and including 2023/24 in our road network. This aspect of the Capital Plan has now been extended to 2028/29 as part of the 2023/24 approved budget and the annual investment has increased to £3.5m per annum. 51 carriageway and 13 footway resurfacing schemes were completed in 2022/23, with assessment and prioritisation of schemes being based on agreed criteria. Our programme of replacing our street lighting lanterns with LEDs continues with 86% now LED helping to reduce our energy consumption by almost 16% compared with last year.

We continue to expand the Active Travel infrastructure across the authority with recent completion of two new shared use facilities on Stewarton Road and A77 Ayr Rd, introduced permanent segregation along Netherlee Road and construction has commenced on a new £1.2m active travel corridor on the A77 Ayr Road. We have played a supporting role to the Climate Clyde Forest (the regional initiative to increase tree canopy cover) and the £2.6m Levern Restoration project has restored a large area of derelict land in Barrhead town centre by relocating the river to create waterfront openspace, safe routes to school and increased flood capacity to mitigate climate change.

Strategic Outcome 4 - East Renfrewshire residents are safe and live in supportive communities

Outcome 4 - Indicator status summary

Status	Definition	Number
0	On target	5
\triangle	Target to be achieved/within thresholds	0
0	Off target	2
	For monitoring purposes (no target set)	0

East Renfrewshire remains one of the safest places to live in mainland Scotland and we work with our partners to maintain communities' safety. We continue to see a reduction in the number of reported crimes in the area with a low of 227 per 10,000 population in 2022/2023 from 265. Data on noise complaints dealt with by community wardens show 390 were made with 175 of these classified as anti-social behaviour. 17 of these calls (9.7%) were from customers who had previously reported issues with their neighbours. This is 8% off target, however an improvement on the proportion of repeat calls from last year which was 10.4%.

During 2022/2023 there was a significant focus on building strong, resilient communities to support recovery from the pandemic and respond to the cost-of-living challenge. In the reporting period, 125 projects received funding to deliver activities in local communities as a result of Participatory Budgeting (PB) events delivered by Linking Communities and Voluntary Action East Renfrewshire.

Despite the ongoing challenges post-pandemic a detached youth work programme has continued in East Renfrewshire. From April 2022 the ongoing programme of street work in 5 areas spent over 390 hours in local communities, making 1578 contacts with young people. This also includes weekend detached youth work provision.

Alcohol and drug treatment support is often responding to very complex issues, and journeys are person-centred. Those in our community who are experiencing harm from alcohol and drug use, 5% moved from treatment to recovery. This is off target and has reduced by 4% from the previous year. Positive performance on the measures in outcome four, show that residents continue to be protected from harm and abuse. Women's' Aid East Renfrewshire reported of 98 reviews, 90% reported



improvements. The Community Payback Order has successfully helped 100% of respondents surveyed at end of programme avoid reoffending. For the past five years, 100% of individuals identified as being at risk of harm have had a protection plan put in place.

Strategic Outcome 5 - Older people and people with long term conditions in East Renfrewshire are valued; their voices are heard and they enjoy full and positive lives

Status	Definition	Number
0	On target	5
\triangle	Target to be achieved/within thresholds	0
	Off target	1
	For monitoring purposes (no target set)	1

Outcome 5 - Indicator status summary

Despite continuing demand pressures on HSCP services we remain committed to supporting older people and people with long-term conditions to live independently. There has been a fall of 12% in the number of individuals whose care needs have reduced following a period of reablement. This was at 48% last year and indicates a growing demand on care packages in the community. Performance for supporting older people and those with long-term conditions to live safely and independently in communities is overall more positive. Nearly 97% of individuals aged 65+ live in housing rather than a care home or hospital. There is however some disparity in these figures across HSCP partnerships and further work is being undertaken by Scottish Government to refine. We also see a high percentage of individuals reporting their 'living where you/as you want to live' needs met at 89%. There has been a slight increase in % of people aged 65 or over with long term care needs receiving personal care at home.

We aim to ensure carers are valued and their wellbeing is met however there has been a decrease in those reporting that the quality of life for carers needs are being fully met to 89%, though still above target. HSCP colleagues are working closely with East Renfrewshire Carers Centre to identify and support all unpaid carers including those who are part of the local workforce. There was an increased burden on carers during the pandemic and there was a focus on providing remote support during the period. There is a short-term working group working to renew the Short Breaks opportunities for carers in response to requests for a more flexible approach from carers. The Carers Strategy is currently being revised and updated to reflect the introduction of the HSCP's new Supporting People Framework with a programme of engagement with carers, young carers, stakeholders and community groups. The Carers Centre was provided with £25,000 from Covid reserves funding in 2022/2023 to provide discretionary payments to carers to alleviate cost-of-living pressures.

Organisation Outcomes – Customer, Efficiency, People

Organisation Outcome - Indicator status summary

Status	Definition	Number
0	On target	3
<u> </u>	Target to be achieved/within thresholds	1
	Off target	0
	For monitoring purposes (no target set)	0

* absence indicator not included as data under review.



We have three organisational outcomes under the topics of Customer, Efficiency and People in the ODP. These focus on how we are delivering for our customers, supporting our staff and ensuring all our resources are managed efficiently.

Findings from our latest Citizens' Panel² survey show most respondents (63%) are satisfied with Council services. Although this is a small reduction compared to last year and our target is still to be achieved, this reflects the national picture across Scotland. The most recent comparable results from the Scottish Household Survey, show a downward trend in levels of satisfaction with local services. The Council at 63% compares favourably with the national figure of 53%. Other key findings from Citizens' Panel; showed that residents thought the Council and its staff were professional (69%), reputable (63%), works in partnership (63%) and helpful (61%). Full results from the Citizens' Panel report can be accessed at www.eastrenfrewshire.gov.uk/media/8914/2022-Citizens-Panel-Report/pdf/ERCP_2022_Survey_report.pdf?m=638145631684030000

In these challenging times when budgets are strained it is essential that all our assets are managed efficiently. We maintain our robust approach to financial planning and have effective monitoring in place. This has ensured in 2022/23 we are on track to meet the target on the actual Council revenue outturn against the revised revenue budget with details available in the Key Financial Ratios below. In year improvements to the Finance system including better budgetary control and financial transaction reporting is providing a more efficient service for managers checking the status of budgets throughout the year.

Public Performance Reporting

For more information on how the Council is performing, including trend data, planned activities, targets, and benchmarking information visit:-<u>www.eastrenfrewshire.gov.uk/performance</u>

Workforce Planning

The key workforce priorities to support the Council's delivery of services are to have:

- Empowered, resilient and engaged employees at all levels of the organisation;
- A diverse, skilled workforce;
- A flexible workforce that embraces change, innovation, and digitisation and delivers customer focussed services.

The Council's Workforce Plan is aligned with our budget planning. A single year budget has been set for 2023/24 and it is hoped to return to a multi-year process in future years. Planning over a longer period allows for better prediction of potential changes to workforce shape and size and allows time to plan appropriately for these changes to the workforce.

The last year has continued to be challenging with the workforce supporting recovery and renewal after the Covid-19 pandemic. The Scottish Government have made additional funding available to support delivery and recovery services. It has been challenging getting the appropriate resource in place at times and services have been supported with higher than normal levels of recruitment activity. The Council is currently experiencing increased turnover rates making it difficult to recruit and retain candidates in certain areas.

From 8 July 2022 Covid-19 absence is now recorded within the absence figures. There is an increased focus on health and wellbeing to support our employees during these difficult times and promotion and signposting to assist with a number of areas including mental health and financial assistance.

The Council continues to support hybrid working with The Way We Work initiative set-up to review our approach to work styles and looking at the property and technology supports we need to put in place to support our workforce.



The financial plan now set out for 2023/24 indicates a Council budget shortfall of £18.1m. After applying £10.2m of reserves and a 6% increase in Council Tax generating £3.8m, savings of £4.1m are needed across Council services and it is estimated that there will be a reduction of up to 50 full time equivalent from the current Council structure. There are further savings to be taken by the IJB (Integration Joint Board) and Leisure Trust and decisions will be agreed through their governance routes if there is any impact on workforce. We have continued to manage reductions through natural turnover and voluntary early retirement and redundancies and a commitment has been made that this approach will continue for 2023/24.

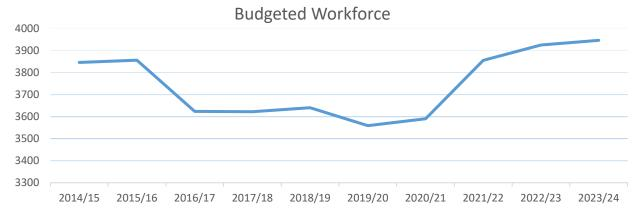
We continue to ensure that we will have the appropriate number of Local Government Employees and Teachers with the correct qualifications, registration and skills in the correct roles. During these challenging financial times we continue to review our structures and operating models to introduce and establish more cross-functional and collaborative working to improve resilience. The Council is currently offering Voluntary Redundancy to employees in specified service areas to support the required budget reductions.

The council's Digital Transformation Strategy has 3 strands: Business Systems & Processes, Customer Experience and Workforce Productivity. The resource supporting this work has transitioned into permanent contracts which brings permanency to the organisational structure. It is recognised that investment in development of our processes will ensure the council can continue to deliver services that meet customers' expectations.

The council has a workforce plan in place and the 2021-24 Workforce Plan is currently undergoing its annual review to reflect the current position, the workforce requirements to support recovery and renewal, development and retraining required and resources required to support service delivery during this difficult time.

Due to the Council's programme of efficiency reviews 12 employees took the option of voluntary redundancy or other packages in 2022/23. This resulted in an in year cost of £0.458m with an average payback period of just under 1 year.

The chart below shows how the Council's budgeted workforce has changed in recent years*:-



*The decrease in staff between 2015/16 and 2016/17 is due to the transfer of staff to East Renfrewshire Culture & Leisure Trust which commenced on 2 July 2015 and the increase over the last two years reflects the rolling out of the Early Learning and Childcare 1140 hours initiative.

Consultation and Communication with Workforce

East Renfrewshire Council has in place employee governance arrangements to ensure its employees are well informed, involved in decisions, appropriately trained, treated fairly and consistently and provided with a safe environment. The Council engages with employees via surveys and focus groups to seek views in addition to regular consultations with staff and trade unions.

46



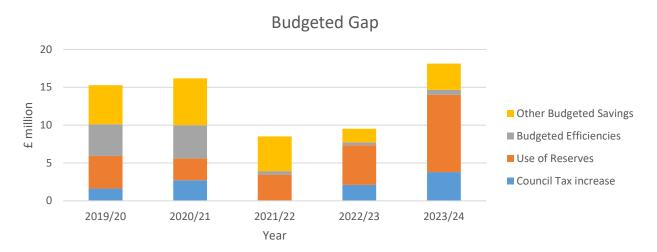
Regular meetings are held with the Trade Unions and the Communications team posts updates on the Council's internal website along with the Chief Executive's staff bulletins emailed to staff on a regular basis.

2. Financial Planning, Monitoring and Performance in 2022/23

Budget Process

Following our successful previous multi-year budget approach, the Council undertook extensive community engagement, during autumn 2022, on setting its budget for future financial years. Reflecting on that engagement, together with the responses from our annual Citizens' Panel and the 2022 survey on the humanitarian impact of COVID, the budget for 2023/24 was set on 1 March 2023. It was decided not to agree indicative budgets for 2024/25 and 2025/26, however, due to the lack of detailed information from the UK and Scottish governments in relation to these years. We hope that government budget information released later in 2023 will permit us to resume multi-year budget setting from 2024/25.

The Council has had to make significant budget savings for a number of years in order to ensure that it complies with its statutory requirement to set a balanced budget whilst meeting the needs of residents. A total of \pounds 31.23m budget savings has been approved for the most recent 5 year period covering 2019/20 to 2023/24. In addition, both Council Tax increases and the use of reserves have been used to balance the budget gap over this period. For 2022/23 the approved savings totalled \pounds 2.18m and these savings were all achieved.



Capital plans have also been agreed for the General Fund and Housing, covering the period 2023/24 to 2032/33.

Budget Monitoring

The Council closely monitors expenditure and income against revenue and capital budget plans throughout the year. Standard reports showing revenue expenditure and income to date against budgets are provided to managers every four weeks with individually tailored reports and online information also available as required. Elected members consider revenue monitoring reports and detailed variance information at Cabinet five times per year with all reports providing year- end forecasts. Financial and physical progress on each capital project is also reported to Cabinet four times per year. Copies of these reports are available on the Council's website: www.eastrenfrewshire.gov.uk

Revenue Budget Performance



General Fund Revenue Balance

The Council's financial performance is presented in the Comprehensive Income and Expenditure Statement, which can be found on page 49 and has been prepared using International Financial Reporting Standards. To show the net position of the Council, it is necessary to adjust the Comprehensive Income and Expenditure Statement for statutory items that require to be taken into account in determining the position on the General Fund and Housing Revenue Account for the year. These are summarised in the Movement in Reserves Statement on page 50.

An Expenditure and Funding Analysis reconciles adjustments between the Council's financial performance under the funding position and the deficit on the Provision of Services in the Comprehensive Income and Expenditure Statement. The Expenditure and Funding Analysis can be found in Note 2 and the Expenditure and Income Analysed by Service in Note 5.

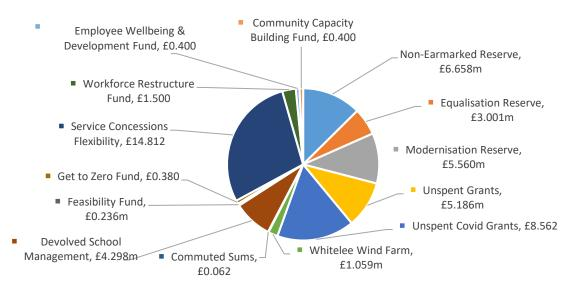
The General Fund Balance at the end of the year is \pounds 52.114m. The opening balance of \pounds 46.189m has been increased by an overall surplus of \pounds 5.925m. The General Fund is split over a number of earmarked funds which are adjusted annually to take account of the following factors:-

- (i) To ensure that the General Reserve is adequate to provide against unforeseen expenditure, which may arise. The Council's aim where possible is for the **unallocated general fund** balance to be equivalent to 4% of annual budgeted net revenue expenditure and to hold a minimum level of around 2%. The actual balance for 2022/23 was 2.3% (2021/22 4.4%)
- (ii) To earmark funding to **equalise** future PFI/PPP payments, as future grant levels will be below payment commitments in the later years of the schemes.
- (iii) To earmark funding to enable the upfront investment required to drive forward the Council's **Digital Transformation Programme**.
- (iv) To earmark funding from **unspent grants** (including those unspent grants received to cover Covid-19 pressures in 2023/24), Whitelee Windfarm, Commuted Sums and Devolved School Management,
- (v) To earmark funds for **feasibility studies** to be carried out on potential capital projects.
- (vi) **NEW:** To enable transformation work to commence on the Council's **Get to Zero** programme towards its carbon reduction targets
- (vii) **NEW:** To earmark funds from writing off the debt in **service concession** projects over the life of the asset instead of the life of the contract
- (viii) **NEW:** To ensure that the Council can adjust its **staffing structures** to enable future budgets to balance.
- (ix) **NEW:** To invest in **employee wellbeing and development**, to help address issues arising from staff wellbeing surveys; to develop skills and learning opportunities for existing staff.
- (x) **NEW :** To ensure long term investment in our **local communities, to build capacity**; skills; support place-making and build on the positive assets of our local people.

The pie chart below shows the total amounts held within these funds, further information can be found in Note 11.

49

Management Commentary (cont'd)



Budget Performance

East Renfrewshire Council

The overall surplus of £5.925m can be analysed as follows:

Actual £'000	Approved Budget £'000	Over/(Under) Spend £'000
268,647	268,208	439
(11,039)	-	(11,039)
6,728	6,728	· · ·
264,336	274,936	(10,600)
(211,650)	(211,650)	-
(58,611)	(58,033)	(578)
(270,261)	(269,683)	(578)
(5,925)	5,253	(11,178)
	£'000 268,647 (11,039) <u>6,728</u> 264,336 (211,650) (58,611) (270,261)	£'000 Budget £'000 268,647 268,208 (11,039) - 6,728 6,728 264,336 274,936 (211,650) (211,650) (58,611) (58,033) (270,261) (269,683)

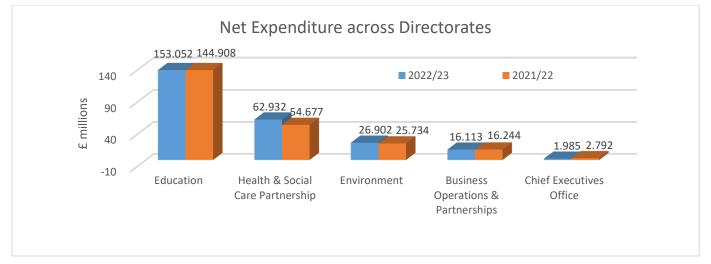
The Council was able to return a surplus of £11.178m (2021/22 £2.675m surplus), after transferring £1.0m to the Repairs & Renewal Fund to enable a continuing programme of maintenance on roads, properties and other infrastructure. £5.7m of the above surplus, much of which was of a one-off nature, was due to increased income, including interest earned on temporary investment balances, as well as savings relating to the teachers' industrial action, managed underspends on staff vacancies and contract savings as a result of tight financial controls over service spending. A further £6.4m was due to movement in earmarked reserves, including the continued utilisation of the Covid-19 reserve and the establishment of the new service concession reserve after seeking approval to revise the PFI debt arrangements. https://www.eastrenfrewshire.gov.uk/media/8799/Council-Item-11-1-March-2023.pdf?m=638127716586300000

When the surplus of £5,925k, shown above, before the budgeted application of reserves, is considered with the Housing Revenue Account deficit of £69k (see Movement in Reserves Statement), it equates to the total surplus of £5,856k, as stated in the Expenditure and Funding Analysis (Note 2). The graph below shows the net expenditure across Directorates, also as shown in Note 2.



50

Management Commentary (cont'd)



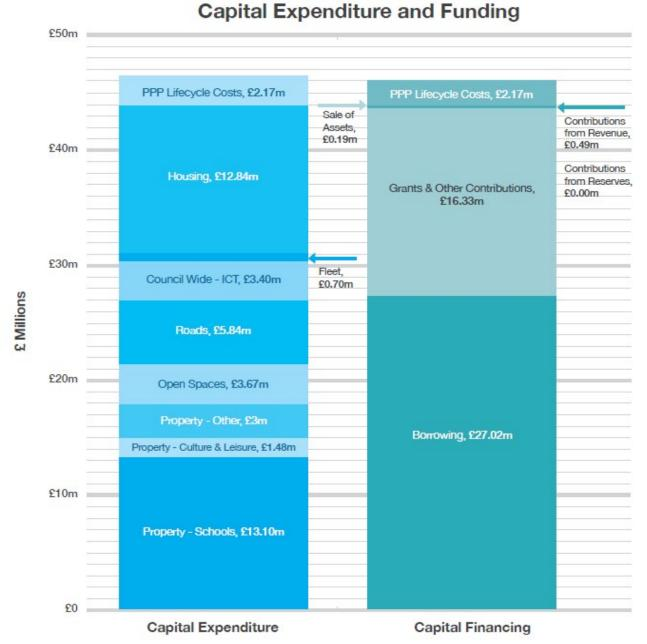
Housing Revenue

The Housing Revenue Account Comprehensive Income and Expenditure Statement and the Statement of the Movement on the Housing Revenue Account balances are shown on page 115. These accounts deal with transactions in respect of managing the Council's housing stock, which cannot be subsidised by the Council. The opening balance of £1,867k has been decreased by an operational deficit of £69k to give a year-end balance of £1,798k.

Capital Budget Performance

The impact of the Covid-19 lockdown and war in Ukraine interrupted progress on the Council's capital schemes in 2022/23, however the final Council budgets (as approved on 2 March 2023) for capital investment in both the General Fund and the Housing Revenue Account totalled £46.513m, with 99.3% of this being delivered. It should be noted that as these capital programmes are part of a longer term plan, it is expected that there will be movement in spend across the years and that projects not delivered in year will be completed in forthcoming financial years. The diagram below identifies the key areas of spend in 2022/23 and how these were funded. Further details are provided in Notes 15 to 18.





51

Balance Sheet

The Balance Sheet summarises the Council's assets and liabilities as at 31 March 2023 and explanatory notes are provided. The net worth of the Council has increased by £120,027k from £632,203k as at 31 March 2022 to £752,230k as at 31 March 2023. The major movements are set out below:

	31 March 2023 £000	31 March 2022 £000	Movement £000	Main Reason
Long Term Assets	951,505	840,698	110,807	The increase is mainly due to major capital investment and asset revaluations (see notes 15 to 18). Also, last year's pension liability decreased following an assumption update on the Corporate Bond yield offset by a reduction in investment return and a higher Pension Increase order than anticipated. The gain however was limited to the value of the pension asset allowed under the accounting standard (see note 39)



Current Assets	93,038	108,251	(15,213)	The total of cash equivalents and short term investme have decreased due to both capital & revenue ca flows.	
Current Liabilities	(70,799)	(67,337)	(3,462)	Due mainly to the movement in short term creditors (see note 23)	
Long Term liabilities	(221,514)	(249,409)	27,895	Due mainly to the decrease in the pension liability. (see note 39)	
Usable Reserves (excluding those related to Covid-19)	(55,909)	(44,820)	(11,089)	This reflects an increase in unspent grants during the year (see note 11 for details) as well as several ne earmarked reserves as stated above relating to the service concession flexibility, workforce restructure fund Get to Zero, Employee Wellbeing & Development Fun- along with a Community Capacity Building Fund an excludes covid-19 related reserves.	
Usable Reserves – Covid-19 only	(8,562)	(14,085)	5,523	This reflects the unspent covid-19 grants which forms part of the General Fund Reserve, which can be used to cover any unfunded covid-19 pressures in 2023/24	
Unusable Reserves	(687,759)	(573,298)	(114,461)	Reflecting the decrease in the Pension Reserve liability an upward revaluation of assets (See Note 25)	

Pension Liability

The common position for employers participating in the Strathclyde Pension Fund is that the IAS19 calculation, based on a snapshot valuation as at 31 March 2023, discloses an asset and reflects a considerable change from the previous year's position. However reserve balances can fluctuate significantly year on year and the table below shows the Council's pension asset/ (liability) over the last three years:-

	2022/23	2021/22	2020/21
	£000	£000	£000
Pension Asset / (Liability)	(1,177)	(50,357)	(119,443)

The main movement this year can be attributed to the changes in the financial assumptions adopted when preparing the latest disclosure. In particular the corporate bond yield (upon which the discount rate is derived) has risen over the period, leading to a 2.05% increase in this assumption and a reduction in the liability of £255,070k. In addition, further changes in the Pension and Salary Increase rates, compared to those assumed, has led to gains of £36,670k. These increases have been offset by a significantly higher Pension Increase Order of 10.1% (compared with the pension increase assumption of 3.2%) and a reduction in return on assets together totalling £65,639k. However the overall gain has been limited in the Balance Sheet to £49,180k so that only the value of the pension asset allowed under the accounting standards is recognised.

The appointed actuaries, who provide the above analysis, remain of the view that the asset holdings of Strathclyde Pension Scheme and the contributions from employees and employers provide sufficient security and future income to meet future pension liabilities.

Further detail on pension estimates is included in Note 39.

Treasury Management

The Council's net borrowing increased by £13.497m during the year. This reflects the funding of the capital programme and the repayment of borrowing and lease finance as shown in the Balance Sheet as follows:-

	31 March 2023 £000	31 March 2022 £000	Movement £000
Long Term Investments	247	250	(3)
Short term Investments	4,999	13,998	(8,999)
Cash & Cash Equivalents & Bank Overdraft	62,281	62,814	(533)
Short Term Borrowing	(377)	(828)	451
Short Term Finance Lease	(5,368)	(5,211)	(157)
Long Term Borrowing	(127,639)	(118,015)	(9,624)
Long term Finance Lease	(68,132)	(73,500)	5,368

The Council's borrowing strategy is prepared in accordance with the Code of Practice on Treasury Management in Local Authorities. Further details are provided at Note 42. The Council regulates its capital spending limits within a prudential framework recommended by CIPFA and endorsed by the Scottish Government. Each year, the Council approves its capital financing requirement (CFR) for the forthcoming year, as part of the Treasury Management Strategy. The CFR is a prudent assessment of the external borrowings for capital investment purposes that are affordable and sustainable over the longer-term. The Council's external debt (including Finance leases) at the year-end was £200.754 million (excluding effective interest), made available to the Council from various sources, the most significant of which was from the Public Works Loans Board. This compares with the CFR of £220.874 million (see Note 33) and demonstrates that external borrowing has only been undertaken for capital investment purposes which is reflective of the Council's Treasury Management Strategy to make use of internal funds and to minimise the exposure to investment risk. The Council's Treasury Management Strategy Report for 2022/23 can be found:

Treasury Management Strategy Report 2022/23

www.eastrenfrewshire.gov.uk/media/7401/Council-Item-05-ii-03-March-2022/pdf/Council Item 05ii -03 March 2022.pdf?m=637813801413000000

Provision and Write-offs

The Council has provided £0.806 million in the Balance Sheet for eventualities which may have an impact on the financial position of the Council and the reasons for the provisions made are outlined in Note 24.

There was a write-off against bad debt provision during the year of irrecoverable debt due to the Council of £346.88k for Council Tax, £221.33k for Non-Domestic Rates and £204.46k of other debts which were approved by Cabinet.



Key Financial Ratios

The following table provides information regarding the financial performance of the Council in 2022/23 and the affordability of its ongoing commitments:-

Financial Indicator	Commentary	2022/23 Actual	2021/22 Actual	
Reserves				
Uncommitted General Fund Reserve as a proportion of Annual budgeted Net Expenditure	Reflects the level of funding available to manage financial risk/unplanned expenditure. The Council's Reserves Policy is to aim where possible for 4% of the current year's budgeted net expenditure. More information is provided in the <i>General Fund Revenue Balances</i> section above.	2.3%	4.4%	
Movement in the Uncommitted General Fund Balance	Reflects the extent to which the Council is using its Uncommitted General Fund Reserve.	(43.4%)	0.9%	
Total useable Reserves as a percentage of Council Annual Budgeted Net ExpenditureThis indicator reflects all useable reserves including those earmarked (e.g. Unspent covid-19 grants to cover unfunded covid-19 pressures in 2023/24), as a percentage of the Council's net budgeted expenditure. Details of the useable reserves can be found in note 11		22.3%	21.8%	
Council Tax				
In-Year collection rate	Reflects the Council's effectiveness in collecting Council Tax debt and financial management. The Council continues to achieve high collection levels despite the current economic climate and its effect on the local economy.	97.55%	96.76%	
Ratio of Council Tax income to Overall Level of Funding	Reflects the Council's capacity to vary expenditure by raising Council Tax income, the only principal source of finance within Local Authority control.	21.7%	20.8%	
Financial Management				
Actual Outturn as a percentage of Budgeted Expenditure (net of the Covid-19 reserve)	How closely expenditure compares to the budget is a reflection of the effectiveness of financial management. This indicator is based on the format of the budget monitoring as reported throughout the year. More details	93.7%	99.46%	
Actual contribution (to)/from Unallocated General Fund Balance as a percentage of Budget.	are provided in the <i>Revenue Budget Performance</i> section above.	1.83%	(0.04%)	
Treasury Management			1	
Financing Charges on the Council Tax	The amount the Council has paid, including principal, interest and expenses to meet the cost of capital investment and the interest rate applied.	£6.728m	£8.153m	
Financing Charges on the Housing Rents	In 2022/23 the Scottish Government gave the Council \pounds 2.238m to help fund the employee pay award. This was	£4.414m	£4.198m	
Average Loans Fund Interest Rate	provided as a capital grant and was used, in line with the Code of Practice, to reduce the Financing Charges on the Council Tax which in turn released budget to fund the pay award. This explains the year-on-year reduction in Financing Charges.	3.34%	3.52%	



Ratio of Financing Costs to Net Revenue Stream – General Fund	Demonstrates how much of the General Fur budget is committed to support borrowing. T cost of borrowing is affordable and fits with t medium to long term financial strategy. For e comparison this excludes the Scottish Gove of £2.238m capital grant above.	7.2%	7.2%	
Ratio of Financing Costs to Net Revenue Stream – Housing Revenue Account	Demonstrates how much of the Housing Re is committed to support borrowing	31.5%	31.3%	
Debt/Long-term Borrowing		2022/32 Estimate	2022/23 Actual	2021/22 Actual
Capital Financing Requirement (CFR) for the current year	External debt levels are less than the CFR. This demonstrates that borrowing is for capital investment purposes only.	£281.723m	£220.874m	£207.856m
External Debt Levels for the current year		£256.515m	£200.754m	£196.780m

Review

The Council's affairs have again been managed within its operational budget (see budget performance table above) with increased returns on investments and Directors again taking action to avoid non-essential spend during 2022/23, particularly on staff vacancies and supplies. These give the Council more flexibility to address the significant financial difficulties and uncertainties in coming years.

Additional Covid-19 cost pressures of £8.74m encountered during the year were covered by the use of the Unspent Covid-19 Grants Reserve carried forward from 2020/21 and Government Covid-19 grant in-year funding. These pressures impacted directly on Council funded services in terms of additional costs including staff costs and other measures to address the pandemic. A total of £8.562m remains in the Council's Covid-19 reserve at 31 March 2023 and is available to address potential pandemic pressures in 2023/24.

In addition to the Covid-19 grant funding for additional pressures faced by the Council during the year, the Council also administered the distribution of £0.94m of Covid-19 support to local residents.

During the year major investment in Education continued with the opening of Cross Arthurlie Primary's Nursery Class. This was the last of six new nurseries to have opened across East Renfrewshire in recent years as part of a commitment to expand early learning and childcare provision. In addition work has progressed with the Neilston Learning Campus which will provide a new location for pupils from Neilston Primary, St Thomas's Primary and the Madras Family Centre. Furthermore a new synthetic pitch and running track at Mearns Castle High School is soon to be completed.

Work by the Health and Social Care Partnership has also progressed with the provision of new hightech telecare alarms installed into residents' homes, allowing older and vulnerable residents to continue to live in their own homes.

In July, the Council house development on Balgraystone Road, Barrhead, creating high quality and energy efficient homes for more than 200 tenants opened.

Improvement has also continued with the neighbourhoods across East Renfrewshire continuing to benefit from the £15m extra capital investment first announced in 2019 to fund a five-year programme of road resurfacing. This has now been extended by £17.5m to continue with roads improvements until 2028/29.

Through the City Deal, work progressed on a major £44m regeneration programme across the Council as part of our ten year capital investment plan.



3. Key Risks and Financial Outcomes

The Council maintains a Strategic Risk Register, reviewed weekly by the Corporate Management Team (CMT) and reported twice yearly to the Audit and Scrutiny Committee. The report presented on 30 March 2023 can be found here: <u>Review of the Strategic Risk Register and Risk Management</u> <u>Process https://www.eastrenfrewshire.gov.uk/media/8957/Audit-Scrutiny-Committee-Item-04-30-March-2023/pdf/Audit Scrutiny Committee Item 04 -30 March 2023.pdf?m=638151809788530000</u>

The Council monitors risks closely using a RAG approach, seeking to mitigate them so as to deliver its strategic aims. Risks are given a score from 1 to 4 for both likelihood and impact, with the product for each risk therefore ranging from 1 to 16. Risks scored below 6 are regarded as green, those between 6 and 9 as amber and those scoring higher as red. Risk registers are also maintained at departmental level and for major projects.

In common with all other organisations, we are affected by the current challenging conditions. Key risks for the Council are listed in the table below, all of these representing risks originally categorised as red, but which have been reduced to amber by our mitigating actions. Demographic pressures, financial constraints, interruptions to services, and the impact of the Covid-19 pandemic continue to present risks to the Council's operations, whilst the risk of cyber-attack has been raised from "medium" to "high". New risks in relation to the sufficiency of local housing supply and the potential disruption to electricity and telephone networks have also been added to the register.

KEY RISKS AND UNCERTAINTIES						
Risk	Mitigating Actions					
Demographic pressures (risk score 8) , particularly in relation to school pupils, people with Additional Support Needs and the elderly, cannot be accommodated within the Council's available financial and property resources.	The Council updates its demographic forecasts annually and these are used to inform both revenue and capital plans. Services are reviewed and redesigned with a view to increasing efficiency, and joint working across departments (e.g. Education, HSCP, Housing, Property and Planning) ensures focus on the most strategic issues.					
Financial constraints (risk score 9) restrict the Council's ability to provide the required range and quality of services, due to settlements not providing full funding for inflation and new burdens while increasing ring-fencing of grants and limiting local flexibility. Forecasts of grant for the coming years indicate continuing reductions. Pressures relating to Covid-19, climate change/Get to Zero and the war in Ukraine may exacerbate financial pressures.	Medium to long term financial plans, budget scenario planning, a return in future years to a multi-year budget setting approach, utilisation of fiscal flexibilities and close revenue and capital budget monitoring all assist in mitigating this risk. <u>Financial</u> <u>Planning</u> 2023-2029 <u>https://www.eastrenfrewshire.gov.uk/media/8800/Co</u> <u>uncil-Item-12-1-March-2023/pdf/Council Item 12 - 1 March 2023.pdf?m=638127716589770000</u> A focus on efficiencies, service reviews, the Council's ambitious transformation programme and lobbying of Government are also used to reduce the threat.					
Interruptions to Services (risk score 9) arising from building closures or systems/equipment/ supplier failures may result in loss of services, income and reputation.	Long term capital planning is in place and the Capital Investment Strategy and Capital Plan reviewed annually. IJB review of commissioning and service planning. Business continuity plans are also maintained.					



Lack of affordable housing (risk score 8) may prevent the Council from meeting its statutory homelessness duties and providing sufficient units for wider local housing needs	Housing plans and homelessness policies reviewed. Partnership working to assist in addressing homelessness. Ongoing investment in both new build and purchased housing units.				
Cyber Attacks (risk score 9) are an	Council Information Security Officer ensures				
increasing threat to both the private and public sectors and could disrupt Council services and cause loss of data, money and reputation.	defences are up to date through liaison with national bodies and the annual provision of mandatory staff training, test and campaigns.				
COVID-19 (risk score 6) remains a major risk in terms of the ongoing impact on community activities and Council engagement with stakeholders. This may limit our harm prevention and participatory budgeting activities and restrict community capacity to be involved in service design.	The Community Learning & Development team are working to restore local community involvement, restart and expand preventative interventions and resume and widen participatory budgeting. COVID grant funding has been directed to support the most vulnerable members of our communities during 2022/23 and 2023/24.				
Disruption to electricity/telephone networks (risk score 6) presents a higher risk due to the impact of the Ukraine war on power supplies and to the planned phasing out of analogue telephone lines.	Close market liaison is maintained. Business continuity and disaster recovery plans are in place across the Council.				

The Council's financial and outcome delivery plans are being updated to take account of the above risks and revised budgets, savings proposals and service plans will be agreed as the Council is approaching these difficulties as a part of a longer term financial strategy. This is set out in the Financial Planning paper approved by the Council on 1 March 2023 as part of the annual budget: Financial Planning 2023-2029 https://www.eastrenfrewshire.gov.uk/media/8800/Council-Item-12-1-March-2023/pdf/Council Item 12 - 1 March 2023.pdf?m=638127716589770000

This strategy is characterised through factors including making spending decisions based on an assessment of medium to long-term needs and consequences and seeking to avoid taking a short-term outlook in its policy making, service planning and budget setting decisions; the agreement of multi-year budgets wherever possible; applying savings early and as soon as measures are identified; and ensuring that the Council priorities and the budget process remain aligned. The Council has also actively reviewed its reserves and considered some utilisation of these into its plans to address future financial difficulties in addition to considering the use of available fiscal flexibilities.

In completing the Annual Accounts the Council has made certain judgements about complex transactions and those involving uncertainty about future events. The Balance Sheet also contains estimates that are based on assumptions made about the Council regarding the future or that are otherwise uncertain. Where these judgements or estimates could potentially impact materially on the Annual Accounts they are listed in notes 6 and 7, however professional findings have been taken into account in order to maximise the accuracy of these estimates.

Risk Appetite

The term risk appetite describes our attitude towards the amount of risk that the Council is prepared to accept in trying to achieve our outcomes. The attitude towards risk can differ across our services, from risk averse to risk taking. Risk appetite is about taking well thought through risks where the long-term rewards are expected to be greater than any short-term losses.



Our approach is to minimise exposure to reputational, compliance and financial risk, whilst accepting and encouraging an increased degree of risk in pursuit of innovation and improved outcomes. It recognises that appetite for risk varies according to the activity undertaken, that acceptance of risk is subject always to ensuring that potential benefits and risks are fully understood before developments are authorised, and that sensible measures to mitigate risk are established.

Unacceptable to take Higher willingness to take risks risks 3 1 2 4 5 6 8 9 10 7 Reputation Compliance Financial People and culture Operational services Major change activities Environmental and social responsibility

The following diagram illustrates the Council's risk tolerance levels across different areas of activity:

The key risks set out in the previous section fall within the operational services area of the above table, i.e. the Council has a low to medium appetite for such risks and has identified appropriate mitigations to reduce the risk to a tolerable level. For areas with the very lowest appetite for risk, such as compliance with legal or financial requirements (e.g. setting a balanced budget), the Council's structures, policies and processes have generally already been designed so that the risk is minimal and therefore it will not appear on the Strategic Risk Register.

The Annual Governance Statement, included in this Annual Report document, details the arrangements the Council has put in place for the proper governance of the Council's affairs and for the management of risk. This Statement explains the system of internal control in place and sets out improvement actions to the governance framework identified from the Council's ongoing review of these arrangements.

4. Supplementary Information

Private Finance Initiative/Public Private Partnership & Similar Contracts

The Council has two Private Finance Initiative contracts. The first, signed on 20 April 2000, is for the provision of school facilities for 25 years ending July 2026 and the second, signed on 30 April 2003, is for the construction and maintenance of the Glasgow Southern Orbital Road and the M77 extension for the 30 years ending April 2035. On 10 December 2004 the Council also signed a Public Private Partnership contract for the provision of further new and extended school facilities for the 25 years ending July 2031. On 21 March 2016 the Council signed a 25 year contract, ending August 2042, for the construction and maintenance of a replacement Barrhead High School delivered under the Scotland's Schools for the Future programme non-profit distributing (NPD) model. More recently, in January 2020 the Council entered into a 25 year contract for waste recycling which utilises residual waste to obtain thermal gain. Details of all 5 projects are provided in Note 35 to the core financial statements. As we approach the end of the first PFI schools contract period we are making preparations for the transition of these services back to Council operations.



Group Accounts

The Council is represented on the Boards of the following companies that are limited by guarantee, have no share capital and have prepared their accounts on a going concern basis. It participates in these companies by means of Board membership and the provision of funding. The Council has not paid any consideration for its interests and thus there is no goodwill involved.

The inclusion of these entities in the Council's Group Accounts is in accordance with the Code of Practice on Local Authority Accounting in the United Kingdom. Due to the inclusion of the Common Good, trust fund balances and the liabilities and assets carried by the entities, listed below, the Group Balance Sheet increases the Council's net worth by £29.929m. Details of these interests are listed within the notes to the Group Accounts.

Strathclyde Partnership for Transport Strathclyde Concessionary Travel Scheme Renfrewshire Valuation Joint Board East Renfrewshire Culture & Leisure Trust East Renfrewshire Integration Joint Board

Greenhouse Gas Emissions

In November 2022, the Council set a target to achieve net zero carbon emissions by 2045. This target applies to the Council's own operational emissions, excluding emissions from supply-chain (e.g. the goods and services the Council buys). There is no target set for area-wide emissions (i.e. those from homes and businesses). The Council reports its emissions to Sustainable Scotland Network each year and a report on the latest trends and future forecast is made to Cabinet, typically in January each year. The latest report is available here https://eastrenfrewshire.gov.uk/media/8730/ERC-2021-22-Carbon-emissions-report/pdf/Cabinet_item 13 - 26 January 2023.pdf?m=638119017962500000. The Cabinet reports are published for the wider community to see progress.

The Council is preparing a Get to Zero Action Plan (GTZAP), which will set out the proposed actions the Council will take. The actions will address both operational emissions and area-wide emissions. The Get to Zero Action Plan, expected to be published later in 2023, has made some high-level assessment of the financial impact of taking climate action. This will be considered in future revenue and capital budget setting processes. In support of the publication of the Get to Zero Action Plan a Strategic Environmental Assessment has been carried out.

The Council introduced a new methodology for carbon reporting in 2019/20, which has been set as the baseline year against which progress will be tracked. The table below shows progress in each year since establishing the baseline



60

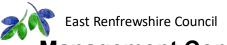
Management Commentary (cont'd)

Scope	Sub-category	Source	Baseline (2019/20) consumption	Previous year (2020/21) consumption	Current year (2021/22) consumption	% change in consumption baseline to current year	% change in cons umption previous year to current year	Baseline (2019/20) emissions (tCO2e)	Previous year (2020/21) emissions (tCO2e)	Current year (2021/22) emissions (tCO2e)	% change in emissions baseline to current year	% change in emissions previous year to current year
Scope 1	Natural gas	Council buildings	33,231,696 kWh	35,568,167 kWh	32,548,425.23 kWh	▼ -2.1%	▼ -8.5%	6,110.3	6,539.9	5,961.6	▼ -2.4%	▼ -8.8%
		ERCLT buildings	8,612,105 kWh	7,929,771 kWh	10,584,898.85 kWh	▲ 22.9%	▲ 33.5%	1,583.5	1,458.0	1,938.7	▲ 22.4%	▲ 33.0%
		Sheltered housing	2,750,692 kWh	2,740,696 kWh	2,662,554.83 kWh	▼ -3.2%	▼ -2.9%	505.8	503.9	487.7	▼ -3.6%	▼ -3.2%
		Domestic properties (offices)	22,252 kWh	30,932 kWh	29,525.60 kWh	▲ 32.7%	▼ -4.5%	4.1	5.7	5.4	▲ 32.2%	▼ -4.9%
		Sub-total	44,616,745 kWh	46,269,566 kWh	45,825,405 kWh	▲ 2.7%	▼ -1.0%	8,203.7	8,507.6	8,393.4	▲ 2.3%	▼ -1.3%
	Water	Council buildings	120,707 m3	89,590 m3	125,945 m3	▲ 4.3%	▲ 40.6%	122.7	29.4	41.4	▼ -66.3%	▲ 40.6%
		ERCLT buildings	28,426 m3	16,109 m3	22,450 m3	▼ -21.0%	▲ 39.4%	28.9	5.3	7.4	▼ -74.5%	▲ 39.4%
		Domestic properties (offices)	78 m3	121 m3	80 m3	▲ 2.4%	▼ -34.0%	0.1	0.0	0.0	▼ -66.9%	▼ -34.0%
		Sub-total	149,211 m3	105,820 m3	148,475 m3	▼ -0.5%	▲ 40.3%	151.7	34.8	48.8	▼ -67.8%	▲ 40.3%
	Other	Fleet Vehicles - Diesel	438,236 litres	466,800 litres	524,740 litres	▲ 19.7%	▲ 12.4%	1,115.8	1,188.5	1,318.3	▲ 18.2%	▲ 10.9%
		Fleet Vehicles - Petrol	69,183 litres	63,204 litres	64,749 litres	▼ -6.4%	▲ 2.4%	150.0	137.0	142.0	▼ -5.3%	▲ 3.6%
		Sub-total	507,419 litres	530,004 litres	589,489 litres	▲ 16.2%	▲ 11.2%	1,265.8	1,325.5	1,460.3	▲ 15.4%	▲ 10.2%
Scope 2	Electricity	Council buildings	11,705,886 kWh	10,194,950 kWh	11,793,265 kWh	▲ 0.7%	▲ 15.7%	2,963.8	2,581.3	2,725.7	▼ -8.0%	▲ 5.6%
		Un-metered supplies	4,907,756 kWh	4,690,952 kWh	4,537,574 kWh	▼ -7.5%	▼ -3.3%	1,242.6	1,187.7	1,048.7	▼ -15.6%	▼ -11.7%
		ERCLT buildings	2,264,046 kWh	1,542,960 kWh	2,035,356 kWh	▼ -10.1%	▲ 31.9%	573.2	390.7	470.4	▼ -17.9%	▲ 20.4%
		Sheltered housing	416,613 kWh	344,122 kWh	264,417 kWh	▼ -36.5%	▼ -23.2%	105.5	87.1	61.1	▼ -42.1%	▼ -29.9%
		EVCPs	142,405 kWh	221,916 kWh	334,148 kWh	▲ 134.6%	▲ 50.6%	36.1	56.2	77.2	▲ 114.2%	▲ 37.4%
		Domestic properties (close lighting & offices)	110,054 kWh	113,838 kWh	116,878 kWh	▲ 6.2%	▲ 2.7%	27.9	28.8	27.0	▼ -3.1%	▼ -6.3%
		Sub-total	19,546,760 kWh	17,108,738 kWh	19,081,639 kWh	▼ -2.4%	▲ 11.5%	4,949.0	4,331.8	4,410.1	▼ -10.9%	▲ 1.8%
cope 3	Waste	Landfill	14,561 tonnes	4,878 tonnes	985 tonnes	▼ -93.2%	▼ -79.8%	6,368.6	2,133.5	460.0	▼ -92.8%	▼ -78.4%
		Recycling	20,343 tonnes	15,515 tonnes	12,328 tonnes	▼ -39.4%	▼ -20.5%	353.1	277.5	236.6	▼ -33.0%	▼ -14.7%
		Composting	12,606 tonnes	9,583 tonnes	11,245 tonnes	▼ -10.8%	▲ 17.3%	128.6	97.8	100.7	▼ -21.8%	▲ 2.9%
		Incineration/combustion	748 tonnes	14,046 tonnes	16,015 tonnes	▲ 2041.0%	▲ 14.0%	15.9	299.4	341.0	▲ 2038.7%	▲ 13.9%
		Other	355 tonnes	338 tonnes	0 tonnes	▼ -100.0%	▼ -100.0%	155.3	147.8	0.0	▼ -100.0%	▼ -100.0%
		Sub-total	48,613 tonnes	44,360 tonnes	40,573 tonnes	▼ -16.5%	▼ -8.5%	7,021.5	2,956.1	1,138.3	▼ -83.8%	▼ -61.5%
	Other	Business travel (car)	899,772 km	527,295 km	742,712 km	▼ -17.5%	▲ 40.9%	154.2	90.4	127.4	▼ -17.4%	▲ 40.9%
		Sub-total	899,772 km	527,295 km	742,712 km	▼ -17.5%	▲ 40.9%	154.2	90.4	127.4	▼ -17.4%	▲ 40.9%
	Procurement	Supply chain emissions	n/a	n/a	n/a	n/a	n/a	40,278	40,278	40,278	n/a	n/
		Sub-total	n/a	n/a	n/a	n/a	n/a	40,278.0	40,278.0	40,278.0	n/a	n/
					Total (tCO2e)			62,023.9	57,524.1	55,856.4	▼ -9.9%	▼ -2.9%
					Total w/o supply o	hain emissions	(tCO2e)	21.745.9	17,246.1	15.578.4	▼ -28.4%	▼ -9.7%

This shows that total estimated emissions, excluding supply-chain emissions for 2021/22 was 15,578 tCO2e. This is a 10% reduction from last year (2020/21), and a 28% reduction from the baseline (2019/20). This is almost entirely a direct result of the Clyde Valley Waste Partnership contract, which sends waste for energy recovery instead of landfill.

In order to meet the 2045 target, the Council needs to reduce its operational emissions to zero. This suggests a reduction of 870 tCO2e is needed in each of the 25 years until the target. Excluding waste management emissions, which are likely to remain quite stable as a result of the long-term contract, emissions have only reduced by c. 150 tCO2e since 2019/20. This suggests the Council will miss its targets without taking additional action. These additional actions will be proposed in the forthcoming GTZAP.

In June 2022, the Council introduced a climate change impact assessment (CCIA) process. This requires all Council/Cabinet reports where a decision is required to complete an assessment of any positive or negative impact on emissions or nature. This process has been adapted for consideration in Procurement Strategies, Capital Project Applications and grant-funding project appraisal.



61

Management Commentary (cont'd)

Events During 2022/23

Digital Transformation

Savings plans for future years are developed by the Corporate Management Team on the basis of the Scottish and UK budgets and are reviewed to take account of any multi-year settlement information subsequently published. Whilst it is recognised that it will become progressively more difficult to identify efficiencies in future, the Council continues to seek efficiencies through reviews and transformation initiatives wherever possible.

The Council's Digital Transformation Strategy focuses on 3 areas: Customer Experience; Business Systems, & Processes; and Workforce Productivity.

Overall governance of the Digital Transformation Programme is through the Corporate Management Team (CMT), responsible for ensuring that savings and benefits are achieved and that programme and project priorities, dependencies and resources are well managed. CMT meet to discuss Digital Transformation on a quarterly basis, with update reports to Cabinet due at least annually.

In recent years, the Council has placed high reliance on its digital transformation programme to drive change and savings across all services. The Revenue Estimates for 2023/24 concluded that £0.652m (14%) of the Council's savings proposals for 2023/24 related to efficiencies or to the Council's digital transformation programme and the focus on the Council's 5 capabilities. These will be recurring savings. Whilst it is recognised that it will become progressively more difficult to identify efficiencies in future, the Council will continue to seek efficiencies through reviews and transformation initiatives wherever possible.

East Renfrewshire Council has a policy of always taking a prudent approach to the calculation of savings. Savings are only included in formal budgets once we have a high degree of confidence that they can be achieved (and in many cases are already in place through work in previous years).

There has been significant progress in recent years in delivery of the Council's digital transformation strategy. The pandemic did impact capacity significantly in recent years and caused some delays to projects, but our aspirations to continue our ambitious modernisation journey remain as important as ever.

Given that the Transformation programme is taking place against a backdrop of prolonged, real-term reductions in budgets and statutory and national policy obligations remain constant and in many cases increased, key elements of the programme have focussed on supporting and enhancing workforce productivity, future cost avoidance, maintaining or meeting statutory or policy compliance, and risk reduction - as well cost reduction.

Cabinet considered an update on our Digital Transformation Programme in June 2023 (<u>https://www.eastrenfrewshire.gov.uk/media/9194/Cabinet-item-06-19-June-2023/pdf/Cabinet_item_06-19-June 2023.pdf?m=638219021921100000</u>). It was noted that the key principles behind the programme that will lead to budget savings are:

- Continuing to implement our Digital Transformation Strategy, with a focus on customer experience, streamlined end to end systems and processes and greater use of Microsoft365 capabilities for productivity
- An increased focus on user engagement in service design and more community empowerment to provide services which put customers at the heart of provision, improving services and potentially lowering costs
- Improving the sharing and management of data across the organisation.

It has continued to be necessary for us to regularly prioritise this work throughout the year to ensure a focus on benefit realisation and to rigorously manage the limited resources available to support projects. New projects go through an intake process to determine how best they are delivered – this will include project prioritisation, with the budget and skills dictating how much can be achieved in a given year. Programme Boards are involved in this prioritisation to ensure best use of 'shared resource' e.g. ICT, HR and project staff.

Projects are funded through a Digital transformation budget, which will need reviewed year on year as part of the budget process. A modernisation reserve was created in 2014 to fund change projects across the Council. In the early days the fund was topped up annually from underspend at year end. However in recent years, there has been little opportunity to top up so the fund has been declining in value. Given the 2022/23 year end surplus, £2m has been transferred to this fund to enable projects to be funded in future years.

Significant Trading Operations

The Local Government Scotland Act 2003 sets out the requirements for statutory trading accounts to be maintained for "significant" trading operations only. The Council after adopting the CIPFA/LASAAC criteria concluded that there are no services that can be classified as a significant trading operation.

COVID 19

The Council continues to support the recovery of the local community from the Covid-19 pandemic by providing a strategic recovery & renewal plan under the following key areas:

- Covid -19 contingency for response
- Organisational recovery (Council & HSCP)
- Wellbeing support for vulnerable individuals
- Community recovery and capacity building
- Financial advice and support to individuals
- Direct Financial and winter support to residents

In response to Covid-19, the Scottish Government released various streams of temporary funding to local authorities to react to the emerging needs and challenges faced by residents, business and service provision. The long term impact of the pandemic means that our residents and communities still require ongoing, targeted support to recover and rebuild lives.

The funding provided consisted of numerous funds each with varying criteria and central reporting requirements. The Scottish Government also provided councils with a general Covid-19 grant to deal with the impact of Covid and Covid recovery. All unused funds at 31 March 2022 totalling £14.085m were carried forward into 2022/23 with intent to use them before 31 March 2024, as no further funding is anticipated.

During 2022/23 £5.523m of the carried forward reserve along with £3.2m additional funding was used for internal pressures arising from loss of income and additional staffing costs as well as for interventions to support residents and the local economy, leaving a balance in the reserve of £8.562m and plans to allocate these funds fully in 2023/24.

The support to residents spend in 2022/23 was targeted through several categories including: Winter Direct Support, providing direct payments to families and carers most in need; Financial advice & Support Services including assistance for fuel poverty; Support for Communities to build capacity and



Mental Health & Wellbeing Support for the most vulnerable. Progress on delivery was monitored via a monthly multi agency working group on the Cost-of-living and member officer briefing sessions were also held.

Provision has also been made to support businesses that have been most adversely affected by the pandemic or are linked to low-income households by utilising evidence gathered through consultation and community research findings around the impact of the pandemic in East Renfrewshire.

The Council also acted as agent for the Scottish Government in making support payments to low income families. These costs along with the funding received are not reflected in the Consolidated Income & Expenditure Statement. In this respect the Council provided contributions totalling £0.939m which were fully covered by Government funding.

There are a range of pressures on local people and communities, driven by the pandemic. These are complex multi-faceted issues, which will require a co-ordinated, long-term partnership approach, work will continue to support them through what will be challenging times ahead.

Events after the Balance Sheet Date

Events from the Balance Sheet Date until the Date of Signing the Accounts have been taken into consideration. There are no significant post balance sheet events to report.

5. Where to Find More information

In this Document - Requirements governing the format and content of Local Authorities' annual accounts are contained in the Code of Practice on Local Authority Accounting in the United Kingdom (the Code). An explanation of the financial statements which follow and their purpose is shown at the top of each relevant page. A glossary of terms at the end of this document provides an explanation of the main terms used.

On Our Website - Further information on the Accounts can be obtained on the Council's website https://www.eastrenfrewshire.gov.uk/how-we-spend-money

or from Accountancy Services, Council HQ, Eastwood Park, Rouken Glen Rd, Giffnock G46 6UG. All links referred to in the accounts are not subject to External Audit Scrutiny.

Margaret McCrossan CPFA Head of Accountancy (Chief Financial Officer)

Councillor Owen O'Donnell Leader of the Council Steven Quinn Chief Executive



Statement of Responsibilities

PURPOSE: This statement sets out the Council's responsibilities and those of the Chief Financial Officer

The Council's Responsibilities:

The Council is required to:

- Make arrangements for the proper administration of its financial affairs and to secure that the proper officer of the Council has responsibility for the administration of those affairs (Section 95 of the Local Government (Scotland) Act 1973). In this Council, that officer is the Head of Accountancy (Chief Financial Officer)
- Manage its affairs to secure economic, efficient and effective use of resources and safeguard its assets.
- Ensure the Annual Accounts are prepared in accordance with legislation (The Local Authority Accounts (Scotland) Regulations 2014), and so far as is compatible with that legislation, in accordance with proper accounting practices (Section 12 of the Local Government in Scotland Act 2003)
- Approve the Annual Accounts for signature.

I confirm that these Annual Accounts were approved for signature by the Council on 26 September 2023

Signed on behalf of East Renfrewshire Council Councillor Owen O'Donnell Leader of the Council

The Head of Accountancy (Chief Financial Officer) Responsibilities

The Head of Accountancy (Chief Financial Officer) is responsible for the preparation of the Council's Annual Accounts in accordance with proper practices as required by legislation and as set out in the CIPFA/LASAAC Code of Practice on Local Authority Accounting in the United Kingdom (the Accounting Code).

In preparing Annual Accounts, the Head of Accountancy (Chief Financial Officer) has:

- selected suitable accounting policies and then applied them consistently;
- made judgements and estimates on a reasonable basis;
- complied with legislation;
- complied with the Accounting Code (in so far as it is compatible with legislation)

The Head of Accountancy (Chief Financial Officer) has also:

- kept proper accounting records which were up to date;
- taken reasonable steps for the prevention and detection of fraud and other irregularities;

I certify that the financial statements give a true and fair view of the financial position of East Renfrewshire Council and its group at the reporting date and the transactions of the Council and its group for the year ended 31 March 2023.

Margaret McCrossan, CPFA, Head of Accountancy (Chief Financial Officer)



Annual Governance Statement

East Renfrewshire Council is responsible for ensuring that its business is conducted in accordance with the law and proper standards. We ensure that public money is safeguarded and properly accounted for and that our resources are used economically, efficiently and effectively.

In discharging this accountability, our elected members and senior officers are responsible for putting in place proper arrangements for the governance of our business and the stewardship of our resources and assets. As part of this responsibility we review and adopt a Code of Corporate Governance annually.

The Code is built around these seven principles:

- A. Behaving with integrity, demonstrating strong commitment to ethical values, and respecting the rule of law
- B. Ensuring openness and comprehensive stakeholder engagement
- C. Defining outcomes in terms of sustainable economic, social, and environmental benefits
- D. Determining the interventions necessary to optimise the achievement of the intended outcomes
- E. Developing the entity's capacity, including the capability of its leadership and the individuals within it
- F. Managing risks and performance through robust internal control and strong public financial management
- G. Implementing good practices in transparency, reporting, and audit to deliver effective accountability.

An update on progressing the actions from the previous version of the Code of Corporate Governance has been undertaken. An update on this is available on the Council website or via this link (<u>https://www.eastrenfrewshire.gov.uk/code-of-corporate-governance</u>). For further information, contact the Strategic Services Team, Eastwood Headquarters, Rouken Glen Road, Giffnock, Glasgow G46 6UG (Telephone 0141 577 3162/3075).

The Council has also established various subsidiaries and associates to deliver services more effectively. While these organisations are required to implement their own organisational governance and management arrangements and structures, they also form part of the overall governance environment of the Council group.

Compliance

This statement outlines East Renfrewshire Council's level of compliance with the Code of Practice on Local Authority Accounting in the UK based on International Financial Reporting Standards which detail the requirements for an Annual Governance Statement.

2021/22 was the first year that Councils were asked to show full compliance with CIPFA's Financial Management Code to assist them in validating their financial sustainability. An assessment was completed and submitted to Cabinet on 10 March 2022 (https://www.eastrenfrewshire.gov.uk/media/7393/Cabinet-item-05-10-March-2022/pdf/Cabinet_item 05 - 10 March 2022.pdf?m=637813803155200000)

The assessment followed the series of principles and supporting specific standards within the code, demonstrating that the Council has strong foundations to:-

- Financially manage the short, medium and long-term finances of the Council
- Manage financial resilience to meet unforeseen demands on services
- Manage unexpected shocks in their financial circumstances



This has been reviewed by the Head of Accountancy during 2022/23. The position as stated previously is unchanged except the Modern Ambitious Programme has now been replaced by the Digital Transformation Programme.

Further reviews of compliance will be carried out yearly and any outstanding matters or areas of improvement will be included in the action plan on this statement.

The Council's committee structure in terms of the number of committees, their composition and their terms of reference is set out in the Scheme of Administration. The Council made full use of remote meetings technology during the year and all committees met in accordance with the meetings calendar.

The purpose of the governance framework

The governance framework comprises the systems, processes, culture and values by which we control our processes and engage with our residents and communities. It enables us to monitor the progress we have made towards achieving our strategic outcomes and to consider whether those outcomes have led to the delivery of appropriate, cost-effective services.

Our system of internal control is a significant part of that framework and is designed to manage risk to a reasonable level. It cannot eliminate all risk of failure to achieve policies, aims and objectives and can therefore only provide reasonable assurance of effectiveness. Our system of internal control is based on an ongoing process designed to identify and prioritise the risks to achieving our outcomes, policies, aims and objectives; to evaluating the likelihood of those risks being realised and the impact should they be realised; and to managing them efficiently, effectively and economically.

Our system of internal financial control is based on a well-established framework of regular management and performance information, financial regulations, administrative procedures, management supervision, and a system of delegation and accountability. Regular reviews of information and systems within this framework are undertaken by our managers.

The system includes –

- A clear strategic direction set out in our Vision for the Future, supported by a set of values and five organisational capabilities.
- Sound financial management arrangements which comply with the governance requirements of the CIPFA Statement on the Role of the Chief Financial Officer in Local Government.
- Clear roles and responsibilities for the Corporate Management Team (CMT) and elected members with well-defined delegation arrangements.
- A statutory section 95 officer and a Chief Financial Officer for East Renfrewshire Health and Social Care Partnership (HSCP) Integration Joint Board.
- An Audit and Scrutiny Committee which provides a robust and effective level of scrutiny and challenge.
- High standards of budgeting, monitoring and reporting.
- Regular reviews of periodic and annual financial reports which indicate both financial performance and actual expenditure against forecasts
- Clearly defined capital expenditure guidelines.
- Matching of asset base to Council objectives in terms of suitability and sustainability and supported by appropriate asset management plans overseen by the Corporate Asset Management Group.



- Well embedded and systematic approach to risk management.
- Well-developed corporate performance management arrangements with regular reports to the Corporate Management Team and Council. Performance management reports are also published on the Council's website.

67

- Procedures in place to help members and employees comply with relevant codes of conduct and policies.
- The provision of extensive training and development opportunities for all elected members and employees.

A governance framework has been in place at East Renfrewshire Council for the year ended 31 March 2023 and up to the date of approval of the Statement of Accounts.

Impact of Covid-19

While the majority of Covid-19 restrictions and response mechanisms came to an end during 2022-23, the impact of the pandemic remained a pressure on service delivery. Many Services face backlogs, which were built across the 2020 to 2022 period of varying restrictions. This includes the Health & Social Care Partnership, where services faced pressures including delayed discharges, increased demand and care home engagement.

There was, and remains, continued support to the NHS Vaccination programme. There are also areas of continued increase in service demand related to Covid-19, mental health and the cost of living crisis.

Review of effectiveness

We have responsibility for conducting, at least annually, a review of the effectiveness of our governance framework including the system of internal control. The review of the effectiveness of the framework is informed by the work of the Corporate Management Team who have responsibility for the development and maintenance of the governance environment, the Chief Internal Auditor's annual report, and also by comments made by external auditors and other scrutiny agencies, regulators and inspectorates.

Internal Audit is our independent appraisal function established for the review of the internal control system as a service to the organisation. The service objectively examines, evaluates and reports on the adequacy of our internal control as a contribution to the proper, economic, efficient and effective use of the Council's resources.

The Internal Audit service operates in accordance with the Public Sector Internal Audit Standards (PSIAS). The service undertakes an annual programme of work approved by the Audit and Scrutiny Committee based on a five year strategic plan. The strategic plan is based on a formal risk based audit needs assessment which is revised on an ongoing basis to reflect evolving risks and changes within the Council. The Chief Internal Auditor provides an independent opinion on the adequacy and effectiveness of the system of internal control.

All our elected members and officers are committed to the concept of sound governance and the effective delivery of services. The Audit and Scrutiny Committee perform an effective scrutiny and challenge role in relation to the application of the Code of Corporate Governance and regularly monitor the performance of the Council's Internal Audit service and strategic risk management arrangements.

The Council complies with the CIPFA Code of Practice on Managing the Risk of Fraud & Corruption (2014) by supporting its Anti-Fraud, Bribery and Theft Strategy 2022-2027, approved by the Corporate Management Team. This strategy outlines the measures taken by the Council to protect itself against malpractice through either fraud or corrupt practices. The strategy is supported by Council policies & procedures including the Whistleblowing Policy, Anti-Money Laundering Policy, Guidance on Gifts and Hospitality and Register (Probity Register), information on a declaration of interest, Code of Conduct for Elected Members, Code of Conduct for Employees and the Information and Cyber Security Policy. The identification of risk is carried out in line with the Council's Risk Management Framework 2023-2025.

68

Using tools made available by the Chartered Institute of Public Finance and Accountancy (CIPFA) for a review on what is accepted as best practice for local authority audit committees, the Committee progressed its most recent self-assessment of its effectiveness at the end of 2021 and start of 2022. Arising from that review, a list of recommendations and observations were approved by the Committee in April 2022, then subsequently endorsed by the new Committee following the local government Elections in May. Recommendations made are in the process of being considered and implemented as appropriate.

The results of Internal Audit's progress against the annual plan for 2022/23 have been reported quarterly to the Audit and Scrutiny Committee throughout the year.

The annual report will again acknowledge that completing audits from the 2022/23 audit plan was particularly challenging for the audit team. This was due to severely reduced staff resources and the continuing challenges of completing audits remotely and obtaining information from departments. Six audits were deleted from the plan and these have all been included in the 2023/24 audit plan. All other audits have now been completed and issued. The annual report includes the Chief Internal Auditor's opinion that reasonable assurance can be placed upon the adequacy and effectiveness of the Council's framework of governance, risk management and internal control for the year ended 31 March 2023 except for one area. This area is non-compliance with contract standing orders which was noted in two separate audit reports.

During 2022/23 the internal audit service operated in accordance with relevant professional audit standards and the Public Sector Internal Audit Standards. The internal audit arrangements comply with the governance requirements of the CIPFA statement: 'The Role of the Head of Internal Audit in Public Organisations (2019)' <u>https://www.cipfa.org/policy-and-guidance/reports/the-role-of-the-head-of-internal-audit</u>

Progress against actions from last year's plan

The improvement activities noted in the previous Annual Governance Statement were progressed as follows:

- The Risk Management Strategy 2023 2025 and associated Risk Management Framework 2023 2025 were approved by Cabinet on 23rd February 2023. A risk management update is considered annually by the Cabinet and biannually by the Audit and Scrutiny Committee.
- The Get to Zero Action Plan was delayed to allow for the Budget Strategy consultation to take place over the winter. We are now expecting to publish the plan in September or October 2023, following public consultation on the Strategic Environmental Assessment.

Annual Governance Statement (cont'd)

East Renfrewshire Council

- The Council voted to declare a Climate Emergency in October 2021. A required outcome is that the council establish a Climate Community Partnership as a forum for engaging local communities and businesses on climate change plans and action. A meeting was convened for the Climate Partnership in September 2022. This was poorly attended with only 3/11 Community Councils being represented. The meeting was useful in terms of the feedback received and an alternative approach to community engagement on climate change is being proposed. It was reported to Cabinet in June 2023.
- Review and update Financial Regulations. The revised Financial Regulations were presented to Council for approval on 28 June 2023.
- A review of our Code of Corporate Governance approach was carried out through analysing governance documents of our LGBF comparator family group for corporate services. This enabled a valid comparison by focusing on authorities with a similar governance makeup. A shorter format was identified whereby improvement actions will be removed from the Code document and only listed in the covering report submitted to the Audit and Scrutiny Committee. Within the Code document itself high-level evidence will be listed to each requirement and will remain static, with an updated evidence matrix listed at the bottom of Annex 1
- Multi-year budgeting plans following the May/June 2022 Scottish Spending Review were not
 progressed. The May 2022 Scottish Spending Review did not provide individual Council
 figures and in December 2022 the Council received only a one year settlement from the
 Scottish Government for 2023/24. Nevertheless, we modelled a high level budget for the years
 2024/25 and 2025/26 and a public consultation on the forecast savings gap over the period
 2023-2026 was undertaken. In March 2023 the Council set a detailed budget for 2023/24 only
 and await Scottish and UK budget information later this year before determining whether it is
 possible to agree multi-year budget plans.
- Following the May elections the new administration was established and initial induction training completed. There will continue to be a focus on ensuring elected members complete all ongoing training requirements.
- Implementation of new governance for digital transformation has been completed, with new Boards for Business Systems & Processes, Customer Experience, and Workforce Productivity. The Boards have been successfully running since April 2022.
- The use of research on the impact of Covid-19 in East Renfrewshire to influence the Council's strategic planning, including further development of Vision for the Future is ongoing. An update on Vision for the Future was considered at Council in June 2023.

Other key achievements during 2022/23

- A multifaceted approach to budget engagement was completed, with the largest response to date.
- East Renfrewshire became the first Council in Scotland to successfully deliver an Analogue to Digital Telecare programme without interruption to 24/7 life and limb service.
- Council Tax collections are back to pre-pandemic levels.
- The Council successfully replaced the Pentana performance management system with a new, modern, in-house system with like-for-like reporting.
- The Council successfully completed our Freedom of Information Improvement Plan, following on from the intervention of the Scottish Information Commissioner in November 2021.

Key actions planned relating to governance for 2023/24

• Publish the Climate Change Action Plan (known as Get to Zero Action Plan) by the end of 2023. (Director of Environment, December 2023).

Annual Governance Statement (cont'd)

East Renfrewshire Council

• Publish a Local Heat and Energy Efficiency Strategy (LHEES) by the end of 2023. This will be a key strategy to support the reduction in community climate emissions. (Director of Environment, December 2023).

70

- Following a Vision for the Future update to Council in June 2023, engage in further scoping and development with community partners and local residents, with a view to a broader review of outcomes and the 'golden thread' of strategic planning for 2024/25. (Head of Communities and Transformation, June 2024)
- Enhance the role of Equality and Fairness Risk Assessments in the budget process. (Director of Business Operations and Partnerships, March 2024)
- Re-establish leadership and manager networks to promote corporate working, develop leadership skills and assist with succession planning and health and wellbeing, (Head of HR, April 2024)
- Review elected member training and development, including provision of Equality and Fairness Risk assessment training and ensuring coverage of mandatory cyber essentials training (Head of HR/Director of Business Operations and Partnerships/Louise Pringle, December 2023)
- Complete review of Community Council scheme (Head of HR, December 2023)
- Complete Phase 1 management insight dashboards (Head of Communities and Transformation, April 2024).
- Complete the review of the Council's Standing orders (Democratic Services Manager, December 2023).
- Conduct a review of the Council's Schemes of Administration and Delegated Functions (Democratic Services Manager, December 2023).
- Accelerate development of an interface between Housing's Servitor system and the Council's Integra financial system (Director of Environment, March 2024)
- Implement manual checks by Procurement of all Housing invoices or certificated payments over £50k until the new Servitor/Integra interface is in place (Chief Procurement Officer, March 2024)

Certificates of Assurance for Internal Financial Control

The Chief Executive, Directors of each Department and the Chief Executive of the Culture and Leisure Trust have all signed Certificates of Assurance for Internal Control and have confirmed that:

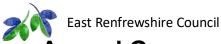
• to the best of their knowledge, corporate governance arrangements and financial controls in their Department have been, and are, working well and there are no new significant matters arising which would require to be raised specifically.

Statement on the role of the Chief Financial Officer in Local Government

Under the Code we are required to state whether we comply with the CIPFA statement on the role of the Chief Financial Officer in Local Government and, if not, to explain how our governance arrangements deliver the same impact. The full statement is:-

The Chief Financial Officer in a public service organisation:

- Is a key member of the Leadership Team, helping it to develop and implement strategy and to resource and deliver the Council's strategic objectives sustainably and in the public interest;
- Must be actively involved in, and able to bring influence to bear on, all material business
 decisions to ensure immediate and longer term implications, opportunities and risks are fully
 considered, and alignment with the Council's financial strategy; and
- Must lead the promotion and delivery by the whole Council of good financial management so that public money is safeguarded at all times and used appropriately, economically, efficiently and effectively.



To deliver these responsibilities the Chief Financial Officer:

- Must lead and direct a finance function that is resourced to be fit for purpose; and
- Must be professionally qualified and suitably experienced.

The Council considers that it is fully compliant with the above statement.

Assurance

We consider that the governance and internal control environment operating during 2022/23 provided reasonable and objective assurance that any risks impacting on the achievement of our strategic outcomes were identified, and appropriate actions were taken.

Looking ahead well-established systems remain in place to review our governance and internal control environment. We will continue to review our corporate governance arrangements and closely monitor progress on the key improvement actions to support our ultimate aim: making people's lives better in East Renfrewshire.

Cllr Owen O'Donnell Leader of the Council Steven Quinn Chief Executive On behalf of East Renfrewshire Council



Remuneration Report

This statement provides information on the remuneration and pension benefits for the senior officers and members of East Renfrewshire Council.

The Local Authority Accounts (Scotland) Amendment Regulations 2011 (SSI No. 2011/64) amend the Local Authority Accounts (Scotland) Regulations 1985 (SI No. 1985/267) and require local authorities in Scotland to prepare a Remuneration Report as part of the annual statutory accounts.

All information disclosed in sections 3 to 7 in this Remuneration Report have been audited by the Council's appointed auditor, Ernst and Young. The other sections of the Remuneration Report will be reviewed by Ernst and Young to ensure that they are consistent with the financial statements.

1. Remuneration Policy for the Leader of the Council, Provost and Senior Councillors.

The remuneration of councillors is regulated by the Local Governance (Scotland) 2004 (Remuneration) Regulations 2007 (SSI No 2007/183). In 2022/23 their average salary increased by 5.2% The Regulations provide for the grading of councillors for the purposes of remuneration arrangements, as either the Leader of the Council, the Provost, Senior Councillors or Councillors. The Leader of the Council and the Provost cannot be the same person for the purposes of payment of remuneration. A Senior Councillor is a councillor who holds a significant position of responsibility in the Council's political management structure.

When determining the level of remuneration for councillors the Scottish Ministers consider the recommendations of the Scottish Local Authority Remuneration Committee (SLARC). SLARC is an advisory Non-Departmental Public Body set up in 2005 to advise Scottish Ministers on the remuneration, allowances and expenses incurred by the Council's councillors.

The salary that is to be paid to the Leader of the Council is set out in the Regulations. From 1 April 2022 the maximum annual salary for the Leader of East Renfrewshire Council was £32,622. The Regulations permit the council to remunerate one Provost and set out the salary that should be paid.

The Regulations also set out the remuneration that may be paid to Senior Councillors and the total number of Senior Councillors the Council may have. The maximum yearly amount that may be paid to a Senior Councillor is 75 per cent of the total yearly amount payable to the Leader of the Council. The total yearly amount payable by the Council for remuneration of all of its Senior Councillors shall not exceed £195,736. The Council is able to exercise local flexibility in the determination of the precise number of Senior Councillors and their salary within these maximum limits.

In 2022/23 East Renfrewshire Council had 8 Senior Councillors, which is one less than the maximum number permitted within the regulations, and the annual remuneration paid to these councillors totalled £175,262. The Regulations also permit the Council to pay contributions or other payments as required to the Local Government Pension Scheme in respect of those councillors who elect to become councillor members of the pension scheme.

The scheme which encompasses the salaries of all elected members including the Leader, Provost and Senior Councillors was approved by the Scottish Government on 24 January 2022.

Remuneration Report (cont'd)

East Renfrewshire Council

2. **Remuneration Policy for Senior Employees**

The annual pay awards are determined at a national level within the framework of the Scottish Joint Council (SJC) for Local Government Employees and within the framework of the Scottish Negotiating Committee for Teachers (SNCT) for teachers and associated professionals. The SJC has representatives from Local Authorities (COSLA representing Employers side) and Trade Unions (Employee side represented by GMB, Unison and Unite). The SNCT is a tripartite body compromising members from Local Authorities (COSLA representing Employers side), Trade Unions (Employee side represented by GMB, SSTA and VOICE) and Scottish Government.

Any changes proposed to local terms and conditions that would affect remuneration require to be taken to East Renfrewshire Cabinet for approval. The Cabinet membership comprises only of Elected Members on the administration.

3. **Remuneration of Senior Employees**

The Local Authority Accounts (Scotland) Regulations 2014 provides definitions of a "senior employee" as those who have responsibility for management of the local authority, the Council has interpreted this guidance to include the Chief Executive and those staff reporting directly to the Chief Executive. In addition, the guidance states that the Chief Executive of any subsidiary body should also be included, and in this regard the Chief Executive of East Renfrewshire Culture & Leisure Trust, whose salary is set by the Trust's Board, has been included. The regulations also state that those who hold posts that are politically restricted should be included and to this effect the Council's Chief Social Work officer has been included. The remuneration paid to senior employees, including additional payments for election work, is set out in the following table. Generally senior employees are reimbursed for election work within the relevant financial year, however, payments made to the Chief Executive are phased as indicated below:-

- 2021/22 Scottish Parliamentary Election, 6 May 2021 (75%)
- 2022/23 Scottish Parliamentary Election, 6 May 2021 (25%)

Scottish Local Government Elections, 5 May 2022 (100%)



74

Remuneration Report (cont'd)

East Renfrewshire Council

		Salary, Fees and Allowances	Election work	Compensation for loss of office	Taxable Expenses and Allowance	Tot al
		£	£	£	s £	£
Lorraine McMillan (Chief Executive)	2022/23 2021/22	130,231 124,250	2,085 3,197	-	-	132,316 127,447
Mark Ratter (Director of Education)	2022/23 2021/22	119,025 113,575	-	-	-	119,025 113,575
Julie Murray * (Chief Officer of East Renfrewshire Integration Joint Board)	2022/23 2021/22	120,811 115,279	-	-	-	120,811 115,279
Kate Rocks * (Chief Social Work Officer resigned 15/08/22. Full Year equivalent salary for 2022/23 was £97,338)	2022/23 2021/22	34,831 92,650	-	-	-	34,831 92,650
Raymond Prior* (Chief Social Worker commenced on 01/08/22. Full year equivalent salary for 2022/23 was £97,338)	2022/23 2021/22	64,620 -	-	-	-	64,620 -
Andrew Cahill (Director of Environment, retired 01/11/22. Full year equivalent salary for 2022/23 was £119,368)	2022/23 2021/22	67,145 113,575	-	-	-	67,145 113,575
Margaret McCrossan (Head of Accountancy/ Chief Financial Officer)	2022/23 2021/22	106,348 101,528	150 550	-	-	106,498 102,078
Louise Pringle (Director of Business Operations & Partnerships. Commenced on 31.01.22, Full Year Equivalent salary for 2021/22 was £113,575)	2022/23 2021/22	119,024 18,782	150 450	-	-	119,174 19,232
Caitriona McAuley (Director of Environment. Commenced on 01/01/23. Full Year Equivalent salary for 2022/23 was £119,368)	2022/23 2021/22	28,879 -	-	- -	-	28,879 -
Gerry Mahon (Chief Officer – Legal and Procurement)	2022/23 2021/22	84,871 80,477	150 450	-	-	85,021 80,927
Michelle Blair (Chief Auditor)	2022/23 2021/22	60,303 57,578	150 -	-	-	60,453 57,578

* This salary is funded jointly with NHS Greater Glasgow and Clyde

East Renfrewshire Culture & Leisure Trust

(Chief Executive Culture & Leisure 2021/22 88,285 88,2 Trust)	Anthony McReavy (Chief Executive Culture & Leisure Trust)	2022/23 2021/22	92,476 88,285	-	-	-	92,476 88,285
--	---	--------------------	------------------	---	---	---	------------------



4. Remuneration of Senior Councillors

		Salary - Paym	ents made by C	s made by Council Re-imbursement of Members Expenses				Total Salary	Total Salary		
Name			Less Recharge to External Bodies	Net Allowances Paid	Car & Van Expenses - Reimbursed	Other Travel Expenses - Reimbursed	Subsistence, Training & Conference Expenses		Total Expenses (F to I)	Expenses Total Salary Expenses 2022/23 (E + J)	Expenses
(A)	(В)	(B) $(C) \pounds (D) \pounds (E) \pounds (F) \pounds (G) \pounds (H) \pounds (I) \pounds (J) \pounds$		(J) £	(K) £	(L) £					
O'Donnell	Leader of the Council from 25 May 2022. Convenor for Environment from 25 May 2022 until 7 September 2022	28,763	-	28,763	-	156	-	207	363	29,126	-
Montague	Provost from 25 May 2022	21,836	-	21,836	-	-	-	130	130	21,966	-
		50,599	-	50,599	-	156	-	337	493	51,092	-
Anderson	Convener for Education and Equalities from 25 May 2022 until 7 September 2022. Convenor of Education,Culture and Leisure from 7 September 2022.	21,836	-	21,836	-	-	-	124	124	21,960	-
Buchanan	Leader of the Council until 5 May 2022	20,746	-	20,746	246	403	-	152	801	21,547	31,241
Campbell	Depute Provost from 25 May 2022	21,836	-	21,836	-	-		134	134	21,970	
Convery	Chair of Licensing Committee until 5 May 2022	19,979	-	19,979	-	-	-	65	65	20,044	23,317
Cunningham	Deputy Provost and Convener for Environment until 5 May 2022. Chair of Planning Applications Committee/Local Review Body from 25 May 2022.	24,138	-	24,138	-	-	-	172	172	24,310	23,482
Devlin	Convener for Housing & Maintenance Services until 7 September 2022. Convenor for Environment and Housing from 7 September 2022.	24,138	-	24,138	-	-	-	477	477	24,615	23,865
Edlin	Chair of Licensing Committee from 25 May 2022	21,836	-	21,836	-	-	-	163	163	21,999	-
Fletcher	Provost until 5 May 2022	2,302	-	2,302	-	-	-	45	45	2,347	23,502
Ireland	Chair of Planning Applications Committee/Local Review Body until 5 May 2022.	19,979	-	19,979	-	-	-	60	60	20,039	23,317
Lafferty	Convener for Education and Equalities until 5 May 2022	2,302	-	2,302	-	-	-	90	90	2,392	23,766
McLean	Vice Chair of Planning Applications Committee/Local Review Body from 7 September 2022.	23,204	-	23,204	-	-	-	42	42	23,246	18,646
Merrick	Convener for Community Services and Community Safety until 5 May 2022	19,979	-	19,979	-	-	-	84	84	20,063	23,333
Miller	Chair of Audit & Scrutiny Committee until 5 May 2022	2,302	-	2,302	-	-	-	8	8	2,310	23,413
Morrison	Chair of Audit & Scrutiny Committee from 25 May 2022	21,836	-	21,836	-	-	-	123	123	21,959	-
Pragnell (note 1)	Convener for Community Services and Community Safety from 25 May 2022 until 7 September 2022	19,075	-	19,075	-	-	-	113	113	19,188	-
	Senior Councillors	265,488	-	265,488	246	403	-	1,852	2,501	267,989	237,882
	All Other Councillors	85,436	-	85,436	-	-	-	991	991	86,427	151,175
	Total	401,523	-	401,523	246	559	-	3,180	3,985	405,508	389,057

Notes: The undernoted receive remuneration as representatives of the Council on outside bodies.

1. Councillor Pragnell receives payment directly from the NHS Greater Glasgow and Clyde as a member of the Board

2. In previous years, a vehicle leased for civic duties was included as an expense, however it has been confirmed this year that this should not be treated as a personal expense for the members in line with the requirements of The Local Government (Allowances and Expenses) (Scotland) Regulations 2007, as a result column L has been restated.



5. Pension Entitlement

Pension benefits for councillors and local government employees are provided through the Local Government Pension Scheme (LGPS).

Councillors' pension benefits are based on career average pay. The councillor's pay for each year or part year ending 31 March (other than the pay in the final year commencing 1 April) is increased by the increase in the cost of living, as measured by the appropriate index (or indices) between the end of that year and the last day of the month in which their membership of the scheme ends. The total of the revalued pay is then divided by the period of membership to calculate the career average pay. This is the value used to calculate the pension benefits.

For local government employees a final salary pension scheme operated until 31 March 2015. This means that pension benefits were based on the final year's pay and the number of years that person has been a member of the scheme. However, from April 2015 the pension salary will be calculated on a career average salary and the accrued rate will be based on 1/49th of this calculation and years of pensionable service.

There is no automatic entitlement to a lump sum. Scheme members may opt to give up (commute) pension for a lump sum up to the limit set by the Finance Act 2004. Prior to 1 April 2015, the accrual rate guaranteed a pension based on 1/60th of final pensionable salary and years of pensionable service. (Prior to 2009 the accrual rate guaranteed a pension based on 1/80th and a lump sum based on 3/80th of final pensionable salary and years of pensionable service).

The value of the accrued benefits has been calculated on the basis of the age at which the person will first become entitled to receive a full pension on retirement without reduction on account of its payment at that age; without exercising any option to commute pension entitlement into a lump sum; and without any adjustment for the effects of future inflation.

The scheme's normal retirement age for both councillors and employees is their state retirement age.

From 1 April 2009 a six tier contribution system was introduced with contributions from scheme members being based on how much pay falls into each tier. This is designed to give more equality between the cost and benefits of scheme membership. Prior to 2009 contributions rates were set at 6% for all non-manual employees.

The tiers and scheme members' contribution rates for 2022/23 and 2021/22 are as follows:-

Actual Pensionable pay	Contribution rate 2022/23	Actual Pensionable pay	Contribution rate 2021/22
On pensionable pay up to and including £29,186	7.2%	On pensionable pay up to and including £28,309	7.2%
On pensionable pay £29,187 to £39,289	8.7%	On pensionable pay £28,310 to £38,108	8.7%
On pensionable pay £39,290 to £46,586	9.7%	On pensionable pay £38,109 to £45,186	9.7%
On pensionable pay £46,587 to £61,740	10.4%	On pensionable pay £45,187 to £59,884	10.4%
On pensionable pay £61,741 to £84,190	11.5%	On pensionable pay £59,885 to £81,659	11.5%
On pensionable pay above £84,191	11.9%	On pensionable pay above £81,660	11.9%

If a person works part-time their contribution rate is worked out on the whole-time pay rate for the job, with actual contributions paid on actual pay earned.

The pension entitlements of Senior Employees for the year to 31 March 2023 are shown in the table below, together with the contribution made by the Council to each Senior Employee's pension during the year.



The pension figures shown relate to the benefits that the person has accrued as a consequence of their total local government service, and not just their current appointment, including any service with a Council subsidiary body.

East Renfrewshire Council

Name and Post Title	In Year F contri	Pension bution	Accrued	22/23 I Pension nefits	Change in Accrued Pension Benefits since 31 March 2022				
	2022/23 £	2021/22 £	Pension £000	Lump Sum £000	Pension £000	Lump Sum £000			
Lorraine McMillan (Chief Executive)	25,135	23,980	38	5	5	-			
Mark Ratter (Director of Education)	22,972	21,920	45	-	3	-			
Julie Murray (Chief Officer of East Renfrewshire Integration Joint Board)	23,316	22,249	54	64	6	3			
Kate Rocks (Chief Social Work Officer resigned 15/08/22)	6,722	17,881	37	40	1	-			
Raymond Prior (Chief Social Worker Commenced 01/08/22)	16,603	-	30	35	30	35			
Andrew Cahill (Director of Environment. Retired 01/11/22)	12,959	21,920	66	109	2	-			
Margaret McCrossan (Head of Accountancy / Chief Financial Officer)	20,525	19,595	62	106	2	-			
Louise Pringle (Director of Business Operations and partnerships: Commenced 31.01.22)	22,972	3,625	39	39	39	39			
Caitriona McAuley (Director of Environment. Commenced 01/01/23)	5,574	-	-	-	-	-			
Gerry Mahon (Chief Officer – Legal and Procurement)	16,380	15,532	41	53	6	7			
Michelle Blair (Chief Auditor)	11,639	11,113	27	35	2	2			
East Renfrewshire C	East Renfrewshire Culture and Leisure Trust								

Anthony McReavy	17,848	17,039	14	-	2	-
(Chief Executive of East Renfrewshire Culture &						
Leisure Trust)						



78

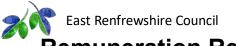
Remuneration Report (cont'd)

Senior Councillors

The pension entitlements for Senior Councillors for the year to 31 March 2023 are shown in the table below, together with the contributions made by the Council to each Senior Councillor's pension during the year.

Name and Post Title		Pension bution	Accrued	2022/23 Accrued Pension Benefits		Change in Accrued Pension Benefits since 31 March 2022	
	2022/23 £	2021/22 £	Pension £000	Lump Sum £000	Pension £000	Lump Sum £000	
Cllr Anderson - Convener for Education and Equalities from 25 May 2022 until 7 September 2022. Convenor of Education, Culture and Leisure from 7 September 2022.	4,214	-	1	-	1	-	
Cllr Buchanan – Leader of the Council until 5 May 2022	4,004	5,985	8	2	1	-	
Cllr Campbell - Depute Provost from 25 May 2022	4,214	-	1	-	1	-	
Cllr Convery – Chair of Licensing Committee until 5 May 2022	3,856	4,489	3	-	1	-	
Cllr Cunningham – Deputy Provost and Convener for Environment until 5 May 2022. Chair of Planning Applications Committee/Local Review Body from 25 May 2022.	-	-	-	-	-	-	
Cllr Devlin – Convener for Housing & Maintenance Services until 7 September 2022. Convenor for Environment and Housing from 7 September 2022.	4,659	4,489	3	-	1	-	
Cllr Edlin - Chair of Licensing Committee from 25 May 2022	-	-	-	-	-	-	
Cllr Fletcher – Provost until 5 May 2022	444	4,701	9	2	1	-	
Cllr Ireland – Chair of Planning Applications Committee/Local Review Body until 5 May 2022.	3,856	4,489	3	-	1	-	
Cllr Lafferty – Convener for Education and Equalities until 5 May 2022	444	4,489	8	2	2	-	
Cllr Merrick – Convener for Community Services and Community Safety until 5 May 2022	3,856	4,489	3	-	1	-	
Cllr McLean - Vice Chair of Planning Applications Committee/Local Review Body from 7 September 2022.	4,478	3,591	2	-	1	-	
Cllr Miller – Chair of Audit & Scrutiny Committee until 5 May 2022	444	4,489	7	2	1	-	
Cllr Montague – Provost from 25 May 2022	-	-	-	-	-	-	
Cllr Morrison – Chair of Audit & Scrutiny Committee from 25 May 2022	4,214	-	1	-	1	-	
Cllr O'Donnell - Leader of the Council from 25 May 2022. Convenor for Environment from 25 May 2022 until 7 September 2022	5,511	-	1	-	1	-	
Cllr Pragnell - Convener for Community Services and Community Safety from 25 May 2022 until 7 September 2022	3,682	-	1	-	1	-	

All senior members shown in the above table, with the exception of Cllr Cunningham, Cllr Edlin and Cllr Montague, are members of the Local Government Pension Scheme.



79

Remuneration Report (cont'd)

6. **Remuneration of Employees**

The Council's employees receiving more than £50,000 remuneration for the year (excluding employer's pension contributions and including redundancy payments) were paid the following amounts:

Remuneration band		22/23			021/22	
		f employees	-		of employees	- • •
	Teachers	Employees	Total	Teachers	Employees	Total
£50,000 - £54,999	103	58	161	97	45	142
£55,000 - £59,999	82	25	107	73	22	95
£60,000 - £64,999	28	18	46	22	6	28
£65,000 - £69,999	26	3	29	22	8	30
£70,000 - £74,999	6	8	14	3	2	5
£75,000 - £79,999	4	1	5	6	1	7
£80,000 - £84,999	3	3	6	2	1	3
£85,000 - £89,999	1	2	3	-	9	9
£90,000 - £94,999	-	10	10	1	3	4
£95,000 - £99,999	2	-	2	1	-	1
£100,000 - £104,999	1	-	1	-	1	1
£105,000 - £109,999	-	1	1	-	-	-
£110,000 - £114,999	-	-	-	-	2	2
£115,000 - £119,999	-	2	2	-	1	1
£120,000 - £124,999	-	1	1	-	1	1
£125,000 - £129,999	-	-	-	-	-	-
£130,000 - £134,999	-	1	1	-	-	-
£135,000 - £139,999	-	1	1	-	-	-

7. Exit Packages

The Code requires disclosure of all exit packages agreed, in rising bands. The table below shows all exit packages that were accrued in the year, of which all were voluntary. Exit package values include redundancy, compensatory lump sum, pension strain and notional capitalised compensatory added years costs (CAY). The notional capitalised compensatory added years costs are based on an assessment of the present value of all future payments to the retiree until death. Notional capitalised compensatory added years and pension strain costs relating to teachers are based on Scottish Public Pensions Agency calculations.

(a) Exit packages Bands	(b) Number of Leavers		(c) Cash Value			(d) Notional CAY Value				t of exit in each
			£	£	£	£				
	2022/23	2021/22	2022/23	2021/22	2022/23	2021/22	2022/23	2021/22		
£0-£20.000	6	1	52.985	4,758	12.757	-	65.742	4.758		
£20,001-£40,000	2	1	59,880	25,695	-	-	59,880	25,695		
£40,001-£60,000	1	1	18,741	44,347	39,104	-	57,845	44,347		
£60,001-£80,000	1	-	73,616	-	-	-	73,616	-		
£80,001-£100,000	1	-	98,779	-	-	-	98,779	-		
£100,001-£150,000	1	-	102,316	-	-	-	102,316	-		
>£150,001	-	-	-	-	-	-	-	-		
Total Cost	12	3	406,317	74,800	51,861	-	458,178	74,800		
included in CIES										



8. **Trade Union**

Below is a list of the information that local councils are required to publish on facility time usage and spend by trade union representatives.

Relevant Union Officials – Non Teaching						
Number of employees who were relevant union officials from 1	Full-time equivalent					
April 2022 to 31 March 2023	employee number					
	1					
Percentage of time spent on facility time						
Percentage of time	Number of Employees					
0%						
1-50%						
51%-99%						
100%	1					
Percentage of pay-bill spent on facility t	ime					
Total Cost of Facility Time	£52,418					
Total Wage Bill	£102,932,338					
Percentage of Wage Bill spent on facility time	0.05 %					
Time spent on paid trade union activities as a percentage of total	100%					
paid facility time hours						

Relevant Union Officials - Teaching						
Number of employees who were relevant union officials from 1	Full-time equivalent					
April 2022 to 31 March 2023	employee number					
	1.4					
Percentage of time spent on facility time						
Percentage of time	Number of Employees					
0%						
1-50%	1					
51%-99%						
100%	1					
Percentage of pay-bill spent on facility t	ime					
Total Cost of Facility Time	£90,353					
Total Wage Bill	£83,218,087					
Percentage of Wage Bill spent on facility time	0.109 %					
Time spent on paid trade union activities as a percentage of total	100%					
paid facility time hours						

Councillor Owen O'Donnell Leader of the Council

Steven Quinn **Chief Executive**

Comprehensive Income and Expenditure Statement

This statement shows the accounting cost in the year of providing services in accordance with International Financial Reporting Standards, rather than the amount to be funded from taxation (or rents). The individual segments reflect the reporting structure of the Council. Authorities raise taxation (and rents) to cover expenditure in accordance with statutory requirements; this may be different from the accounting cost. The taxation position is shown in both the Expenditure and Funding Analysis and the Movement in Reserves Statement.

Year E	nded 31 Marc	h 2022		Year	Ended 31 Marc	ch 2023
Gross	Gross	Net		Gross	Gross	Net
Expenditure	Income	Expenditure		Expenditure	Income	Expenditure
£000 RESTATED	£000	£000 RESTATED		£000	£000	£000
168,905	(16,732)	152,173	Education	182,820	(19,083)	163,737
151,663	(92,587)	59,076	HSCP – Provision of Services	150,014	(82,011)	68,003
41,501	(11,794)	29,707	Environment	48,008	(11,391)	36,617
21,673	(14,329)	7,344	Business Operations & Partnerships	23,076	(14,370)	8,706
430	(250)	180	Chief Executive's Office	561	(273)	288
5,111	(31)	5,080	Other Expenditure & Income	6,434	(109)	6,325
3,624	(285)	3,339	Support Services – Chief Executive's Office	3,664	(254)	3,410
15,425	(810)	14,615	Support Services – Business Operations & P'ships.	13,442	(283)	13,159
2,821	(278)	2,543	Support Services – Environment	2,030	(566)	1,464
411,153	(137,096)	274,057	Cost of general fund services	430,049	(128,340)	301,709
20,351	(13,415)	6,936	HRA	19,269	(14,024)	5,245
431,504	(150,511)	280,993	Cost of Services	449,318	(142,364)	306,954
		229	Other operating expenditure/ (income) (Note 12)			(490)
		12,471	Financing and investment income and expenditure (Note 13)			9,569
		(277,410)	Taxation and non-specific grant income (Note 14)			(288,825)
		16,283	(Surplus) or Deficit on Provision of Services			27,208
		(99,152)	(Surplus) or deficit on revaluation of Property, Plant and Equipment assets (Note 25)			(81,592)
		2,632	Impairment losses on non-current assets charged to the Revaluation Reserve (Note 25)			4,229
		-	Surplus or deficit on revaluation of available for sale financial assets			
		(92,177)	Actuarial (gains)/losses on pension assets/liabilities (Note 25)			(69,872)
		(188,697)	Other Comprehensive (Income) and Expenditure			(147,235)
		(172,414)	Total Comprehensive (Income) and Expenditure			(120,027)

Movement in Reserves Statement

East Renfrewshire Council

This statement shows the movement from the start of the year to the end on the different reserves held by the Council, analysed into 'usable reserves' (i.e. those that can be applied to fund expenditure or reduce local taxation) and 'unusable reserves'.

The statement shows how the movements in year of the council's reserves are broken down between gains and losses incurred in accordance with generally accepted accounting practices and the statutory adjustments required to return to the amounts chargeable to council tax (or rents) for the year.

The Increase/Decrease line shows the statutory General Fund Balance and Housing Revenue Account Balance movements in the year following those adjustments.

	Unallocated General Fund Balance £000	Earmarked General Fund Balance £000	Housing Revenue Account £000	Capital Grants & Receipts Unapplied £000	Repairs & Renewals Fund £000	Insurance Fund £000	Capital Reserve £000	Total Usable Reserves £000	Unusable Reserves £000	Total Authority Reserves £000
Balance at 31 March 2022 carried forward Movement in reserves during 2022/23	(11,772)	(34,417)	(1,867)	(2,628)	(3,647)	(1,903)	(2,671)	(58,905)	(573,298)	(632,203)
Total Comprehensive (Income) and Expenditure	23,910	-	3,298	-	-	-	-	27,208	(147,235)	(120,027)
Adjustments between accounting basis & funding basis under regulations (Note 10)	(29,730)	-	(3,229)	2,628	-	-	(2,443)	(32,774)	32,774	
(Increase)/Decrease in	(5,820)	-	69	2,628	-	-	(2,443)	(5,566)	(114,461)	(120,027)
2022/23 Net transfer (to) or from reserves	10,934	(11,039)	-	-	436	(43)	(288)	-	-	-
Balance at 31 March 2023 carried forward	(6,658)	(45,456)	(1,798)	-	(3,211)	(1,946)	(5,402)	(64,471)	(687,759)	(752,230)
RESTATED	Unallocated General Fund Balance £000	Earmarked General Fund Balance £000	Housing Revenue Account £000	Capital Grants & Receipts Unapplied £000	Repairs & Renewals Fund £000	Insurance Fund £000	Capital Reserve £000	Total Usable Reserves £000	Unusable Reserves £000	Total Authority Reserves RESTATED £000
Balance at 31 March 2021 carried forward Movement in reserves	Unallocated General Fund Balance £000	Earmarked General Fund Balance £000	Account Account (5000	Capital Grants & Unapplied £000	Repairs & Renewals Fund £000	Ennd Fund (1966)	Capital Reserve £000	Total Usable Reserves £000	Unusable Reserves £000	(425) Authority Reserves ESTATED £000
Balance at 31 March 2021 carried forward				_			_			_
Balance at 31 March 2021 carried forward Movement in reserves during 2021/22 Total Comprehensive	(11,670)		(2,221)	_			(2,668)	(60,278)	(399,511)	(459,789)
Balance at 31 March 2021 carried forward Movement in reserves during 2021/22 Total Comprehensive (Income) and Expenditure Adjustments between accounting basis & funding basis under regulations (Note 10) (Increase)/Decrease in	(11,670) 13,802		(2,221) 2,481	_			(2,668)	(60,278) 16,283	(399,511) (188,697)	(459,789)
Balance at 31 March 2021 carried forward Movement in reserves during 2021/22 Total Comprehensive (Income) and Expenditure Adjustments between accounting basis & funding basis under regulations (Note 10)	(11,670) 13,802 (13,014)	(35,594) - -	(2,221) 2,481 (2,127)	(1,920) - -	(4,236) - -	(1,969) - -	(2,668) - 231	(60,278) 16,283 (14,910)	(399,511) (188,697) 14,910	(459,789) (172,414) -



The Balance Sheet shows the value as at the Balance Sheet date of the assets and liabilities recognised by the Council. The net assets of the Council (assets less liabilities) are matched by the reserves held by the Council. Reserves are reported in two categories. The first category of reserves is usable reserves, i.e. those reserves that the Council may use to provide services, subject to the need to maintain a prudent level of reserves and any statutory limitations on their use (for example the Capital Reserve that may only be used to fund capital expenditure or repay debt). The second category of reserves is those that the Council is not able to use to provide services. This category of reserves includes reserves that hold unrealised gains and losses (for example the Revaluation Reserve), where amounts would only become available to provide services if the assets are sold; and reserves that hold timing differences shown in the Movement in Reserves Statement line 'Adjustments between accounting basis and funding basis under regulations'.

31 March 2022 £000 RESTATED		Notes	31 March 2023 £000
840,070	Property, Plant & Equipment	15	934,612
260	Heritage Assets	16	285
118	Intangible Assets	18	140
250	Investments	19	247
-	Defined Benefit Asset	39	16,221
840,698	Long Term Assets		951,505
-	Assets Held for Sale		-
481	Short Term Intangible Assets		481
599	Inventories		588
30,359	Short Term Debtors	20	24,689
13,998	Short Term Investments	19	4,999
62,814	Cash and Cash Equivalents	22	62,281
108,251	Current Assets		93,038
(828)	Short Term Borrowing	19	(377)
(5,211)	Finance Leases including PFI/PPP	19	(5,368)
(60,681)	Short Term Creditors	23	(64,414)
(617)	Provisions – short term	24	(640)
(67,337)	Current Liabilities		(70,799)
(167)	Provisions – long term	24	(166)
(118,015)	Long Term Borrowing	19	(127,639)
(43)	Long Term Creditors	23	(5)
(73,500)	PFI/PPP Finance Lease	19	(68,132)
(50,357)	Defined Benefit Pension Liability	39	(17,398)
(7,327)	Capital Grant Receipts in Advance	31	(8,174)
(249,409)	Long Term Liabilities		(221,514)
632,203	Net Assets		752,230
(58,905)	Usable Reserves	11	(64,471)
(573,298)	Unusable Reserves	25	(687,759)
(632,203)	Total Reserves		(752,230)

Margaret McCrossan CPFA

Head of Accountancy (Chief Financial Officer)

The unaudited financial statements were issued on 13 June 2023 and the audited financial statements were authorised for issue by the Head of Accountancy on 26 September 2023



The Cash Flow Statement shows the changes in cash and cash equivalents of the Council during the reporting period. The statement shows how the Council generates and uses cash and cash equivalents by classifying cash flows as operating, investing and financing activities. The amount of net cash flows arising from operating activities is a key indicator of the extent to which the operations of the Council are funded by way of taxation and grant income or from the recipients of services provided by the council. Investing activities represent the extent to which cash outflows have been made for resources which are intended to contribute to the council's future service delivery. Cash flows arising from financing activities are useful in predicting claims on future cash flows by providers of capital (i.e. borrowing) to the council.

2021/22		2022/23
£000 RESTATED		£000
16,283	Net (surplus) or deficit on the provision of services	27,208
(40,769)	Adjustments to net surplus or deficit on the provision of services for non-cash movements (Note 26)	(33,916)
-	Adjustments for items included in the net surplus or deficit on the _ provision of services that are investing and financing activities _	-
(24,486)	Net cash flows from Operating Activities	(6,708)
16,330	Investing Activities (Note 27)	20,205
6,461	_ Financing Activities (Note 28)	(12,964)
(1,695)	Net (increase) or decrease in cash and cash equivalents	533
(61,119)	Cash and cash equivalents at the beginning of the reporting	(62,814)
(62,814)	Cash and cash equivalents at the end of the reporting period _ (Including Bank Overdraft) - (Note 22)	(62,281)



1. ACCOUNTING POLICIES

General Principles

The Statement of Accounts summarises the Council's transactions for the 2022/23 financial year and its position at the year-end of 31 March 2023. The Council is required to prepare an annual Statement of Accounts by the Local Authority Accounts (Scotland) Regulations 1985 and the Local Government in Scotland Act 2003, section 12 of which requires the accounts to be prepared in accordance with proper accounting practices. These practices primarily comprise the Code of Practice on Local Authority Accounting in the United Kingdom 2022/23 supported by International Financial Reporting Standards (IFRS) and statutory guidance issued under section 12 of the 2003 Act.

The accounting convention adopted in the Statement of Accounts is principally historical cost, modified by the revaluation of certain categories of non-current assets and financial instruments.

Going Concern

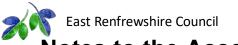
The accounts have been prepared on the basis that the Council is a going concern and covers the period for at least the next 12 months following the approval of the financial statements to 30 September 2024. The concept of a going concern assumes that the Council's functions and services will continue to operate for the foreseeable future. The provisions in respect of going concern reporting requirements reflect the economic and statutory environment in which local authorities operate and confirm that, as local authorities cannot be created or dissolved without statutory prescription, they must prepare their accounts on a going concern basis of accounting. In accordance with the CIPFA Code of Practice on Local Authority Accounting (2022/23), the Council is required to prepare its annual accounts on a going concern basis unless informed by the relevant national body of an intention of dissolution without transfer of services or function to another entity. There has been no such notification.

On 1 March 2023 East Renfrewshire Council approved an updated Financial Planning report covering the period 2023 to 2029. At the same meeting a balanced budget was agreed for 2023/24. In addition to the adoption of savings measures and an increase in Council Tax, this included the utilisation of fiscal flexibilities to assist in managing the Council's budget pressures over the next three years.

The Council's uncommitted general fund balance at 31 March 2023 is £6.658m (2.3% of annual revenue budget). Our policy is to hold a minimum of around 2% with an aim of 4%. Should additional cost pressures in 2023/24 exceed the remaining uncommitted general fund balance, the Council would consider a range of options as set out below.

The Council has a high level of balances of cash short term deposits, totalling £68,290k as at 31 March 2023. The Council's cashflow is monitored daily by management and the Council does not forecast any cashflow shortage through to 30 September 2024.

The Council continues to regularly monitor its financial position, providing regular updates to elected members through Cabinet reports. Any new spending pressures that cannot be accommodated within the agreed budget would be referred to full Council. Options for addressing any such budget gap would include consideration of restrictions on expenditure, revisions to service delivery or service standards, additional savings measures or reprioritisation of earmarked reserves and balances. Officers and members continue to liaise with COSLA and the Scottish Government, particularly in



respect of the developing fiscal framework, in order to secure sustainable funding for local government in future.

Accruals of Income and Expenditure

Activity is accounted for in the year that it takes place, not simply when cash payments are made or received. In particular:

- Revenue from contracts with service recipients, whether for services or the provision of goods, is recognised when (or as) the goods or services are transferred to the service recipient in accordance with the performance obligations in the contract.
- Supplies are recorded as expenditure when they are consumed where there is a gap between the date supplies are received and their consumption; they are carried as inventories on the Balance Sheet.
- Expenses in relation to services received (including services provided by employees) are recorded as expenditure when the services are received rather than when payments are made.
- Interest receivable on investments and payable on borrowings is accounted for respectively as income and expenditure on the basis of the effective interest rate for the relevant financial instrument rather than the cash flows fixed or determined by the contract.
- When revenue and expenditure have been recognised but cash has not been received or paid, a debtor or creditor for the relevant amount is recorded in the Balance Sheet. Where debts may not be settled, the balance of debtors is written down and a charge made to revenue for the income that might not be collected.

Cash and Cash Equivalents

Cash is represented by cash in hand and deposits with financial institutions repayable without penalty on notice of not more than 24 hours. Cash equivalents are investments that mature within three months from the date of acquisition and that are readily convertible to known amounts of cash with insignificant risk of change in value.

In the Cash Flow Statement, cash and cash equivalents are shown net of bank overdrafts that are repayable on demand and form an integral part of the Council's cash management.

Prior Period Adjustments, Changes in Accounting Policies and Estimates and Errors

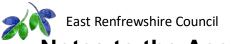
Prior period adjustments may arise as a result of a change in accounting policies. Where a change is made it is applied retrospectively by adjusting opening balances and comparative amounts.

Charges to Revenue for Non-Current Assets

Services, support services and trading accounts are debited with the following amounts to record the cost of holding fixed assets during the year:

- depreciation attributable to the assets used by the relevant service
- revaluation and impairment losses on assets used by the service where there are no accumulated gains in the Revaluation Reserve against which the losses can be written off
- amortisation of intangible fixed assets attributable to the service.

The Council is not required to raise council tax to fund depreciation, revaluation and impairment losses or amortisations. However, it is required to make an annual contribution from revenue towards the reduction in its overall borrowing requirement equal to loans fund principal charges. Depreciation, revaluation and impairment losses and amortisations are therefore replaced by the contribution in the



General Fund Balance (loans fund principal), by way of an adjusting transaction with the Capital Adjustment Account in the Movement in Reserves Statement for the difference between the two.

Employee Benefits

Benefits Payable During Employment

Short-term employee benefits are those due to be settled within 12 months of the year-end. They include such benefits as wages and salaries and paid annual leave, and are recognised as an expense for services in the year in which employees render service to the Council. An accrual is made for the cost of holiday entitlements earned by employees but not taken before the year-end which employees can carry forward into the next financial year.

Termination Benefits

Termination benefits are amounts payable as a result of a decision by the Council to terminate an officer's employment before the normal retirement date or an officer's decision to accept voluntary redundancy and are charged on an accruals basis to the relevant service line in the Comprehensive Income and Expenditure Statement when the Council is demonstrably committed to the termination of the employment of an officer or group of officers or making an offer to encourage voluntary redundancy. In this respect East Renfrewshire have treated Strain on the Pension Fund payments as termination benefits.

Post- Employment Benefits

Employees of the Council are members of two separate pension schemes:

- The Scottish Teachers' Superannuation Scheme, administered by the Scottish Government.
- The Local Government Pension Scheme, administered by Glasgow City Council.

Both schemes provide defined benefits to members (retirement lump sums and pensions), earned as employees working for the Council.

However, the arrangements for the teachers' scheme mean that liabilities for these benefits cannot ordinarily be identified specifically to the Council. The scheme is therefore accounted for as if it were a defined contribution scheme and no liability for future payments of benefits is recognised in the Balance Sheet.

The Local Government Pension Scheme

The Local Government Scheme is accounted for as a defined benefits scheme:

- The liabilities of the Strathclyde Pension Fund attributable to the Council are included in the Balance Sheet on an actuarial basis using the projected unit method i.e. an assessment of the future payments that will be made in relation to retirement benefits earned to date by employees, based on assumptions about mortality rates, employee turnover rates, etc. and projections of projected earnings for current employees.
- Liabilities are discounted to their value at current prices, using a discount rate of 4.75% (based on the indicative rate of return on high quality corporate bonds).
- The assets of Strathclyde Pension Fund attributable to the Council are included in the Balance Sheet at their fair value:
 - quoted securities current bid price
 - o unquoted securities professional estimate
 - unitised securities current bid price
 - o property market value



The change in the net pension liability is analysed into the following components:

Service cost comprising:

Current service cost - the increase in liabilities as a result of years of service earned this year allocated in the Comprehensive Income and Expenditure Statement to the services for which the employees worked

Past service cost - the increase in liabilities as a result of a scheme amendment or curtailment whose effect relates to years of service earned in earlier years - debited to the Surplus or Deficit on the Provision of Services in the Comprehensive Income and Expenditure Statement as part of Non **Distributable Costs**

Gains/losses on settlements - the decrease in liabilities as a result of the Council entering into a transaction that eliminates all further legal or constructive obligation relating to the event, notwithstanding the financial guarantee (see Note 39) - credited to the Surplus on the Provision of Services in the Comprehensive Income & Expenditure Statement as part of Non Distributable Costs.

Net interest on the net defined benefit liability, i.e. net interest expenses for the council. The change during the period is the net defined benefit liability that arises from the passage of time charged to the Financing and Investment Income and Expenditure line of the Comprehensive Income and Expenditure Statement - this is calculated by applying the discount rate used to measure the defined benefit obligation at the beginning of the period to the net defined liability at the beginning of the period - taking into account any changes in the net defined benefit liability during the period as a result of contribution and benefit payments.

Remeasurements comprising:

The return on plan assets - excluding amounts included in net interest on the net defined benefit liability – charged to the Pension Reserve as Other Comprehensive Income and Expenditure Actuarial gains and losses - changes in the net pensions liability that arise because events have not coincided with assumptions made at the last actuarial valuation or because the actuaries have updated their assumptions - charged to the Pensions Reserve as Other Comprehensive Income and Expenditure

Contributions paid to the Strathclyde Pension Fund – cash paid as employer's contributions • to the pension fund settlement of liabilities; not accounted for as an expense.

In relation to retirement benefits, statutory provisions require the General Fund Balance to be charged with the amount payable by the Council to the pension fund or directly to pensioners in the year, not the amount calculated according to the relevant accounting standards. In the Movement in Reserves Statement, this means that there are transfers to and from the Pensions Reserve to remove the notional debits and credits for retirement benefits and replace them with debits for the cash paid to the pension fund and pensioners and any such amounts payable but unpaid at the year-end. A negative balance that may arise on the Pensions Reserve thereby measures the beneficial impact to the General Fund of being required to account for retirement benefits on the basis of cash flows rather than as benefits are earned by employees.

Pension Net-Asset Recognition

Where the Council's share of the Local Government Pension Scheme is an overall asset position, reflecting that its share of the Funds' assets exceeds the present value of its liabilities to members, this is accounted for in line with the requirements of IAS 19 and IFRIC 14. Specifically, the asset recognised by the Council is limited to the extent to which the Council can recover the benefit of the asset through refunds or reduced contributions. This is referred to as an "asset ceiling". More information is provided in note 39 to the accounts.



Unfunded Pension Liabilities

In addition to normal scheme pension arrangements, certain employees also accrue benefits under unfunded pension arrangements. These unfunded pension liabilities are provided for in the Balance Sheet and disclosed separately when there is an overall net pension asset held by the Council. Reflecting the fact that there are no assets held to fund these and future payments are met through costs to the Council annually.

Discretionary Benefits

The Council also has restricted powers to make discretionary awards of retirement benefits in the event of early retirements. Any liabilities estimated to arise as a result of an award to any member of staff (including teachers) are accrued in the year of the decision to make the award and accounted for using the same policies as are applied to the Local Government Pension Scheme.

Common Good & Trusts

The Council administers a Common Good Fund. As part of the management agreements where land and buildings are confirmed as belonging to the Common Good, and where the Council is incurring costs or receiving income relating to those assets as the managing agent, then the Common Good pays a nominal annual £1 fee to the Council (if asked) in return for the management of the assets. The Council remains responsible for all costs and any income relating to the assets and is entitled to the use of the assets. The fund's assets do not represent assets available to the Council and as such are not included on the Council's balance sheet and the associated capital accounting entries are reflected in the Common Good Fund. The Common Good Fund shares the same accounting policies for valuation and depreciation with the Council. For assets held within the council's balance sheet that are subsequently identified as common good, the following principles will be followed :

- 1. With respect to properties determined to be wholly common good (both land and buildings thereon) then these will be transferred to the common good fund.
- 2. For assets where common good land only forms part of the site, i.e. where the common good land is effectively inseparable from the larger council subjects, then the common good land element will be shown at nil value.
- 3. For those council buildings occupying wholly common good land that is included within the common good fund. The building element, unless itself common good, will be retained as part of the council's assets

In addition, the Council also administers a number of trusts which it is the sole trustee for.

Events after the Balance Sheet date

Events after the Balance Sheet date are those events that occur between the end of the reporting period and the date when the Statements are authorised for issue. There are two types of events:-

- Adjusting events those that provide evidence of conditions that existed at the end of the reporting period, and the Statements are adjusted to reflect such events
- Non-adjusting events those that are indicative of conditions that arose after the reporting period, and the Statements are not adjusted

Events taking place after the date of authorisation for issue are not reflected in the Statements.



Financial Instruments

Financial Liabilities

Financial liabilities are recognised on the Balance Sheet when the Council becomes a party to the contractual provisions of a financial instrument and are initially measured at fair value and are carried at their amortised cost. Annual charges to the Financing and Investment Income and Expenditure line in the Comprehensive Income and Expenditure Statement for interest payable are based on the carrying amount of the liability, multiplied by the effective rate of interest for the instrument. The effective interest rate is the rate that exactly discounts estimated future cash payments over the life of the instrument to the amount at which it was originally recognised.

For most of the borrowings that the Council has, this means that the amount presented in the Balance Sheet is the outstanding principal repayable and interest charged to the Comprehensive Income and Expenditure Statement is the amount payable for the year according to the loan agreement.

Financial Assets

Financial assets are classified based on a classification and measurement approach that reflects the business model for holding the financial assets and their cash flow characteristics.

The Council's business model is to hold investments to collect contractual cash flows. Financial assets are all therefore classified as amortised cost. In previous years these assets, although still recorded as amortised costs, were classed as loans and receivables.

Financial assets measured at amortised cost are recognised on the Balance Sheet when the Council becomes a party to the contractual provisions of a financial instrument and are initially measured at fair value. They are subsequently measured at their amortised cost. Annual credits to the Financing and Investing Income and Expenditure line in the Comprehensive Income and Expenditure Statement (CIES) for interest receivable are based on the carrying amount of the asset multiplied by the effective rate of interest for the instrument. For the financial assets held by the council, this means that the amount presented in the Balance Sheet is the outstanding principal receivable and interest credited to the CIES is the amount receivable for the year in the loan agreement.

Any gains and losses that arise on derecognition of an asset are credited or debited to the Financing and Investment Income and Expenditure line in the CIES.

Expected Credit Loss Model

The Council recognises expected credit losses on its financial assets held at amortised cost with the exception of deposits with Central Government and other Local Authorities. Only lifetime losses are recognised for trade receivables (debtors) held by the council.

Impairment losses are calculated to reflect the expectation that the future cash flows might not take place because the borrower could default on their obligations. Credit risk plays a crucial part in assessing losses. Where risk has increased significantly since an instrument was initially recognised, losses are assessed on a lifetime basis. Where risk has not increased significantly or remains low, losses are assessed on the basis of 12-month expected losses.

Fair Value Measurement

Where the Council values its financial assets or liabilities at fair value it uses valuation techniques that are appropriate in the circumstances and for which sufficient data is available, maximising the use of relevant observable inputs and minimising the use of unobservable inputs.

91

Notes to the Accounts (cont'd)

Inputs to the valuation techniques in respect of assets and liabilities for which fair value is measured are categorised within the fair value hierarchy, as follows:-

Level 1 - quoted prices (unadjusted) in active markets for identified assets or liabilities that the Council can access at the measurement date.

Level 2 - inputs other than quoted prices included within Level 1 that are observable for the asset or liability, either directly or indirectly. For example, PWLB loans, fixed or variable rate deposits (less than one year).

Level 3 - unobservable inputs for the asset or liability, e.g. PFI leases.

Government Grants and Contributions

Whether paid on account, by instalments or in arrears, government grants and third party contributions and donations are recognised as due to the Council when there is reasonable assurance that:

- the Council will comply with the conditions attached to the payments, and
- the grants or contributions will be received.

Amounts recognised as due to the Council are not credited to the Comprehensive Income and Expenditure Statement until conditions attached to the grant or contribution have been satisfied. Conditions are stipulations that specify that the future economic benefits or service potential embodied in the asset acquired using the grant or contribution are required to be consumed by the recipient as specified, or future economic benefits or service potential must be returned to the transferor.

Monies advanced as grants and contributions for which conditions have not been satisfied are carried in the Balance Sheet as creditors. When conditions are satisfied, the grant or contribution is credited to the relevant service line (attributable revenue grants and contributions) or Taxation and Non-Specific Grant Income (non-ringfenced revenue grants and all capital grants which fund capital expenditure of the Council) in the Comprehensive Income and Expenditure Statement.

Where capital grants are credited to the Comprehensive Income and Expenditure Statement, they are reversed out of the General Fund Balance in the Movement in Reserves Statement. Where the grant has yet to be used to finance capital expenditure, it is posted to the Capital Grants & Receipts Unapplied Reserve. Where it has been applied, it is posted to the Capital Adjustment Account. Amounts in the Capital Grants & Receipts Unapplied Reserve are transferred to the Capital Adjustment Account, where the grant or contribution funds third party capital projects.

Business Improvement Districts

The Council is the billing authority for the Clarkston Business Improvement District, Giffnock Business Improvement District and Barrhead Business Improvement District. These are managed by an umbrella group led by the East Renfrewshire Chamber of Commerce and local businesses, who aim to promote and improve the respective areas for businesses and residents alike through publicised projects and events.

Heritage Assets

Heritage Assets are recognised and measured (including the treatment of revaluation gains and losses) in accordance with the Council's accounting policies on property, plant and equipment. However, some of the measurement rules are relaxed in relation to heritage assets as detailed below.



Statues

Six statues created by 19th century Eaglesham sculptor William Gemmel are housed in the former weaver's workshop. The workshop and contents were bequeathed to the Council and are reported in the Balance Sheet at insurance valuation which is based on market value, as at April 2023.

Civic Regalia

The chains of office used by the Provost and their partner, where relevant, are collectively known as Civic Regalia and are symbols of the Council of the Civic Office which the Provost holds.

There are 5 chains held in total at the Council's Headquarters. They are reported in the Balance Sheet at insurance valuation which is based on market value as at April 2023.

Number Plate

The Council owns a private registration plate (HS 0) which is on the car which the Council uses for civic duties. The number plate is reported on the Balance Sheet at market value, as at April 2023, provided by Registration Transfers, the largest dealer in number plates in Britain.

There are no depreciation charges on the heritage assets as it is considered that they will have indeterminate lives and high residual value.

Intangible Assets

Expenditure on non-monetary assets that do not have physical substance but are controlled by the Council as a result of past events (e.g. software licences) is capitalised when it is expected that future economic benefits or service potential will flow from the intangible asset to the Council.

Internally generated assets are capitalised where it is demonstrable that the project is technically feasible and is intended to be completed (with adequate resources being available) and the Council will be able to generate future economic benefits or deliver service potential by being able to sell or use the asset. Expenditure is capitalised where it can be measured reliably as attributable to the asset and is restricted to that incurred during the development phase (research expenditure cannot be capitalised).

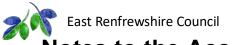
Expenditure on the development of websites is not capitalised if the website is solely or primarily intended to promote or advertise the Council's goods or services.

Intangible assets are measured initially at cost. Amounts are not revalued, as the fair value of the assets held by the Council cannot be determined by reference to an active market. The depreciable amount of any intangible asset is amortised over its useful life to the relevant service lines in the Comprehensive Income and Expenditure Statement.

Where expenditure on intangible assets gualifies as capital expenditure for statutory purposes, amortisation, impairment losses and disposal gains and losses are not permitted to have an impact on the General Fund Balance. The gains and losses are therefore reversed out of the General Fund Balance in the Movement in Reserves Statement and posted to the Capital Adjustment Account.

Interests in Companies and Other Entities

The Council has material interests in companies and other entities that have the nature of subsidiaries, associates and joint ventures requiring it to prepare group accounts. In the Council's



own single-entity accounts, the interests in companies and other entities are recorded as financial assets at cost, less any provision for losses.

Inventories

Inventories are included in the Balance Sheet at the lower of cost and net realisable value. The cost of inventories is assigned under either the First in First out (FIFO) or weighted average costing formulas.

Long Term Contracts

Long term contracts are accounted for on the basis of charging the Surplus or Deficit on the Provision of Services with the consideration allocated to the performance obligations satisfied based on the goods or services transferred to the service recipient during the financial year.

Leases

Leases are classified as finance leases where the terms of the lease transfer substantially all the risks and rewards incidental to ownership of the property, plant or equipment from the lessor to the lessee. All other leases are classified as operating leases.

Where a lease covers both land and buildings, the land and buildings elements are considered separately for classification.

Property, Plant and Equipment

Assets that have physical substance and are held for use in the production or supply of goods or services, for rental to others, or for administrative purposes and that are expected to be used during more than one financial year are classified as Property, Plant and Equipment.

Recognition

Expenditure on the acquisition, creation or enhancement of Property, Plant and Equipment is capitalised on an accruals basis, provided that it is probable that the future economic benefits or service potential associated with the item will flow to the Council and the cost of the item can be measured reliably. Expenditure that maintains but does not add to the asset's potential to deliver future economic benefits or service potential (i.e. repairs and maintenance) is charged as an expense when it is incurred.

Measurement

Assets are initially measured at cost, comprising:

- the purchase price
- any costs attributable to bringing the asset to the location and condition necessary for it to be capable of operating in the manner intended by management.

The Council does not capitalise borrowing costs incurred whilst assets are under construction.

The cost of an asset acquired other than by purchase is deemed to be its fair value, unless the acquisition does not have commercial substance (i.e. it will not lead to a variation in the cash flows of the Council). In the latter case, where an asset is acquired via an exchange, the cost of the acquisition is the carrying amount of the asset given up by the Council.



East Renfrewshire Council

Land & Building and Plant & Equipment costing less than £10k are not treated as fixed assets. These de-minimis levels do not apply were certain categories of these assets are grouped together and form part of the approved capital programme.

Assets are then carried in the Balance Sheet using the following measurement bases:

- Infrastructure, community assets and assets under construction depreciated historical cost
- dwellings current value, determined using the basis of existing use value for social housing (EUV-SH)
- school buildings current value, but because of their specialist nature, are measured at depreciated replacement cost which is used as an estimate of current value
- surplus assets the current value measurement base is fair value, estimated at highest and best use from a market participant's perspective
- all other assets current value, determined as the amount that would be paid for the asset in its existing use (existing use value EUV).

Where there is no market-based evidence of current value because of the specialist nature of an asset, depreciated replacement cost (DRC) is used as an estimate of current value.

Assets included in the Balance Sheet at current value are revalued annually.

Impairment

Assets are assessed at each year-end as to whether there is any indication that an asset may be impaired. Where indications exist and any possible differences are estimated to be material, the recoverable amount of the asset is estimated and, where this is less than the carrying amount of the asset, an impairment loss is recognised for the shortfall.

Depreciation

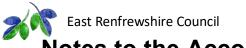
Depreciation is provided for on all Property, Plant and Equipment assets. An exception is made for assets without a determinable finite useful life (i.e. freehold land and certain Community Assets) and assets that are not yet available for use (i.e. assets under construction). Depreciation is charged on a straight-line basis over the useful life of the assets (as advised by a suitably qualified officer). No depreciation is charged in the year of acquisition but a full year's depreciation is charged in the year of disposal.

Where an item of Property, Plant and Equipment has major components whose cost is significant in relation to the total cost of the item, the components are depreciated separately.

Disposals and Non-Current Assets Held for Sale

When it becomes probable that the carrying amount of an asset will be recovered principally through a sale transaction rather than through its continuing use, it is reclassified as an Asset Held for Sale. The asset is revalued immediately before reclassification and then carried at the lower of this amount and fair value less costs to sell. Where there is a subsequent decrease to fair value less costs to sell, the loss is posted to the Other Operating Expenditure line in the Comprehensive Income and Expenditure Statement. Gains in fair value are recognised only up to the amount of any previous losses recognised in the Surplus or Deficit on Provision of Services. Depreciation is not charged on Assets Held for Sale.

If assets no longer meet the criteria to be classified as Assets Held for Sale, they are reclassified back to non-current assets and valued at the lower of their carrying amount before they were classified as held for sale; adjusted for depreciation, amortisation or revaluations that would have



been recognised had they not been classified as Held for Sale, and their recoverable amount at the date of the decision not to sell.

Assets that are to be abandoned or scrapped are not reclassified as Assets Held for Sale.

The written-off value of disposals is not a charge against council tax, as the cost of non-current assets is fully provided for under separate arrangements for capital financing. Amounts are appropriated to the Capital Adjustment Account from the General Fund Balance in the Movement in Reserves Statement.

Private Finance Initiative (PFI) and Similar Contracts

East Renfrewshire Council operates 5 PFI/PPP and similar projects. Please see Note 35 for details.

PFI and similar contracts are agreements to receive services, where the responsibility for making available the property, plant and equipment needed to provide the services passes to these contractors. As the Council is deemed to control the services that are provided under these schemes, and as ownership of the property, plant and equipment will pass to the Council at the end of the contracts for no additional charge, the Council carries the assets used under the contracts on its Balance Sheet as part of the Property, Plant and Equipment.

The original recognition of these assets at fair value (based on the cost to purchase the property, plant and equipment) was balanced by the recognition of a liability for amounts due to the scheme operator to pay for the capital investment.

Non-current assets recognised on the Balance Sheet are revalued and depreciated in the same way as property, plant and equipment owned by the Council.

The amounts payable to the PFI operators each year are analysed into five elements:

- fair value of the services received during the year debited to the relevant service in the Comprehensive Income and Expenditure Statement
- finance cost an average interest charge of 7.18% on the outstanding Balance Sheet liability, debited to the Financing and Investment Income and Expenditure line in the Comprehensive Income and Expenditure Statement
- contingent rent increases in the amount to be paid for the property arising during the contract, debited to the Financing and Investment Income and Expenditure line in the Comprehensive Income and Expenditure Statement
- payment towards liability applied to write down the Balance Sheet liability towards the PFI operator (the profile of write-downs is calculated using the same principles as for a finance lease)
- lifecycle replacement costs proportion of the amounts payable is posted to the Balance Sheet as a prepayment and then recognised as additions to Property, Plant and Equipment when the relevant works are eventually carried out.

Change to Accounting Policy

The Local Government finance circular 10/2022 permits the option for Scottish Council's to apply additional flexibility to the accounting treatment for Private Finance Initiative and similar contracts that are in place before 1 April 2022. The Council have approved this flexibility to be applied to the five arrangements in 2022/23, including the option to apply this approach retrospectively.

The circular allows Councils to write off the liability held in the balance sheet for each project over the life of the asset instead of the life of the contract and results in an increase in the Capital Financing



East Renfrewshire Council

Requirement of £14,812k in 2022/23 which will be written off over the remaining useful life of the asset. The useful lives are based on similar projects that the Council writes off within its loans fund.

The Chief Financial Officer has included the financial implications of this flexibility within the context of the financial forecast of the Council's Medium / Long Financial plan and considered its application to be affordable, prudent and sustainable when finalising the 2023/24 revenue budget of the Council. The savings that have been generated have been balanced against the deferring costs to future Council Taxpayers which on a yearly basis, equate to less than half of the planning materiality level set by the Council's External Auditors.

The cumulative value of liability charged to the general fund prior to applying the flexibility was $\pounds 56,946k$, the revised cumulative value charged to the General Fund is $\pounds 42,134k$, leaving a balance of $\pounds 14,812k$ in 2022/23 which is included in the General Fund reserve (note 11)

Provisions, Contingent Liabilities and Contingent Assets Provisions

Provisions are made where an event has taken place that gives the Council a legal or constructive obligation that probably requires settlement by a transfer of economic benefits or service potential, and a reliable estimate can be made of the amount of the obligation. For instance, the Council may be involved in a court case that could eventually result in the making of a settlement or the payment of compensation.

Provisions are charged as an expense to the appropriate service line in the Comprehensive Income and Expenditure Statement in the year that the Council becomes aware of the obligation, and are measured as the best estimate at the balance sheet date of the expenditure required to settle the obligation, taking into account relevant risks and uncertainties.

When payments are eventually made, they are charged to the provision carried in the Balance Sheet. Estimated settlements are reviewed at the end of each financial year - where it becomes less than probable that a transfer of economic benefits will now be required (or a lower settlement than anticipated is made), the provision is reversed and credited back to the relevant service.

Contingent Liabilities

A contingent liability arises where an event has taken place that gives the Council a possible obligation whose existence will only be confirmed by the occurrence or otherwise of uncertain future events not wholly within the control of the Council. Contingent liabilities also arise in circumstances where a provision would otherwise be made but either it is not probable that an outflow of resources will be required or the amount of the obligation cannot be measured reliably.

Contingent liabilities are not recognised in the Balance Sheet but disclosed in a note to the accounts.

Reserves

Reserves are created by appropriating amounts out of the General Fund Balance in the Movement in Reserves Statement. When expenditure to be financed from a reserve is incurred, it is charged to the appropriate service in that year to score against the Surplus or Deficit on the Provision of Services in the Comprehensive Income and Expenditure Statement. The reserve is then appropriated back into the General Fund Balance in the Movement in Reserves Statement so that there is no net charge against council tax for the expenditure.

Certain reserves are kept to manage the accounting processes for non-current assets, financial instruments, retirement and employee benefits and do not represent usable resources for the Council.



VAT

VAT payable is included as an expense only to the extent that it is not recoverable from His Majesty's Revenue and Customs. VAT receivable is excluded from income.

East Renfrewshire Council

2. EXPENDITURE AND FUNDING ANALYSIS

The objective of the Expenditure and Funding Analysis is to demonstrate to Council Tax (and Rent) payers how the funding available to the Council (i.e. Government Grants, Rents, Council Tax and Business Rates) for the year has been used in providing services in comparison with those resources consumed or earned by authorities in accordance with generally accepted accounting practices. The Expenditure and Funding Analysis also shows how this expenditure is allocated for decision making purposes between the Council's directorates. Income and expenditure accounted for under generally accepted accounting practices is presented more fully in the Comprehensive Income and Expenditure Statement.

Net Expenditure Chargeable to the General Fund and HRA Balances	2021/22 Adjustments Between Funding & Accounting Basis (See Note 3)	Net Expenditure in the Comprehensive Income & Expenditure Statement		Net Expenditure Chargeable to the General Fund and HRA Balances	2022/23 Adjustments Between Funding & Accounting Basis (See Note 3)	Net Expenditure in the Comprehensive Income & Expenditure Statement
£'000	£'000 RESTATED	£'000 RESTATED		£'000	£'000	£'000
144,908	7.265	152.173	Education	153,052	10,685	163.737
54,677	4,399	59,076	HSCP - Provision of Services	62,932	5,071	68,003
23,780	5,927	29,707	Environment	25,775	10,842	36,617
6,206	1,138	7,344	Business Operations & Partnerships	7,381	1,325	8.706
147	33	180	Chief Executive's Office	(834)	1,122	288
10,153		5.080		(/	,	6,325
,	(5,073)		Other Expenditure & Income	(4,365)	10,690	
2,645	694	3,339	Support Services – Chief Executive's Office	2,819	591	3,410
10,038	4,577	14,615	Support Services – Business Ops & P'ships	8,732	4,427	13,159
1,954	589	2,543	Support Services – Environment	1,127	337	1,464
254,508	19,549	274,057	Net Cost of General Fund Services	256,619	45,090	301,709
510	6,426	6,936	HRA	232	5,013	5,245
255,018	25,975	280,993	Cost of Services	256,851	50,103	306,954
(751)	980	229	Other operating expenditure	(868)	378	(490)
8,697	3,774	12,471	Financing and investment income and expenditure	8,422	1,147	9,569
(261,535)	(15,875)	(277,410)	Taxation and non-specific grant income	(270,261)	(18,564)	(288,825)
1,429	14,854	16,283	(Surplus) / Deficit on Provision of Services	(5,856)	33,064	27,208
(49,485)			Opening General Fund and HRA Balance	(48,056)		
1,429			(Surplus) / Deficit on General Fund and HRA Balance in Year	(5,856)		
(48,056)			Closing General Fund and HRA Balance*	(53,912)		

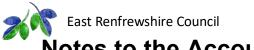
*For a split of this balance between the General Fund and the HRA please see the Movement in Reserves Statement

3. NOTE TO THE EXPENDITURE & FUNDING ANALYSIS

This note provides an analysis between the General Fund (surplus)/deficit and the Comprehensive Income and Expenditure Statement (surplus)/deficit on the Provision of Services. Explanations of the adjustments shown are provided after the table below.

2022/23	Adjustments for Capital Purposes	Net Charges for Pension Adjustments	Other Differences	Total
	£'000	£'000	£'000	£'000
Education	6,454	6,578	(2,347)	10,685
HSCP – Provision of Services	100	4,875	96	5,071
Environment	4,950	3,174	2,718	10,842
Business Operations & Partnerships	80	1,201	44	1,325
Chief Executive's Office	1	-	1,121	1,122
Other Expenditure & Income	-	73	10,617	10,690
Support Services – Chief Executive's Office	-	585	6	591
Support Services – Business Ops & P'ships	3,117	1,330	(20)	4,427
Support Services – Environment	-	335	2	337
Net Cost of General Fund Services	14,702	18,151	12,237	45,090
HRA	8,477	926	(4,390)	5,013
Cost of Services	23,179	19,077	7,847	50,103
Other Operating Expenditure	378	-	-	378
Financing & Investment Income & Expenditure	-	1,615	(468)	1,147
Taxation & Non-Specific Grant Income	(18,564)		-	(18,564)
(Surplus)/Deficit on Provision of Services	4,993	20,692	7,379	33,064

2021/22	Adjustments for Capital Purposes	Net Charges for Pension Adjustments	Other Differences	Total
	£'000	£'000	£'000	£'000
	RESTATED			RESTATED
Education	5,690	7,113	(5,538)	7,265
HSCP – Provision of Services	(466)	4,941	(76)	4,399
Environment	4,045	3,448	(1,566)	5,927
Business Operations & Partnerships	11	1,101	26	1,138
Chief Executive's Office	-	-	33	33
Other Expenditure & Income	-	6	(5,079)	(5,073)
Support Services – Chief Executive's Office	-	708	(14)	694
Support Services – Business Ops & P'ships	2,845	1,841	(109)	4,577
Support Services – Environment	194	402	(7)	589
Net Cost of General Fund Services	12,319	19,560	(12,330)	19,549
HRA	9,707	938	(4,219)	6,426
Cost of Services	22,026	20,498	(16,549)	25,975
Other Operating Expenditure	980	-	-	980
Financing & Investment Income & Expenditure	-	2,593	1,181	3,774
Taxation & Non-Specific Grant Income	(15,875)		-	(15,875)
(Surplus)/Deficit on Provision of Services	7,131	23,091	(15,368)	14,854



100

Notes to the Accounts (cont'd)

Adjustments for Capital Purposes

Adjustments for capital purposes – this column adds in depreciation and impairment and revaluation gains and losses in the services line, and for:

- Other operating expenditure adjusts for capital disposals with a transfer of income on disposal of assets and the amounts written off for those assets.
- Taxation and non-specific grant income and expenditure capital grants are adjusted for income not chargeable under generally accepted accounting practices. Revenue grants are adjusted from those receivable in the year to those receivable without conditions or for which conditions were satisfied throughout the year. The Taxation and Non-specific Grant Income and Expenditure line is credited with capital grants receivable in the year without conditions or for which conditions were satisfied in the year.

Net charge for the Pensions Adjustments

Net charge for the removal of pension contributions and the addition of IAS 19 *Employee Benefits* pension related expenditure and income:

- For services this represents the removal of the employer pension contributions made by the Council as allowed by statute and the replacement with current service costs and past service costs.
- For **Financing and investment income and expenditure** the net interest on the defined benefit liability is charged to the Consolidated Income and Expenditure Statement.

Other Differences

This column records other adjustments between amounts debited/credited to the Comprehensive Income and Expenditure Statement and amounts payable/receivable to be recognised under statue in the service lines, and for:-

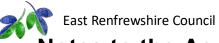
• **Financing and investment income and expenditure** - the other statutory adjustments column recognises adjustments to the General Fund for the timing differences for premiums and discounts along with other loans fund adjustments.

4. <u>ACCOUNTANCY STANDARDS THAT HAVE BEEN ISSUED BUT HAVE NOT YET BEEN</u> <u>ADOPTED</u>

The code requires the disclosure of information relating to the impact of an accounting change that is required by a new standard that has been issued but not yet adopted. This applies to the following new or amended standards within the 2023/24 code:-

- IAS 8 Definition of Accounting Estimates, issued in February 2021
- IAS 1 and IFRS Practice Statement 2 *Making Materiality Judgements* Disclosure of Accounting Policies, issued in February 2021
- IAS 12 *Income Taxes* Deferred Tax related to Assets and Liabilites arising from a Single Transaction, issued in May 2021
- IFRS 3 *Business Combinations* Updating a Reference to the Conceptual Framework, issued in May 2020,

Overall, these amended standards are not expected to materially impact the Council's Annual Accounts.



101

Notes to the Accounts (cont'd)

5. EXPENDITURE AND INCOME ANALYSED BY SERVICE

The Council's expenditure and income, segmented in line with the Council's Directorate and reporting structure, is analysed as follows:

2022/23

Expenditure/Income	Education	HSCP	Environment	Business Operations & P'ships	Chief Executive's Office	Other Expenditure & Income	Support Services	Housing Revenue Account	Costs not included in a service	Total
	£'000	£'000	£'000	£'000	£'000	£'000	£'000	£'000	£'000	£'000
Expenditure										
Employee expenses	132,614	35,580	20,699	8,260	26	73	13,672	5,126	1,615	217,665
Other services expenses	43,752	63,742	22,359	14,736	534	6,361	2,347	5,666	-	159,497
Depreciation, amortisation, impairment	6,454	100	4,950	80	1	-	3,117	8,477	-	23,179
Interest payments	-	-	-	-	-	-	-	-	9,861	9,861
Gain on the disposal of assets	-	-	-	-	-	-	-	-	378	378
Total expenditure	182,820	99,422	48,008	23,076	561	6,434	19,136	19,269	11,854	410,580
Income										
Fees, charges and other service income	(3,118)	(26,955)	(7,557)	(2,280)	(273)	(109)	(1,103)	(13,897)	(868)	(56,160)
Interest and investment income	-	-	-	-	-	-	-	-	(1,907)	(1,907)
Income from council tax	-	-	-	-	-	-	-	-	(58,611)	(58,611)
Government grants and contributions (Note 31)	(15,965)	(4,464)	(3,834)	(12,090)	-	-	-	(127)	(230,214)	(266,694)
Total income	(19,083)	(31,419)	(11,391)	(14,370)	(273)	(109)	(1,103)	(14,024)	(291,600)	(383,372)
(Surplus)/Deficit on the Provision of Services	163,737	68,003	36,617	8,706	288	6,325	18,033	5,245	(279,746)	27,208

2021/22

Expenditure/Income	Education	HSCP	Environment	Business Operations & P'ships	Chief Executive's Office	Other Expenditure & Income	Support Services	Housing Revenue Account	Costs not included in a service	Total
	£'000 RESTATED	£'000	£'000	£'000	£'000	£'000	£'000	£'000	£'000	£'000 RESTATED
Expenditure										
Employee expenses	123,770	32,253	19,647	6,479	24	6	15,785	4,662	2,593	205,219
Other services expenses	39,445	52,648	17,809	15,183	406	5,105	3,046	5,982	-	139,624
Depreciation, amortisation,	5,690	(466)	4,045	11	-	-	3,039	9,707	-	22,026
impairment										
Interest payments	-	-	-	-	-	-	-	-	10,054	10,054
Gain on the disposal of	-	-	-	-	-	-	-	-	980	980
assets										
Total expenditure	168,905	84,435	41,501	21,673	430	5,111	21,870	20,351	13,627	377,903
Income	(4.4.4.)	(40,000)	(0.004)	(1.0.1.1)	(050)	(04)	(4,000)	(40,445)	(754)	(1= 1= 1)
Fees, charges and other	(4,144)	(16,889)	(9,264)	(1,341)	(250)	(31)	(1,369)	(13,415)	(751)	(47,454)
service income									(470)	(470)
Interest and investment	-	-	-	-	-	-	-	-	(176)	(176)
income Income from council tax									(54,366)	(54,366)
	- (12,588)	- (8,470)	- (2,530)	- (12,988)	-	-	- (4)	-	(223,044)	(259,624)
Government grants and contributions (Note 31)	(12,566)	(0,470)	(2,550)	(12,900)	-	-	(4)	-	(223,044)	(239,024)
Total income	(16,732)	(25,359)	(11,794)	(14,329)	(250)	(31)	(1,373)	(13,415)	(278,337)	(361,620)
(Surplus)/Deficit on the Provision of Services	152,173	59,076	29,707	7,344	180	5,080	20,497	6,936	(264,710)	16,283

Fast Renfrewshire Council

Notes to the Accounts (cont'd)

6. CRITICAL JUDGEMENT IN APPLYING ACCOUNTING POLICIES

In applying the accounting policies set out in Note 1, the Council has had to make certain judgements about complex transactions or those involving uncertainty about future events. The critical judgements made in the Statement of Accounts are:

• The Council has entered into 5 Private Financial Initiatives/Public Private Partnership and similar contracts for the provision of educational buildings, the construction of a new road and waste recycling plant. The Council has considered the tests under IFRIC 12 and concluded that these are service concession arrangements. With the exception of the waste recycling plant, where the Council has an 11% share of the contract, the Council is deemed to control the services provided under these contracts, applies the accounting policies as stated in note 1 and recognises their net book value in note 15. This arrangement includes the Roads PFI contract where East Renfrewshire Council acts as a lead authority despite only recognising 26.67% of the contract value in the accounts. Further information, including a breakdown of the individual contracts, can be obtained from note 35.

7. <u>ASSUMPTIONS MADE ABOUT THE FUTURE AND OTHER MAJOR SOURCES OF</u> <u>ESTIMATION UNCERTAINTY</u>

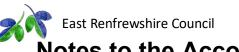
The Statement of Accounts contains estimated figures that are based on assumptions made by the Council about the future or that are otherwise uncertain. Estimates are made taking into account historical experience, current trends and other relevant factors. However, because balances cannot be determined with certainty, actual results could be materially different from the assumptions and estimates.

The items in the Council's Balance Sheet at 31 March 2023 for which there is a significant risk of material adjustment in the forthcoming financial year are as follows:



	(ACES) and the Royal Institute of Chartered Surveyors (RICS).	
	2022/23 revaluations	
	In 2022/23, valuations were undertaken on all council assets, having previously carried out cyclical valuations. The asset valuations were based on a depreciated replacement cost (DRC) basis and resulted in a net upwards revaluation of assets of £80.947m (11% from previous revaluation). A valuation movement of £0.645m was charged to the Comprehensive Income and Expenditure Account. The changes in valuation in assets in 2022/23, compared to 2021/22, represent updated information around the assets since the most recent full valuation.	
	The council has also continued to assess the valuation of its asset base subsequent to the financial year end to ensure new information does not indicate a change in valuation at the balance sheet date.	
Pensions Assets	Estimation of the net asset to pay pensions depends on a number of complex judgements relating to the discount rate used, the rate at which salaries are projected to increase, changes in retirement ages, mortality rates and expected returns on pension fund assets. A table setting out the potential sensitivity of change in assumptions on the pension liability is detailed in note 39. A firm of consulting actuaries is engaged to provide the Council with expert advice about the assumptions to be applied.	The effects on the net pension asset of changes in individual assumptions can be measured. For instance, a 0.1% increase in the discount rate assumption would result in a decrease in the pension liability of £9.626m, a 0.1% decrease in the salary increase rate will result in a decrease in the salary increase rate will result in a decrease in the pension increase rate will result in an decrease in liability of £1.153m and a 0.1% decrease in the pension increase rate will result in an decrease in liabilities of £8.610m. During 2022/23, the Council actuaries advised that the net pension liability had decreased by £211m to reflect a net asset of £160.463m, in the main due to an assumptions update on the Corporate Bond yield which resulted in a gain of £255.1m, offset by a reduction in investment return of £29.4m (-2.3% actual : 2.70% assumption) and a higher Pension Increase Order than anticipated of £36.24m (10.1%actual: 3.2% assumption). However the asset gain has been limited in the Balance Sheet to only recognise the value of the pension asset allowed under the accounting standard.
Arrears	At 31 March 2023, the Council had a sundry debtor balance of £3.06m, Council Tax Debtors of £15.03m and Non Domestic Rate Debtors of £3.43m. A review of significant balances suggested that an impairment of doubtful debts of 46.9% / £1.4m was appropriate for sundry debtors and provisions of 91.3% / £13.73m and 89.06% / £3.05m were made for Council Tax and Non Domestic Rates respectively. However, in the current economic climate it is not certain that such an allowance would be sufficient.	If collection rates were to deteriorate, an increase in bad debt of 10% would require an additional £0.14m to be set aside for sundry debt as an allowance and £1.37m and £0.31m for Council Tax and Non Domestic Rate debtors respectively

This list does not include assets and liabilities that are carried at fair value based on a recently observed market price.



8. <u>COMPREHENSIVE INCOME AND EXPENDITURE STATEMENT – ITEMS OF INCOME</u> <u>AND EXPENSE</u>

The following items of income and expenditure are shown net in the Comprehensive Income and Expenditure Account.

Disposal of property, plant and equipment	£000
Net Book Value of Assets	563
Sale Proceeds	<u>(185)</u> 378
(Profit)/loss on disposal	370

9. EVENTS AFTER THE BALANCE SHEET DATE

The Statement of Accounts was authorised for audit by the Head of Accountancy (Chief Financial Officer) on 13 June 2023. Events taking place after this date are not reflected in the Financial Statements or notes. Where events taking place before this date provided information about conditions existing at 31 March 2023, the figures in the financial statements and notes have been adjusted in all material respects to reflect the impact of this information.

East Renfrewshire Council Notes to the Accounts (cont'd)

10. <u>MOVEMENT IN RESERVES STATEMENT – ADJUSTMENTS BETWEEN ACCOUNTING</u> BASIS AND FUNDING BASIS UNDER REGULATIONS

This note details the adjustments that are made to the total Comprehensive Income and Expenditure Statement recognised by the Council, in the year in accordance with proper accounting practice, to the resources that are specified by statutory provisions as being available to the Council to meet future capital and revenue expenditure. Movements can be traced through Note 25.

2022/23	General Fund Balance £000	Housing Revenue Account £000	Capital Reserve £000	Capital Grants & Receipts Unapplied £000 Repairs and Renewals Fund £000 fund	Fund £000 Movement in Unusable Reserves £000
Adjustments primarily involving the Capital Adjustment					
Account					
Reversal of items debited or credited to the					
Comprehensive Income and Expenditure Statement:	(10.011)	(= 0 = 0)			(7.070
Charges for depreciation and impairment of non-current assets	(12,014)	(5,258)			17,272
Amortisation of intangible assets (Note 18)	(100)	(2.2.1.2)			100
Difference between fair value and historic cost depreciation	(2,588)	(3,219)			5,807
Capital grants and contributions applied (Note 33)	12,976	3,350	2,238		(18,564)
Amounts of non-current assets written off on disposal or sale	(497)	(66)	185		378
as part of the gain/loss on disposal to the Comprehensive					
Income and Expenditure Statement (Note 8) Insertion of items not debited or credited to the					
Comprehensive Income and Expenditure Statement:					
Statutory provision for the financing of capital investment	11,032	2,967	(2,238)		(11,761)
Adjustment to the statutory repayment of debt for service	(14,812)	2,301	(2,200)		14,812
concession arrangements – permitted flexibility	(11,012)				11,012
Capital expenditure charged against the General Fund and	(2,563)	3			2,560
HRA balances	(2,000)	Ū			2,000
Voluntary provision for repayment of debt (Note 25)	108				(108)
Adjustments primarily involving the Capital Reserve:					(100)
Use of the Capital Reserve to finance new capital expenditure					
Adjustments primarily involving the Capital Grants &					
Receipts Unapplied Account:					
Use of Capital receipts initially transferred to grants & receipts			(2,628)	2,628	-
unapplied to fund Covid-19 pressures					
Adjustments primarily involving the Financial Instruments					
Adjustment Account:					
Amount by which finance costs charged to the Comprehensive	11				(11)
Income and Expenditure Statement are different from finance					
costs chargeable in the year in accordance with statutory					
requirements (Note 25)					
Adjustments primarily involving the Pensions Reserve:					
Reversal of items relating to retirement benefits debited or	(19,687)	(1,005)			20,692
credited to the Comprehensive Income and Expenditure					
Statement (Note 25)					
Adjustment primarily involving the Statutory					
Accumulating Compensated Absences Account:	(4 500)	(4)			
Amount by which officer remuneration charged to the	(1,596)	(1)			1,597
Comprehensive Income and Expenditure Statement on an					
accruals basis is different from remuneration chargeable in the					
year in accordance with statutory requirements (Note 25)	(00 700)	(2.220)	(0.440)	2 6 2 9	00 774
Total Adjustments (see MIRS)	(29,730)	(3,229)	(2,443)	2,628 -	- 32,774



106

2021/22- RESTATED	General Fund Balance £000	Housing Revenue Account £000	Capital Reserve £000	Capital Grants & Receipts Unapplied £000 Repairs and Renewals Fund £000 Fund Fund Fund	Movement in Unusable Reserves £000
Adjustments primarily involving the Capital Adjustment					
Account					
Reversal of items debited or credited to the					
Comprehensive Income and Expenditure Statement:					
Charges for depreciation and impairment of non-current assets	(10,083)	(7,001)			17,084
Amortisation of intangible assets (Note 18)	(110)				110
Difference between fair value and historic cost depreciation	(2,126)	(2,706)			4,832
Capital grants and contributions applied (Note 33)	10,096	5,779			(15,875)
Amounts of non-current assets written off on disposal or sale					
as part of the gain/loss on disposal to the Comprehensive	(1,919)		231		1,688
Income and Expenditure Statement (Note 8)					
Insertion of items not debited or credited to the					
Comprehensive Income and Expenditure Statement:					
Statutory provision for the financing of capital investment	10,183	2,834			(13,017)
Capital expenditure charged against the General Fund and					
HRA balances	2,362				(2,362)
Voluntary provision for repayment of debt (Note 25)	108				(108)
Adjustments primarily involving the Capital Reserve:					
Use of the Capital Reserve to finance new capital expenditure					
Adjustments primarily involving the Capital Grants &					
Receipts Unapplied Account:					
Use of Capital receipts initially transferred to grants & receipts					
unapplied to fund Covid-19 pressures					
Adjustments primarily involving the Financial Instruments					
Adjustment Account:					
Amount by which finance costs charged to the Comprehensive					
Income and Expenditure Statement are different from finance					
costs chargeable in the year in accordance with statutory	10				(10)
requirements (Note 25)					
Adjustments primarily involving the Pensions Reserve:					
Reversal of items relating to retirement benefits debited or					
credited to the Comprehensive Income and Expenditure	(22,035)	(1,056)			23,091
Statement (Note 25)					
Adjustment primarily involving the Statutory					
Accumulating Compensated Absences Account:					
Amount by which officer remuneration charged to the					
Comprehensive Income and Expenditure Statement on an					
accruals basis is different from remuneration chargeable in the	500	23			(523)
year in accordance with statutory requirements (Note 25)					
Total Adjustments (see MIRS)	(13,014)	(2,127)	231		14,910

11. <u>MOVEMENT IN RESERVES STATEMENT – TRANSFER TO/FROM EARMARKED</u> <u>RESERVES</u>

This note sets out the amounts set aside from the General Fund balances in earmarked reserves to provide financing for future expenditure plans and the amounts posted back from earmarked reserves to meet General Fund expenditure in 2022/23.

	Balance at 31 March 2021 £000	Transfers Out 2021/22 £000	Transfers In 2021/22 £000	Balance at 31 March 2022 £000	Transfers Out 2022/23 £000	Transfers In 2022/23 £000	Balance at 31 March 2023 £000
Non-earmarked Reserve	(11,670)	788	(890)	(11,772)	10,934	(5,820)	(6,658)
Equalisation Reserve	(2,874)	-	(32)	(2,906)	-	(95)	(3,001)
Modernisation Fund	(5,771)	1,162	(7)	(4,616)	1,159	(2,103)	(5,560)
Unspent Grants	(6,696)	6,696	(4,852)	(4,852)	4,852	(5,186)	(5,186)
Unspent Covid-19 Grants	(12,815)	6,604	(7,874)	(14,085)	5,523	-	(8,562)
Whitelee Wind Farm	(828)	218	(302)	(912)	-	(147)	(1,059)
Commuted Sums	(2,371)	2,371	(2,457)	(2,457)	2,457	(62)	(62)
Devolved School Management	(4,039)	1,422	(1,818)	(4,435)	1,466	(1,329)	(4,298)
Feasibility Fund	(200)	46	-	(154)	21	(103)	(236)
Get to Zero Fund	-	-	-	-	20	(400)	(380)
Service Concessions Flexibility	-	-	-	-	-	(14,812)	(14,812)
Workforce Restructuring Fund	-	-	-	-	-	(1,500)	(1,500)
Employee Wellbeing & Development Fund	-	-	-	-	-	(400)	(400)
Community Capacity Building Fund	-	-	-	-	-	(400)	(400)
General Fund Total	(47,264)	19,307	(18,232)	(46,189)	26,432	(32,357)	(52,114)
HRA	(2,221)	354	-	(1,867)	69	-	(1,798)
Capital Reserve	(2,668)	-	(3)	(2,671)	2,238	(4,969)	(5,402)
Capital Grants & Receipts unapplied account	(1,920)	-	(708)	(2,628)	2,628	-	-
Repairs and Renewal Fund	(4,236)	1,371	(782)	(3,647)	1,936	(1,500)	(3,211)
Insurance Fund	(1,969)	68	(2)	(1,903)	-	(43)	(1,946)
Total	(60,278)	21,100	(19,727)	(58,905)	33,303	(38,869)	(64,471)

East Renfrewshire Council

Notes to the Accounts (cont'd)

12. <u>COMPREHENSIVE INCOME & EXPENDITURE STATEMENT – OTHER OPERATING</u> EXPENDITURE

	2022/23 £000	2021/22 £000
(Gain)/Loss on disposal of Fixed Asset (See Note 8)	378	980
Rental Income – operating lease over property, plant and equipment	(868)	(751)
	(490)	229

13. <u>COMPREHENSIVE INCOME AND EXPENDITURE STATEMENT – FINANCING AND</u> INVESTMENT INCOME AND EXPENDITURE

	2022/23 £000	2021/22 £000
Interest payable and similar charges	9,860	10,051
Pension interest costs and expected return on pension assets	1,615	2,593
Interest receivable and similar income	(1,907)	(176)
Expected credit loss	1	3
Total	9,569	12,471

14. <u>COMPREHENSIVE INCOME AND EXPENDITURE STATEMENT – TAXATION AND NON</u> <u>SPECIFIC GRANT INCOMES</u>

	2022/23 £000	2021/22 £000
Council Tax income	(58,611)	(54,366)
Non domestic rates *	(9,574)	(7,234)
Non ring-fenced government grants *	(202,076)	(199,935)
Capital grants and contributions	(18,564)	(15,875)
Total	(288,825)	(277,410)

*The movement in income credited to the Comprehensive Income & Expenditure Statement in 2021/22 for Non Domestic Rates, from that reported in the current year, relates to the Business Rate relief granted to support businesses during the pandemic and was compensated for by an increase in non ring-fenced government grants to the Council.

Notes to the Accounts (cont'd)

15. PROPERTY, PLANT AND EQUIPMENT

Movements on Balances

Movements in 2022/23

	Council Dwellings £000	Other Land and Buildings £000	Vehicles, Plant, Furniture & Equipment £000	Infrastructure Assets £000	Community Assets £000	Surplus Assets £000	Assets Under Construction £000	PFI Assets Included in Property, Plant and Equipment £000	Total Property, Plant and Equipment £000
Cost or Valuation At 1 April 2022	213,878	386,952	55,529	*	3,585	2,788	9,414	154,612	*
Additions	11,538	8,436	4,346	5,050	157	-	11,303	16	40,846
Donations	-	-	-	-	-	-	-	-	-
Revaluation increases/(decreases) recognised in the Revaluation Reserve	11,087	30,213	-	-	-	(71)	-	16,697	57,926
Revaluation increases/(decreases) recognised in the Surplus/Deficit on the Provision of Services	(1,168)	3,909	-	-	-	(246)	-	-	2,495
Derecognition – disposals	(66)	(229)	(17,883)	-	-	(38)	-	-	(18,216)
Derecognition – other	-	-	-	-	-	-	-	-	-
Assets reclassified (to)/from Held for Sale	-	-	-	-	-	-	-	-	-
Assets transferred to/from assets under construction	3,230	-	-	-	-	-	(3,230)	-	-
Assets transferred to/from Surplus Assets	-	-	-	-	-	-	-	-	-
At 31 March 2023	238,499	429,281	41,992	*	3,742	2,433	17,487	171,325	*
Accumulated Depreciation and Impairment At 1 April 2022	(12,331)	(2,884)	(43,980)	*	-	(4)	-	(263)	*
Depreciation charge	(7,554)	(7,803)	(5,496)	(2,496)	-	(2)	-	(4,073)	(27,424)
Depreciation written out on disposal	-	(186)	17,839	-	-	-	-	-	17,653
Depreciation written out on revaluation reserve	6,484	8,973	-	-	-	-	-	3,955	19,412
Depreciation written out on surplus or deficit on the provision of service	426	1,417	-	-	-	7	-	-	1,850
At 31 March 2023	(12,975)	(483)	(31,637)	*	-	1	-	(381)	*
Net Book Value At 31 March 2023	225,524	428,798	10,355	75,328	3,742	2,434	17,487	170,944	934,612
At 31 March 2022	201,547	384,068	11,549	72,774	3,585	2,784	9,414	154,349	840,070



Movements in 2021/22

	Council Dwellings £000	Other Land and Buildings £000	Vehicles, Plant, Furniture & Equipment £000	Infrastructure Assets £000	Community Assets £000	Surplus Assets £000	Assets Under Construction £000	PFI Assets Included in Property, Plant and Equipment £000	Total Property, Plant and Equipment £000 RESTATED
Cost or Valuation At 1 April 2021	191,020	372,187	_ 51,043	*	3,585	2,772	6,659	114,759	*
Additions	8,855	5,305	5,728	7,151	-	-	7,480	1,326	35,845
Donations	-	-	-	-	-	-	-	-	-
Revaluation increases/(decreases) recognised in the Revaluation Reserve	12,332	13,646	-	-	-	16	-	35,207	61,201
Revaluation increases/(decreases) recognised in the Surplus/Deficit on the Provision of Services	(3,054)	(2,116)	-	-	-	-	-	3,320	(1,850)
Derecognition – disposals	-	(2,070)	(1,242)	-	-	-	-	-	(3,312)
Derecognition – other	-	-	-	-	-	-	-	-	-
Assets reclassified (to)/from Held for Sale	-	-	-	-	-	-	-	-	-
Assets transferred to/from assets under construction	4,725	-	-	-	-	-	(4,725)	-	-
Assets transferred to/from Surplus Assets	-	-	-	-	-	-	-	-	-
At 31 March 2022	213,878	386,952	55,529	*	3,585	2,788	9,414	154,612	*
Accumulated Depreciation and Impairment At 1 April 2021	(11,710)	(17,894)	(40,012)	*	-	(2)	-	(8,675)	*
Depreciation charge	(6,846)	(7,384)	(5,207)	(2,211)	-	(2)	-	(3,023)	(24,673)
Depreciation written out on disposal	-	154	1,239	-	-	-	-	-	1,393
Depreciation written out on revaluation reserve	5,888	17,970	-	-	-	-	-	11,435	35,293
Depreciation written out on surplus or deficit on the provision of service	337	4,270	-	-	-	-	-	-	4,607
At 31 March 2022	(12,331)	(2,884)	(43,980)	*	-	(4)	-	(263)	*
Net Book Value At 31 March 2022	201,547	384,068	11,549	72,774	3,585	2,784	9,414	154,349	840,070
At 31 March 2021	179,310	354,293	11,031	67,834	3,585	2,770	6,659	106,084	731,566

110

Depreciation

East Renfrewshire Council

Depreciation is provided for on all Property, Plant & Equipment assets by the allocation of their depreciable amounts over their useful lives. An exception is made for assets without a determinable finite useful life e.g. land and assets that are not yet available for use (i.e. assets under construction).

The following useful lives and depreciation rates have been used in the calculation of depreciation:

- Council Dwellings 30-40 years
- Other Land and Buildings 10-50 years
- Vehicles, Plant, Furniture & Equipment 4-20 years.
- Infrastructure 40 60 years
- Community Assets 1-20 years

Capital Commitments

At 31 March 2023, the Council was progressing a number of projects for the construction or enhancement of Property, Plant and Equipment in 2023/24 and future years. As approved on 1 March 2023 the 2023/24 Capital Plans for the General Fund totals £72,073k and Housing totals £9,094k. The major commitments include the following projects which have been stated at full project cost:-

£000

Neilston Learning Campus	30,000
Eastwood Park Leisure – Refurbishment	55,000
Roads Capital Works (Carriageways and Other Infrastructure Assets)	32,500
House Building Programme (Phase 2)	32,010

Revaluations

The Council carries out an annual revaluation programme, having previously carried out cyclical valuations over a five year period, ensuring that all Property, Plant and Equipment required to be measured at fair value is revalued on an annual basis. All valuations were carried out internally. Valuations of land and buildings were carried out in accordance with the methodologies and bases for estimation set out in the professional standards of the Royal Institution of Chartered Surveyors. Valuations of vehicles, plant, furniture and equipment are based on current prices where there is an active second-hand market or latest list prices adjusted for the condition of the asset.

The significant assumptions applied in estimating the fair values are:-

- the amount which an asset could be exchanged for, between knowledgeable, willing parties, in an arm's length transaction
- the amount that would be paid for the asset in its existing use.
- the amount as determined at an assumed valuation date.

*Infrastructure Assets

The CIPFA/LASAAC Code of Practice for Local Authority Accounting in the United Kingdom requires infrastructure assets to be measured using the historical cost measurement basis and carried at depreciated historical cost. Due to information deficits it is unclear as to whether when an assets component is replaced that the old component has been derecognised to avoid double counting. However, as parts of these assets are rarely replaced before the part has been fully consumed and should therefore be fully depreciated at the date of replacement, the carrying amount to be derecognised in respect of a replaced part of an infrastructure assets is a nil amount.

The Scottish Government in recognising the challenge facing Council's has agreed to permit temporary statutory overrides whilst a permanent solution is developed within the Code. As outlined in the Local Government Finance Circular 09/2022 the Council has adopted statutory overrides for the period 1 April 2021 to 31 March 2024 which permits the council not to report gross cost and accumulated depreciation for Infrastructure assets.

16. **HERITAGE ASSETS**

Reconciliation of the carrying value of Heritage Assets held by the Council

	Statues £000	Civic Regalia £000	Total Tangible Assets £000	Number Plates £000	Total Intangible Assets £000	T otal Heritage Assets £000
Cost or valuation At 1 April 2022	94	65	159	101	101	260
Revaluations		-	-	25	25	25
At 31 March 2023	94	65	159	126	126	285
	Statues £000	Civic Regalia £000	Total Tangible Assets £000	Number Plates £000	Total Intangible Assets £000	Total Heritage Assets £000
Cost or valuation At 1 April 2021	Statues £000	Civic Regalia £000	Total Tangible Assets £000	Number Plates £000	Total Intangible Assets £000	Total Heritage Assets £000

17. HERITAGE ASSETS: FIVE YEAR SUMMARY OF TRANSACTIONS

There has been no acquisition, donation, disposal or impairment of Heritage Assets in the five year period covering the financial years 2018/19 to 2022/23.

18. INTANGIBLE ASSETS

East Renfrewshire Council

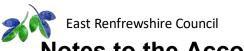
The Council accounts for its software licences as intangible assets, to the extent that they are not an integral part of a particular IT system and accounted for as part of the hardware item of Property, Plant and Equipment.

All licences are given a finite useful life of less than 5 years, based on assessments of the period that they are expected to be of use to the Council.

The carrying amount of intangible assets is amortised on a straight-line basis. The amortisation of ± 100 k charged to revenue in 2022/23 was charged to the IT Administration cost centre.

The movement on Intangible Asset balances during the year is as follows:

	2022/23 Software Licences £000	2021/22 Software Licences £000
Balance at start of year:		
 Gross carrying amounts 	1,702	1,646
 Accumulated amortisation 	(1,584)	(1,474)
Net carrying amount at start of year	118	172
Additions:		
 Internal development 	-	-
Purchases	122	56
 Acquired through business combinations 	-	-
Amortisation for the period	(100)	(110)
Other changes Derecognition	-	-
Gross Book Value	-	-
 Accumulated amortisation 	-	-
Net carrying amount at end of year	140	118
Comprising:		
Gross carrying amounts	1,824	1,702
Accumulated amortisation	(1,684)	(1,584)
Balance at end of year:	140	118



Notes to the Accounts (cont'd)

19. FINANCIAL INSTRUMENTS

Categories of Financial Instruments

The following categories of financial instrument are carried in the Balance Sheet and reflect the impact of IFRS 9.

	Long-term		Cur	rent
	31 March 2023 £000	31 March 2022 £000	31 March 2023 £000	31 March 2022 £000
Investments				
Loans and receivables	247	250	68,289	78,177
Total investments	247	250	68,289	78,177
Borrowings Financial liabilities at amortised cost (including Bank overdraft and long term creditors)	(127,644)	(118,058)	(1,404)	(2,211)
Total Borrowings	(127,644)	(118,058)	(1,404)	(2,211)
Other Long Term Liabilities PFI and finance lease liabilities	(68,132)	(73,500)	(5,368)	(5,211)
Total other long term liabilities	(68,132)	(73,500)	(5,368)	(5,211)

The income and expenses recognised in the Comprehensive Income and Expenditure statement in relation to financial instruments are as follows:-

	2022/23 Surplus or Deficit on the Provision of Services £000	2021/22 Surplus or Deficit on the Provision of Services £000
 Net gains/losses on: Financial assets or financial liabilities measured at amortised cost 	-	-
 Interest revenue: Financial assets or financial liabilities measured at amortised cost 	4,199	4,059
Fee income:Financial assets or financial liabilities that are not at fair value through profit or loss	-	-
Fee expense:Financial assets or financial liabilities that are not at fair value through profit or loss	274	238
Total net(gain) / losses	4,473	4,297

East Renfrewshire Council

Notes to the Accounts (cont'd)

Fair Values of Assets and Liabilities

Financial liabilities and financial assets including long term debtors and creditors are carried on the balance sheet at amortised cost. Their fair value can be assessed by calculating the present value of the cash flows that take place over the remaining life of the instruments (Level 2*), using the following assumptions:

- For loans from the PWLB payable, borrowing rates from the PWLB have been applied to provide the fair value under PWLB debt redemption procedures. As the Debt Management Office provides a transparent approach allowing the exit cost to be calculated without undertaking a repayment or transfer it is appropriate to disclose the exit price. As an alternative, the cost of taking a new loan at PWLB new loan rates applicable to existing loans on Balance Sheet date (which could be viewed as a proxy for transfer value) has been assessed;
- For non-PWLB loans payable, PWLB prevailing market rates have been applied to provide the fair value under PWLB debt redemption procedures;
- For loans receivable prevailing benchmark market rates have been used to provide the fair value;
- No early repayment or impairment is recognised;
- Where an instrument has a maturity of less than 12 months or is a trade or other receivable the fair value is taken to be the carrying amount or the billed amount

Market to Model Valuation for Financial Instruments – As at 31 March the Council held £68,536k financial assets and £129,048k financial liabilities for which Level 2 valuations will apply. All the financial assets are held with Money Market Funds and Notice Accounts. The financial liabilities are held with PWLB and Market lenders. All of these investments and borrowings were not quoted on an active market and a Level 1* valuation is not available. To provide a fair value which provides a comparison to the carrying amount, a financial model valuation provided by Link Asset Services has been used. This valuation applies the Net Present Value approach, which provides an estimate of the value of payments in the future in today's terms as at the balance sheet date. This is a widely accepted valuation technique commonly used by the private sector. Our accounting policy uses New Borrowing Rates to discount the future cash flows.

The fair values calculated are as follows:

	31 Mar	ch 2023	31 March 2022		
	Carrying Fair Valu amount		Carrying amount	Fair Value	
	£000	£000	£000	£000	
Financial liabilities	129,048	103,242	120,269	143,008	

The fair value of the liabilities can sometimes be greater than the carrying amount because the Council's portfolio of loans includes a number of fixed rate loans where the interest rate payable is higher than the rates available for similar loans in the market at the balance sheet date. This shows a notional future loss (based on economic conditions at 31 March 2023) arising from a commitment to pay interest to lenders above current market rates. However at 31 March 2023 they are lower due to the higher interest rate environment this year which impacts the prevailing market rates in calculating fair value.

Link Asset Services have also provided fair value calculations based on premature repayment. This shows the following comparable figures:-

5 .	31 Mar	31 March 2023		ch 2022	
	Carrying amount	, ,		Fair Value	
	£000	£000	£000	£000	
Financial liabilities	129,048	121,656	120,269	174,788	

East Renfrewshire Council

The Council has a continuing ability to borrow at concessionary rates from the PWLB rather than from the markets, termed the PWLB Certainty interest rates. As a result of its PWLB commitments for fixed rate loans a comparison of the terms of these loans with the new borrowing rates available from the PWLB has been used to calculate the fair value. As part of the Financial Liabilities shown in the two tables above is a PWLB carrying amount of £112.85m, the fair value using New Borrowing Rates would be £88.02m. But, if the Council were to seek to avoid the projected loss by repaying the loans to the PWLB, the PWLB would raise a penalty charge. The exit price for the PWLB loans including the additional charges would be £103.83m.

The redemption charge is a supplementary measure of the fair value of the Public Works Loan Board (PWLB) loans of £112.85m. It measures the economic effect of the terms agreed with the PWLB compared with estimates of the terms that would be offered for market transactions undertaken at the Balance Sheet date, which has been assumed as the PWLB redemption interest rates. The difference between the carrying amount and the fair value measures the additional interest that the Council will pay over the remaining terms of the loans under the agreements with the PWLB, against what would be paid if the loans were at prevailing market rates.

	31 March 2023		31 Mar	ch 2022
	Carrying amount £000	Fair Value £000	Carrying amount £000	Fair Value £000
Deposits: short-term	63,290	63,290	64,179	64,189
Investments: short-term	4,999	4,999	13,998	13,989
Investments: long-term	247	247	250	250
-	68,536	68,536	78,427	78,428

The fair value of the assets is similar to the carrying amount because the Council's portfolio of loans includes all variable rate loans where the interest rates receivable are similar to the rates available for similar loans at the Balance Sheet date.

Short-term debtors and creditors are carried at cost as this is a fair approximation of their value.

* Definitions of Levels 1 - 3 can be found within the Accountancy Policies - Note 1.

20. <u>DEBTORS</u>

	31 March 2023 £000	31 March 2022 £000
Trade receivables	3,063	3,646
Receivables from other Public sector bodies	12,292	3,088
Prepayments	3,943	2,957
Other accounts	5,391	20,668
Total	24,689	30,359



21. **DEBTORS FOR LOCAL TAXATION**

The past due but not impaired amount for local taxation (council tax and non-domestic rates) can be analysed by age as follows:

	31 March 2023 £000	31 March 2022 £000
Less than one year	3,416	3,790
Between one to two years	2,676	2,729
Between two and five years	4,713	4,026
More than five years	7,655	6,998
Total	18,460	17,543

The Impairment of receivables for amounts levied in year is 2% and 100% for prior year debt.

22. **CASH FLOW STATEMENT – CASH AND CASH EQUIVALENTS**

The balance of Cash and Cash Equivalents is made up of the following elements:

	31 March 2023 £000	31 March 2022 £000
Cash held by the Council	18	18
Bank current accounts	(1,027)	(1,383)
Short-term deposits	63,290	64,179
Total	62,281	62,814

23. **CREDITORS**

23. <u>OREDITORS</u>	31 March 2023 £000		31 March 2022 £000	
	Short-term	Long-term	Short-term	Long-term
Trade payables	(4,207)	-	(3,419)	-
Payables to other public sector bodies	(18,617)	-	(28,079)	-
Other accounts	(41,590)	(5)	(29,183)	(43)
TOTAL	(64,414)	(5)	(60,681)	(43)

Notes to the Accounts (cont'd)

24. PROVISIONS

	Teachers Maternity Pay £000	Housing Rent £000	Short- term provisions £000	SRC Operations £000	Insurance Excess £000	Long-term provisions £000
Balance at 31 March 2022	(209)	(408)	(617)	(6)	(161)	(167)
Additional provisions made in 2022/23	(232)	-	(232)	(23)	(33)	(56)
Amounts used in 2022/23	223	-	223	3	54	57
Unused amounts reversed in 2022/23	(14)	-	(14)	-	-	
Balance at 31 March 2023	(232)	(408)	(640)	(26)	(140)	(166)

The Council has two short term provisions totalling £640k to cover holidays accrued whilst teachers are on maternity (£232k) and reflecting an overpayment of Universal Credit benefits made by the Department of Works & Pensions to the Housing Revenue Account (£408k).

Two long term provisions have been made in the accounts totalling £166k. These are made up firstly of £26k, a provision in respect of the former Strathclyde Regional Council's operations. Cost sharing arrangements are in place with the other eleven authorities which made up the former Strathclyde Region. East Renfrewshire Council's share of liabilities which will materialise in the future is 4.83%. Secondly, there is a provision of £140k to cover insurance excess for outstanding claims made against the Council.

25. BALANCE SHEET – UNUSABLE RESERVES

	31 March 2023 31 March 2	
	£000	£000 RESTATED
Revaluation Reserve Capital Adjustment Account Financial Instruments Adjustment Account Pensions Reserve Statutory Accumulating Compensated Absences Account	(332,897) (366,453) 871 1,177 9,543	(261,341) (371,250) 990 50,357 7,946
Total Unusable Reserves	(687,759)	(573,298)

Revaluation Reserve

The Revaluation Reserve contains the gains made by the Council arising from increases in the value of its Property, Plant and Equipment. The balance is reduced when assets with accumulated gains are:

East Renfrewshire Council Notes to the Accounts (cont'd)

- revalued downwards or impaired and the gains are lost
- used in the provision of services and the gains are consumed through depreciation, or
- disposed of and the gains are realised.

The Reserve contains only revaluation gains accumulated since 1 April 2007, the date that the Reserve was created. Accumulated gains arising before that date are consolidated into the balance on the Capital Adjustment Account.

	31 March 2023 £000	31 March 2022 £000 RESTATED
Balance at 1 April	(261,341)	(169,653)
Surplus or Deficit on revaluation of non-current assets not posted to the Surplus or Deficit on the Provision of Services:		
Upward revaluation of assets	(81,592)	(99,152)
Downward revaluation of assets and impairment losses not charged to the Surplus/Deficit on the Provision of Services	4,229	2,632
Difference between fair value depreciation and historical cost depreciation	5,807	4,832
Accumulated gains on assets sold or scrapped	-	-
Balance at 31 March	(332,897)	(261,341)

Capital Adjustment Account

The Capital Adjustment Account absorbs the timing differences arising from the different arrangements for accounting for the consumption of non-current assets and for financing the acquisition, construction or enhancement of those assets under statutory provisions.

The Account contains revaluation gains accumulated on Property, Plant and Equipment before 1 April 2007, the date that the Revaluation Reserve was created to hold such gains.

Note 10 provides details of the source of all the transactions posted to the account, apart from those involving the Revaluation Reserve.

Ŭ	2022/23 £000	2021/22 £000 RESTATED
Balance at 1 April	(371,250)	(358,878)
Reversal of items relating to capital expenditure debited or credited to the Comprehensive Income and Expenditure Account		
 Charges for depreciation and impairment of non-current assets Revaluation losses on Property, Plant and Equipment 	17,272	17,084 -
PPP/PFI lifecycle costs	3,054	(1,640)
Amortisation of intangible assets	100	110
 Revenue expenditure funded from capital under statute Amounts of non-current assets written off on disposal or sale as part of the gain/loss on disposal to the Comprehensive Income and Expenditure Statement 	- 563	- 1,919
	(350,261)	(341,405)

Notes to the Accounts (cont'd)

Capital financing applied in the year:

East Renfrewshire Council

Balance at 31 March	(366,453)	(371,250)
 Adjustment to the statutory repayment of debt for service concession arrangements – permitted flexibility 	14,812	-
 Capital Funded from Current Revenue/capital reserve 	(494)	(722)
 Loan repayments for the financing of capital investment charged against the General Fund and HRA balances 	(8,788)	(7,933)
PPP/PFI Finance lease repayments	(5,211)	(5,084)
Grants applied to Capital Investment	(16,326)	(15,875)
Use of the Capital Receipts to finance new capital expenditure	(185)	(231)

Financial Instruments Adjustment Account

The Financial Instruments Adjustment Account absorbs the timing differences arising from the different arrangements for accounting for income and expenses relating to certain financial instruments and for bearing losses or benefiting from gains per statutory provisions. East Renfrewshire Council uses the Account in the main, to manage premiums paid on the early redemption of loans. Over time, the expense is posted back to the General Fund Balance in accordance with statutory arrangements for spreading the burden on council tax. In the Council's case, this period was restricted originally to 20 years. As a result, the balance on the Account at 31 March 2023 will be charged to the General Fund over the next year. It is also a balancing account to allow for differences in statutory requirements and proper accounting practices for borrowing and investments.

	2022/23 £000	2021/22 £000
Balance at 1 April	990	1,108
Proportion of premiums incurred in previous financial years to be charged against the General Fund Balance in accordance with Statutory requirements	(108)	(108)
Amount by which finance costs charged to the Comprehensive Income and Expenditure Statement are different from finance costs chargeable in the year in accordance with statutory requirements	(11)	(10)
Balance at 31 March	871	990

Pensions Reserve

The Pensions Reserve absorbs the timing differences arising from the different arrangements for accounting for post-employment benefits and for funding benefits in accordance with statutory provisions. The Council accounts for post-employment benefits in the Comprehensive Income and Expenditure Statement as the benefits are earned by employees accruing years of service, updating the liabilities recognised to reflect inflation, changing assumptions and investment returns on any resources set aside to meet the costs. However, statutory arrangements require benefits earned to be financed as the Council makes employer's contributions to pension funds or eventually pays any pensions for which it is directly responsible.

Notes to the Accounts (cont'd)

East Renfrewshire Council

	2022/23 £000	2021/22 £000
Balance at 1 April	50,357	119,443
Actuarial (gains) or losses on pension assets and liabilities	(69,872)	(92,177)
Reversal of items relating to retirement benefits debited or credited to the Surplus or Deficit on the Provision of Services in the Comprehensive Income and Expenditure Statement	35,423	36,180
Employer's pension contributions and direct payments to pensioners payable in the year	(14,731)	(13,089)
Balance at 31 March	1,177	50,357

Short term Accumulating Compensated Absences Adjustment Account

The Accumulating Compensated Absences Account absorbs the differences that would otherwise arise on the General Fund Balance from accruing for compensated absences earned but not taken in the year, e.g. annual leave entitlement carried forward at 31 March. Statutory arrangements require that the impact on the General Fund Balance is neutralised by transfers to or from the Account.

Balance at 1 April	2022/23 £000 7,946	2021/22 £000 8,469
Settlement or cancellation of accrual made at the end of the preceding year	(7,946)	(8,469)
Amounts accrued at the end of the current year	9,543	7,946
Balance at 31 March	9,543	7,946

26. CASH FLOW STATEMENT – OPERATING ACTIVITIES

The cash flows for operating activities include the following items:

	2022/23 £000	2021/22 £000
Interest received	(1,211)	(98)
Interest paid	4,683	4,532
Interest element of finance lease rental and PPP/PFI payment	5,277	5,643

Notes to the Accounts (cont'd)

East Renfrewshire Council

The (surplus) or deficit on the provision of services has been adjusted for the following non-cash movements:

	2022/23 £000	2021/22 £000 RESTATED
Depreciation and impairment	(17,272)	(17,084)
Difference between Fair Value and Historical Cost Depreciation	(5,807)	(4,832)
Amortisation of intangible assets	(100)	(110)
(Increase)/decrease in creditors	(2,079)	(9,549)
Increase/(decrease) in debtors	(4,022)	42
Increase/(decrease) in inventories	(11)	(450)
Movement in pension liability	(20,692)	(23,091)
Carrying amount of non-current assets and non-current assets held for sale, sold or de-recognised	(378)	(1,688)
Other non-cash items charged to the net surplus or deficit on the provision of services	16,445	15,993
	(33,916)	(40,769)
27. <u>CASH FLOW STATEMENT – INVESTING ACTIVITIES</u>		
	2022/23 £000	2021/22 £000
Purchase of property, plant and equipment and intangible assets	42,072	35,621
Purchase of short-term and long-term investments	709,846	274,555
Proceeds from the sale of property, plant and equipment and intangible	(185)	(294)

Proceeds from the sale of property, plant and equipment and intangible (185) (294) assets (709 846) (274 555)

Net cash flows from investing activities	20,205	16,330
Other receipts from investing activities	(21,682)	(18,997)
Proceeds from short-term and long-term investments	(709,846)	(274,555)



East Renfrewshire Council

Notes to the Accounts (cont'd)

28. CASH FLOW STATEMENT – FINANCING ACTIVITIES

	2022/23 £000	2021/22 £000
Financing activities as at 1 April	(183,306)	(189,767)
Cash payments for the reduction of the outstanding Liability relative to a finance lease and on Balance Sheet PFI Contract	5,211	5,084
Repayments of short and long-term borrowing	(18,175)	1,377
Other payments for financing activities		-
Financing activities as at 31 March	(196,270)	(183,306)

29. AGENCY SERVICES

The Council bills and collects domestic water and sewerage charges on behalf of Scottish Water with its Council Tax.

During 2022/23 the Council collected and paid over £19.7m (2021/22 £18.5m) and received £0.259m (2021/22 £0.259m) for providing the service.

In addition, the Council received a number of funding streams from the Scottish Government in 2022/23 to support financial hardship experienced by third parties (individuals and businesses) related to the Covid-19 pandemic. The Council had no discretion over the terms of the funding and could not use it for service delivery. This means that the Council acted as agent only and the grant funding received and paid out are not included in the Council's reserves, Comprehensive Income and Expenditure Statement or Balance Sheet. In some cases, an administration grant was awarded to the Council to facilitate these payments. This is accounted for as operational income and expenditure and not disclosed here.

	2022/23	2021/22
Covid-19 Grants: where the Council acted as Agent	£000	£000
Business Support Grants	-	6,124
£500 Bonus payments	-	2,040
Self-Isolation	153	850
Family Pandemic	-	944
Alternative Certification Method	-	305
Omicron Support Payments	-	130
Low Income Pandemic Payments	-	710
Child Bridging Payment	787	-

30. EXTERNAL AUDIT COSTS

The Accounts Commission for Scotland appointed Ernst & Young LLP as the Council's External Auditor for the financial years 2022/23 to 2026/27.

The Council has incurred the following costs in relation to the audit of the Annual Accounts and certification of grant claims provided by the Council's external auditors:



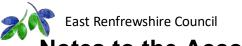
East Renfrewshire Council Notes to the Accounts (cont'd)

	2022/23 £000	2021/22 £000
Fees payable to Audit Scotland in respect of external audit services undertaken in accordance with the Code of Audit Practice	320	241
Audit fee in respect of s106 Trust Funds	9	-

31. **GRANT INCOME**

The Council credited the following grants, contributions and donations to the Comprehensive Income and Expenditure Statement.

	2022/23 £000	2021/22 £000
Credited to Taxation and Non Specific Grant Income		
Revenue Support Grant (incl. Covid-19 Funding of £13k in 2022/23: £8.339k in 2021/22)	202,076	199,935
Non Domestic Rates	9,574	7,234
Capital Grants and Contributions	18,564	15,875
Total	230,214	223,044
Credited to Services		
Housing Benefit Subsidy	11,800	12,483
Housing Benefit Administration Grant	156	153
Pupil Equity Fund	1,865	1,468
Unitary Charge – Barrhead High School	1,832	1,832
Education 1140 expansion	9,835	7,849
Funding Teachers Pay	850	-
Education Maintenance Allowance	312	357
Ukraine Education tariff	128	-
Young Persons Guarantee	103	216
Developing the Young Workforce	162	161
Active Schools	239	273
Milk & Healthy snack scheme	186	5
Criminal Justice Grant	808	703
Long Term Unemployment	238	-
Private Sector Housing Grant	526	489
Paths for all/ Bikeability	169	-
Strathclyde Passenger Transport	154	300
Refugee Funding	884	-
Capital Grants for 3 rd party funding	910	-
Miscellaneous Revenue Grants	2,114	2,891
Covid-19 Grants: where the Council acted as Principal		
Self-Isolation	13	50
Criminal Justice Recovery	-	108
£500 Bonus Payments – Admin grant	-	3
Mobilisation Fund	3,196	7,239
Total	266,694	259,624



The Council has received a number of grants, contributions and donations that have yet to be recognised as income as they have conditions attached to them that will require the monies or property to be returned to the giver if they are not used as specified. The balances at the year-end are as follows:

Capital Grants Receipts in Advance	2022/23 £000	2021/22 £000
Developer's Contributions/ Commuted Sums	7,138	4,584
Environmental Improvement Grant	589	1,674
Town Centre Grant	21	480
Energy Grant	338	312
Bridge Fund	-	89
Levelling Up Grant	-	125
Education Grant	18	-
Miscellaneous	70	63
	8,174	7,327

32. <u>RELATED PARTIES</u>

The Council is required to disclose material transactions with related parties - bodies or individuals that have the potential to control or influence the council or to be controlled or influenced by the council. Disclosure of these transactions allows readers to assess the extent to which the Council might have been constrained in its ability to operate independently or might have secured the ability to limit another party's ability to bargain freely with the Council.

Scottish Government

The Scottish Government has significant influence over the general operations of the Council – it is responsible for providing the statutory framework within which the Council operates, provides the majority of its funding in the form of grants and prescribes the terms of many of the transactions that the Council has with other parties (e.g. Council Tax payers). Grants received from government departments are set out in note 31.

Members

Members of the Council have direct control over the Council's financial and operating policies. The total of members' allowances paid in 2022/23 is shown on page 43. The Councillors' code of conduct requires Members to complete a Register of Interest. While the Code requires Elected Members to update their register within 1 month of a change taking place, officers issue members with a reminder twice a year. Member's Registers of Interests are published on the Council website and also held in a central register retained by the Department of Business Operations & Partnerships at Council Headquarters. A Member is required to declare an interest where the objective test is met – that is where a member of the public with knowledge of the relevant facts would reasonably regard the Members' connection to a particular matter as being so significant that it would be considered as being likely to influence the discussion or decision. When this situation arises, and where appropriate, the relevant Members leave the meeting and do not take part in any discussion or decision in relation to that interest.

Officers

Senior Officers influence the Council's financial and operating policies. The Council's interpretation of the definition of Senior Officers along with the total remuneration paid to them is shown in the Remuneration report (on pages 41 & 42). All officers adhere to the Council's code of conduct which requires them to declare an interest in matters that directly or indirectly may influence, or be thought to influence their judgement or decisions taken during the course of their work. Again a register is held by the Department of Business Operations and Partnerships which records all notified declarations of interest, preventing the relevant officer, when appropriate, from taking part in any discussion or decision relating to that interest.

East Renfrewshire Council

Entities controlled by the Council, Entities that have Joint Ventures with the Council and those entities that are Significantly Influenced by the Council

The Council has an interest in a number of entities. Where this interest is considered to be, at least, significant and material then they are consolidated with the accounts of the Council to form the Group Financial Statements and more information on these entities can be found within the notes to the Group Accounts. The following bodies have been included:

Subsidiaries – entities where the Council have more than a 50% influence over

East Renfrewshire Culture & Leisure Trust was incorporated into on 2 July 2015 as a company limited by guarantee to enhance and contribute to the health, fitness, personal development and wellbeing of the residents of East Renfrewshire (and beyond) including, but not limited to, educational, sporting, culture and heritage based and community activities. The Council's contribution to the Trust is mainly made up of a management fee, however it also pays charges for additional services provided to the Council. It is represented on the Board of Directors by 4 (plus 1 union representative) board members. In the current year the following East Renfrewshire Council transactions were made with East Renfrewshire Culture & Leisure Trust:

	2022/23	2021/22
	£m	£m
Contributions made to East Renfrewshire CLT	6.568	5.196
Service Income received from East Renfrewshire CLT	(0.464)	(0.343)
East Renfrewshire CLT balance due (to)/from the Council	0.092	0.157

Joint Ventures – where the Council has a joint arrangement whereby the parties have joint control

The East Renfrewshire Integration Joint Board was formed under the terms of the Public Bodies (Joint Working) (Scotland) Act 2014 and is a Joint Venture between East Renfrewshire Council and the Greater Glasgow & Clyde Health Board.

The Integration Joint Board receives contributions from its funding partners namely East Renfrewshire Council and Greater Glasgow & Clyde Health Board to fund its services. Expenditure is incurred in the form of charges for services provided to the Joint Board by its partners. They are responsible for planning, commissioning and delivery of services for children, adults and older people, including homelessness and criminal justice services from both partners and also have the planning responsibility for our population's use of large hospital based services along with housing aids & adaptations.

In the current year the following East Renfrewshire Council financial transactions were made with the Integration Joint Board:

	2022/23	2021/22
	£m	£m
Contributions made to East Renfrewshire IJB	82,246	92.632
Commissioning Income received from East Renfrewshire IJB	(96.952)	(82.365)
East Renfrewshire IJB balance due (to)/from the Council	9.901	11.379

Associates – where the Council has a significant influence over the entity

East Renfrewshire Council has significant influence over the following bodies, however they do not meet the criteria of Subsidiaries or Joint Ventures. Additional information on these entities, including contributions made to them, can be found within the notes to the Group Accounts:

- Strathclyde Partnership for Transport
- Strathclyde Concessionary Travel Scheme Joint Committee
- The Renfrewshire Valuation Joint Board

East Renfrewshire Council Notes to the Accounts (cont'd)

Other Organisations

The Council has interest in the following bodies in collaboration with other Local Authorities, but are not Associates as the Council either has no significant influence in them or the transactions between them are considered to be immaterial to the understanding of the Accounts, again further information including contributions made to them, can be found in the notes to the Group Accounts:

- Scotland Excel
- Glasgow & the Clyde Valley Strategic Development Planning Authority
- Continuing Education Gateway
- West of Scotland Archaeology Service
- West of Scotland European Forum
- Glasgow City region cabinet
- The SEEMIS Group LLP

East Renfrewshire Council Notes to the Accounts (cont'd)

CAPITAL EXPENDITURE AND CAPITAL FINANCING 33.

The total amount of capital expenditure incurred in the year is shown in the table below, together with the resources that have been used to finance it. Where capital expenditure is to be financed in future years by charges to revenue as assets are used by the Council, the expenditure results in an increase in the Capital Financing Requirement (CFR), a measure of the capital expenditure incurred historically by the Council that has yet to be financed. - -.

2022/23	Housing £000	General Fund £000	Total £000
<i>Opening Capital Financing Requirement as at 31 March 2022</i> Capital investment	39,514	168,342	207,856
Property, Plant and Equipment Intangible Assets	12,841 -	28,005 122	40,846 122
Revenue Expenditure Funded from Capital under Statute	-	-	-
<i>Sources of finance</i> Capital Reserve			
Capital receipts Government grants and other contributions	- (3,350)	(185) (12,976)	(185) (16,326)
<u> </u>	(0,000)	(12,010)	(10,020)
<i>Sums set aside from revenue</i> Direct revenue contributions	(3)	(491)	(494)
Finance lease Principal Repayments (including PFI/PPP Projects)	-	(2,157)	(2,157)
Loans Fund Principal	(2,967)	(5,821)	(8,788)
Closing Capital Financing Requirement as at 31 March 2023 _ Explanation of Movements in Year	46,035	174,839	220,874
Increase in underlying need to borrow	6,521	6,497	13,018
Assets acquired under lease and lease type arrangements Increase/(decrease) in Capital Financing Requirement	6,521	6,497	- 13,018
2021/22	Housing £000	General Fund £000	Total £000
2021/22 Opening Capital Financing Requirement as at 31 March 2021 Capital investment			
<i>Opening Capital Financing Requirement as at 31 March 2021 Capital investment</i> Property, Plant and Equipment	£000	£000 168,357 22,795	£000 203,440 35,845
Opening Capital Financing Requirement as at 31 March 2021 Capital investment	£000 35,083	£000 168,357	£000 203,440
Opening Capital Financing Requirement as at 31 March 2021 Capital investment Property, Plant and Equipment Intangible Assets Revenue Expenditure Funded from Capital under Statute Sources of finance	£000 35,083	£000 168,357 22,795	£000 203,440 35,845
Opening Capital Financing Requirement as at 31 March 2021 Capital investment Property, Plant and Equipment Intangible Assets Revenue Expenditure Funded from Capital under Statute	£000 35,083 13,050 - -	£000 168,357 22,795	£000 203,440 35,845 56 - - (231)
Opening Capital Financing Requirement as at 31 March 2021 Capital investment Property, Plant and Equipment Intangible Assets Revenue Expenditure Funded from Capital under Statute Sources of finance Capital Reserve	£000 35,083	£000 168,357 22,795 56 -	£000 203,440 35,845 56 -
Opening Capital Financing Requirement as at 31 March 2021 Capital investment Property, Plant and Equipment Intangible Assets Revenue Expenditure Funded from Capital under Statute Sources of finance Capital Reserve Capital Reserve Government grants and other contributions Sums set aside from revenue	£000 35,083 13,050 - - (6)	£000 168,357 22,795 56 - - (225) (10,096)	£000 203,440 35,845 56 - (231) (15,875)
Opening Capital Financing Requirement as at 31 March 2021 Capital investment Property, Plant and Equipment Intangible Assets Revenue Expenditure Funded from Capital under Statute Sources of finance Capital Reserve Capital Reserve Capital receipts Government grants and other contributions Sums set aside from revenue Direct revenue contributions Finance lease Principal Repayments (including PFI/PPP	£000 35,083 13,050 - - (6)	£000 168,357 22,795 56 - - (225)	£000 203,440 35,845 56 - - (231)
Opening Capital Financing Requirement as at 31 March 2021 Capital investment Property, Plant and Equipment Intangible Assets Revenue Expenditure Funded from Capital under Statute Sources of finance Capital Reserve Capital Reserve Capital receipts Government grants and other contributions Sums set aside from revenue Direct revenue contributions Finance lease Principal Repayments (including PFI/PPP Projects) Loans Fund Principal	£000 35,083 13,050 - - (6) (5,779) - - (2,834)	£000 168,357 22,795 56 - (225) (10,096) (722) (6,724) (5,099)	£000 203,440 35,845 56 - (231) (15,875) (722) (6,724) (7,933)
Opening Capital Financing Requirement as at 31 March 2021 Capital investment Property, Plant and Equipment Intangible Assets Revenue Expenditure Funded from Capital under Statute Sources of finance Capital Reserve Capital Reserve Capital receipts Government grants and other contributions Sums set aside from revenue Direct revenue contributions Finance lease Principal Repayments (including PFI/PPP Projects) Loans Fund Principal Closing Capital Financing Requirement as at 31 March 2022	£000 35,083 13,050 - - (6) (5,779) - -	£000 168,357 22,795 56 - (225) (10,096) (722) (6,724)	£000 203,440 35,845 56 - (231) (15,875) (722) (6,724)
Opening Capital Financing Requirement as at 31 March 2021 Capital investment Property, Plant and Equipment Intangible Assets Revenue Expenditure Funded from Capital under Statute Sources of finance Capital Reserve Capital Reserve Capital receipts Government grants and other contributions Sums set aside from revenue Direct revenue contributions Finance lease Principal Repayments (including PFI/PPP Projects) Loans Fund Principal Closing Capital Financing Requirement as at 31 March 2022 Explanation of Movements in Year Increase in underlying need to borrow	£000 35,083 13,050 - - (6) (5,779) - - (2,834)	£000 168,357 22,795 56 - (225) (10,096) (722) (6,724) (5,099)	£000 203,440 35,845 56 - (231) (15,875) (722) (6,724) (7,933)
Opening Capital Financing Requirement as at 31 March 2021 Capital investment Property, Plant and Equipment Intangible Assets Revenue Expenditure Funded from Capital under Statute Sources of finance Capital Reserve Capital Reserve Capital receipts Government grants and other contributions Sums set aside from revenue Direct revenue contributions Finance lease Principal Repayments (including PFI/PPP Projects) Loans Fund Principal Closing Capital Financing Requirement as at 31 March 2022 Explanation of Movements in Year	£000 35,083 13,050 - - (6) (5,779) - - (2,834) 39,514	£000 168,357 22,795 56 - (225) (10,096) (722) (6,724) (5,099) 168,342	£000 203,440 35,845 56 - (231) (15,875) (722) (6,724) (7,933) 207,856



34. LEASES

COUNCIL AS A LESSEE

Operating Leases

The Council has operating leases within land, property, vehicles and equipment, incorporating a mix of lease lives.

The future minimum lease payments due under non-cancellable leases in future years are:

	31 March 2023 £000	31 March 2022 £000
Not later than one year	383	382
Later than one year and not later than five years	790	1,007
Later than five years	1,419	1,517
	2,592	2,906

The expenditure charged to the HSCP, Business Operations & Partnerships and Environmental lines in the Comprehensive Income and Expenditure Statement during the year in relation to these leases was:

	31 March 2023 £000	31 March 2022 £000
Minimum Lease payments	378	394
Contingent Rents	-	-
	378	394

COUNCIL AS A LESSOR

Operating Leases

The Council leases out land and property under operating leases for the following purposes:

- for the provision of community services
- for economic development purposes to provide suitable affordable accommodation for local businesses

The future minimum lease payments receivable under non-cancellable operating leases in the aggregate and for each of the following periods:-



	31 March 2023	31 March 2022
	£000	£000
Not later than one year	1,097	272
Later than one year and not later than five years	2,100	342
Later than five years	12,900	15,355
	16,097	15,969

The minimum lease payments receivable do not include rents that are contingent on events taking place after the lease was entered into, such as adjustments following rent reviews. In 2022/23 there were no contingent rents received by the Council (2021/22 no contingent rents were received by the Council).

35. PRIVATE FINANCE INITIATIVES AND SIMILAR CONTRACTS

(I) Schools PFI Contract

The Council signed a contract on 20 April 2000 with East Ren Schools Services Ltd to procure the provision of services for the Council under the government's Private Finance Initiative.

The services are the provision of a new Mearns Primary School and an extension to St Ninian's High School. The contract is for a period of 25 years commencing August 2001 and the assets will revert to the Council at the end of the contract period. These assets are recognised on the Council's Balance Sheet. Movements in their value over the year are detailed in the analysis of the movement on the Property, Plant & Equipment Balance in Note 15.

Movement in Value of Assets	£000
Valuation at 1 April 2022 (RESTATED)	31,294
Additions/Revaluations	4,005
Depreciation in Year	(818)
NET BOOK VALUE AT 31 MARCH 2023	34,481

The annual Unitary Charge is a fixed sum of $\pounds 2.17m$. This is offset by a Direct Support Payment from the Scottish Government of $\pounds 1.25m$ leaving a net cost to the Council of $\pounds 0.92m$.

The total value of payments over the remainder of the contract before inflation will be \pounds 7.36m and the total value of income from the Scottish Government will be \pounds 4.17m resulting in a net outstanding undischarged obligation before inflation of \pounds 3.19m.

The Gross Unitary Charge is subject to inflation increases less than Retail Price Index but the gearing effect of the Scottish Government contribution carrying no increases results in the net burden increasing by more than the Retail Price Index.

East Renfrewshire Council Notes to the Accounts (cont'd)

			•		
	Liability	Contingent Rent	Interest	Service Charges	Total
	£000	£000	£000	£000	£000
Within 1 year	964	760	298	2,116	4,138
Within 2 to 5 years	2,499	2,478	294	4,945	10,216
Within 6 to 10 years	-	-	-	-	
ESTIMATED TOTAL	3,463	3,238	592	7,061	14,354

Estimated Cash Value of Payments Due to be Made

(II) Roads PFI Contract

The Council finalised a PFI agreement in conjunction with South Lanarkshire Council and the Scottish Executive to construct the Glasgow Southern Orbital Road and the M77 extension. Some 26.67% of the asset relates to East Renfrewshire Council.

The contract was signed on 30 April 2003 with Connect to construct and thereafter maintain the new roads for a period of 30 years commencing April 2005. At the end of the contract period the roads will revert to the respective authorities. These assets are recognised on the Council's Balance Sheet. Movements in their value over the year are detailed in the analysis of the movement on the Property, Plant & Equipment balance in Note 15.

Movement in Value of ERC Assets	£000
Valuation at 1 April 2022 Additions/Revaluations	27,264 (3,057)
Depreciation in Year	(842)

NET BOOK VALUE AT 31 MARCH 2023	23,365

Payment for the project is made through an Annual Unitary Charge which is made up of a Fixed Availability Element and an Expected Usage Element geared to forecast traffic flow.

Direct support payments from the Scottish Government result in an annual net cost to the Council of £100,000.

The outstanding undischarged net obligation is currently £1.21m.

Estimated Cash Value of Payments Due to be Made

	Liability £000	Contingent Rent £000	Interest £000	Service Charges £000	Total £000
Within 1 year	1,138	1,302	1,102	1,298	4,840
Within 2 to 5 years	4,894	6,274	3,735	6,241	21,144
Within 6 to 10 years	9,204	8,503	2,741	5,772	26,220
Within 11 to 15 years	4,277	4,179	312	3,505	12,273
ESTIMATED TOTAL	19,513	20,258	7,890	16,816	64,477

(III) Schools PPP Project

East Renfrewshire Council

On 10 December 2004 the Council signed a further schools PPP contract for the provision of a new Williamwood High School, a new Primary School/Community Inclusive Education Campus for Carlibar and extensions to Mearns Castle High School and Woodfarm High School. The extensions were handed over to the Council in December 2005 and the new schools were handed over on target in July 2006.

The contract for services at the new schools is for 25 years commencing in July 2006. Services at the extensions commenced in December 2005 but will have the same end date as for the new schools. At the end of the contract period the assets will revert to the Council. These assets are recognised on the Council's Balance Sheet. Movements in their value over the year are detailed in the analysis of the movement on the Property, Plant & Equipment balance in Note 15.

Movement in Value of Assets	£000
Valuation at 1 April 2022 (RESTATED)	84,910
Additions/Revaluations	11,567
Depreciation in Year	(2,224)
NET BOOK VALUE AT 31 MARCH 2023	94,253

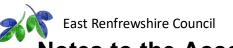
The Annual Unitary Charge is a fixed sum of £6.86m and this is offset by a Direct Support Payment from the Scottish Government of £3.95m leaving a net cost to the Council of $\pounds 2.91m$.

The total value of payments over the remainder of the contract before inflation will be \pounds 56.60m and the total value of income from the Scottish Government will be \pounds 27.61m leaving a net outstanding undischarged obligation of \pounds 28.99m.

The Gross Unitary Charge is subject to inflation increases less than the Retail Price Index but the gearing effect of the Scottish Government contribution carrying no increases results in the net burden increasing by more than the Retail Price Index.

	Liability	Contingent Rent	Interest	Service Charges	Total
	£000	£000	£000	£000	£000
Within 1 year	2,593	2,282	2,085	3,569	10,529
Within 2 to 5 years	11,486	10,072	6,370	16,343	44,271
Within 6 to 10 years	14,777	10,266	2,257	11,466	38,766
Within 11 to 15 years	-	-	-	-	-
ESTIMATED TOTAL	28,856	22,620	10,712	31,378	93,566

Estimated Cash Value of Payments Due to be Made



(IV) Barrhead High School - Scotland's Schools for the Future NPD Project

On 21 March 2016 the Council signed a contract for the construction and maintenance of a replacement Barrhead High School to be delivered under the Scotland's Schools for the Future programme non-profit distributing (NPD) model. The new facility was handed over to the Council in August 2017.

The contract is for 25 years from August 2017 and the asset will revert to the Council at the end of the contract period. Movements in the value over the year are detailed in the analysis of the movement on the Property, Plant & Equipment balance in Note 15.

Movement in Value of Assets	£000
Valuation at 1 April 2022 (RESTATED) Additions/Revaluations Depreciation in Year	35,443 5,093 (914)
NET BOOK VALUE AT 31 MARCH 2023	39,622

The capital element of the Annual Service Payment will be fully covered by Scottish Government Revenue Funding Support payments.

The Annual Service Payment is a fixed sum of $\pounds 2.105m$ and this is offset by Direct Support Payment from the Scottish Government of $\pounds 1.832m$ leaving a net cost to the Council of $\pounds 0.273m$.

The total value of payments over the remainder of the contract before inflation will be $\pounds40.737$ m and the total value of income from the Scottish Government will be $\pounds36.000$ m leaving a net outstanding undischarged obligation of $\pounds4.737$ m

The Annual Service Payment is subject to inflation increases less than the Retail Price index but the Scottish Government contribution is fixed and will not increase over the lifetime of the project. This will result in an increasing net annual burden for the Council.

	Liability £000	Contingent Rent £000	Interest £000	Service Charges £000	Total £000
Within 1 year	586	55	1,251	411	2,303
Within 2 to 5 years	2,337	98	4,628	2,310	9,373
Within 6 to 10 years	3,731	72	4,810	3,490	12,103
Within 11 to 15 years	5,478	318	3,329	3,462	12,587
Within 16 to 20 years	6,866	720	1,154	2,663	11,403
ESTIMATED TOTAL	18,998	1,263	15,172	12,336	47,769

(V) Clyde Valley Waste Recycling Plant

In January 2020 the Council entered into a 25 year contract for waste recycling which utilises residual waste to obtain thermal gain. North Lanarkshire is the lead authority, with an additional four councils taking part in the project through an Inter Authority Agreement.

Fast Renfrewshire Council Notes to the Accounts (cont'd)

The estimated useful life of the asset is 25 years and the member authorities do not have any rights to use the facility beyond this point, should the asset life be extended.

Movements in the value over the year are detailed in the analysis of the movement on the Property, Plant & Equipment balance in Note 15.

Movement in Value of Assets	£000
Valuation at 1 April 2022 Additions/Revaluations Depreciation in Year	2,702 3 (117)
NET BOOK VALUE AT 31 MARCH 2023	2,588

The Council makes an agreed payment each year which is increased by inflation and can be reduced if the provider fails to meet availability and performance standards in any year but which is otherwise fixed. Payments remaining to be made under the contracts as at 31 March 2023 including an adjustment for inflation and excluding any estimation of availability and performance deductions are as follows:

Estimated Cash Value of Payments Due to be Made

	Liability £000	Contingent Rent £000	Interest £000	Service Charge £000	Total £000
	~~~~				
Within 1 year	86	28	152	2,125	2,391
Within 2 to 5 years	351	137	562	9,074	10,124
Within 6 to 10 years	333	123	581	13,007	14,044
Within 11 to 15 years	643	358	479	14,347	15,827
Within 16 to 20 years	882	499	263	16,265	17,909
Within 20 to 25 years	376	228	30	5,872	6,506
ESTIMATED TOTAL	2,671	1,373	2,067	60,690	66,801

The estimated cash values of payments due to be made are based on inflation indices ranging from 2%-5%. These rates were the base rates at the beginning of the contract and are applied to the guaranteed minimum tonnage via the ongoing inflationary factor. Future payments could be impacted by actual tonnage and actual rates of inflation.

### 36. IMPAIRMENT LOSSES

#### Impairment of Assets

Impairment losses/(reversals) of £0.645m were charged to the Comprehensive Income and Expenditure Statement. The breakdown between class of asset is as follows:-

	Losses	Reversal of Previous Losses	Net Loss/(Reversal)
Property, Plant & Equipment and Assets	£000	£000	£000
Held for Sale	2,495	(1,850)	645



#### 37. **TERMINATION BENEFITS**

The Council terminated the contracts of a number of employees in 2022/23 incurring liabilities of £0.458m (£0.075m in 2021/22). This was in respect of 12 officers (3 officers in 2021/22) from across the Council. The Remuneration Report at page 47 provides further details on exit packages.

#### 38. PENSION SCHEMES ACCOUNTED FOR AS DEFINED CONTRIBUTION SCHEMES

East Renfrewshire Council participates in the Scottish Teachers' Superannuation Scheme. The scheme is an unfunded statutory public service pension scheme with benefits underwritten by the UK Government. The scheme is financed by payments from employers and from those current employees who are members of the scheme and paying contributions at progressively higher marginal rates based on pensionable pay, as specified in the regulations. The rate of employer contributions is set with reference to a funding valuation undertaken by the scheme actuary. The last four-yearly valuation was undertaken as at 31 March 2016. This valuation informed an increase in the employer contribution rate from 17.2% to 23.0% of pensionable pay from September 2019 and an anticipated yield of 9.4% employees' contributions. The unfunded liability payable by the Council for this scheme is included in the total unfunded liability disclosed on the Balance Sheet.

The Council has no liability for other employers' obligations to the multi-employer scheme.

As the scheme is unfunded there can be no deficit or surplus to distribute on the wind-up of the scheme or withdrawal from the scheme.

The scheme is an unfunded multi-employer defined benefit scheme. However, it is accepted that the scheme can be treated for accounting purposes as a defined contribution scheme in circumstances where the Council is unable to identify its share of the underlying assets and liabilities of the scheme.

The employer contribution rate for the period 1 April 2022 is 23.0% of pensionable pay. The employee rate applied is variable and is anticipated to provide a yield of 9.4% of pensionable pay. In addition £0.34m was paid (2021/22 £0.39m) in respect of added years.

While a valuation was carried out as at 31 March 2016, it is not possible to say what deficit or surplus may affect future contributions. Work on the valuation was suspended by the UK Government pending the decision from the Court of Appeal (McCloud (Judiciary scheme)/ Sargeant (Firefighters' Scheme) cases) that held that the transitional protections provided as part of the 2015 reforms were unlawfully discriminating on the grounds of age. Following consultation and an announcement in February 2021 on proposals to remedy the discrimination, the UK Government confirmed that the cost control element of the 2016 valuations could be completed. The UK Government has also asked the Government Actuary to review whether, and to what extent, the cost control mechanism is meeting its original objectives. The 2020 actuarial valuations will take the report's findings into account. The interim report is complete (restricted) and is currently being finalised with a consultation. Alongside these announcements, the UK Government confirmed that current employer contribution rates would stay in force until 1 April 2024.

The total contribution paid into the Teachers' Pension Scheme during the year ending 31 March 2022, by East Renfrewshire Council was £13.743m, equating to approximately 2.06% of the total contributions made to the scheme and the amount paid during the year ending 31 March 2023 was £14.118m.



### **39.** DEFINED BENEFIT PENSION SCHEMES

### Participation in Pension Schemes

The post-employment scheme for employees other than teachers is the Local Government Pension Scheme (LGPS), and is administered in the West of Scotland by Glasgow City Council in respect of all local authorities and admitted bodies in the former Strathclyde Area. This is a multi-employer scheme in which it is possible for an employer to identify its share of the assets and liabilities on a consistent and reasonable basis. Employer's liabilities can be evaluated directly by the Actuary at any time on membership data. Individual employer assets have been apportioned to each employer since 2002. Prior to that date, each employer was considered to have the same funding as the whole Fund.

### Benefits

- From 1 April 2015 the pension salary will be calculated on a career average salary and the accrued rate will be based on 1/49th of this calculation and years of pensionable service.
- For the period 1 April 2009 to 31 March 2015 the LGPS was a defined benefit final salary scheme and the pension's accrual rate guarantees a pension based on 1/60th of final pensionable salary and years of pensionable service. (Prior to 2009, the accrual rate guaranteed a pension based on 1/80th and a lump sum based on 3/80th of final pensionable salary and years of pensionable service).
- There is no automatic entitlement to a lump sum. Members may opt to give up (commute) pension for a lump sum up to the limit set by the Finance Act 2004. Pensions are increased annually in line with changes to the Pensions (Increases) Act 1971 and Section 59 of the Social Security Pensions Act 1975.

#### Governance

- The Strathclyde Pension Fund is operated under the regulatory framework for the LGPS in Scotland and the governance of the scheme is the responsibility of the Strathclyde Pension Fund Committee. This committee is comprised solely of elected members of Glasgow City Council. Employing authorities (including East Renfrewshire Council) are represented at the Strathclyde Pension Fund Representative Forum.
- Policy is determined in accordance with the Local Government Pension Scheme (Scotland) Regulations. Management of the Fund's investments is carried out by the Fund's Investment Advisory Panel which selects and appoints a number of external investment managers/partners and monitors their investment performance.
- Under the Regulations, employers fall into three categories, scheme employers (also known as schedule bodies) such as East Renfrewshire Council, community admission bodies and transferee admission bodies. Admission agreements are generally assumed to be openended. However, either party can voluntarily terminate the admission agreement by giving an appropriate period of notice to the other party. Any deficit arising from the cessation valuation will usually be levied on the departing admission body as a capital payment.

### **Discretionary Post-retirement Benefits**

Discretionary post-retirement benefits on early retirement are an unfunded defined benefit arrangement, under which liabilities are recognised when awards are made. There are no pension plan assets built up to meet these pension liabilities.

Fast Renfrewshire Council
Notes to the Accounts (cont'd)

### **Transactions Relating to Post-Employment Benefits**

We recognise the cost of retirement benefits in the reported cost of services when they are earned by employees, rather than when the benefits are eventually paid as pensions. However, the charge we are required to make against council tax is based on the cash payable in the year, so the real cost of post-employment/retirement benefits is reversed out of the General Fund via the Movement in Reserves Statement. The following transactions have been made in the Comprehensive Income and Expenditure Statement and the General Fund Balance via the Movement in Reserves Statement and the General Fund Balance via the Movement in Reserves Statement and the General Fund Balance via the Movement in Reserves Statement during the year:

	Fension	Scheine
Included in net cost of services within Comprehensive Income and Expenditure Statement	2022/23 £000	2021/22 £000
<ul> <li>Current service cost</li> <li>Past service costs (including curtailments)</li> <li>Effect of settlement</li> </ul>	34,979 73 -	34,827 6 -
<ul> <li>Contributions in respect of unfunded benefits</li> </ul>	(1,244)	(1,246)
<ul><li>Included within Financing and Investment Income and Expenditure</li><li>Net interest cost</li></ul>	1,615	2,593
Total of LGPS Post-Employment Benefits Charged to the Surplus or Deficit on the Provision of Services Included within Other Comprehensive Income and Expenditure	35,423	36,180
Expected return on scheme assets	29,399	(36,208)
<ul> <li>Actuarial (gains) and losses on changes in demographic assumptions</li> <li>Actuarial (gains) and losses arising on changes in financial assumptions</li> <li>Other</li> </ul>	(5,419) (130,096) 36,244	(4,547) (52,729) 1,307
	(34,449)	(55,997)
Movement in Reserves Statement		
<ul> <li>Actual amount charged against the General Fund Balance for pensions in the year: employers' contributions payable to scheme</li> <li>Lease Total Past Employment Banefit charged to the Surplus or Definition</li> </ul>	14,731	13,089
<ul> <li>Less: Total Post Employment Benefit charged to the Surplus or Deficit on Provision of Services</li> </ul>	(35,423)	(36,180)
<ul> <li>Reversal of net charges made to the Surplus or Deficit for the Provision of Services for post-employment benefits in accordance with the Code</li> </ul>	(20,692)	(23,091)

### Pensions assets and liabilities required in the Balance Sheet

The amount included in the Balance Sheet arising from the Council's obligation in respect of its defined benefit plans is per the table below. The net asset arising from the Council's involvement in the defined benefit scheme totals  $\pounds 160.463m$  at 31 March 2023. However, this has been limited to  $\pounds 16.221m$  in line with the accounting requirements of IFRIC 14 to limit the recognition of a pension asset to the extent to which the Council can recover the benefits through either refunds or reduced contributions. As the Council is not able to withdraw from the scheme or recover funds directly, the asset is therefore limited to the forecast reductions in contributions as compared to the forecast future service costs. This has limited the recognition of the pension asset to  $\pounds 16.221m$ .

Separately the Council has continued to recognise the unfunded element of its pension liabilities as there are no scheme assets to cover the future costs of these liabilities as they are due going forward.

Local Government Pension Scheme

Notes to the Accounts (cont'd)

East Renfrewshire Council

Local Government Pension Scheme

	2022/23 £000	2021/22 £000
Present value of the defined benefit obligation	(501,544)	(715,695)
Present value of the unfunded liability accounted for separately	(17,398)	(21,421)
Fair value of plan assets	679,405	686,759
Net (liability)/ asset arising from defined benefit obligation	160,463	(50,357)

### Reconciliation of the Movements in the Fair Value of Scheme Assets.

### Local Government Pension Scheme

Funded liabilities:

(34, 979)

(20, 204)

(4, 640)

Opening fair value of scheme assets	2022/23 £000 686,759	2021/22 £000 635,679
Effect of Settlement Interest income Remeasurement gain/(loss)	18,589	12,735
<ul> <li>The return on plan assets, excluding the amount included in the net interest expenses</li> </ul>	(29,399)	36,208
<ul> <li>Other</li> <li>The effect of changes in foreign exchange rates</li> </ul>	-	-
Contributions from employer	14,731	13,089
Contributions from employees into the scheme	4,640	4,122
Benefits paid	(15,915)	(15,074)
Closing fair value of scheme assets	679,405	686,759

# Reconciliation of Present Value of the Scheme Liabilities (including the unfunded element outlined above)

ve) Local Government Pension Scheme 2022/23 2021/22 £000 £000 (737,116) (755,122) - -

Current service cost

Effect of Settlement

Opening balance at 1 April

Interest cost

Contributions from scheme participants

Remeasurement gains and (losses)

• Actuarial gains and (losses) on changes in demographic 5,419 4,547 assumptions

(34, 827)

(15, 328)

(4, 122)



Closing balance at 31 March	(518,942)	(737,116)
Benefits paid	17,159	16,320
Past service cost	(73)	(6)
<ul><li>assumptions</li><li>Other</li></ul>	(36,244)	(1,307)
Actuarial gains and (losses) arising on changes in financial	291,736	52,729

Local Government Pension Scheme assets comprised:

		31-Mar-2	3			31-Mar-2	2	
Asset Category	Quoted Prices in Active Markets	Prices not quoted in Active Markets	Total		Quoted Prices in Active Markets	Prices not quoted in Active Markets	Total	
	£000	£000	£000	%	£000	£000	£000	%
Equity Securities:								
Consumer	30,395	84	30,479	4	32,142	30	32,172	5
Manufacturing	36,907	977	37,884	6	30,158	104	30,262	4
Energy and Utilities	3,401	-	3,401	1	7,093	54	7,147	1
Financial Institutions	14,413	51	14,464	2	18,847	66	18,913	3
Health and Care	24,127	40	24,167	4	22,877	72	22,949	3
Information Technology	23,429	66	23,495	3	39,878	-	39,878	6
Other	-	-	-	-	-	-	-	-
Debt Securities								
Corporate Bonds (investment grade)	-	-	-	-	-	-	-	-
Corporate Bonds (non-investment grade)	-	-	-	-	-	-	-	-
UK Government	-	-	-	_	-	-	-	_
Other								
Private Equity:-	l	l						
All	-	166,990	166,990	25	-	134,442	134,442	20
Real Estate:442	1	,	,					
UK Property	-	56,017	56,017	8	-	57,917	57,917	8
Overseas Property	-	/ -	-	-	-	-		-
Investment funds and uni	t trusts:							
Equities	2,927	222,223	225,150	33	3,810	250,487	254,297	37
Bonds	-	78,353	78,353	11	-	69,362	69,362	10
Hedge Funds	-	-	-	-	-	-	-	-
Commodities	-	265	265	-	-	236	236	-
Infrastructure	-	4,363	4,363	1	-	603	603	-
Other	-	1,508	1,508	-	-	1,106	1,106	-
Derivative:								
Inflation	-	-	-	-	-	-	-	-
Interest rate	-	-	-	-	-	-	-	-
Foreign exchange	-	(1)	(1)	-	-	-	-	-
Other	-	-	-	-	-	-	-	-
Cash and cash equivalents								
All	9,397	3,474	12,871	2	17,243	232	17,475	3
Totals	144,996	534,410	679,406	100	172,048	514,711	686,759	100

139

### Basis for Estimating Assets and Liabilities

Liabilities have been assessed on an actuarial basis using the projected unit credit method, an estimate of the pensions that will be payable in future years dependent on assumptions about mortality rates, salary levels, etc. Both the Local Government Pension Scheme and Discretionary Benefits liabilities have been assessed by Hymans Robertson an independent firm of actuaries, estimates for the Strathclyde Pension Fund being based on the latest full valuation of the scheme as at 31 March 2020.

The principal assumptions used by the actuary have been:-

	Local Government Pension Scheme 2022/23 2021/22	
Investment returns	(1.6%)	7.7%
Mortality assumptions:		
Longevity at 65 for current pensioners:		
Men	19.3 years	19.6 years
Women	22.2 years	22.4 years
Longevity at 65 for future pensioners:		
Men	20.5 years	21.0 years
Women	24.2 years	24.5 years
Rate of increase in salaries	3.65%	3.90%
Rate of increase in pensions	2.95%	3.20%
Rate for discounting scheme liabilities	4.75%	2.70%

The estimation of the defined benefit obligations is sensitive to the actuarial assumptions set out in the table above. The sensitivity analysis below has been determined based on reasonably possible changes of the assumptions occurring at the end of the reporting period and assumes for each change that the assumption analysed changes while all the other assumptions remain constant. The assumptions in longevity, for example, assume that life expectancy increases or decreases for men and women. In practice, this is unlikely to occur, and changes in some of the assumptions may be interrelated. The estimations in the sensitivity analysis have followed the accounting policies for the scheme, i.e. on an actuarial basis using the projected unit credit method. The methods and types of assumptions used in preparing the sensitivity analysis below did not change from those used in the previous period.

Change in assumptions at 31 March 2023:	Approximate % increase to Employer Liability	Approximate monetary amount £000
0.1% decrease in Real Discount Rate	2%	9,626
0.1% increase in the Salary Increase Rate	-	1,153
0.1% increase in the Pension Increase Rate	2%	8,610

### Asset and Liability Matching (ALM) Strategy

The main fund (Fund 1) of Strathclyde Pension Fund does not have an asset and liability matching strategy (ALM) as this is used mainly by mature funds. The Fund does match, to the extent possible, the types of assets invested to the liabilities in the defined benefit obligation. As is required by the pensions and investment regulations, the suitability of various types of investment has been considered, as has the need to diversify investments to reduce the risk of being invested into too narrow a range. The Fund invests in equities, bonds, properties and in cash.

### Impact on the Council's Cash Flow

East Renfrewshire Council

The objectives of the Fund are to keep employers' contributions at as constant a rate as possible. The Fund has agreed a strategy to achieve a funding rate of 100% in the longer term. The Scheme is a multi-employer defined benefit plan and employers' contributions have been determined so that employee and employer rates are standard across all participating Local Authorities. Employer's contributions have been set at 19.3% for the next three years following completion of the triennial valuation as at 31 March 2020.

The Fund takes account of national changes to the Local Government Pension Scheme in Scotland such as the move from 1 April 2015 to a new career average revalued earning scheme (CARE) for future accruals.

The total contribution expected to be made by Council to Strathclyde Pension Fund in the year to 31 March 2024 is £14.708 million.

The weighted average duration of the defined benefit obligation for scheme members is 19.0 years (19.0 years 2021/22).

### 40. <u>CONTINGENT LIABILITIES</u>

There are contingent liabilities arising from insurance claims and a small number of legal cases currently in dispute. Also holiday pay issues are currently subject to Employment Law litigation on a national level and will not be resolved for a number of months. No liability has currently been accepted and no liability may arise. In addition, the potential impact of the pension rights awarded in cases with same-sex married couples and civil partnerships, known as the Goodwin case, has been identified. The Pension Fund Actuary estimates the impact is between 0.1% and 0.2% of total liability for each admitted body. These potential costs have not been included in these accounts. Further contingent liabilities exist in relation to the Council's share of any potential future claims against the former Strathclyde Regional Council and any shortfall in Government Funding to cover the additional pressures faced by the Council in connection to Covid-19.

In terms of East Renfrewshire Culture and Leisure Trust's admission to the Strathclyde Pension Scheme, the Council has guaranteed to accept liability for any unfunded pension costs should they cease to exist, withdraw from the scheme or become unable to meet any unfunded liability. In addition, funding will be provided to the Trust should their trading activities need support beyond the agreed management fee. The Council has not quantified the possible liability.

### 41. <u>CONTINGENT ASSET</u>

The Council in conjunction with KPMG, is seeking to recover historic Output VAT paid to HMRC for Leisure Services. Following litigation, which the Councils claims have stood behind, HMRC have updated their <u>guidance https://www.gov.uk/government/publications/revenue-and-customs-brief-3-2023-changes-to-vat-treatment-of-local-authority-leisure-services/changes-to-vat-treatment-of-local-authority-leisure-services/changes-to-vat-treatment-of-local-authority-leisure to treat Leisure Services as a Non-business activity. HMRC are currently assessing the Councils outstanding claims.</u>

### 42. NATURE AND EXTENT OF RISKS ARISING FROM FINANCIAL INSTRUMENTS

The Council's activities expose it to a variety of financial risks:

• credit risk - the possibility that other parties might fail to pay amounts due to the Council



- liquidity risk the possibility that the Council might not have funds available to meet its commitments to make payments
- market risk the possibility that financial loss might arise for the Council as a result of changes in such measures as interest rates and stock market movements.

### **Overall Procedures for Managing Risk**

The Council's overall risk management procedures focus on the unpredictability of financial markets, and are structured to implement suitable controls to minimise these risks. The procedures for risk management are set out through a legal framework in the Local Government (Scotland) Act 2003 and associated regulations. These require the Council to comply with the CIPFA Prudential Code, the CIPFA Code of Practice on Treasury Management in the Public Services and Investment Regulations issued through the Act. Overall, these procedures require the Council to manage risk in the following ways:

- by formally adopting the requirements of the CIPFA Treasury Management Code of Practice;
- by the adoption of a Treasury Policy Statement and treasury management clauses within its Financial Regulations/Standing Orders/Scheme of Delegation;
- by approving annually in advance prudential and treasury indicators for the following three years limiting:
  - o the Council's overall borrowing;
  - o its maximum and minimum exposures to fixed and variable rates;
  - $\circ$  its maximum and minimum exposures to the maturity structure of its debt;
  - o its maximum annual exposures to investments maturing beyond a year.
- by approving an investment strategy for the forthcoming year setting out its criteria for both investing and selecting investment counterparties in compliance with the Government Regulations.

These are required to be reported and approved at or before the Council's annual Council Tax setting budget. These items are reported with the annual treasury management strategy which outlines the detailed approach to managing risk in relation to the Council's financial instrument exposure. Actual performance is also reported after each year, as is a mid-year update.

The annual treasury management strategy for 2022/23 including the prudential indicators was approved by Council on 3 March 2022 and is available on the Council website. The key issues within the strategy were:

- The Authorised Limit for 2022/23 was set at £318.229m This is the maximum limit of external borrowings or other long term liabilities.
- The Operational Boundary was expected to be £286.988m. This is the expected level of debt and other long term liabilities during the year.
- The maximum amounts of fixed and variable interest rate exposure were set at 100% and 30% based on the Council's net debt.
- The maximum and minimum exposures to the maturity structure of debt are shown below.

These policies are implemented by a central treasury team. The Council maintains written principles for overall risk management, as well as written policies (Treasury Management Practices - TMPs) covering specific areas, such as interest rate risk, credit risk, and the investment of surplus cash. These TMPs are a requirement of the Code of Practice and are reviewed regularly.

Notes to the Accounts (cont'd)

### **Credit Risk**

East Renfrewshire Council

Credit risk arises from the deposits with banks and financial institutions.

This risk is minimised through the annual Treasury Management Strategy, which requires that deposits are not made with financial institutions unless they meet identified minimum credit criteria, in accordance with Fitch, Moody's and Standard and Poors Credit Ratings Services. The Annual Treasury Management Strategy also imposes a maximum sum to be invested and the time limits in respect of each financial institution.

The credit criteria in respect of financial assets held by the Council are detailed below:

The Council uses the creditworthiness service provided by Link Asset Services. This service uses a sophisticated modelling approach with credit ratings from all three rating agencies – Fitch, Moody's and Standard and Poor's, forming the core element. However, it does not rely solely on the current credit ratings of counterparties but also uses the following as overlays:

- Credit watches and credit outlooks from credit rating agencies
- CDS spreads to give early warning of likely changes in credit ratings
- Credit ratings, as follows:-

Financial Asset Category	Criteria		
		<u>Fitch</u>	<u>Moody's</u>
Deposits with Bank and Money Market Funds	Short Term: Long Term:	F1 A-	P-1 / P-2 A3

The Council's <u>Capital Investment Strategy for 2022/23</u> was approved by Council on 3 March 2022 <u>https://www.eastrenfrewshire.gov.uk/media/7406/Council-Item-12-03-March-2022/pdf/Council Item 12 - 03 March 2022.pdf?m=637813801444530000</u>

The Council's maximum exposure to credit risk in relation to its investments in banks, £12.5m, cannot be assessed generally as the risk of any institution failing to make interest payments or repay the principal sum will be specific to each individual institution. Recent experience has shown that it is rare for such entities to be unable to meet their commitments. A risk of irrecoverability applies to all of the Council's deposits, but there was no evidence at the 31 March 2023 that this was likely to crystallise.

### Amounts Arising from Expected Credit Losses

At the end of the financial year expected credit losses were calculated on all amortised assets, on a 12 month basis, with the exception of investments in central government and other local authorities. This amount totalled £798 (2021/22 £3,023) during the year, the Council did not write off any financial assets.

# Fast Renfrewshire Council Notes to the Accounts (cont'd)

### Credit Risk Exposure

The Council has the following exposure to risk at 31 March 2023.

£000s	Credit Risk rating	Gross Carrying	Exposure to Credit
20003	orean hisk rating	Amount	Risk
		,	
		(£)	(£)
12-month expected	AAA	20,290,000	-
credit losses	AA-	28,000,000	-
	A+	10,000,000	656
	А	10,000,000	142
Simplified approach	Less than 3 months	379,000	-
(trade receivables	and past due date		
excluding statutory	Three to five months	244,000	-
debtors - Council Tax	Six months to one	499,000	-
and Non-Domestic	year		
Rates)	More than one year	1,290,000	_
,	······································	-,,	

The Council does not generally allow credit for customers, such that as at 31 March 2023  $\pounds$ 2.412m of the  $\pounds$ 3.063m ( $\pounds$ 2.532m of  $\pounds$ 3.646m as at 31 March 2022) sundry income debtor balances are past their due date for payment.

No credit limits were exceeded during the reporting period and the Council does not expect any losses from non-performance by any of its counterparties in relation to deposits.

### Liquidity Risk

The Council manages its liquidity position through the risk management procedures above (the setting and approval of prudential indicators and the approval of the treasury and investment strategy reports), as well as through a comprehensive cash flow management system, as required by the CIPFA Treasury Management Code of Practice. This seeks to ensure that cash is available when needed.

The Council has ready access to borrowings from the money markets to cover any day to day cash flow need, and the PWLB and money markets for access to longer term funds. The Council is also required to provide a balanced budget through the Local Government Finance Act 1992, which ensures sufficient monies are raised to cover annual expenditure. There is therefore no significant risk that it will be unable to raise finance to meet its commitments under financial instruments.

The maturity analysis of financial liabilities is as follows:

	31 March 2023 £000	31 March 2022 £000
Less than one year	377	828
Between one and two years	16	377
Between two and five years	5,033	32
More than five years	122,590	117,606
-	128,016	118,843

All trade and other payables are due to be paid in less than one year.

Market Risk

#### Interest Rate Risk

East Renfrewshire Council

The Council is exposed to risk in terms of its exposure to interest rate movements on its borrowings and investments. Movements in interest rates have a complex impact on the Council. For instance, a rise in interest rates would have the following effects:

- borrowings at variable rates the interest expense charged to the Surplus or Deficit on the Provision of Services will rise
- borrowings at fixed rates the fair value of the borrowing will fall (no impact on revenue balances)
- investments at variable rates the interest income credited to the Surplus or Deficit on the Provision of Services will rise
- investments at fixed rates the fair value of the assets will fall (no impact on revenue balances).

Borrowings are not carried at fair value, on the Balance Sheet, so nominal gains and losses on fixed rate borrowings would not impact on the Surplus or Deficit on the Provision of Services or Other Comprehensive Income and Expenditure. However, changes in interest payable and receivable on variable rate borrowings and investments will be posted to the Surplus or Deficit on the Provision of Services and affect the General Fund Balance.

The Council has a number of strategies for managing interest rate risk. The Annual Treasury Management Strategy draws together Council's prudential and treasury indicators and its expected treasury operations, including an expectation of interest rate movements. From this Strategy a treasury indicator is set which provides maximum limits for fixed and variable interest rate exposure. The treasury team will monitor market and forecast interest rates within the year to adjust exposures appropriately. For instance during periods of falling interest rates, and where economic circumstances make it favourable, fixed rate investments may be taken for longer periods to secure better long term returns, similarly the drawing of longer term fixed rates borrowing would be postponed.

If interest rates had been 1% higher with all other variables held constant, the financial effect would be:

	£000
Increase in interest payable on variable rate borrowings	142
Increase in interest receivable on variable rate investments	-
Increase in government grant receivable for financing costs	(222)
Impact on Surplus or Deficit on the Provision of Services	(80)
Share of overall impact debited to the HRA	(25)
Decrease in fair value of fixed rate investment assets	487
Decrease in fair value of fixed rate borrowings liabilities (no impact on the Surplus or Deficit on the Provision of Services or Other Comprehensive Income and Expenditure)	12,891

The impact of a 1% fall in interest rates would be as above but with the movements being reversed.

#### Price Risk

The Council does not invest in equity shares and consequently is not exposed to losses arising from movement in their price.



#### Foreign Exchange Risk

The Council has no financial assets or liabilities denominated in foreign currencies and thus has no exposure to loss arising from movements in exchange rates.

#### 43. PRIOR YEAR RESTATEMENTS

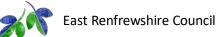
In 2021/22 a number of Property, Plant and Equipment assets were valued at an NBV of £115,790k (other land and buildings) and £101,684k (PPP assets) in note 15 to the financial statements. Following full revaluations of these assets in 2022/23, the Council has determined that a material amount of the revaluation surplus would have been more appropriately recognised at 31 March 2022. The prior year balances for these assets have therefore been restated to reflect corrected values of £138,539k (other land and buildings) and £151,646 (PPP assets) at 31 March 2022, with the resulting prior period revaluation increases being reflected in increases in the Revaluation Reserve, Capital Adjustment Account and the Comprehensive Income & Expenditure Statement

The impact of this adjustment on the 21/22 financial statements is -

	2021/22 Audited Accounts £000	Adjustment £000	2021/22 Restated Accounts £000
Balance Sheet	2000	2000	2000
Property, Plant & Equipment Revaluation Reserve Capital Adjustment Account <b>Comprehensive Income &amp;</b> <b>Expenditure Statement</b>	767,359 (192,429) (367,451)	72,711 (68,912) (3,799)	840,070 (261,341) (371,250)
Education (Gross Expenditure) (Surplus) or deficit on revaluation	172,704	(3,799)	168,905
of Property, Plant and Equipment assets Impairment losses on non-	(29,121)	(70,031)	(99,152)
current assets charged to the Revaluation Reserve	1,513	1,119	2,632

The Movement in Reserves Statement has also been impacted by the above changes resulting in a net increase in the Unusable reserves of £72,711

In 2021/22, the Council utilised the statutory override made available by the Scottish Government in respect of the disclosure requirements for infrastructure assets, as outlined in note 15. In 2022/23, the Council recognised that £23,365k of infrastructure assets were disclosed within the PPP section of the PPE note, and so were disclosed without the adjustments required per the statutory override. In 2022/23 these infrastructure assets, and the prior year equivalents, have been presented within infrastructure assets column with the correct disclosure changes applied.



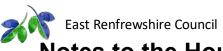
# Housing Revenue Account Income & Expenditure Statement

The Housing Revenue Account's Income and Expenditure Statement shows the economic cost in the year of providing housing services in accordance with generally accepted accounting practices, rather than the amount to be funded from rent and government grants. Authorities charge rents to cover expenditure in accordance with the legislative framework; this may be different from the accounting cost. The increase or decrease in year, on the basis on which rents are raised is shown in the movement on the Housing Revenue Account Statement.

	HRA Notes	2022/23 £000	2021/22 £000
Income			
Dwelling Rents		(12,790)	(12,334)
Non-dwelling Rents		(189)	(212)
Other Income		(1,045)	(869)
Total Income		(14,024)	(13,415)
Expenditure			
Repairs and Maintenance		5,898	5,776
Supervision and Management		4,786	4,589
Depreciation and Impairment on Non-Current Assets		5,258	7,001
Difference between Fair Value and Historical Cost Depreciation		3,219	2,706
Movements in the Impairment of Debtors	4	(68)	(18)
Other expenditure		176	297
Total Expenditure		19,269	20,351
Net Cost of HRA Services as included in the Comprehensive Income and Expenditure Statement		5,245	6,936
HRA Services' Share of Corporate and Democratic Core		38	44
Net Cost for HRA Services		5,283	6,980
HRA share of the operating income and expenditure included in the Comprehensive Income and Expenditure Statement:			
(Gain) or Loss on Sale of HRA Non-Current Assets		66	-
Interest Payable and Similar Charges		1,447	1,364
Interest and Investment Income		(26)	(2)
<ul> <li>Pension Interest Cost and Expected Return on Pension Assets</li> </ul>		79	118
<ul> <li>Rental Income – operating lease over Property, Plant and Equipment</li> </ul>		(201)	(200)
<ul> <li>Capital Grants and Contributions Receivable</li> </ul>		(3,350)	(5,779)
(Surplus) or Deficit for the Year on HRA Services		3,298	2,481

#### Movement on the Housing Revenue Account Statement

	HRA Notes	2022/23 £000	2021/22 £000
(Surplus) or Deficit for the Year on HRA Income and Expenditure Statement		3,298	2,481
Adjustments between Accounting Basis and Funding Basis Under Statute	1	(3,229)	(2,127)
Net (Increase) or Decrease Before Transfers to or from Reserves		69	354
(Increase) or Decrease in Year on the HRA		69	354
Balance on the HRA at the end of the Previous Year		(1,867)	(2,221)
Balance on the HRA at the end of the Current Year		(1,798)	(1,867)



# Notes to the Housing Revenue Account

#### Housing Revenue Account Disclosures

#### 1. Adjustments between Accounting Basis and Funding Basis under Statute

	2022/23 £000	2021/22 £000
Gain or loss on sale of HRA non-current assets	(66)	-
Capital expenditure funded by the HRA	3	-
Transfer (to)/from the Capital Adjustment Account:		
Depreciation	(5,258)	(7,001)
Difference between Fair Value and Historical cost depreciation	(3,219)	(2,706)
Capital Grants and Contributions	3,350	5,779
Repayment of Debt	2,967	2,834
HRA share of contributions to or from the Pensions Reserve	(1,005)	(1,056)
Transfer to/from the Statutory Compensated Absences Account	(1)	23
	(3,229)	(2,127)

#### 2. Housing Stock

Council's housing stock at 31 March 2023 was 3,125 (3,061 at March 2022) in the following categories:

	2022/23 Number	2021/22 Number
1 Apartment	172	172
2 Apartment	968	952
3 Apartment	1,301	1,296
4 Apartment	595	559
5 Apartment	85	78
6 Apartment	4	4
Total	3,125	3,061

#### 3. Rent Arrears

At the year-end rent arrears amounted to £1,485,795 (2021/22: £1,378,533) of which the current rent arrears were £850,284 (2021/22: £906,860) representing 6.0% (2021/22: 6.7%) of gross rent due and former tenant arrears amounted to £635,511 (2021/22: £471,673). In addition, the figure contains £25,085 (2021/22: £58,821) in respect of outstanding Housing Benefit Overpayments.

#### 4. Impairment of Debtors

In the financial year 2022/23, the impairment of debtors for the Housing Revenue Account was decreased by £67,952, resulting in a bad debt provision balance of  $\pounds$ 1,227,875 (2021/22:  $\pounds$ 1,295,827).

#### 5. Void Rents

The loss of rental income recoverable from houses that were not let during the year totalled £219,200 (2021/22: £262,062).

# National Non Domestic Rates Account

National Non Domestic Rates (NNDR) income is collected by Councils on behalf of the Scottish Government. The amount of NNDR income distributed to the Council by the Scottish Government is aligned to the amount collected by the Council. The table below details the actual levels of NNDR collected by East Renfrewshire Council, the agreed Provisional Contribution Amount to the national pool and the Distributable amount due to the Council from the national pool.

The Business Rates Incentivisation Scheme (BRIS) is intended to encourage all local authorities to maximise their existing business rates income and also to encourage new businesses to start up. Each local Council that exceeds its calculated local buoyancy target will be able to retain a 50% share of the additional rates income generated, where it can be demonstrated that there is a corresponding increase in rateable value. In accordance with the guidance, the table below describes this element of Non Domestic Rates increase as "income retained by the Council".

	2022/23 £000	2021/22 £000
Gross rates levied and the contributions in lieu Less:	20,163	20,333
Reliefs and other deductions	(6,079)	(9,807)
Payments of interest	-	-
Write-offs of uncollectable debts and allowance for impairment	(328)	(21)
Net Non-Domestic Rate Income collected	13,756	10,505
Collection adjustment to meet Provisional Contribution Amount	655	(207)
Contribution to Non Domestic Rate pool	14,411	10,298
Distribution from Non Domestic Rate pool	9,574	7,234
Adjustments for years prior to the pool	-	-
Non-Domestic Rate income retained by Council (BRIS)	-	
Income credited to the Comprehensive Income and Expenditure	9,574	7,234

#### Net Rateable Value Calculation

The amount paid for NNDR is determined by the rateable value placed on the property by the Assessor multiplied by the rate per £, which is determined each year by the Scottish Government. The NNDR poundage rate set by the Scottish Government for 2022/23 was £0.498 ( $2021/22 \pm 0.49$ )

	Number	Rateable Value as at 1 April 2022 £
Shops	606	15,154,850
Offices	353	3,569,160
Hotels, Boarding Houses etc.	16	585,000
Industrial and Freight Transport	156	1,428,420
Subject Miscellaneous	433	17,895,539
Subjects Other	253	2,802,220
Total	1,817	41,435,189



Local Councils raise taxes from residents through the Council Tax - which is a property tax linked to property values. Each dwelling in a local council area is placed into one of 8 valuation bands (A to H). The local council determines the annual tax for a band D property and all other properties are charged a proportion of this, with lower valued properties (Bands A to C) paying less, and higher valued property (E to H) paying more. The Council Tax Income Account shows the gross income raised from Council Taxes levied and deductions made under statute. The resultant net income is transferred to the Comprehensive Income and Expenditure Statement.

	2022/23 £000	2021/22 £000
Gross Council Tax levied and contributions in lieu	70,864	67,516
Adjustments for prior years Council Tax Adjusted for:	(129)	(371)
Council Tax Reduction Scheme	(4,199)	(4,063)
<ul> <li>Council Tax Benefits (Net of Government Grants)</li> </ul>	-	-
Other discounts and reductions	(7,232)	(6,747)
<ul> <li>Uncollectable debt and allowance for impairment</li> </ul>	(693)	(1,969)
Net Council Tax Income included in the Comprehensive Income and Expenditure Account (as per Note 14)	58,611	54,366

#### Calculation of the council tax

Dwellings are valued by the Assessor and placed within valuation bands ranging from the lowest "A" to the highest "H". The council tax base is the number of chargeable dwellings across all valuation bands (adjusted for dwellings where discounts apply), after providing for non-payment, expressed as an equivalent number of band D dwellings. The band D council tax charge is calculated using the council tax base, and this in turn fixes the charge for each of the other bands that are based on predetermined proportions relative to the band D charge. The band D charge for 2022/23 was £1,335.11 (2021/22: £1,289.96).

A discount of 25% on the council tax is made where there are fewer than two residents in a property and 50% for properties that are empty for less than 6 months. Discounts of 10% are applied to unoccupied properties. Certain persons are disregarded for Council Tax purposes, including people who are in detention, students and people who are severely mentally impaired. Reductions in council tax payable are also available for people with disabilities.

Charges for water and sewerage services are the responsibility of Scottish Water. East Renfrewshire Council collects total monies and makes a precept payment to Scottish Water on the basis of collection levels based on a pre-determined formula. The figures below exclude the water and sewerage charges.



# <u>Council Tax Income Account (cont'd)</u>

#### Calculation of the Council Tax Base 2022/23*

	No. of Dwellings	No. of Exemptions	Disabled Relief	Discount 10%	Discounts 25%	Discounts 50%	Total Dwellings	Ratio to Band D	Band D Equivalents
BAND A	1,338	(134)	17	(2)	(185)	(11)	1,024	240/360	683
BAND B	5,257	(250)	-	(2)	(638)	(16)	4,351	280/360	3,384
BAND C	4,128	(153)	7	(4)	(450)	(25)	3,503	320/360	3,114
BAND D	6,900	(170)	45	(4)	(669)	(31)	6,071	1	6,071
BAND E	8,548	(124)	(12)	(3)	(582)	(27)	7,800	473/360	10,248
BAND F	6,746	(91)	(10)	(3)	(343)	(23)	6,278	585/360	10,201
BAND G	6,991	(68)	(41)	(3)	(295)	(21)	6,564	705/360	12,854
BAND H	774	(3)	(6)	(1)	(21)	(3)	741	882/360	1,816
								TOTAL	48,371

Provision for non-collection (2%) 967

Council Tax Base 47,404

*Source: Renfrewshire Valuation Joint Board return as at 31 March 2023 (Please note, the sum of the individual items may not equal the totals shown due to rounding)

Dwellings fall within a valuation band between A to H which is determined by the Assessor. The Council Tax charge is calculated using the Council Tax Base i.e. Band D equivalents. This value is then increased or decreased depending on the band. Based on the Council Tax base available to East Renfrewshire Council, the band D charge for 2022/23 was £1,335.11

BAND A	£890.07	BAND E	£1,754.19
BAND B	£1,038.42	BAND F	£2,169.55
BAND C	£1,186.76	BAND G	£2,614.59
BAND D	£1,335.11	BAND H	£3,271.02



The earliest legislation which reflects the existence of the Common Good can be traced back to the Common Good Act 1491. The term common good is used to denote all property of the former Burghs not acquired under statutory powers or held under special trusts and was reserved for purposes which promoted the general good of the inhabitants or dignity of the Burgh. The Council administers these funds but they are not council assets and have not been included in the council's balance sheet. The in-year movement relates to the capital accounting entries and is not based on costs incurred or income received.

#### Movement in Reserves statement for the year ending 31 March 2023

	2022/23 Unusable	2021/22 Unusable
	Reserve £000	Reserve £000
Balance at 1 April	(2,449)	(1,713)
Deficit / (surplus) on the provision of services	578	(707)
Other comprehensive income and expenditure	(212)	(29)
Balance at 31 March	(2,083)	(2,449)

#### Comprehensive Income and Expenditure Statement for the year ending 31 March 2023

	Expenditure £000	2022/23 Income £000	Net £000	Expenditure £000	2021/22 Income £000	Net £000
Net costs of services	578	-	578	(707)	-	(707)
(Surplus) or deficit			578			(707)
(Surplus) / deficit on revaluation of fixed assets			(212)			(29)
Total Comprehensive (Income) and Expenditure			366			(736)
Balance Sheet				2022/2 £000	3 2	2021/22 £000
Property, Plant and Equip	oment			2,083		2,449
Net Assets				2,083		2,449
Unusable Reserve: Revaluation Reserve Capital Adjustment Accou	int			(838 (1,245	,	(695) (1,754)
Net Reserves				(2,083	)	(2,449)



153

# Common Good Fund (cont'd)

#### **PROPERTY, PLANT & EQUIPMENT**

#### **Movement on Balances (Common Good)**

movement on Balances (Common Good)	Land and Buildings 2022/23 £000	Land and Buildings 2021/22 £000
Cost or Valuation at 1 April	2,536	1,833
Additions	319	885
Donations	-	-
Revaluation increases/(decreases) recognised in the Revaluation Reserve	(14)	(50)
Revaluation increases/(decreases) recognised in the Surplus/Deficit on the Provision of Services	(758)	(132)
Derecognition – disposals	-	-
Derecognition – other	-	-
Assets reclassified (to)/from Held for Sale	-	-
Other movements in cost or valuation	-	-
As at 31 March	2,083	2,536
Accumulated Depreciation and Impairment at 1 April	(87)	(120)
Depreciation charge	(168)	(158)
Depreciation written out on disposal	-	-
Depreciation written out on Revaluation Reserve	226	79
Depreciation written out on Surplus/Deficit on the provision of Services	29	112
Derecognition – other (transfers)	-	-
As at 31 March	-	(87)
Net Book Value at 31 March 2023 Net Book Value at 31 March 2022 Net Book Value at 31 March 2021	2,083 2,449	2,449 1,713

# Group Comprehensive Income & Expenditure Statement

This statement shows the accounting cost in the year of providing services in accordance with International Financial Reporting Standards, rather than the amount to be funded from taxation. Councils raise taxation to cover expenditure in accordance with regulations; this may be different from the accounting cost. The taxation position is shown in the Movement in Reserves Statement.

Year	r ended 31 Marc	h 2022		Year ended 31 March 2023		2023
Gross Expenditure £'000 RESTATED	Gross Income £'000	Net Expenditure £'000 RESTATED		Gross Expenditure £'000	Gross Income £'000	Net Expenditure £'000
164,339	(16,501)	147,838	Education	176,632	(18,787)	157,845
151,470	(92,587)	58,883	HSCP – Provision of Services	149,921	(82,011)	67,910
41,098	(11,748)	29,350	Environment	47,775	(11,311)	36,464
21,673	(14,300)	7,373	Business Operations & Partnerships	23,025	(14,299)	8,726
430	(250)	180	Chief Executive's Office	561	(273)	288
5,111	(31)	5,080	Other Expenditure & Income	6,434	(109)	6,325
3,624	(279)	3,345	Support Services – Chief Executive's Office	3,662	(248)	3,414
15,391	(810)	14,581	Support Services – Business Operations & P'ships	13,441	(283)	13,158
2,821	(247)	2,574	Support Services – Environment Share of operating results of subsidiaries:-	2,030	(555)	1,475
10,765	(4,872)	5,893	ERC Leisure Trust	11,686	(4,169)	7,517
(707)	-	(707)	Common Good	578	-	578
10	(9)	1	Trust Funds	9	-	9
416,025	(141,634)	274,391	Net Cost of General Fund Services	435,754	(132,045)	303,709
20,351	(13,415)	6,936	HRA	19,269	(14,024)	5,245
436,376	(155,049)	281,327	Cost of Services	455,023	(146,069)	308,954
		229	Other operating expenditure			(490)
		12,471	Financing and investment income and expenditure			9,561
		(277,410)	Taxation and non-specific grant income			(288,825)
		16,617	(Surplus) / Deficit on Provision of Services			29,200
		(279)	Share of operating results of associates			(6)
		(5,134)	Share of operating results of joint venture			7,353
		11,204	Group (Surplus) / Deficit (Note 1 Group)			36,547
		(96,549)	(Surplus) / Deficit on revaluation of fixed assets			(77,575)
		(98,169)	Actuarial (gains)/losses on pension assets/liabilities			(73,165)
		(1,960)	Share of other comprehensive expenditure and income of associates and joint venture			(662)
		(196,678)	Other Comprehensive (Income) and Expenditure			(151,402)
		(185,474)	Total Comprehensive (Income) and Expenditure			(114,855)

# **Group Movement in Reserves Statement**

This statement shows the movement from the start of the year to the end on the different reserves held by the Council along with the share of reserves of its subsidiary, associates and joint venture, analysed into 'usable reserves' (i.e. those that can be applied to fund expenditure or reduce local taxation) and 'unusable reserves'. The statement shows how the movements in year of the Council's reserves are broken down between gains and losses incurred in accordance with generally accepted accounting practices and the statutory adjustments required to return to the movements chargeable to council tax (or rents) for the year.

The Increase/Decrease line shows the statutory Group General Fund Balance and Housing Revenue Account Balance movements in the year following these adjustments.

	Unallocated General Fund Balance £000	Earmarked General Fund Balance £000	Housing Revenue Account £000	Capital Grants & Receipts Unapplied £000	Repairs & Renewals Fund £000	Insurance Fund £000	Capital Reserve £000	Total Usable Reserves £000	Unusable Reserves £000	Share of Reserves of Subsidiary Associates and Joint Venture Usable Reserves £000	Share of Reserves of Subsidiary Associates and Joint Venture Unusable Reserves £000	Total Authority Reserves £000
Balance at 31 March 2022 carried forward	(11,772)	(34,417)	(1,867)	(2,628)	(3,647)	(1,903)	(2,671)	(58,905)	(573,298)	(19,293)	(15,808)	(667,304)
Movement in reserves during 2022/23												
Total Comprehensive (Income) and Expenditure	23,910	-	3,298	-	-	-	-	27,208	(147,235)	9,339	(4,167)	(114,855)
Adjustments between accounting basis & funding basis under regulations	(29,730)	-	(3,229)	2,628	-	-	(2,443)	(32,774)	32,774	(3,543)	3,543	-
(Increase)/Decrease in 2022/23	(5,820)	-	69	2,628	-	-	(2,443)	(5,566)	(114,461)	5,796	(624)	(114,855)
Net transfer to or from Reserves	10,934	(11,039)	-	-	436	(43)	(288)	-	-	-	-	-
Balance at 31 March 2023 carried forward	(6,658)	(45,456)	(1,798)	-	(3,211)	(1,946)	(5,402)	(64,471)	(687,759)	(13,497)	(16,432)	(782,159)
RESTATED	Unallocated General Fund Balance £000	Earmarked General Fund Balance £000	Housing Revenue Account £000	Capital Grants & Receipts Unapplied £000	Repairs & Renewals Fund £000	Insurance Fund £000	Capital Reserve £000	Total Usable Reserves £000	Unusable Reserves £000	Share of Reserves of Subsidiary Associates and Joint Venture Usable Reserves £000	Share of Reserves of Subsidiary Associates and Joint Venture Unusable Reserves £000	Total Authority Reserves £000
RESTATED Balance at 31 March 2021 carried forward	Unallocated General Fund Balance £000	Earmarked General Fund Balance £000 (\$65'55)	Housing Revenue Account 5000 (5,551)	(1) Capital Grants & Receipts Unapplied £000	Repairs & Renewals Fund £000	Insurance Fund £000 £000	Capital Reserve £000	Total Usable Reserves £000 (825'09)	Unusable Reserves 2000 (399,511)	Share of Reserves of Subsidiary Associates be and Joint Venture Usable Reserves £000	Share of Reserves of Subsidiary Associates Unusable Reserves E000	Total Authority Reserves £000 (008
Balance at 31 March 2021								•				
Balance at 31 March 2021 carried forward Movement in reserves								•				
Balance at 31 March 2021 carried forward Movement in reserves during 2021/22 Total Comprehensive	(11,670)		(2,221)					(60,278)	(399,511)	(14,935)	(7,106)	(481,830)
Balance at 31 March 2021 carried forwardMovement in reserves during 2021/22TotalComprehensive (Income) and ExpenditureAdjustmentsbetween accounting basis & funding	(11,670) 13,802		<b>(2,221)</b> 2,481				(2,668)	(60,278) (60,278)	(399,511) (188,697)	<b>(14,935)</b> (5,079)	<b>(7,106)</b> (7,981)	(481,830)
Balance at 31 March 2021 carried forwardMovement in reserves during 2021/22TotalComprehensive (Income) and ExpenditureAdjustmentsbetween accounting basis & funding basis under regulations(Increase)/Decreasein	(11,670) 13,802 (13,014)		(2,221) 2,481 (2,127)				<b>(2,668)</b> - 231	(60,278) 16,283 (14,910)	(399,511) (188,697) 14,910	<b>(14,935)</b> (5,079) 721	<b>(7,106)</b> (7,981) (721)	(481,830) (185,474) -



156

Group Balance Sheet

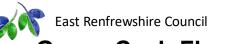
The Balance Sheet shows the value as at the Balance Sheet date of the assets and liabilities recognised by the Council and its Group entities. The net assets of the Council (assets less liabilities) are matched by the reserves held by the Group. Reserves are reported in two categories. The first category of reserves is usable reserves, i.e. those reserves that the Group may use to provide services, subject to the need to maintain a prudent level of reserves and any statutory limitations on their use (for example the Capital Reserve that may only be used to fund capital expenditure or repay debt). The second category of reserves is those that the Group is not able to use to provide services. This category of reserves includes reserves that hold unrealised gains and losses (for example the Revaluation Reserve), where amounts would only become available to provide services if the assets are sold; and reserves that hold timing differences shown in the Movement in Reserves Statement line 'Adjustments between accounting basis and funding basis under regulations'.

31 March 2022 £000 RESTATED		31 March 2023 £000
842,622	Property, Plant & Equipment	936,780
260	Heritage Assets	285
118	Intangible Assets	140
	Long-term Investments and/or Investments in	
31,193	Associates and Joint Venture	23,362
250	Investments	247
110	Asset in Associates and Joint Ventures	1,256
-	Defined Benefit Asset	16,221
874,553	Long Term Assets	978,291
-	Assets Held for Sale	-
481	Short Term Intangible Assets	481
617	Inventories	604
30,779	Short Term Debtors	25,385
13,998	Short Term Investments	4,999
66,179	Cash and Cash Equivalents	65,750
112,054	Current Assets	97,219
(828)	Short Term Borrowing	(377)
(5,211)	Finance Leases including PFI/PPP	(5,368)
(61,512)	Short Term Creditors	(65,452)
(617)	Provisions	(640)
(68,168)	Current Liabilities	(71,837)
(107)	Descriptions of the strengt	(400)
(167)	Provisions – long term	(166)
(118,015)	Long Term Borrowing	(127,639)
(43)	Long Term Creditors	(5)
(73,500)	PFI/PPP Finance Lease Defined Benefit Liability	(68,132)
(52,083) (7,327)	Capital Grant Receipts in Advance	(17,398) (8,174)
(251,135)	Long Term Liabilities	(221,514)
667,304	Net Assets	782,159
(78,198)	Usable Reserves	(77,968)
(589,106)	Unusable Reserves	(704,191)
(667,304)	Total Reserves	(782,159)
(007,304)		(102,109)

Margaret McCrossan CPFA

Head of Accountancy (Chief Financial Officer)

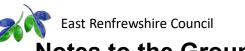
The unaudited financial statements were issued on 13 June 2023 and the audited financial statements were authorised for issue by the Head of Accountancy on 26 September 2023



# Group Cash Flow Statement

The Group Cash Flow Statement shows the changes in cash and cash equivalents of the Council and its Group entities during the reporting period. The statement shows how the Group generates and uses cash and cash equivalents by classifying cash flows as operating, investing and financing activities. The amount of net cash flows arising from operating activities is a key indicator of the extent to which the operations of the Group are funded by way of taxation and grant income or from the recipients of services provided by the Group. Investing activities represent the extent to which cash outflows have been made for resources which are intended to contribute to the Group's future service delivery. Cash flows arising from financing activities are useful in predicting claims on future cash flows by providers of capital (i.e. borrowing) to the Group.

2021/22		2022/23
£000 RESTATED		£000
11,204	Net Group (surplus) or deficit on the provision of services	36,547
(37,274)	Group adjustments to net surplus or deficit on the provision of services for non-cash movements	(43,359)
-	Adjustments for items included in the net surplus or deficit on the _ provision of services that are investing and financing activities _	-
(26,070)	Net cash flows from Operating Activities	(6,812)
16,330	Investing Activities	20,205
6,461	_ Financing Activities	(12,964)
(3,279)	Net (increase) or decrease in cash and cash equivalents	429
(62,900)	Cash and cash equivalents at the beginning of the reporting _ period	(66,179)
(66,179)	Cash and cash equivalents at the end of the reporting period (Including Bank overdraft)	(65,750)



# Notes to the Group Accounts

#### 1. RECONCILIATION OF EAST RENFREWSHIRE COUNCIL'S SURPLUS OR DEFICIT FOR THE YEAR TO THE GROUP SURPLUS OR DEFICIT

**PURPOSE** This statement shows how the (surplus)/deficit on the Council's single entity Income and Expenditure Account for the year reconciles to the (surplus)/deficit for the year on the Group Accounts.

	2022/23 £000	2021/22 £000 RESTATED
(Surplus)/Deficit on East Renfrewshire Council's provision of services	27,208	16,283
(Surplus)/Deficit in year arising from subsidiaries included in Group Accounts:		
Net expenditure/(income) on Trust Funds in year	1	1
Common Good	578	(707)
East Renfrewshire Culture and Leisure Trust	1,413	1,040
(Surplus)/Deficit in year arising from associates included in the Group Accounts:		
Strathclyde Partnership for Transport	(17)	(303)
<ul> <li>Strathclyde Concessionary Travel Scheme Joint Committee</li> <li>Renfrewshire Valuation Board</li> </ul>	(19) 30	(51) 75
(Surplus)/Deficit in year arising from a joint venture included in the Group Account:		
East Renfrewshire Integration Joint Board	7,353	(5,134)
GROUP ACCOUNT (SURPLUS)/DEFICIT FOR THE YEAR ON PROVISION OF SERVICES	36,547	11,204



#### 2. **COMBINING ENTITIES**

The following entities consolidated into have been the Group Statements as subsidiaries of the council.

#### Subsidiaries:-

#### **Common Good and Charitable Trusts**

Barrhead Common Good along with the Council's Charitable Trust Funds are administered by East Renfrewshire Council (as sole trustee) and are treated as subsidiaries within Council's Group Accounts, with assets, liabilities, reserves, income and expenses being consolidated lineby-line.

#### East Renfrewshire Culture and Leisure Trust

East Renfrewshire Culture and Leisure Trust was incorporated on 2 July 2015 as a company limited by guarantee. The company is also a registered charity, with East Renfrewshire Council being the sole member. The Council provides funding to the Trust based on an agreed service plan; however, the limit of the council's liability if the company was wound up is £1. Under accounting standards, the council has a controlling interest in this company. It is therefore included in the Group Financial Statements as a subsidiary.

The company will promote, advance and further charitable purposes and activities through the provision of services which enhance and contribute to the health, fitness, personal development and wellbeing of the residents of East Renfrewshire (and beyond) including, but not limited to, educational, sporting, culture and heritage based and community activities.

After accounting for FRS 102 Retirement Benefits, the net assets of the company were £2.89m at 31 March 2023. The gain/ (loss) on ordinary activities before and after taxation for the year to 31 March 2023 (£1.413m) (2021/22 (£1.040m)).

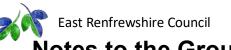
The accounts are subject to independent audit and are available from Chief Executive, East Renfrewshire Culture and Leisure Trust, St John's Campus, 18 Commercial Road, Barrhead, East Renfrewshire, G78 1AJ.

The Council also exercises a significant influence over a number of entities, details of which are listed below. All of these bodies share the same financial year as the Council and have all been incorporated into the Group Accounts as either associates or joint ventures.

#### Associates:-

#### Strathclyde Partnership for Transport

This is the statutory body responsible for formulating the public transport policy for the 12 local authorities in the West of Scotland. The Council contributed £1.53m or 4.29% to the Council's running costs during 2022/23 and accounted for £20.115m (2021/22 £20.612m) of the net balance sheet assets within the Group Balance Sheet. The accounts of the Council are subject to independent audit and are available from The Treasurer to Strathclyde Partnership for Transport, Consort House, 12 West George Street, Glasgow G2 1HN.



#### Strathclyde Concessionary Travel Scheme Joint Committee

This Committee comprises the 12 Councils within the West of Scotland and oversees the operation of the concessionary fares scheme for public transport within its area. The costs of the Scheme are met by a combination of funding from the 12 constituent Councils and by direct grant funding from the Scottish Government. The Strathclyde Passenger Transport Executive administers the Scheme on behalf of the Board.

During 2022/23 the Council contributed £0.181m or 4.46% to the annual running costs and accounted for £0.224m (2021/22 £0.205m) of the net Balance Sheet assets within the Group Balance Sheet. The accounts of the Board are subject to independent audit and are available from the Treasurer to Strathclyde Concessionary Travel Scheme, Strathclyde Partnership for Transport, Consort House, 12 West George Street, Glasgow G2 1HN.

#### The Renfrewshire Valuation Joint Board

This Board is an independent public body formed in 1996 at local government reorganisation by an Act of Parliament. The Council has no shares in, nor ownership of the Board. The Board's running costs are met by the three councils of East Renfrewshire, Inverclyde and Renfrewshire. Surpluses or deficits on the Board's operation are shared between the three member councils. The accounts of the Board are subject to audit and are available from the Treasurer of the Renfrewshire Valuation Joint Board, Renfrewshire Council, Council Headquarters, Paisley PA1 1JB.

The Board maintains the electoral, council tax and non-domestic rates registers for the three councils of East Renfrewshire, Inverclyde and Renfrewshire. East Renfrewshire Council contributed £0.580m or 20.48% to the organisation's revenue costs and its share of the year-end net asset of £1.256m (2021/22 £0.110m net liability) is included in the Group Balance Sheet.

#### JointVenture:-

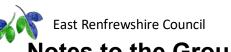
#### East Renfrewshire Integration Joint Board

The East Renfrewshire Integration Joint Board was formed under the terms of the Public Bodies (Joint Working) (Scotland) Act 2014 and is a Joint Venture between East Renfrewshire Council and the Greater Glasgow & Clyde Health Board.

Integration Joint Boards are specified as Section 106 bodies under the Local Government (Scotland) Act 1973 and as such are required to prepare their financial statements in compliance with the Code of Practice on Local Authority Accounting in the United Kingdom 2022/23 supported by International Financial Reporting Standards (IFRS).

The East Renfrewshire Integration Joint Board receives contributions from its funding partners, namely East Renfrewshire Council and the Greater Glasgow and Clyde Health Board to fund its services. Expenditure is incurred in the form of charges for services provided to the Joint Board by its partners.

During 2022/23 the Council contributed £82.246m or 40.32% to the annual running costs and accounted for £3.023m (2021/22 £10.376m) of the net Balance Sheet assets within the Group Balance Sheet. The accounts of the Board are subject to independent audit and are available from the Chief Financial Officer to the East Renfrewshire Integration Joint Board, Eastwood Health and Care Centre, Drumby Crescent, Clarkston, G76 7HN.



#### 3. FINANCIAL IMPACT OF CONSOLIDATION

The effect of inclusion of the Common Good along with the subsidiary, associate and joint venture entities and the trust fund balances on the Group Balance Sheet is to increase both Reserves and net assets by £29.929m, representing the Council's net share of the net assets in these entities.

	2022/23 £000	2021/22 £000 RESTATED
Surplus/(Deficit) on East Renfrewshire Council's net assets	752,230	632,203
Surplus/(Deficit) in year net assets from subsidiaries included in Group Accounts:		
Trust Funds in year	338	339
Common Good	2,083	2,449
East Renfrewshire Culture and Leisure Trust	2,890	1,010
Surplus/(Deficit) in year net assets from associates included in the Group Accounts: • Strathclyde Partnership for Transport • Strathclyde Concessionary Travel Scheme	20,115	20,612
Joint Committee	224	205
Renfrewshire Valuation Board	1,256	110
Surplus/(Deficit) in year net assets from a joint venture included in the Group Account:		
East Renfrewshire Integration Joint Board	3,023	10,376
GROUP ACCOUNT SURPLUS/(DEFICIT) FOR		
THE YEAR ON NET ASSETS	782,159	667,304
	,	,

#### 4. ACCOUNTING POLICIES

The financial statements in the Group Accounts of East Renfrewshire Council are prepared in accordance with the accounting policies set out for the single entity.

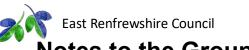
#### 5. PENSIONS

Disclosure of information relating to the pensions of East Renfrewshire Council and its associates follows the reporting requirements of IAS19 Employee Benefits. Information relating to the pensions of subsidiaries follows the reporting requirements of FRS102 (The financial Reporting Standard applicable in the UK and Republic of Ireland) and includes separate assumptions for their actuarial valuation.

#### 6. GOING CONCERN

The Council's share of East Renfrewshire Culture & Leisure Trust's (ERCLT) net reserves is a net asset, this asset is after accounting for a pension liability. The pension liability, due in future years, will be financed by annual pension contributions and returns on pension fund investments.

ERCLT has prepared their accounts on a going concern basis, as has the Council in preparing its Group Financial Statements as it is expected that funding, aligned with robust budget processes, will continue to provide sufficient resources.



#### 7. TRUST FUNDS

The Council acts as Trustees for 17 Trusts, 7 of which have charitable status. These are varied in nature and relate principally to legacies left by individual inhabitants over a period of years. The funds do not represent assets of the Council and are not included in the Council's single entity Balance Sheet. The Talented Children and Young People Trust was wound up as at 31 March 2023.

		Balance 31.03.22	Expenditure	Income	Balance 31.03.23
		£	£	£	£
Charity Number					
SCO05976	Duff Memorial Fund	7,530	7,530	274	274
SCO16641	Newton Mearns Benevolent Fund	2,135	95	87	2,127
SCO19475	Janet Hamilton Fund	11,502	267	1,183	12,418
SCO19474	John Pattison Memorial	53	52	219	220
SCO19473	Hugh & Janet Martin Fund	972	50	376	1,298
SCO37293	Netherlee School 1937	3,948	-	427	4,375
SCO37925	Talented Children & Young	22	35	13	-
	People				
CHARITABLE R	EVENUE BALANCES	26,162	8,029	2,579	20,712
	Thornliebank War Memorial Fund	706	-	17	723
	Anderson Bequest	4	-	24	28
	Cathcart Cemetery Fund	6,342	-	207	6,549
	Crum Memorial	76	-	26	102
	McNiven Prize	944	-	44	988
	Rev Denis Reen	2,239	-	95	2,334
	James Cowan Bequest	403	-	19	422
	Cowan Park Cropping Fund	27	-	10	37
	Annie Tyson Trust Fund	47,759	488	4,613	51,884
	Rita Donnelly Memorial Prize	20	-	-	20
OTHER TRUST	FUND REVENUE BALANCES	58,520	488	5,055	63,087

			Capital Value Fund	
			31.03.23 £	31.03.22 £
The Principal Funds	Duff Memorial Fund	For the upkeep of Duff Memorial Hall	4,646	4,646
	Janet Hamilton Fund	Assisting the sick requiring nursing or hospital treatment	40,131	40,131
	John Pattison Memorial	Assisting the deserving poor in Barrhead	9,657	9,657
	Hugh & Janet Martin Fund	For charitable and educational purposes	15,574	15,574
	Netherlee School 1937	To advance the education of the pupils of Netherlee Primary	15,000	15,000
	Talented Children & Young People	For talented children and young people in the fields of arts and crafts	-	555
	Other – Charitable		1,500	1,500
	CHARITABLE TOTAL RESERVES			87,063
	Annie Tyson Trust Fund	Assisting with special needs training	157,306	157,306
	Other Trust Funds	Ū.	10,256	10,256
	OTHER TRUST FUND TOTA	L RESERVES	167,562	167,562

		2022/23 £	2021/22 £
Balance Sheet	Fund balances	107,220	113,225
– Charitable	Creditors	-	-
	TOTAL LIABILITIES	107,220	113,225
	Investments	-	-
	Debtors	-	-
	Due by Loans Fund	107,220	113,225
	TOTAL ASSETS	107,220	113,225
		2022/23 £	2021/22 £
Balance Sheet	Fund balances	230,649	226,082
<ul> <li>Other Trust Funds</li> </ul>	Creditors	-	
	TOTAL LIABILITIES	230,649	226,082
	Investments	-	-
	Debtors	-	-
	Due by Loans Fund TOTAL ASSETS	230,649 <b>230,649</b>	226,082 226,082

#### 8. NON MATERIAL INTEREST IN JOINT COMMITTEES

The Council has an interest in a number of Joint Committees that have not been consolidated within the group accounts. In aggregate they are considered to be immaterial to the understanding of the accounts.

- Scotland Excel took up the activities of the Authorities Buying Consortium and similar bodies across the Scottish local authority sector on 1 April 2008. It is a not-for-profit organisation funded mainly by the 32 participating Scottish local authorities. During the year, the Council made a contribution of £78,587 (2021/22, £76,300) representing 2% (2021/22, 2%) of the organisation's estimated running costs for the year to 31 March 2023.
- The Glasgow and the Clyde Valley Strategic Development Planning Authority Joint Committee covers the eight councils within its area. Under the Town and Country Planning (Scotland) Act 1997, each member Council not only has responsibilities for local planning matters in its area but also the strategic issues that cover the wider area of the Glasgow & Clyde Valley. Accordingly, the committee prepares, monitors and reviews the Strategic Development Plan on behalf of member councils and liaises with Central Government, Scottish Enterprise and other bodies. During the year, the Council contributed £68,375 (£2021/22 £52,537) representing 12.5% (2021/22, 12.5%) of the Committee's estimated running costs for the year to 31 March 2023.
- **Continuing Education Gateway** is a consortium of 11 local authorities in the West of Scotland. It was formed in April 2000 to further the provision of careers and education guidance services. During the year, the Council made a contribution of £16,400 (2021/22, £16,400) representing 4.20% (2021/22 4.20%) of the consortium's estimated running costs for the year to 31 March 2023.

East Renfrewshire Council

# Notes to the Group Accounts (cont'd)

- The West of Scotland Archaeology Service was set up in 1997 as a Committee of 11 authorities in the region. It is currently funded by 12 local authorities and by Historic Scotland for specific projects. Its primary purpose is to provide planning related archaeological advice to its members, permitting them to discharge their duties in respect of Scottish Government planning guidance for the treatment of archaeological remains in the planning process. During the year, the Council made a contribution of £7,619 (2021/22, £7,619) representing 4.47% (2021/22 4.78%) of the Committee's estimated running costs for the year to 31 March 2023.
- The West of Scotland European Forum was set up in 2007 as a Joint Committee and consists mainly of 12 local authorities. Its purpose is to develop positive links between the communities of the region and institutions of the European Union. In this task it follows on from the work previously undertaken by the West of Scotland European Consortium (WOSEC). As this forum will no longer be in operation beyond 2022/23 there were no contributions made by any of the member authorities during the year.
- The **Glasgow City Region Cabinet** is a Joint Committee established on 20 January 2015. The purpose of the Committee is to determine the strategic Development priorities for the Clyde Valley Region and to monitor and ensure the delivery of the City Deal Programme as agreed between member authorities and the UK and Scottish Governments. The City Deal Programme aims to deliver a £1.1bn investment programme, including delivery of labour market and innovation programmes. During the year the Council made a contribution of £70,336 (2021/22, £67,044) representing 5.22% (2021/22, 5.2%) of the organisation's running costs for the year to March 2023.
- The **SEEMIS Group LLP** was incorporated on 11 May 2009 and commenced trading on 1 July 2010. It is funded by the 32 authorities and the principal activity of the LLP is the provision of information technology solutions to education services. During the year, the Council made a contribution of £137,431 (2021/22, £124,473) representing 2.51% (2021/22 2.51%) of the organisation's running costs for the year to 31 March 2023.



# Glossary of Terms

Much of the terminology used in this Report is intended to be self-explanatory. However, the following additional definitions and interpretations of terms used may be helpful.

#### 1. Gross Expenditure

This includes all expenditure attributable to the service / activity including employee costs, expenditure relating to premises and transport, supplies & services, third party payments and capital charges.

#### 2. Gross Income

This includes the charges to individuals and organisations for the direct use of the Council's services.

#### 3. Corporate and Democratic Core

Corporate and Democratic Core costs include the costs of policy making and all other member based activities together with costs which relate to the general running of the Council. The Service Reporting Code of Practice for Local Authorities stipulates that such costs are to be excluded from the Total Cost relating to the Housing Revenue Account service activity.

#### 4. Capital Charges

A charge to service revenue accounts to reflect the cost of fixed assets used in the provision of services.

#### 5. Financing Costs

This includes the annual costs of financing the sums borrowed by the Council covering its capital repayment of loans, interest charges and debt management expenses.

#### 6. Specific Government Grant

This includes grants received from Central Government in respect of a specific purpose or service e.g. Gaelic Grant.

#### 7. Capital Expenditure

This is expenditure incurred in creating, acquiring or improving assets where the expenditure is normally financed by borrowing with repayment over a period of years, or by utilising the income from the sale of existing assets.

#### 8. Non-Current Assets

These are created by capital expenditure incurred by the Council. This includes buildings and property, vehicles, plant and machinery, roads, computer equipment etc.

#### 9. Revaluation Reserve

The Revaluation Reserve represents the accumulated gains on the revaluation of fixed assets not yet realised through sales. This account cannot be used to support spending.

#### 10. Capital Adjustment Account

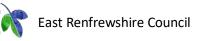
The capital adjustment account represents the accumulation of capital resources set aside to meet past expenditure. This account cannot be used to support spending.

#### 11. Financial Instruments Adjustment Account

This account is a balancing account to allow for differences in statutory requirements and proper accounting practices for borrowing and lending. This account cannot be used to support spending.

#### 12. Capital Grant Receipts in Advance

This contains any capital grants or contributions which have been received where the related capital expenditure has not yet been incurred and will be released to meet the costs of that capital expenditure as appropriate.



# **Glossary of Terms (cont'd)**

#### 13. Pension Reserve

The Local Government Pension Fund (Scotland) Regulations 2003 came into force on 20 December 2003 and require Local Authorities to set up a pension reserve fund for pension scheme surpluses and deficits. This fund is separate from a Council's General Fund and means that any pension scheme surplus / deficit will not impact on local taxation.

#### 14. Generally Accepted Accounting Practice in the UK (UK GAAP)

The overall body of regulation establishing how Company accounts must be prepared in the United Kingdom. The basis on which Local Authority accounts were previously prepared.

#### 15. International Financial Reporting Standards (IFRS)

The basis on which Local Authority accounts are currently prepared.

#### 16. Subsidiary

An entity over which the Council has overall control through the power to govern its financial and operating policies so as to obtain benefits from the entity's activities.

#### 17. Associate

An entity other than a subsidiary or joint venture in which the reporting Council has a participating interest and over whose operating and financial policies the reporting Council is able to exercise significant influence.

#### 18. Joint Venture

A contractual or binding arrangement whereby two or more parties are committed to undertake an activity that is subject to joint control.

#### 19. Entity

A body corporate, partnership, trust, unincorporated association, or statutory body that is delivering a service, or carrying on a trade or business, with or without a view to profit. It should have a separate legal personality and is legally required to prepare its own single-entity accounts.

#### 20. Common Good

Denotes all assets of the former Burghs not acquired under statutory powers or held under special trusts and reserved for purposes which promoted the general good of the inhabitants or dignity of the Burgh.





www.eastrenfrewshire.gov.uk



# East Renfrewshire Council

Annual Audit Report Year Ended 31 March 2023 Provisional

26 September 2023





This report has been prepared in accordance with Terms of Appointment Letter, through which Audit Scotland and the Accounts Commission have appointed us as external auditor East Renfrewshire Council for financial years 2022/23 to 2026/27. 70

This report is for the benefit of the Council and is made available to the Audit Scotland and the Accounts Commission (together the Recipients). This report has not been designed to be of benefit to anyone except the Recipients. In preparing this report we have not taken into account the interests, needs or circumstances of anyone apart from the Recipients, even though we may have been aware that others might read this report.

Any party other than the Recipients that obtains access to this report or a copy (under the Freedom of Information Act 2000, the Freedom of Information (Scotland) Act 2002, through a Recipient's Publication Scheme or otherwise) and chooses to rely on this report (or any part of it) does so at its own risk. To the fullest extent permitted by law, Ernst & Young LLP does not assume any responsibility and will not accept any liability in respect of this report to any party other than the Recipients.

#### Accessibility

Our report will be available on Audit Scotland's website and we have therefore taken steps to comply with the Public Sector Bodies Accessibility Regulations 2018.

# Contents

Section	Auditor Responsibility	Page
1. Key messages	Summarise the key messages for the 2022/23 audit	03
2. Introduction	Summarises our audit approach and application of materiality	06
3. Financial Statements	Provide an opinion on audited bodies' financial statements Review and report on, as appropriate, other information such as the annual governance statement and remuneration report	09
4. Best Value and Wider Scope Audit	Demonstrate compliance with the wider public audit scope by reviewing and providing judgements and conclusions on the Council's:	27
	Arrangements to secure sound financial management;	
	The regard shown to financial sustainability;	
	Clarity of plans to implement the vision, strategy and priorities of the Council, and the effectiveness of governance arrangements for delivery; and	
	The use of resources to improve outcomes.	
	Best Value audit work is integrated with wider scope annual audit work.	
Appendices	Undertake statutory duties, and comply with professional engagement and ethical standards:	44
	Appendix A: Code of Audit Practice: responsibilities	
	Appendix B: Auditor Independence	
	Appendix C: Required communications with the Audit and Scrutiny Committee	
	Appendix D: Timing of communications and deliverables	
	Appendix E: Action Plan	
	Appendix F: Adjusted audit differences	
	Appendix G: Audit fees	
	Appendix H: Prior Year Recommendation Follow Up Appendix I: Additional audit information	

# **Financial statements**

Financial statements Our assessment: Green	We have concluded our audit of the financial statements of East Renfrewshire Council for the year ended 31 March 2023. The draft financial statements were provided in line with legislative deadlines. Supporting working papers were generally of a good quality but we identified areas for improvement, in particular in relation to property, plant and equipment valuation supporting papers. During the course of the audit, we identified 8 audit differences and 3 prior year adjustments that management adjusted in the financial statements.
	Overall, we were satisfied that the Annual Governance Statement, reflects the requirements of CIPFA's updated <i>Delivering Good Governance Framework</i> .
	We made 2 recommendations in relation to the financial statements, both relating to the Council's arrangements for the annual valuation of property, plant and equipment. We have also highlighted our observations on areas for potential improvement in the financial statements going forward to management.
Going concern Our	In accordance with the CIPFA Code of Practice on Local Government Accounting, the Council prepares its financial statements on a going concern basis unless informed by the Scottish Government of the intention for dissolution without transfer of services or function to another entity.
assessment: Green	Under auditing standard ISA 570, we are required to undertake greater challenge of management's assessment of going concern, including testing of the adequacy of the supporting evidence we obtained. The Council has concluded that there are no material uncertainties around its going concern status, however it has disclosed the nature of its financial position in the financial statements to reflect the ongoing impact of recovery from the Covid-19 pandemic, increased demand for services and inflationary pressures.
	We have no matters to report in respect of our work around going concern or the conclusions reached by the Council.

Our auditor judgements are RAG rated based on our assessment of the adequacy of the Council's arrangements throughout the year, as well as the overall pace of improvement and future risk associated with each area. This takes account of both external risks not within the Council's control and internal risks which can be managed by the Council, as well as control and process observations made through our audit work.

# Wider Scope

<b>Financial sustainability</b> Financial sustainability looks forward to the medium and longer term to consider whether the body is planning effectively to continue to deliver its services or the way in which they should be delivered. Our assessment: Red	As part of it's medium term financial scenario planning, the Council has identified significant budget gaps in the medium term, with an average savings gap of around £7.6 million forecast for each of the next 5 years but significant uncertainties remain. Financial flexibilities have allowed the Council to establish a service concessions reserve to support the delivery of savings but there is a need to formally agree an updated medium term financial plan that demonstrates how Council priorities will be achieved.
<b>Financial management</b> Financial management means having sound budgetary processes. Audited bodies require the ability to understand the financial environment and whether internal controls are operating effectively. Our assessment: Amber	The Council recorded a surplus in 2022/23 of $\pounds 11.1$ million, reflecting an underspend of $\pounds 5.6$ million against service delivery and movements in earmarked reserves, including the use of financial flexibilities to create a new service concessions reserves of $\pounds 14.8$ million. In 2022/23 the Council also elected to draw upon $\pounds 5.25$ million from General Reserves to balance the financial position. We noted that the Council's Chief Auditor has drawn attention to two areas of non-compliance with contract standing orders.
Vision, leadership & governance The effectiveness of scrutiny	The Council has recently approved the first step in updating its Vision for the Future and reports
and governance arrangements, leadership and decision making, and transparent reporting of financial and performance information. Our assessment: Amber	clearly on its contribution to deliver the strategic priorities within the Community Plan. Governance arrangements are established and worked well throughout 2022/23. However, we note that the Council's internal audit team is insufficiently staffed to deliver the 2023/24 plan.
and governance arrangements, leadership and decision making, and transparent reporting of financial and performance information.	priorities within the Community Plan. Governance arrangements are established and worked well throughout 2022/23. However, we note that the Council's internal audit team is insufficiently staffed to deliver the 2023/24

# **Best value**

Under the Code of Audit Practice June 2021, we perform an annual programme of work in relation to Best Value and wider scope responsibilities. For 2022/23, the Commission directed auditors to report on the effectiveness of the leadership of the development of strategic priorities. Our key conclusions against the work programme set by the Commission are reported within a separate Best Value Thematic Report

In our view, the Council's performance management and financial reporting arrangements allow the Council to demonstrate the achievement of Best Value. Our thematic review concluded that there is a clear vision in place and that longer term strategic planning is based on extensive community engagement and is aligned with community planning partners.

Within the thematic review and our wider scope work we do, however, note that there is a need to further develop the Council's Medium Term Financial Plan, Capital Investment Strategy and Workforce Strategy to demonstrate how key priorities will be delivered, including initial climate ambitions.

# 2. Introduction

#### Purpose of our report

The Accounts Commission for Scotland appointed EY as the external auditor of East Renfrewshire Council and it's Group ('the Council' or 'the Group') for the five year period to 2026/27.

We undertake our audit in accordance with the Code of Audit Practice (June 2021); Auditing Standards and guidance issued by the Financial Reporting Council; relevant legislation; and other relevant guidance issued by Audit Scotland.

This Annual Audit Report is designed to summarise the key findings and conclusions from our audit work. It is addressed to both the Council and the Accounts Commission, and presented to those charged with governance. This report is provided to Audit Scotland and is published on their website.

A key objective of audit reporting is to add value by supporting the improvement of the use of public money. We aim to achieve this through sharing our insights from our audit work, our observations around where the Council employs best practice and where practices can be improved, and how risks facing the organisation can be mitigated. We use these insights to form audit recommendations to support the Council.

Such areas we have identified are highlighted throughout this report together with our judgements and conclusions regarding arrangements, and where relevant recommendations and actions agreed with management. We also report on the progress made by management in implementing previously agreed recommendations made by prior year auditors (Appendix H). We draw your attention to the fact that our audit was not designed to identify all matters that may be relevant to the Council. Our views on internal control and governance arrangements have been based solely on the audit procedures performed in respect of the audit of the financial statements and the other procedures performed in fulfilling our audit plan.

### Our independence

We confirm that we have undertaken client and engagement continuance procedures, which include our assessment of our continuing independence to act as external auditor. Further information is available in Appendix B.

### Scope and responsibilities

The Code sets out the responsibilities of both the Council and the auditor (summarised in Appendix A). We outlined these in our Annual Audit Plan which was presented to the Council's Audit and Risk Committee on 29 March 2023. There have been no material changes to the plan.

# Our review and assessment of materiality

In our Annual Audit Plan we communicated that our audit procedures would be performed using an overall materiality of £6.8 million. Exhibit 1 confirms that we have assessed that this level of materiality remains appropriate for the actual outturn for the 2022/23 financial year.

Performance materiality remains at 50% of overall materiality at £3.4 million.

### Financial Statements audit

We are responsible for conducting an audit of the Group and Council's financial statements. We provide an opinion as to:

- Whether they give a true and fair view, in accordance with applicable law and the 2022/23 Code of Accounting Practice, of the income and expenditure of the Council and its group for the year ended 31 March 2023.
- Have been properly prepared in accordance with IFRSs, as interpreted and adapted by the 2022/23 Code.
- Whether they have been prepared in accordance with the requirements of the Local Government (Scotland) Act 1973, The Local Authority Accounts (Scotland) Regulations 2014, and the Local Government in Scotland Act 2003.

We also review and report on the consistency of the other information prepared and published along with the financial statements. We outlined the significant risks and other focus areas for the 2022/23 audit in our Annual Audit Plan, which was presented to the Audit and Scrutiny Committee on 29 March 2023. There have been no changes to our planned audit approach.

Four significant risks were identified that impacted the audit of the financial statements:

- The risk of fraud in revenue and expenditure recognition;
- Misstatement due to fraud or error;
- The valuation of property, plant and equipment; and
- ► The valuation of PPP/PFI liabilities.

In addition, we continued to place increased focus on management's assertion regarding the going concern basis of preparation in the financial statements. Our findings are summarised in Section 3 of this report.

#### Exhibit 1: Our materiality assessment in 2022/23

Our Annual Audit Plan explained that our audit procedures would be performed using a materiality of  $\pounds$ 6.8 million. We have considered whether any change to our materiality was required in light of the income and expenditure in 2022/23 and concluded that no changes were required.



Based on our understanding of the expectations of financial statement users, we apply a lower materiality level to the audited section of the Remuneration Report. We also apply professional judgement to consider the materiality of Related Party Transactions to both parties.

### Wider scope and best value

Under the Code of Audit Practice, our responsibilities extend beyond the audit of the financial statements. Due to the nature of the Council, our wider scope work requires significant allocation of resources in the audit. The Code requires auditors to provide judgements and conclusions on the four dimensions of wider scope public audit:

- The Council's arrangements to secure sound financial management.
- The regard shown to financial sustainability.
- Clarity of plans to implement the vision, strategy and priorities of the Council, and the effectiveness of governance arrangements for delivery.
- The use of resources to improve outcomes.

Our Annual Audit Plan identified three areas of audit focus in relation to wider scope audit:

- The Council's ability to develop sustainable and achievable medium term financial plans;
- The ongoing significant risk of cyber attacks to public bodies; and
- Climate change reporting.

Our annual assessment of the Council's arrangements to secure best value is integrated within our wider scope annual audit work. During 2022/23 we were asked to conduct a thematic review of leadership and strategic priorities. Our wider scope and Best Value findings are summarised in Section 4 of this report.

# **3. Financial Statements**

## Introduction

The annual financial statements allow the Council to demonstrate accountability for the resources that it has the power to direct, and report on its overall performance in the application of those resources during the year.

This section of our report summarises the audit work undertaken to support our audit opinion, including our conclusions in response to the significant and other risks identified in our Annual Audit Plan.

## Compliance with regulations

As part of our oversight of the Council's financial reporting process we report on our consideration of the quality of working papers and supporting documentation prepared, predominantly by the finance team, to support the audit.

The financial statements were prepared materially in accordance with the CIPFA Code of Practice on Local Government Accounting 2022/23.

The draft financial statements were submitted for audit by 30th June 2023, in line with requirements. The majority of working papers were provided in line with the agreed timetable. However, capacity to respond to audit queries from departments beyond Accountancy, along with the expected challenges in year one of an audit relating to understanding requirements expected from new auditors had an impact on our timetable. We are working with management to ensure that audit requirements for individual sections are fully understood as part of our 2022/23 audit debrief.

We were satisfied that the Council made the financial statements available for public inspection in accordance with Regulation 9 of The Local Authority Accounts (Scotland) Regulations 2014. © Ernst & Young LLP 2023 As part of the audit process, we worked with the finance team to make enhancements to the presentation of the financial statements, including going concern disclosures. We will continue to discuss good practice as part of our 2022/23 debrief and ongoing engagement with the finance team.

## Audit outcomes

We identified 8 adjustments arising from the audit which have been reflected within the 2022/23 financial statements, and a further 3 which impact the prior year financial statements. There was one unadjusted disclosure difference, reflecting a late audit adjustment in the Strathclyde Pension Fund. Our overall audit opinion is summarised on pages 12-13.

We made three recommendations relating to the financial statements as a result of the annual audit. All recommendations relate to the Council's programme of valuation of its Property, Plant and Equipment. We note that a recommendation made by the previous auditors has not been fully completed, and we have now therefore graded the need for a robust valuation process, including scrutiny by management, as a Grade One recommendation. Other recommendations (Grade 2) were made in relation to the valuation methodology and common good register. These recommendations, together with management responses are included within the action plan in Appendix E.

## Audit Approach

We adopted a substantive approach to the audit as we have concluded this is the most efficient way to obtain the level of audit assurance required to conclude that the financial statements are not materially misstated.

# Audit approach continued

During our planning procedures, we determine which accounts, disclosures and relevant assertions could contain risks of material misstatement.

Our audit involves:

- Identifying and assessing the risks of material misstatement of the financial statements, whether due to fraud, error or design and perform audit procedures responsive to those risks, and obtain audit evidence that is sufficient and appropriate to provide a basis for our opinion. Obtaining an understanding of internal control relevant to the audit in order to design audit procedures that are appropriate in the circumstances, but not for the purpose of expressing an opinion on the effectiveness of the Council's internal control.
- Evaluating the appropriateness of accounting policies used and the reasonableness of accounting estimates and related disclosures made by management.
- Concluding on the appropriateness of management's use of the going concern basis of accounting. Evaluating the overall presentation, structure and content of the financial statements, including the disclosures, and whether the financial statements represent the underlying transactions and events in a manner that achieves fair presentation.
- Obtaining sufficient appropriate audit evidence to express an opinion on the Group and Council financial statements.
- Reading other information contained in the financial statements to form assessment, including that the annual report is fair, balanced and understandable.

- Ensuring that reporting to the Audit and Scrutiny Committee appropriately addresses matters communicated by us and whether it is materially inconsistent with our understanding and the financial statements.
- We rigorously maintain auditor independence (refer to Appendix B).

## Group financial statements

The Council has identified and accounted for the following interests in other entities within its Group financial statements:

- Common Good and Charitable Trusts
- Strathclyde Partnership for Transport
- Strathclyde Concessionary Travel Scheme
- ► Renfrewshire Valuation Joint Board
- East Renfrewshire Culture & Leisure Trust
- East Renfrewshire Integration Joint Board

The only significant component by size is the Council, which accounts for 99% of consolidated gross expenditure.

No matters were identified as a result of our review of the group consolidation arrangements within the financial statements. 180

## Key audit matters

Under the Code of Audit Practice (the Code), issued by Audit Scotland in June 2021. Key audit matters are those matters that, in our professional judgment, were of most significance in our audit of the financial statements of the current period and include the most significant assessed risks of material misstatement (whether or not due to fraud) that we identified. These matters included those which had the greatest effect on: the overall audit strategy, the allocation of resources in the audit; and directing the efforts of the engagement team. These matters were addressed in the context of our audit of the financial statements as a whole, and in our opinion thereon, and we do not provide a separate opinion on these matters.

### Section 106 Trusts

The Council acts as trustee for seven charitable trusts:

- ► Lieutenants Duff Memorial Institute;
- Newton Mearns Benevolent Association;
- ► Janet Hamilton Memorial Fund;
- ▶ John Pattison Memorial Fund,
- ▶ Hugh and Janet Martin Memorial Fund;
- ▶ Netherlee School 1937 Endowment; and
- Endowment for Talented Children and Young People.

The Council prepares amalgamated financial statements for the Trusts. [Our audit work on the 2022/23 annual accounts is now substantially complete and there are no unadjusted areas that we require to bring to the Committee's attention. We consider the need to bring matters to the attention of the Committee regarding:

- The appropriateness of accounting policies or accounting estimates and judgements;
- the timing of transactions;
- the existence of material unusual transactions; or
- the potential effect on the financial statements of any uncertainties.

We note that there were two Trust Funds that had not incurred any expenditure in 2022/23, including one (the Endowment for Talented Children and Young People) that has not incurred any expenditure in recent years and the Council therefore closed the fund on 31 March 2023. We have discussed future plans with management for other small funds.

### Audit Status

Our audit is substantially complete, subject to the following outstanding areas:

- Review of the finalised financial statements, including up to date going concern commentary and correct implementation of all agreed adjustments; and
- Updated confirmation that there have been no subsequent events in the period to date of signing.

### Exhibit 2: Our audit opinion

Element of our opinion	Basis of our opinion	Conclusions
<ul> <li>Financial statements</li> <li>Truth and fairness of the state of affairs of the Council at 31 March 2023 and its expenditure and income for the year then ended.</li> <li>Financial statements in accordance with the relevant financial reporting framework.</li> </ul>	<ul> <li>We report on the outcomes of our audit procedures to respond to the most significant assessed risks of material misstatement that we have identified, including our judgements within this section of our report. We did not identify any areas of material misstatement.</li> <li>We are satisfied that accounting policies are appropriate and estimates are reasonable.</li> <li>We have considered the financial statements against Code requirements, and additional guidance issued by CIPFA and Audit Scotland.</li> </ul>	We [have issued an unqualified] audit opinion on the 2022/23 financial statements for the Council.
<ul> <li>Going concern</li> <li>We are required to conclude on the appropriateness of the use of the going concern basis of accounting.</li> </ul>	<ul> <li>We conduct core financial statements audit work, including review and challenge of management's assessment of the appropriateness of the going concern basis.</li> <li>Wider scope procedures including the forecasts are considered as part of our work on financial sustainability.</li> </ul>	In accordance with the work reported on page 25, we have not identified any material uncertainties.
<ul> <li>Other information</li> <li>We are required to consider whether the other information in the financial statements is materially inconsistent with other knowledge obtained during the audit.</li> </ul>	<ul> <li>The Chief Financial Officer is responsible for other information included in the financial statements.</li> <li>We conduct a range of substantive procedures on the financial statements and our conclusion draws upon review of committee and Council minutes and papers, regular discussions with management, our understanding of the Council and the wider sector.</li> </ul>	We are satisfied that the Annual Report meets the core requirements set out in the Code of Practice on Local Authority Accounting.

182

### Exhibit 2: Our audit opinion (continued)

Element of our opinion	Basis of our opinion	Conclusions
<ul> <li>Matters prescribed by the Accounts Commission</li> <li>Audited part of remuneration report has been properly prepared.</li> <li>Management commentary / annual governance statement are consistent with the financial statements and have been properly prepared.</li> </ul>	<ul> <li>Our procedures include:</li> <li>Reviewing the content of narrative disclosures to information known to us.</li> <li>Our assessment of the Annual Governance Statement against the requirements of the CIPFA Delivering Good Governance Code.</li> </ul>	We [issued] an unqualified opinion.
Matters on which we are required to report by exception	<ul> <li>We are required to report on whether:</li> <li>There has been a failure to achieve a prescribed financial objective.</li> <li>Adequate accounting records have been kept.</li> <li>Financial statements and the audited part of the remuneration report are not in agreement with the accounting records.</li> <li>We have not received the information we require.</li> </ul>	We [have no] matters to report.

#### Our response to significant and fraud audit risks

# 1. Risk of fraud in revenue and expenditure recognition (Key audit matter)

#### What is the risk?

As we outlined in our Annual Audit Plan, ISA (UK) 240 requires us to assume that fraud risk from income recognition is a significant risk. In the public sector, we extend our consideration to the risk of material misstatement by manipulation of expenditure.

## What judgements are we focused on?

We consider there to be a specific risk around income and expenditure recognition through:

- Incorrect income and expenditure cut-off recognition to alter the Council's financial position around the financial year end.
- Incorrect recognition applied to grant income with performance conditions.
- Incorrect capitalisation of revenue expenditure.

In line with auditing standards, we rebut the risk around income and expenditure where appropriate depending on the nature of the account. Accordingly, we have rebutted the risk of improper recognition of income in respect of core grant funding from the Scottish Government, as well as in respect of council tax and non-domestic rate income. With regards to expenditure we have rebutted the risk of improper recognition of payroll, depreciation, and financing and investment expenditure.

#### What did we do?

We undertake specific, additional procedures for income and expenditure streams where we identify a fraud risk. For 2022/23 our work included:

- Inquiring with management and those charged with governance about risks of fraud and the controls put in place to address those risks.
- Reviewing and challenge management on any accounting estimates for evidence of bias.
- Reviewing and testing additional revenue and expenditure cut-off at the period end date.
- Ensuring that grant income satisfies recognition criteria tests.
- Conduct additional substantive testing of related income and expenditure transactions where we have identified a significant risk.
- Assessing and challenging manual adjustments / journal entries by management around the year end for evidence of management bias and evaluation of business rationale and supporting evidence.
- Testing material revenue and expenditure streams, including testing revenue and capital expenditure to ensure it has been correctly classified.

#### Other audit procedures: nonsignificant risk areas

#### Council Tax Income

We established detailed expectations of income based on properties and rates and compared to actual income in the year. We audited the reconciliation between the financial statements and the relevant feeder system.

A disclosure error was identified in relation to the reporting of the number of council tax dwellings reported within the notes to the Council Tax Income Account. We note in Appendix F that this has been updated to reflect the figures provided by the Assessors Office at 31 March 2023.

#### ► Non-Domestic Rates

We established expectations of income to be collected by the billing authority and agreed the reconciliation between the general ledger and the feeder system. We also audit the Council's NDR grant return to the Scottish Government to ensure that reliefs have been applied appropriately.

#### ▶ Non ring-fenced grant income

We substantively tested these balances to grant confirmation letters from third parties.

#### Depreciation, amortisation & impairment:

We undertook testing of these balances in conjunction with our work on property, plant and equipment. We considered the appropriateness of useful lives of assets and recalculated depreciation charged in the year. We noted that the Council has capitalised lifecycle costs as determined by the models for PPP/PFI assets. During testing, the Council was unable to provide adequate evidence to support the capital nature and value of the additions, and we therefore required an adjustment to be made to correct the incorrect capitalisation of expenditure. This resulted in a decrease of additions to PPP/PFI assets of £2.17 million (refer to Appendix F).

In addition, Appendix F refers to the removal of £3.1 million of lifecycle costs have been removed from the value of the Roads PPP, which forms part of infrastructure assets. These are additions which have been incurred since the introduction of IFRS in 2010 up until 2021/22.

#### Pension costs:

We have outlined our consideration of the valuation of pension assets and liabilities held by the Council on page 24.

In respect of all pension transactions impacting the Comprehensive Income and Expenditure Statement we agreed these journals to the underlying IAS 19 report prepared by the Council's actuary.


We did, however, note from our review of the IAS19 actuarial valuation report that the Council has unfunded pension obligations at 31 March 2023 totalling £17.3 million. We agreed with management that these should be recognised separately on the balance sheet as an obligation on the basis that there are no plan assets to meet the pension liabilities. An adjustment has therefore been made within Appendix F to separately identify these assets.

#### Other audit procedures: nonsignificant risk areas continued

#### Employee expenses

We established expectations of payroll costs in the year based on staff numbers and salary movements, and compared our expectations to actual results and investigated variances. Our bespoke data analysers provided analysis of all payroll transactions in the year, from which we investigated and corroborated material and unusual transactions.

We identified one error in relation to the calculation of the accumulated absences accrual, where we identified that the accrual was based on 2022/23 rates of pay. Appendix F reflects the requirement to uplift the salary calculation to reflect pay award expectations in 2023/24.



- Our testing has resulted in a number of adjustments to misstatements relating to revenue and expenditure recognition.
- ► We note that the Council's Chief Internal Auditor has referred to weaknesses within the new payroll system, iTrent, which require further investigation.

185

There was no disagreement during the course of the audit over any accounting treatment or disclosure and we encountered no significant difficulties in the audit.

# 2. Risk of management override (Key audit matter)

Our Annual Audit Plan recognises that under ISA (UK) 240, management is considered to be in a unique position to perpetrate fraud in financial reporting because of its ability to manipulate accounting records directly or indirectly by overriding controls that otherwise appear to be operating effectively. We respond to this risk on every engagement.

#### Risk of fraud

We considered the risk of fraud, enquired with management about their assessment of the risks of fraud and the controls to address those risks. We also developed our understanding of the oversight of those charged with governance over management's processes over fraud.

#### Testing on journal entries

We tested the appropriateness of manual journal entries recorded in the general ledger and other adjustments made in the preparation of the financial statements.

We obtained a full list of journals posted to the general ledger during the year, and used our bespoke data analysers to identify potentially unusual journals based on posting patterns, amounts or areas of greater risk of judgement or incentive for management to adjust according to our identified risk areas for the audit. We evaluated the business rationale for any significant unusual transactions. [In particular we considered:

- Journal entries made directly into the general ledger of a material nature to key accounts which are considered more likely to have an incentive to be manipulated;
- Journals transferring funds between useable reserves and restricted or separated accounts such as HRA accounts; and

 Journals adjusting between income and expenditure accounts and capital accounts.

We identified no unusual journals which could not be explained by management or which indicated any additional risk of fraud.

#### Judgements and estimates

ISA (UK) 540 on accounting estimates was issued in December 2019 and was applicable to the Board's audit from 2020/21. In particular, risk factors relevant to the public sector included the following examples for consideration by auditors:

- a very high degree of estimation uncertainty caused by the need to project forecasts far into the future, including the valuation of local government pension assets and liabilities, considered on page 24 of this report; and
- areas where there may be a lack of available comparators for estimates that are unique to the public sector, such as the valuation of important public assets (such as property, plant and equipment, outlined on page 19 of this report).

Our procedures included:

- Testing management's process method, key assumptions, data;
- Testing management's processestimation uncertainty;
- Considering evidence from events up to the report date; and
- Developing our own point estimate of the appropriate valuation.

We reviewed each significant accounting estimate for evidence of management bias, including retrospective consideration of management's prior year estimates.

Management disclosed its assessment of the critical accounting judgements and key estimates in the financial statements. We worked with management to enhance these, as outlined earlier in this report.

#### Accounting policies

We considered the consistency and application of accounting policies, and the overall presentation of financial information. We consider the accounting policies adopted by the Council to be appropriate and there were no significant accounting practices which materially depart from what is acceptable under the Code.

#### Remuneration report

The Council must prepare a Remuneration Report as part of the financial statements under the Accounting Code of Practice. We apply a lower level of materiality to the Remuneration Report due to the nature of the disclosures.

Within the Remuneration Report, the Council is required to disclose elected member expenses. As part of our testing, we noted that the unaudited accounts disclosed the costs of the use of a car which is leased by the Council under standard invoicing arrangements and used for the fulfilment of civic duties, such as attending formal events. The cost of the car is apportioned to each elected member based on each individual's use of the car, However, as the member does not receive any reimbursement for the cost incurred and therefore does not meet the criteria as an expense per the Local Government (Allowances and Expenses) (Scotland) Regulations 2007, we have raised an adjustment to remove these costs from the disclosure in 2022/23 in Appendix F. This also impacts the prior year comparator disclosure.



#### [Our conclusions

- We have not identified any material weaknesses in the design and implementation of controls around journal processing. We did not identify any instances of evidence of management override of controls.
- There was no disagreement during the course of the audit over any accounting treatment or disclosure and we encountered no significant difficulties in the audit.]

### 3. Valuation of Property, Plant and Equipment (Key audit matter)

#### What is the risk?

The fair value of property, plant and equipment (PPE) represent significant balances in the Council's financial statements. Management is required to make material judgemental inputs and apply estimation techniques to calculate the year-end balances recorded in the balance sheet. In 2022/23, the Council's internal valuers completed a significant programme to revalue each class of asset.

The Council also has a significant capital programme with judgement being applied to the valuation of additions and split between revenue and capital expenditure. We note that the Council's previous auditors recommend that a valuation report is prepared to outline the work undertaken, the impact on the asset values and the methodology applied in completing the revaluation programme.

In 2021/22, local government auditors raised concerns that Code requirements were not being adhered to in respect of subsequent expenditure on infrastructure assets. Further concerns were raised in respect of the ability to evidence the existence of infrastructure assets at the balance sheet date. The Scottish Government agreed to provide a temporary statutory override whilst a permanent solution is developed within the Code. This temporary solution was issued with the expectation that local authorities will begin to address information deficits to ensure adequate accounting records for the measurement of infrastructure assets and timely adoption of the Code requirements once a permanent solution is agreed.

During 2022/23, an additional risk emerged in relation to the use of Reinforced Autoclaves Aerated Concrete (RAAC) after recent investigations identified the deterioration of RAAC planks could impact the functionality of the building and result in significant additional costs to rectify.

#### What did we do?

Our work over Property, Plant and Equipment focussed on the following areas:

- review and appraisal of the work performed by the Council's valuer, including the scope of the work performed, their professional capabilities and the results of their work;
- sample testing key asset information used by the valuers (e.g. floor plans to support valuations based on price per square metre);
- involving EY internal specialists to challenge the work performed by the Council's valuers;
- assessing any changes to useful economic lives;
- testing accounting entries have been correctly processed in the financial statements;
- sample testing transfers from assets under construction and confirm for a sample that remain within assets under construction that development is still in progress;
- reviewing management's impairment assessment and assess the completeness of impairment considerations;
- reviewing the Council's approach to determining if any buildings are impacted by the use of RAAC.
- gaining an understanding of the level and nature of capital spend in year and perform testing on fixed asset additions ensuring an appropriate split between revenue and capital expenditure; and
- reviewing operating expenditure for evidence of capital addition omissions.

#### Our findings

Early in the audit process, management explained that given the ongoing focus on the valuation of fixed assets by auditors. and the materiality and estimation uncertainty associated with valuations, the Council had elected to value 100% of assets in 2022/23, significantly enhancing the accuracy of information available to management for the yearend financials statements, but also increasing the level of work required by the Council's valuers. The Council employs its own valuers within the Property and Technical Services (PATS) team. During the final audit visit, we requested a sample of valuations to conduct our own testing, and selected a number to be reviewed by our valuation specialists.

We experienced a number of delays in obtaining the valuation certificates for the assets subject to testing. Key working papers that we would expect to be presented and considered by management as part of a robust valuation process were not available at the start of the audit. The Council has not routinely provided supporting working for its valuations in prior years but these should be available both to finance and to auditors to challenge and interrogate valuations.

**Recommendation 1:** Management should review its valuation arrangements to ensure that clear instructions are issued to valuation experts, including the detailed audit information requirements.

During testing we identified that PPP/PFI schools had not been previously revalued since 2017/18. The Council's impairment review of assets that had not been revalued in 2021/22 had omitted these assets from consideration.

The 2022/23 revaluation increased the carrying value of the schools by £53.6 million. Due to the impact of inflation over

the five years since the last valuation, we determined that only part of the increase (£15.1 million) related to 2022/23. We have therefore highlighted a £38.5 million prior period error within Appendix F. Similarly, a number of other schools that were not valued in 2021/22 were determined to have been materially misstated in the prior year financial statements (an error of £11.73 million – Appendix F).

One further prior year error was identified in relation to the statutory override that councils adopted in 2021/22 in relation to infrastructure assets. The council's Roads PPP had previously been excluded from this override and the gross cost and accumulated depreciation for PPP Roads was included in error. This resulted in a reclassification misstatement outlined in Appendix F.

[All prior year adjustments have been processed within the financial statements, subject to final audit checks of adjustments being correctly processed and disclosed].

Our testing identified a number of errors within valuations, including:

- Land values for the PFI/PPP assets had been recorded at a discounted rather than full value, resulting in an understatement of £6.781 million;
- Land values for sites in Barrhead had been undervalued, resulting in an understatement of £3.506 million;
- Land values for sites in Eastwood has been overvalued, resulting in an overstatement of land of £714,000; and
- Amenity land throughout the asset base had been valued at a developed rate, which contravenes the CIPFA Accounting Code of Practice, resulting in an overstatement of £9.404 million.

#### Our findings continued

While these values netted off to a value below our materiality level in 2022/23, the Council should ensure that valuations are Code-compliant.

**Recommendation 2:** The Council should ensure that the basis of valuations is in line with the Code of Accounting Practice.

#### Reinforced Autoclaves Aerated Concrete (RAAC)

The Council has followed decision tree guidance issued by the Department of Education as part of its assessment, and determined that none of it's schools have been impacted by the RAAC matter.

Management has made representations that none of the schools within East Renfrewshire have been impacted within the letter of representation that we require as part of our finalisation of the audit. We will continue to keep this matter under review up to and including our subsequent events procedures.

#### Common Good Assets

In May 2023, the Local Authority Accounting Scotland Accounts Advisory Committee (LASAAC) issued updated guidance on accounting for Common Good Assets. LASAAC note that there is a requirement to maintain asset registers for all Common Good assets under the Community Empowerment Act 2015. However, previous assessments by LASAAC have noted that problems may have arisen over time as a likely consequence of:

- the historic nature of the Common Good which may encompass assets which are more than 100 years old;
- the compound effect of successive local government reorganisations; and
- no requirement for local authorities in Scotland to maintain formal asset registers until 1994.

**Recommendation 3:** The Council should consider its arrangements for recording common good assets against the updated LASAAC guidance.

We have considered the Council's common good assets as part of our work. We applied a lower level of materiality (£250,000) due to the level of public interest in common good assets. No audit adjustments were required as a result of this work.



#### **Our conclusions**

- ► We have identified a number of material misstatements in the current and prior year valuation of property, plant and equipment in Appendix F, and we have identified 2 recommendations for future years.
- While there was no disagreement during the course of the audit over any accounting treatment, we did experience significant delays in obtaining appropriate audit evidence for valuations.

#### 4. Valuation of PFI/PPP Liabilities (Key audit matter)

#### What is the risk?

The value of PFI/PPP liabilities represent significant balances in the Council's financial statements with the Council holding 5 different contracts. Accounting for these contracts includes a number of complexities ensuring the financial models reflect any contract amendments and inflationary uplifts.

Within the 2022/23 financial statements, the Council holds £73.5 million in respect of PFI/PPP contract liabilities.

#### What did we do?

Our procedures included:

- reviewing the contractual agreements for each PFI/PPP asset and confirm any contract amendments have been appropriately reflected within the liability valuation;
- ensuring that that accounting models have been appropriately and accurately updated to reflect inflationary uplifts and actual unitary charge payments;
- testing accounting entries have been correctly processed in the financial statements;

- involving EY internal specialists to review and challenge the accounting models for each PFI/PPP contract; and
- reviewing financial statement disclosures to ensure commitments are appropriately disclosed.

#### Financial flexibilities

In March 2023, the Council elected to make use of the service concessions flexibility made available by the Cabinet Secretary in October 2020. Local authority Directors of Finance and COSLA liaised directly with the Scottish Government to clarify the practicalities of the flexibilities. The options in respect of flexibilities have been reported to Council throughout the year, as guidance has developed. As a result of the latest statutory guidance in respect of service contract concessions, the Council elected to extend its PPP contract debt repayment periods to reflect asset, rather than contract, lives.

We worked with the Council to ensure appropriate financial statement disclosures were in place with respect of planned and actual use of financial flexibilities.



#### [Our conclusions

- We engaged our specialists to support our procedures, recognising that the models had not been subject to detailed specialist review before.
- Based upon the audit procedures performed, we have concluded that PPP/PFI liabilities have been appropriately valued in accordance the CIPFA Code of Practice on Local Authority Accounting in the UK 2022-23 and IFRIC 12 Service Concession arrangements.

#### **Opening balances**

#### Audit reguirements

As 2022/23 is the first year of our audit appointment, we are required to complete additional procedures in line with Auditing standard ISA (UK) 510.

There is a possibility that we identify balances that we consider to be inappropriately recognised or valued incorrectly, in particular where we disagree with the basis for estimates and judgements made historically or the underlying accounting principles applied by management.

Our audit work focused on the following areas of judgement within these balances:

 agree the opening balance sheet position to the underlying financial records held by management;

- review the prior year working papers by the departing auditor to understand the procedures completed and if they need to be supplemented or followed up in any way;
- consider unusual material transactions posted by management in the first accounting periods of 2022/23, which may indicate correction of previous errors, and understand the basis for these transactions; and
- review post 31 March 2022 actual transaction data for estimates made at the previous balance sheet date to assess the reasonableness of estimates made.

### Our conclusions

We identified a number of key judgements and estimates within the prior year financial statements. This includes:

- ▶ the valuation of the Council's Property, Plant and Equipment (refer to pages 19-21)
- ► The valuation of PFI/PPP liabilities (refer to page 22)
- ► Cut off balances (refer to page 14).

As part of our testing, we identified a number of adjustments in relation to the prior year valuation of Property, Plant and Equipment which are included within Appendix F.

#### Valuation of pension assets and liabilities

#### Audit reguirements

The Council's net pension liability, measured as the sum of the long term payments due to members as they retire against the Council's share of the Strathclyde Pension Fund investments, is a material balance in the Council financial statements. At 31 March 2023 the unaudited financial statements disclosed a net asset of £160.46 million (2022: liability of £50 million).

Accounting for this scheme involves significant estimation and judgement, including financial and demographic assumptions. The Council engages an actuary to undertake the calculations on their behalf.

ISAs (UK) 500 and 540 require us to undertake procedures on the use of management experts and the assumptions underlying fair value estimates.

#### Our findings

Accounting standards place a limit on the amount of pension surplus that can be included as an asset on an organisation's balance sheet. A council cannot show an asset on its balance sheet relating to a defined benefit pension scheme which exceeds the economic value it is likely to derive from the pension scheme. The amount that can be included as an asset is therefore restricted to the surplus which can be returned to the company by way of refunds or reductions in future contributions. This restriction is known as the "asset ceiling". As part of our audit procedures, we requested that the Council obtain an asset ceiling report from their actuaries. Our actuarial specialists reviewed the asset ceiling report and were satisfied that it was materially correct. As a result, the value of the Council's pension asset reduced from £160.46 million to £16.22 million. This is disclosed as an adjusted audit difference in Appendix F



#### **Our conclusions**

- We engaged specialists to support our work on the reasonableness of the underlying assumptions used by the Council's actuary.
- We undertook procedures to ensure that the information supplied to the actuary in relation to the Council was complete and accurate and that our own estimate of the valuation based on those inputs was materially consistent with the actuarial reports.
- ➤ We considered the findings of the appointed auditor of the Strathclyde Pension Fund to obtain assurances over the information supplied to the actuary in relation to the Council, in particular in relation to the valuation of the Pension Fund assets at 31 March 2023 and we audited the accounting entries and disclosures made in the financial statements were consistent with the actuary's report.

#### Going concern

#### Audit reguirements

International Auditing Standard 570 Going Concern, as applied by Practice Note 10: Audit of financial statements of public sector bodies in the United Kingdom, requires auditors to undertake sufficient and appropriate audit procedures to consider whether there is a material uncertainty on going concern that requires reporting by management within the financial statements, and within the auditor's report.

Under ISA (UK) 570, we are required to undertake challenge of management's assessment of going concern, including testing of the adequacy of the supporting evidence we obtained. In light of the unprecedented nature of the ongoing impact of Covid-19, the cost of living crisis and inflationary pressures, we place increased focus on management's assertion regarding the going concern basis of preparation in the financial statements, and particularly the need to report on the impact of financial pressures on the Council and its financial sustainability.

Management's going concern assessment and associated disclosures cover the 12 month period following approval of the financial statements, to September 2024.

After completing its going concern assessment in line with the information and

support provided through earlier discussions in the audit process, the Council has concluded that there are no material uncertainties around its going concern status. We have outlined our consideration of the Council's financial position going forward in the financial sustainability section of this report. We considered this in conjunction with management's assessment on going concern, focusing on:

- The completeness of factors considered in management's going concern assessment.
- The completeness of disclosures in the financial statements in relation to going concern and future financial pressures and how savings challenges in the short and medium term will be addressed.



#### Our conclusions

We reviewed and challenged the going concern assessment provided by management. We verified the assessment to supporting information, including key reports to the Council and financial plans. We concur with management's assessment that there are no material uncertainties in relation to the going concern of the Council.

# ISA (UK) 315: Identifying and assessing the risks of material misstatement

#### Audit reguirements

As set out within our Annual Audit Plan, there has been a significant change to the auditing standard, ISA (UK) 315 and this impacted our 2022/23 audit approach and the procedures we needed to perform.

The standard drives our approach to consideration of the specific systems used to create the financial statements, including:

- Risk assessment.
- Understanding the Council's internal control arrangements.
- ► The identification of significant risks.
- ► How we address significant risks.

Key changes to our audit approach as a result of the implementation of ISA 315 were:

 A significant increase in audit work on the Council's use of IT in the systems of internal control across partner organisations.

- Increased importance of our understanding of the entity and environment, the applicable financial reporting framework, and system of internal control.
- A greater focus on professional scepticism including ensuring that audit approaches do not show bias to look for corroborative evidence or excluding contradictory evidence.
- We made enhanced inquiries of management and others within the Council who deal with fraud allegations, to determine whether they have knowledge of any actual, suspected or alleged fraud, including cases of fraud raised by employees or other parties.
- We held discussions with key members of the Council including in respect of the risks of fraud and considered the implications for the audit.



#### **Our conclusions**

- We identified 13 relevant IT systems and applications which contribute to the production of the Council's financial statements, with the majority of these systems and applications being hosted nationally.
- Our work did not identify any significant weaknesses in the Council's systems of internal control. We did however identify some areas for improvement in relation to user access controls and legacy systems which we will discuss with management, allowing them to implement amendments or additional controls.

# 4. Best Value and Wider Scope Audit

#### Introduction

In June 2021, Audit Scotland and the Accounts Commission published a revised Code of Audit Practice. This establishes the expectations for public sector auditors in Scotland for the term of the current appointment.

#### Risk assessment and approach

The Code sets out the four dimensions that comprise the wider scope audit for public sector in Scotland:

- ► Financial management.
- ► Financial sustainability.
- ▶ Vision, Leadership and Governance.
- The use of resources to improve outcomes.

We apply our professional judgement to risk assess and focus our work on each of the wider scope areas. In doing so, we draw upon conclusions expressed by other bodies including the Council's internal auditors and the Care Inspectorate, along with national reports and guidance from regulators and Audit Scotland. For each of the dimensions, we have applied a RAG rating, which represents our assessment on the adequacy of the Council's arrangements throughout the year, as well as the overall pace of improvement and future risk associated with each dimension.

#### **Best Value**

The Code explains the revised arrangements for the audit of Best Value. The Accounts Commission require auditors to assess and report on the Council's performance in meeting its Best Value and community planning duties.

The findings from our wider scope work have informed our assessment of Best Value in 2022/23. In addition, the Accounts Commission requested that we conduct a thematic review of leadership and strategic priorities, based on a work programme provided by Audit Scotland.

#### Exhibit 3: Our RAG ratings

Red	Our auditor judgements are RAG rated based on our assessment of the adequacy of the Council's arrangements throughout the year, as well as the overall pace of improvement and future risk associated with each area.	
Amber		
Green	This takes account of both external risks not within the Council's cor and internal risks which can be managed by the Council, as well as control and process observations made through our audit work.	

197

### **Financial Sustainability**



#### Our overall assessment: Red

As part of its scenario planning, the Council has identified significant budget gaps in the medium term, with an average savings gap of around £7.6 million forecast for each of the next 5 years but significant uncertainties remain. Financial flexibilities have allowed the Council to establish a service concessions reserve to support the delivery of savings but there is a need to formally agree an updated medium term financial plan that demonstrates how Council priorities will be achieved.

# The context for financial sustainability within the Council sector

Scotland's public services are facing unprecedented challenges. In May 2023, the Scottish Fiscal commission published their report on Scotland's Economic and Fiscal Forecasts which showed that forecast spending could exceed funding by 2% (£1 billion) in 2024/25, rising to 4% (£1.9 billion).

The Accounts Commission publishes an annual report on the financial performance of Councils. Councils: Financial Analysis 2021/22 (April 2023). The report highlights the significant pressures impacting the sector including:

- The rising demand associated with an ageing population with increasingly complex health and social care needs.
- A workforce under extreme pressure facing continuing recruitment and retention challenges, including staff turnover rates of around 30%.
- Weakening financial position, with almost half of Councils holding contingency reserves of less than one per cent of the net cost of services.
- A funding gap of £124 million in 2022/23 alone, with Councils expected to draw upon reserves to fund around 14% of the gap.

In June 2023, the Convention of Scottish Local Authorities (CoSLA) and the Scottish Government agreed a new Partnership Agreement (known as the "Verity House Agreement") to develop a more collaborative approach to delivering three shared priorities:

- Tackling poverty;
- Just transition to net zero; and
- Sustainable public services.

The agreement is a high level statement of intent, recognising that significant activity is underway to support each priority, and there are potential programmes of joint work. It commits that by the end of September 2023:

- Improved engagement on budgetary matters will be well underway with councils, in preparation for the Scottish Budget in December 2023;
- A Fiscal Framework will be concluded between Scottish Government and Local Government, of which regular budget engagement will be a key part.
- A shared programme of activity underneath each of the three priorities, which will focus on the period between now and the next Scottish Council Elections in 2027.

Further work is planned by end October 2023 to create more freedom and flexibility for Councils to address the priorities in a way that meets local needs.

#### The Council has highlighted that East Renfrewshire residents will be disproportionately impacted by proposed changes to council tax rates

In July 2023, the Scottish Government and CoSLA launched a joint consultation on potential changes to the council tax system that would result in those in the highest value properties asked to contribute more. While this will impacts 25% of properties across Scotland, in East Renfrewshire the impact is higher. Around 57% (23,000 households), would be required to make higher contributions, in part due to the high proportion of new build properties in the area. These properties are largely banded from E to H, whereas similar older properties, which have not been revalued since 1991 and may have a higher market value, may be banded C or D.

#### The Council paused plans to reintroduce multi-year budgets as a result of the significant financial uncertainties facing Scottish Local Government

Prior to the impact of the pandemic, the Council had adopted a three year budget approach for the financial years 2018/19 and 2019/20. The Council anticipated that multi-year budgets would be resumed in March 2023, but the lack of detailed information on likely local government financial settlements, coupled with ongoing uncertainties such as inflationary pressures, meant that this was not pursued.

The Council continues to update its medium term financial plan and three year budget, driven by scenario planning, are prepared for members' consideration and a high level budget for the years 2024/25 and 2025/26 is included in the Outcome Delivery Plan. The Council's saving plans for the next three years were also informed by public consultation on savings options for 2023-2026. It is hoped that the work emerging from the Verity House Agreement will provide sufficient forecasting information to allow multi-year budgets from 2024/25 and beyond.

The Council has considered outline 3 year departmental budgets within each Outcome Delivery Plan and in March 2023, the Council also considered an Outline Revenue Financial Plan for the period 2023-2029. This outlined the significant demographic demand pressures facing the Council as a result of significant inward migration and an ageing population. The population of East Renfrewshire Council is projected to rise by 13.5% in the period to 2043, against a projected rise for the whole of Scotland at just 2.5%.

The Council has highlighted that the "floors" mechanism used to allocate Scottish Government funding disproportionately impacts councils with increasing populations. The Council's grant settlement reduced by £3.5 million in 2023/24 to support councils with falling populations from a rapid decrease in budget.

The Outline Revenue Plan estimates that if the annual grant remains broadly flat in cash terms, an average savings gap of around £7.6 million is forecast for each of the next 5 years. A Budget Strategy Group is in place to develop plans for the 2024/25 budget and beyond. The Plan also notes that all of the Council's revenue and capital expenditure will need to be reviewed in light of the requirement to achieve net zero greenhouse gas emissions by 2045. This will require review and reprioritisation of significant investment decisions. The draft "get to zero" action plan is currently subject to consultation but expected to be adopted during 2023/24.

**Recommendation 4:** The Council needs to further develop a realistic and costed medium term financial plan that supports the delivery of strategic objectives.

#### The Council has set aside funds to support the delivery of the Digital Transformation Strategy

The Council has a Digital Transformation Strategy in place, supported by an annual budget drawn from the Council's modernisation earmarked reserve, alongside recharges to capital, revenue funding and other reserves. The underspend in 2022/23 allowed the Council to transfer £2.1 million to support the transformation programme to prioritise savings and improvements in services.

The financial forecast notes that the modernisation reserve is at risk of being depleted, and that in the future the programme may have to be funded using top-slicing from departmental revenue budgets.

#### The Council's usable reserve balances increased overall in 2022/23

As Exhibit 4 highlights, in 2022/23 the Council's usable reserves increased by £5.8 million as a result of the Council's decision to take advantage of the fiscal flexibilities available to local government since October 2020. In March 2023, the Council approved the restructuring of the liability held in the Council's Balance sheet for its five PFI/PPP service concession arrangements over the lives of the assets instead of the lives of the contracts, in line with the finance circular 10/2022.

This resulted in a one-off benefit of £14.8 million to the reserves position, and the creation of a specific service concessions reserve to manage future budget gap pressures. Without this application, General Fund reserves would have fallen by £9 million in 2022/23 as a result of the use of earmarked balances, including Covid-19 grants (£4.7 million) and the planned use of the General Reserve (£5.3 million).



# **Exhibit 4:** Reserves balances increased by £5.8 million during 2022/23 as a result of the application of service concession financial flexibilities

#### The Council's General Reserve balances fell in 2022/23 but remain in the Council's accepted range.

The Council's General Reserve fell to £6.5 million at 31 March 2023, representing 2.3% of annual budgeted net revenue expenditure (2021/22: 4.4%). The Council's target, set within the Reserves Policy, is to ideally hold 4% of the revenue budget as a general reserve, with a minimum level of around 2%. The Local Authority Accounting Panel (LAAP) Bulletin 99 on Reserves and Balances notes that "it is not normally prudent for reserves to be deployed to finance recurrent expenditure."

The Council's 2023/24 budget was set in March 2023 and identified a budget gap of £18.1 million. Exhibit 5 highlights that the Council proposes to bridge £10.2 million of the gap by drawing upon the service concession reserve. The General Fund balance at 31 March 2024 is currently projected to remain at £6.5 million. Historically, underspends have been used to replenish the General Fund balance.

We note that the Reserves Policy has not been updated since February 2021, and

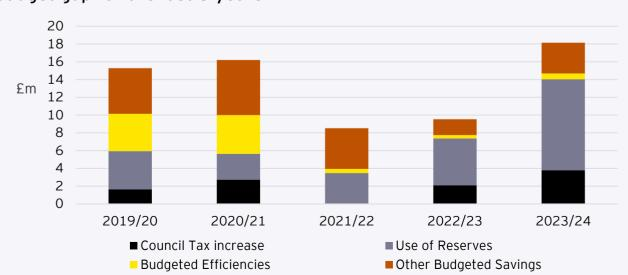
may not, therefore, fully reflect the level of risk and uncertainty facing the Council in the short to medium term.

**Recommendation 5:** The Council should review the Reserves Policy to ensure it fully reflects its current risks and priorities.

#### The Council has identified savings of £4.74 million to be delivered in 2023/24

As Exhibit 5 outlines, the Council has been able to deliver significant savings over the last 5 years to balance the budget gap. Saving options were the subject of public consultation in Autumn 2022 and remain under consideration by the Budget Strategy Group. Savings of £4.74 million are planned to be delivered in 2023/24, with indicative savings approved for 2024/25 totalling £2.03 million.

Planned savings have been identified across all services and include staff reductions in Environment, Revenues and Benefits, ICT, HR/Payroll and Strategic Services. The Council has also required to make reductions in services, including within Education, such as behavioural support and support for quality. The Council has created an earmarked reserve of £1.5 million to meet the costs of workforce restructure.



# **Exhibit 5:** The Council has used savings of over £30 million to meet the budget gap for the last 5 years

201

### **Financial Management**

#### Our overall assessment: Amber

The Council recorded a surplus in 2022/23 of £11.1 million, reflecting an underspend of £5.6 million against service delivery and movements in earmarked reserves, including the use of financial flexibilities to create a new service concessions reserve of £14.8 million. In 2022/23 the Council also elected to draw upon £5.25 million from General Reserves to balance the financial position.

We noted that the Council's Chief Auditor has drawn attention to two areas of non-compliance with contract standing orders within the Annual Governance Statement.

#### Financial Outturn

The Council recorded a surplus of £11.1 million in 2022/23, after transferring £1 million to the Repairs and Renewals Fund.

The outturn reflected £5.6 million service underspends relating to:

- improved income, including interest earned on temporary investment balances and higher Council Tax collection as a result of new-build completions of £2.2 million;
- a lower than planned spend in relation to redundancies and other contingencies of £1.2 million;
- lower teaching costs following industrial action of £1 million; and
- underspends as a result of staff vacancies and contract savings of £1.2 million.

The remaining surplus (£6.5 million) related to movements in earmarked balances, including a £14.8 million reserve as a result of the use of financial flexibilities, offset by the Council's budget decision to draw upon £5.25 million from General Reserves to balance the 2022/23 financial position. Most of the surplus has been allocated to earmarked reserves to address future known cost pressures.

# As in prior years, the outturn was significantly better than forecast throughout the financial year

The 2022/23 financial outturn continues a trend of significant underspends noted in previous years. In 2021/22, the external auditors recommended improvements to budgeting and forecast reporting arrangements.

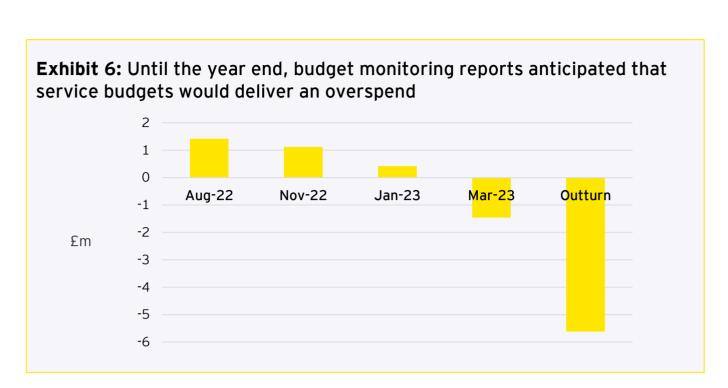
The Cabinet receives budget monitoring reports throughout the financial year. Exhibit 6 highlights that forecasting for most of the year projected an overspend against service budgets.

While there were unexpected one-off movements, the estimates included within budget forecasting continued to be prudent rather than realistic. The underspend also reflects decisions made to constrain expenditure and specific actions undertaken by services to identify savings to offset cost pressures, such as the higher than expected teachers pay award.

Budget monitoring reports are critical for members, including the Budget Strategy Group, to make decisions about the prioritisation of resources.

**Recommendation 6:** The Council should review budget monitoring processes to increase the accuracy of forecasts throughout the year.





#### The Council reported that it delivered 99% of the planned value of General Fund and Housing capital programmes

In recent years, councils across Scotland have noted the impact of the pandemic and the war in Ukraine on the delivery of capital programmes. The financial statements report that capital investment in the General Fund and the Housing Revenue Account totalled £46 million, representing 99.3% of the budget for the year. We do, however, note that there have been variations within the planned programme. In a number of cases the tenders returned for have exceeded the approved budget and are therefore subject to review. These include:

- St Mark's Primary School Car Park;
- Isobel Mair External Classroom; and
- ► Crookfur Primary School Extension.

The cost of other projects, such as the Mearns Castle High School Sports Facility and Eastwood High School sports centre changing rooms and disabled toilets have increased.

#### The Council concluded that its internal control arrangements remain effective but noted areas of non-compliance with the contract standing orders

Within the Annual Governance Statement, the Council has concluded that they have obtained assurance that the system of internal control was operating effectively during the year.

The Governance Statement does, however, highlight that the Chief Internal Auditor has reported two areas of non-compliance with the contract standing orders within the Housing Service.

The Council uses the Governance Statement to explain the actions that will be taken in response to weaknesses, and reports on the progress against actions agreed in prior years.

Through our audit of the financial statements, we consider the design and implementation of key controls related to areas of significant risk to the financial statements. This work has included documenting the key internal financial controls and performing walkthroughs to ensure controls are implemented as designed.

East Renfrewshire Council Annual Audit Report 2022/23 33

203

We undertook an assessment of the financial control environment as part of our planning work, and updated our understanding as part of the year end audit. Following the revisions to the ISA (UK) 315, our audit methodology included a greater focus on the use of IT in the system of internal control. Our work did not identify any significant weaknesses in the systems of internal control relevant to the preparation of the Council's financial statements, although we note in Section 3 that areas for improvement will be discussed with management.

We did, however, note that the Chief Internal Auditor's annual report drew attention to ongoing work in relation to the Council's payroll system.

## Capacity and capability of the finance team

As this is the first year of our annual audit work, we considered the strength and depth of the finance team, including the arrangements in place for workforce and succession planning.

The Council's strategic planning processes have identified a weakness in relation to the impact of retirals and the corresponding loss of experience and organisational knowledge. We are satisfied that the Council adheres to the principles laid out within CIPFA's Statement on the role of the Chief Financial Officer in Local Government. However, while the Council has an experienced finance team, there is a risk of key person dependency. Within Section 3, we refer to the need to update and review the Accountancy Team's arrangements in relation to the review and update of the financial statements against good practice guidance, and to review and challenge valuation assumptions.

A strong finance function is essential to navigate the period of the next Medium Term Financial Plan, and to meet the requirements of the CIPFA Financial Management Code.

**Recommendation 7:** The Council should ensure that the Accountancy Team is sufficiently resourced to reduce key person dependency and meet ongoing training requirements. 204

### Vision, Leadership and Governance

#### Our overall assessment: Amber

The Council has recently approved the first step in updating its Vision for the Future and reports clearly on its contribution to deliver the strategic priorities within the Community Plan.

Governance arrangements are established and worked well throughout 2022/23. However, we note that the Council's internal audit team is insufficiently staffed to deliver the 2023/24 plan.

#### The Council has approved an updated Vision for the Future and continues to demonstrate its contribution to the Community Plan

In June 2023, the Council approved a revised Vision for the Future, representing the first key step in refreshing the long term strategic planning framework.

It has drawn upon stakeholder engagement and work with partners to refine and refresh the vision for the next 10 to 15 years and has identified three clear priority themes:

- ► Children and Young People
- ► Communities and Place; and
- Promoting wellbeing and supporting the vulnerable.

Further work is underway to develop the outcomes that underpin the refreshed framework, with a three year plan expected to be in place by Autumn 2024.

The Council uses the annual refresh of the rolling three year Outcome Delivery Plan to demonstrate its contribution to the Strategic Priorities within the Community Plan. Our work on the Best Value Thematic Review for 2022/23 noted that there is a need to align long term financial and capital planning to key priorities, including climate change ambitions.

#### The Annual Governance Statement demonstrates that it has the key requirements for good governance in place

The key aspects of the Council's governance arrangements are required to be disclosed in the Annual Governance Statement within the financial statements. We reviewed the governance statement against the requirements outlined in the CIPFA framework for *Delivering Good Governance in Local Government*, and against our understanding of the Council's arrangements in the period to 31 March 2023.

The Local Authority Accounting (Scotland) Regulations 2014 require that a review is undertaken, at least once in each financial year, of the effectiveness of the system of internal control. The Council's Chief Financial Officer has concluded that reasonable and objective assurance can be taken that any risks impacting on the achievement of our strategic outcomes were identified, and appropriate actions were taken for the year to 31 March 2023.

Her assessment is based on Statements of Assurance from Directors and Chief Executives within the Council and Culture and Leisure Trust. The only exception raised related to the Certificate of Assurance from the Director of Environment which noted a breach in Contract Standing Orders in relation to the award of an External Wall Insultation and Roof Insulation. The certificate also noted an internal audit is underway in relation to the contract award for the building of social housing.

We note that this internal audit has not yet concluded as a result of a delay in management responses to the draft report. We will therefore continue to consider the implications of this work in 2023/24.

#### The Council's Internal Audit team is insufficiently staffed to deliver the annual audit plan

Throughout the year, we noted an acute resource constraint within the Council's internal audit team. The Chief Auditor has referred to vacancies within the team and the impact on the delivery of the internal audit plan in both 2021/22 and 2022/23. The Plan for 2023/24 notes that delivery assumes that the two current vacancies would be filled in the first quarter of the year. This has not been possible and we therefore consider that delivery of the plan in full is at risk.

The Council does not have a counterfraud team in place, although some elements are addressed by the Revenue and Benefits team. Any whistleblowing or fraud allegations are therefore investigated by the internal audit team. The current level of vacancies therefore places the Council's ability to respond to any allegations at risk.

**Recommendation 8**: There is an urgent need to respond to the current level of vacancies within the Council's internal audit team.

#### The Audit and Scrutiny Committee should self-assess it's arrangements against updated good practice guidance

In October 2022, CIPFA updated its guidance on good practice for local authority audit committees. At East Renfrewshire Council, the role of the audit committee is fulfilled by the Audit and Scrutiny Committee.

While the Committee generally meets the requirements within the guidance, there has been no formal self-assessment arrangements against the CIPFA guidance which may identify improvements. For example, we note that the good practice guidance suggests separating the roles of the audit committee and scrutiny function.

In our view, a self-assessment would help to support the governance framework outlined within the Annual Governance Statement.

**Recommendation 9:** The Audit and Scrutiny Committee should review its arrangements against updated good practice guidance.

#### The Council has established good arrangements to respond to the National Fraud Initiative, but whistleblowing arrangements should be improved

The National Fraud Initiative (NFI) programme is a counter-fraud exercise coordinated by Audit Scotland and overseen by the Cabinet Office to identify fraud and error. The annual exercise produces data matches by comparing information held on public bodies' systems to identify potential fraud or error. Audit Scotland's co-ordinator notes that East Renfrewshire Council are one of the better performing Council's in Scotland in terms of the follow up and response to matches.

The Audit and Scrutiny Committee consider an annual report on the Council's Fraud Response. We note that the Council's Anti-Fraud, Bribery and Theft Strategy (2019) was being reviewed to ensure that it continues to meet the need of the Council and the level of current and emerging fraud risks.

### Use of resources

#### Our overall assessment: Green

The Council has a well-developed approach in place to monitor and report on key areas of performance, and was able to demonstrate key areas of improvement in 2022/23 within both service performance and in responding to the Strategic Outcomes within the Community Plan. The Council continues to monitor a range of strategic risks, including the impact of the financial position and ongoing threat of cyber attacks on the public sector. The Council has set a target to achieve net zero emissions by 2045 but acknowledges that the significant investment required is unlikely to be affordable.

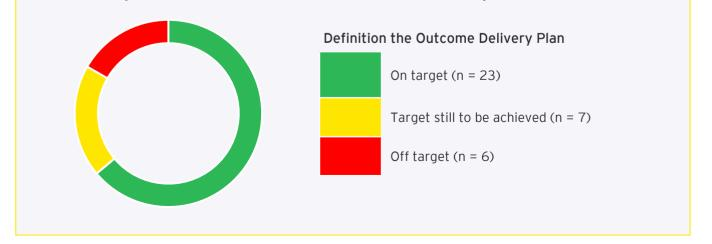
#### The Council regularly reports on its performance, including progress against the Community Plan and Fairer East Ren

A comprehensive Performance Framework is in place to report on performance against the Council's Strategic Outcomes. The annually-refreshed Outcome Delivery Plan provides a direct link to the priorities within the Community Plan.

The Council considers a strategic performance report against each of the Strategic Outcomes agrees within the Outcome Delivery Plan. This includes an assessment of performance against targets, along with trend information and a description from the service including, where necessary, reasons for slippage against targets. This includes an assessment of performance against targets, along with trend information and a description from the service including, where necessary, reasons for slippage against targets. Exhibit 7 highlights that in 2022/23, the Council assessed progress as "Green" for 64% of the indicators where targets were set within the Outcome Delivery Plan. Key achievements include:

- The completion of 132 affordable housing units;
- Improvements in the rate of recycling at 58.1% (against the national average of 42.7%); and
- The percentage of people over age 65 who continue to live in housing (96.6%).

**Exhibit 7:** The Council reported that it delivered 64% of targets against the Strategic Outcomes within the Outcome Delivery Plan in 2022/23



#### The Council reports on performance against the 5 Community Planning Strategic Outcomes

Exhibit 8 highlights that East Renfrewshire's performance is in line with or exceeds national averages for over 75% of the indicators that it set for 2022/23.

Areas that significantly exceed the national average performance include:

- Life expectancy for male and females (79.5 years and 83.8 year respectively);
- The rate of child poverty. This increased to 14.4% from 12.8%, but remains the lowest in Scotland; and
- School leavers in a positive destination (96.6% against the Scottish average of 95.7%); and
- The number of crimes per 10,000 population (227, compared to the national average of 524).

Areas where performance is below the national average include:

 The older age dependency ratio (the ratio of people age 75+ to the working age population is 16.3%; and  The children and young person dependency ratio is 34.3%, much higher than the national average.

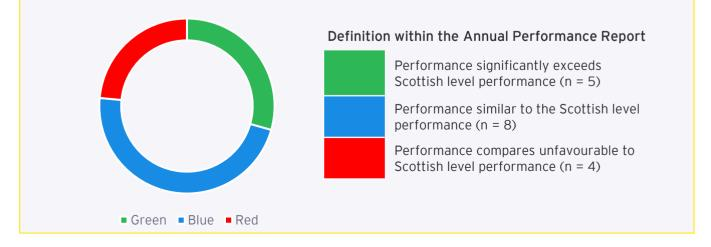
These outcomes reflect the demographic pressures that impact East Renfrewshire Council.

# The Council has highlighted significant and ongoing financial risks within its risk registers

The Audit and Scrutiny Committee receives a biannual update on the key strategic risks facing the Council, which are linked to the Council's strategic objectives. Eleven risks are scored as at the highest rating available, including four which were uprated in the most recent assessment:

- Significant pressures and lack of service capacity impact on service delivery and quality standards;
- Reduced central government funding and new grant conditions leading to failure to support the current level of service provision;
- Loss of data or interruption to service due to cyber attack;
- The delivery of major works capital programmes.

**Exhibit 8:** East Renfrewshire's performance was in line with or exceeded Scottish averages for 75% of outcomes in 2022/23



© Ernst & Young LLP 2023

# The Council has highlighted that the public sector faces increased risk of a cyber attack

There continues to be a significant risk of cyber attacks to public bodies. A number of recent incidents have demonstrated the significant impact that a cyber attack can have on both the finances and operation of an organisation. In 2022/23, Audit Scotland has asked us to consider risks related to cyber security at audited bodies.

East Renfrewshire Council continues to assess and monitor the risk presented from cyber attacks. The Council's Information Security and Digital Risk Officer provides updated guidance, policies and risk assessments across a range of cyber and information security topics including the management of information on personal devices, and the need to use strong passwords. The Council has also run campaigns to check individual users' response to potential phishing emails. This has supported the targeting of further individualised training and support.

The Council participates in a wider UK programme to identify and prevent phishing attacks on the public sector by asking staff to forward suspicious emails to scam@netcraft.com as well as internal information security contacts. This results in suspicious content being addressed and blocked across the public sector.

The Council also participates in:

the national cyber security centre (NCSC) Active Cyber defence programme which provides tools and services which seek to reduce the harm from cyber-attacks and protect against a range of security threats; and the Scottish Local Authority Security Group (SLAISG) Scotland's WARP (warning, advice and reporting point) which facilitates the sharing of advice, best practice and potential cyber threat and attacks across the public sector.

The Council's server and desktop estate is monitored for vulnerabilities and out of date software by an externally-managed cyber security operations centre (CSOC).

#### The Council has set an ambitious target to become net zero by 2045 but does not yet have a realistic plan in place to deliver

Scotland has set a legally binding target of becoming net zero by 2045, and has interim targets including a 75% reduction in greenhouse gas emissions by 2030. Audit Scotland has asked for specific audit work to be conducted in 2022/23 on the arrangements in place to respond to climate change, as part of a developing programme of work.

East Renfrewshire Council declared a climate emergency in 2021 and has set a target within its "Get to Zero" strategy to achieve net zero carbon emissions by 2045, with interim targets for 75% by 2030 and 90% by 2040.

The draft Get to Zero Action Plan was presented to Cabinet in May 2023, and will now be subject to public consultation. Progress to date is on the Council's website, and on the Sustainable Scotland Network. The public reporting includes details of the Council's governance arrangements. On an annual basis, progress is reported to the Cabinet as the main decision-making body, and therefore accountable for the strategic direction of the Council. The Council has a Climate Change Senior Officer Working Group in place to support the implementation of the Action Plan. In June 2022, the Council published its guidance on the implementation of Climate Change Impact Assessments (CCIAs) to ensure that each decision taken at committee now evidence the carbon impact of a proposal or understanding its potential impact on the council's net-zero objectives.

210

In 2022/23, the Council reported on greenhouse gas emissions within its financial statements for the first time.

The reporting notes that in order to meet the 2045 target, the Council needs to reduce its operational emissions to zero. This suggests a reduction of 870 tCO2e is needed in each of the 25 years until the target. Excluding waste management emissions, which are likely to remain quite stable as a result of the long-term contract, emissions have only reduced by around 150 tCO2e since 2019/20.

Based on the current trajectory, the Council is therefore expected to miss its targets without taking additional action. While we note that the Get to Zero action plan will provide a path to reduce emissions, the financial environment facing councils means that the significant investment required is unlikely to be affordable (refer to **Recommendation 4**).

### **Best Value**

In our view, the Council's performance management and financial reporting arrangements allow the Council to demonstrate the achievement of Best Value. Our thematic review concluded that there is a vision in place and that longer term strategic planning is based on community engagement and is aligned with community planning partners. Within the thematic review and our wider scope work we do, however, note that there is a need to further develop the Medium Term Financial Plan, Capital Investment Strategy, Capital Plan and Workforce Strategy to clearly demonstrate how key priorities will be delivered, including the Council's longer-term climate ambitions.

#### Thematic review

Under the Code of Audit Practice June 2021, we perform an annual programme of work in relation to Best Value and wider scope responsibilities. This work includes reviews based on annual thematic Best Value topics prescribed by the Accounts Commission (the Commission).

For 2022/23, the Commission directed auditors to report on the effectiveness of the leadership of the development of strategic priorities. Our key conclusions against the work programme set by the Commission are outlined in Exhibit 9.

#### Basis for our assessment

As auditor to the Council, we are required to comment on how effectively, in our view, the Council demonstrates that it meets its Best Value responsibilities.

In forming this judgement, we draw upon the thematic Best Value work and our wider planning work, alongside the work conducted to support our wider scope responsibilities, and specifically:

- Documentation review and fieldwork interviews with senior officers;
- Our consideration of the Council's financial planning processes including the most recent Medium Term Financial Plan and budget monitoring reports;

- Governance arrangements, including monitoring reports on the use of resources and scrutiny arrangements;
- Our assessment of performance reporting to the Council; and
- ► The Council's revised Vision for the Future and Outcome Delivery Plan.

#### The Council can demonstrate that it has the key elements needed to deliver Best Value in place

The Council has reviewed and updated its longer term strategic planning based on engagement with communities and partnership working with key stakeholders. Further work is underway to refresh the frameworks that will support delivery. including a review of current community planning structures and plans. There is a need to further develop the Medium Term Financial Plan, Capital Investment Strategy, Capital Plan and Workforce Strategy to clearly demonstrate how key priorities will be delivered. There is a particular need to quantify the cost gap in relation to delivering net zero targets for 2045 to inform funding and prioritisation discussions.

It has a well-developed Performance Framework in place and we noted evidence of effective scrutiny arrangements throughout the year. We do, however, note that the Council's financial position is increasingly challenging.

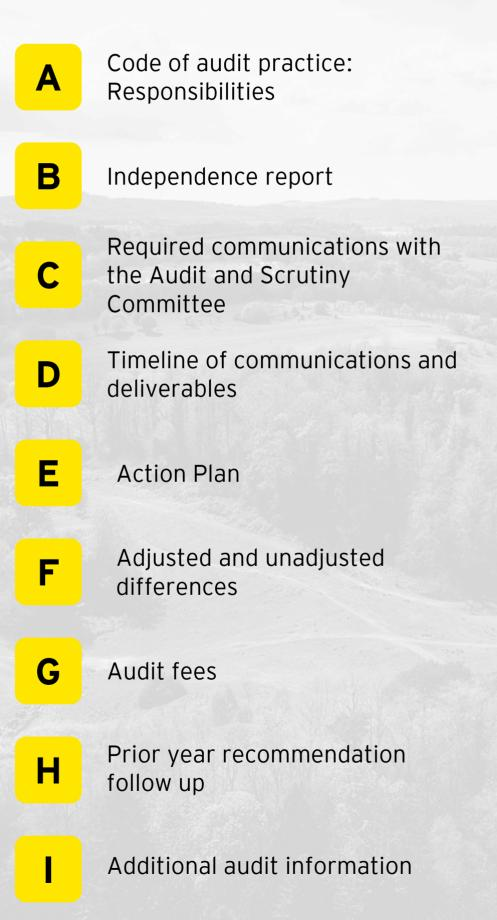
#### **Exhibit 9:** The key findings from our Best Value Thematic Review

- The Council has a long term planning framework in place with the Community Planning Partnership that ensures that the vision and strategic priorities are aligned across partners. The Council recently approved a revised Vision for the Future, representing the first key step in refreshing the long term strategic planning framework.
- It has drawn upon stakeholder engagement and work with partners to refine and refresh the vision for the next 10 to 15 years and has identified three clear priority themes: Children and Young People; Communities and Place and Promoting wellbeing and supporting the vulnerable.
- The Council can demonstrate "golden thread" alignment between the current strategic priorities within the Community Plan and it's planning framework. Further work is underway to develop the outcomes that underpin the refreshed framework. the Council began a programme of stakeholder engagement to inform it's Vision for the Future.
- The Council demonstrates its understanding of it's communities and engagement with a range of equalities groups. It has invested in data analysis tools to ensure that it builds a deeper understanding of communities and potential vulnerabilities over time, allowing services and support to be targeted at a much more localised level.
- The Council has undergone a period of significant change in both the officer leadership team and elected members. It has taken steps to ensure that respective roles and strategic priorities, and their rationale, are well-understood.

#### Our recommendations

- The Council should ensure that it has fully costed the investment plans necessary to deliver net zero by 2045.
- The Council needs to further develop a realistic and costed medium term financial plan that supports the delivery of strategic objectives.
- The Council needs to re-establish organisation-wide arrangements for the selfevaluation of services.

## Appendices



### A

### Code of audit practice: Responsibilities

#### Audited body responsibilities

Audited bodies have the primary responsibility for ensuring the proper financial stewardship of public funds, compliance with relevant legislation and establishing effective arrangements for governance, propriety and regularity that enable them to successfully deliver their objectives. The features of proper financial stewardship include the following:

#### Corporate governance

Each body, through its chief executive or accountable officer, is responsible for establishing arrangements to ensure the proper conduct of its affairs including the legality of activities and transactions, and for monitoring the adequacy and effectiveness of these arrangements. Audited bodies should involve those charged with governance (including audit committees or equivalent) in monitoring these arrangements.

## Financial statements and related reports

Audited bodies must prepare annual accounts comprising financial statements and other related reports. They have responsibility for:

- Preparing financial statements which give a true and fair view of their financial position and their expenditure and income, in accordance with the applicable financial reporting framework and relevant legislation.
- Maintaining accounting records and working papers that have been prepared to an acceptable professional standard and that support their accounts and related reports disclosures.
- Ensuring the regularity of transactions, by putting in place systems of internal control to ensure that they are in accordance with the appropriate authority.

- Preparing and publishing, along with their financial statements, related reports such as an annual governance statement, management commentary (or equivalent) and a remuneration report in accordance with prescribed requirements.
- Ensuring that the management commentary (or equivalent) is fair, balanced and understandable.

It is the responsibility of management of an audited body, with the oversight of those charged with governance, to communicate relevant information to users about the entity and its financial performance, including providing adequate disclosures in accordance with the applicable financial reporting framework. The relevant information should be communicated clearly and concisely.

Audited bodies are responsible for developing and implementing effective systems of internal control as well as financial, operational and compliance controls. These systems should support the achievement of their objectives and safeguard and secure value for money from the public funds at their disposal. They are also responsible for establishing effective and appropriate internal audit and risk-management functions.

### Standards of conduct for prevention and detection of fraud and error

Audited bodies are responsible for establishing arrangements for the prevention and detection of fraud, error and irregularities, bribery and corruption and to ensure that their affairs are managed in accordance with proper standards of conduct by putting proper arrangements in place.

## Code of audit practice: Responsibilities (cont.)

#### Maintaining a sound financial position

Audited bodies are responsible for putting in place proper arrangements to ensure that their financial position is soundly based having regard to:

- Such financial monitoring and reporting arrangements as may be specified.
- Compliance with any statutory financial requirements and achievement of financial targets.
- Balances and reserves, including strategies about levels and their future use.
- ► How they Report to deal with uncertainty in the medium and longer term.
- The impact of reporting future policies and foreseeable developments on their financial position.

## Responsibilities for best value, community reporting and performance

Local government bodies have a duty to make arrangements to secure best value. best value is defined as continuous improvement in the performance of the body's functions. In securing best value, the local government body is required to maintain an appropriate balance among:

- The quality of its performance of its functions.
- The cost to the body of that performance.
- The cost to persons of any service provided by it for them on a wholly or partly rechargeable basis.

In maintaining that balance, the local government body shall have regard to:

- ► Efficiency.
- Effectiveness.
- Economy.
- The need to meet the equal opportunity requirements.

The local government body shall discharge its duties under this section in a way which contributes to the achievement of sustainable development.

In measuring the improvement of the performance of a local government body's functions for the purposes of this section, regard shall be had to the extent to which the outcomes of that performance have improved.

The Scottish Government's Statutory Guidance on best value (2020) requires bodies to demonstrate that they are delivering best value in respect of seven themes:

- 1. Vision and leadership
- 2. Governance and accountability
- 3. Effective use of resources
- 4. Partnerships and collaborative working
- 5. Working with communities
- 6. Sustainability
- 7. Fairness and equality

The Community Empowerment (Scotland) Act 2015 is designed to help empower community bodies through the ownership or control of land and buildings, and by strengthening their voices in decisions about public services.

Specified audited bodies are required to prepare and publish performance information in accordance with Directions issued by the Accounts Commission.

### Code of audit practice: Responsibilities (cont.)

#### Internal audit

Public sector bodies are required to establish an internal audit function as a support to management in maintaining effective systems of control and performance. With the exception of less complex public bodies the internal audit programme of work is expected to comply with the Public Sector Internal Audit Standards.

Internal audit and external audit have differing roles and responsibilities. External auditors may seek to rely on the work of internal audit as appropriate.

#### Appointed auditors' responsibilities

Appointed auditors' statutory duties for local government bodies are contained within Part VII of the Local Government (Scotland) Act 1973, as amended.

These are to:

- Audit the accounts and place a certificate (i.e., an independent auditor's report) on the accounts stating that the audit has been conducted in accordance with Part VII of the Act.
- Satisfy themselves, by examination of the accounts and otherwise, that:
  - The accounts have been prepared in accordance with all applicable statutory requirements.
  - Proper accounting practices have been observed in the preparation of the accounts.
- The body has made proper arrangements for securing best value and is complying with its community reporting duties.
- Hear any objection to the financial statements lodged by an interested person.

Appointed auditors should also be familiar with the statutory reporting responsibilities in section 102 of the Local Government (Scotland) Act 1973, including those relating to the audit of the accounts of a local government body.

### Independence report

#### Introduction

The FRC Ethical Standard and ISA (UK) 260 'Communication of audit matters with those charged with governance', requires us to communicate with you on a timely basis on all significant facts and matters that bear upon our integrity, objectivity and independence. The Ethical Standard, as revised in December 2019, requires that we communicate formally both at the reporting stage and at the conclusion of the audit, as well as during the course of the audit if appropriate. The aim is to ensure full and fair disclosure by us to those charged with your governance on matters in which you have an interest.

During the course of the audit, we are required to communicate with you whenever any significant judgements are made about threats to objectivity and independence and the appropriateness of safeguards put in place, for example, when accepting an engagement to provide nonaudit services.

We ensure that the total amount of fees that EY charged to you for the provision of services during the period, analysed in appropriate categories, are disclosed.

#### **Required Communications**

#### Planning Stage

- The principal threats, if any, to objectivity and independence identified by EY including consideration of all relationships between you, your directors and us.
- The safeguards adopted and the reasons why they are considered to be effective, including any Engagement Quality review.
- The overall assessment of threats and safeguards.
- Information about the general policies and process within EY to maintain objectivity and independence.

#### **Final Stage**

- To allow you to assess the integrity. objectivity and independence of the firm and each covered person, we are required to provide a written disclosure of relationships (including the provision of non-audit services) that may bear on our integrity, objectivity and independence. This is required to have regard to relationships with the entity, its directors and senior management. and its connected parties and the threats to integrity or objectivity, including those that could compromise independence that these create. We are also required to disclose any safeguards that we have put in place and why they address such threats, together with any other information necessary to enable our objectivity and independence to be assessed.
- Details of non-audit/additional services provided and the fees charged in relation thereto.
- Written confirmation that the firm and each covered person is independent and, if applicable, that any non-EY firms used in the group audit or external experts used have confirmed their independence to us.
- Details of all breaches of the IESBA Code of Ethics, the FRC Ethical Standard and professional standards, and of any safeguards applied and actions taken by EY to address any threats to independence.
- Details of any inconsistencies between FRC Ethical Standard and your policy for the supply of non-audit services by EY and any apparent breach of that policy.
- An opportunity to discuss auditor independence issues.

We confirm that we have undertaken client and engagement continuance procedures, including our assessment of our independence to act as your external auditor. We have identified no relationships that impact the audit of East Renfrewshire Council.



# **Required communications** We have detailed below the communications that we must provide to the Council.

		Our reporting to you
Required communications	What is reported?	When and where
Terms of engagement	Confirmation by the Audit and Scrutiny Committee of acceptance of terms of engagement as written in the engagement letter signed by both parties.	Audit Scotland Terms of Appointment letter (December 2022) - audit to be undertaken in accordance with the Code of Audit Practice.
Our responsibilities	Reminder of our responsibilities as set out in the engagement letter.	Annual Audit Plan - March 2023
Reporting and audit approach	Communication of the reporting scope and timing of the audit, any limitations and the significant risks identified. When communicating key audit matters this includes the most significant risks of material misstatement (whether or not due to fraud) including those that have the greatest effect on the overall audit strategy, the allocation of resources in the audit and directing the efforts of the engagement team.	Annual Audit Plan - March 2023
Significant findings from the audit	<ul> <li>Our view about the significant qualitative aspects of accounting practices including accounting policies, accounting estimates and financial statement disclosures.</li> <li>Significant difficulties, if any, encountered during the audit.</li> <li>Significant matters, if any, arising from the audit that were discussed with management.</li> <li>Written representations that we are seeking.</li> <li>Expected modifications to the audit report.</li> <li>Other matters if any, significant to the oversight of the financial reporting process.</li> <li>Findings and issues regarding the opening balance on initial audits.</li> </ul>	This Annual Audit Report.

## **C** Required communications (cont.)

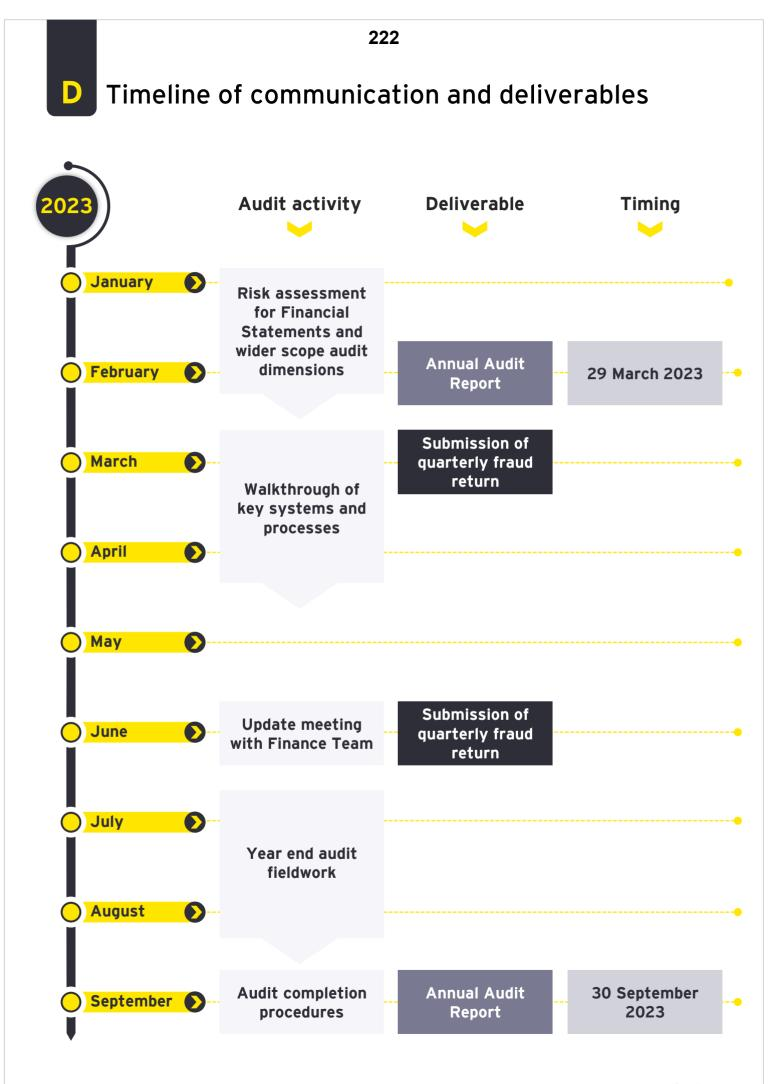
		Our reporting to you
Required communications	What is reported?	When and where
Going concern	<ul> <li>Events or conditions identified that may cast significant doubt on the entity's ability to continue as a going concern, including:</li> <li>Whether the events or conditions constitute a material uncertainty</li> <li>Whether the use of the going concern assumption is appropriate in the preparation and presentation of the financial statements</li> <li>The adequacy of related disclosures in the financial statements</li> </ul>	This Annual Audit Report.
Misstatements	<ul> <li>Uncorrected misstatements and their effect on our audit opinion, unless prohibited by law or regulation.</li> <li>The effect of uncorrected misstatements related to prior periods.</li> <li>A request that any uncorrected misstatement be corrected.</li> <li>Corrected misstatements that are significant.</li> <li>Material misstatements corrected by management.</li> </ul>	This Annual Audit Report.
Fraud	<ul> <li>Enquiries of the audit committee to determine whether they have knowledge of any actual, suspected or alleged fraud affecting the entity.</li> <li>Any fraud that we have identified or information we have obtained that indicates that a fraud may exist.</li> <li>A discussion of any other matters related to fraud.</li> </ul>	This Annual Audit Report.
Internal controls	Significant deficiencies in internal controls identified during the audit.	This Annual Audit Report.

## **C** Required communications (cont.)

		Our reporting to you
Required communications	What is reported?	When and where
Related parties	<ul> <li>Significant matters arising during the audit in connection with the entity's related parties including, when applicable:</li> <li>Non-disclosure by management</li> <li>Inappropriate authorisation and approval of transactions</li> <li>Disagreement over disclosures</li> <li>Non-compliance with laws and regulations</li> <li>Difficulty in identifying the party that ultimately controls the entity</li> </ul>	This Annual Audit Report.
Independence	<ul> <li>Communication of all significant facts and matters that bear on EY's, and all individuals involved in the audit, objectivity and independence.</li> <li>Communication of key elements of the audit engagement partner's consideration of independence and objectivity such as:</li> <li>The principal threats</li> <li>Safeguards adopted and their effectiveness</li> <li>An overall assessment of threats and safeguards</li> <li>Information about the general policies and process within the firm to maintain objectivity and independence</li> </ul>	Annual Audit Plan and this Annual Audit Report.
External confirmations	<ul> <li>Management's refusal for us to request confirmations.</li> <li>Inability to obtain relevant and reliable audit evidence from other procedures.</li> </ul>	This Annual Audit Report.
Representations	Written representations we are requesting from management and/or those charged with governance.	This Annual Audit Report.

### **C** Required communications (cont.)

		Our reporting to you
Required communications	What is reported?	When and where
<ul> <li>Consideration of laws and regulations</li> <li>Audit findings regarding non-compliance where the non-compliance is material and believed to be intentional. This communication is subject to compliance with legislation on tipping off.</li> <li>Enquiry of the Audit and Scrutiny Committee into possible instances of non-compliance with laws and regulations that may have a material effect on the financial statements and that the Audit and Scrutiny Committee may be aware of.</li> </ul>		This Annual Audit Report.
Material inconsistencies and misstatements	<b>inconsistencies</b> fact identified in other information which management has refused to revise.	
Auditors report	Auditors report Any circumstances identified that affect the form and content of our auditor's report.	
<b>Best value and wider scope judgements and conclusions</b> Our reporting will include a clear narrative that explains what we found and the auditor's judgement in respect of the effectiveness and appropriateness of the arrangements that audited bodies have in place regarding the wider-scope audit.		This Annual Audit Report.
Key audit matters	The requirement for auditors to communicate key audit matters, which apply to listed companies and entities which have adopted the UK Corporate Governance Code in the private sector, applies to annual audit reports prepared under the Code.	This Annual Audit Report.



Action Plan

Ε

We include an action plan to summarise specific recommendations included elsewhere within this Annual Audit Report. We grade these findings according to our consideration of their priority for the Council or management to action.

Class	ification of recommendations		
<b>Grade 1:</b> Key risks and / or significant deficiencies which are critical to the achievement of strategic objectives. Consequently management needs to address and seek resolution urgently.		<b>Grade 2:</b> Risks or potential weaknesses which impact on individual objectives, or impact the operation of a single process, and so require prompt but not immediate action by management.	<b>Grade 3:</b> Less significant issues and / or areas for improvement which we consider merit attention but do not require to be prioritised by management.
No.	Findings and / or risk	Recommendation / grading	Management response / Implementation timeframe
1.	Valuation Programme Key working papers that we would expect to be presented and considered by management as part of a robust valuation process were not available at the start of the audit. We subsequently experienced delays in obtaining the valuation certificates and supporting evidence for the assets subject to testing.	Management should review its valuation arrangements to ensure that clear instructions are issued to valuation experts, including the detailed audit information requirements. Grade 1	Response: Accountancy management will issue revised instructions to valuation staff, more clearly setting out audit requirements, so that appropriate information is available at the start of future audit. Responsible officer: Head of Accountancy Implementation date: 31 October 2023
2.	Valuation of Property, Plant and Equipment Our testing identified a number of errors within valuations, including the valuation of amenity land throughout the asset base at a developed rate, which in our judgement, contravenes the CIPFA Accounting Code of Practice.	The Council should ensure that the basis of valuations is in line with the Code of Accounting Practice. Grade 2	Response: Valuers will operate in line with the Code of Accounting Practice. Responsible officer: Head of Environment (Strategic Services) Implementation date: 31 March 2024

### Action Plan continued

E

No.	Findings and / or risk	Recommendation / grading	Management response / Implementation timeframe
3.	Common Good Assets In May 2023, LASAAC issued guidance in relation to the recording and monitoring of common good assets.	The Council should consider its arrangements for recording common good assets against the updated LASAAC guidance. Grade 2	Response: Arrangements will be reviewed to ensure compliance with updated LASAAC guidance. Responsible officer: Head of Accountancy/Chief Officer - Legal & Procurement Implementation date: 31 March 2024
4.	Medium Term Financial Planning Plans to prepare multi-year budgeting plans following the May/June 2022 Scottish Spending Review were not progressed due to the unprecedented financial pressures and uncertainties facing Scottish Local Government.	The Council needs to develop a realistic and costed medium term financial plan that supports the delivery of strategic objectives. <i>Grade 1</i>	Response: The Council's current medium term financial plan will be updated to ensure that it reflects appropriate costs and delivery timescales for strategic objectives for 2024/25 and beyond. Responsible officer: Head of Accountancy Implementation date:
5.	Reserves Strategy We note that the Reserves Policy has not been updated since February 2021, and may not, therefore, fully reflect the level of risk and uncertainty facing the Council in the short to medium term.	The Council should review the Reserves Policy to ensure it fully reflects its current risks and priorities Grade 2	February 2024 <b>Response:</b> Work has already commenced on the scheduled review of the Council's Reserves Policy <b>Responsible officer:</b> Head of Accountancy <b>Implementation date:</b> February 2024

224

### Action Plan continued

E

No.	Findings and / or risk	Recommendation / grading	Management response / Implementation timeframe
6.	Budget Monitoring In our view there is scope to improve the accuracy of forecasting during the year to support decision- making and scrutiny.	The Council should review budget monitoring processes to increase the accuracy of forecasts throughout the year. <i>Grade 2</i>	Response: Recent outturn variance trends will be reviewed with a view to improving forecasting accuracy. Responsible officer: Head of Accountancy Implementation date: March 2024
7.	Finance Team Workforce Planning The Council should ensure that the Accountancy Team is sufficiently resourced to reduce key person dependency and meet ongoing training requirements.	The Council should have a workforce plan for the Finance Team which includes any training requirements and succession planning arrangements. <i>Grade 2</i>	Response: The Accountancy Workforce Plan is contained within its Service Plan and is updated annually. The most recent restructure of the service, in December 2022, sought to broaden key staff's experience and knowledge and thereby reduce risk of single points of failure. Staff development comprises both on-the-job experience, shadowing and training. Responsible officer: Head of Accountancy Implementation date: May 2024

Ε

### Action Plan continued

No.	Findings and / or risk	Recommendation / grading	Management response / Implementation timeframe
8.	Internal audit resourcing Throughout the year, we noted an acute resource constraint within the Council's internal audit team. The Chief Auditor has referred to vacancies within the team and the impact on the delivery of the internal audit plan in both 2021/22 and 2022/23. The Plan for 2023/24 notes that delivery assumes that the two current vacancies would be filled in the first quarter of the year. This has not been possible and we therefore consider that delivery of the plan in full is at risk.	There is an urgent need to respond to the current level of vacancies within the Council's internal audit team. <i>Grade 2</i>	Response: The internal audit vacancies have recently been readvertised. Should this be unsuccessful, other options will be considered Responsible officer: Chief Executive Implementation date: December 2023
9.	Audit Committee Good Practice Guidance In October 2022, CIPFA updated its guidance on good practice for local authority audit committees. There has not yet been a formal self-assessment arrangements against the CIPFA guidance which may identify improvements]	The Audit and Scrutiny Committee should review its arrangements against updated good practice guidance. <i>Grade 2</i>	Response: The Audit & Scrutiny Committee is scheduled to carry out its next self assessment during 2024/25 and will ensure that this takes cognisance of the latest good practice guidance Responsible officer: Head of HR and Corporate Services Implementation date: March 2025

### Adjusted and unadjusted differences

This appendix sets out the adjustments that were processed as part of finalisation of the financial statements.

Disclo	Disclosure misstatements that have been corrected		
No.	Note	Description	
1	Council Tax Dwellings	It was noted during our review that the disclosure for number of dwellings was based on a return made to the Scottish government in September 2021. This has been updated to reflect the figures provided by the Assessors at 31/03/2023.	
2	Remuneration Report	East Renfrewshire Council disclosed travel expenses in the section of the remuneration report covering Councillor expenses. Upon investigation, we noted that this related to the lease car costs which is leased by the Council under standard invoicing arrangements and used for the fulfilment of civic duties, such as attending formal events. The cost of the car is apportioned to each elected member based on each individual's use of the car, but the member does not receive any reimbursement for the cost incurred and therefore does not meet the criteria as an expense per the Local Government (Allowances and Expenses) (Scotland) Regulations 2007. We have therefore raised an adjustment to remove these costs. The current year impact is £4,984. Due the lower materiality applied to the remuneration reporting at the Council management has also corrected the prior year equivalent.	

Prior y	Prior year disclosure misstatements that have been corrected		
No.	Section	Description	
1	Remuneration Report	East Renfrewshire Council disclosed travel expenses in the section of the remuneration report covering Councillor expenses. Upon investigation, we noted that this related to the lease car costs which is leased by the Council under standard invoicing arrangements and used for the fulfilment of civic duties, such as attending formal events. The cost of the car is apportioned to each elected member based on each individual's use of the car, but the member does not receive any reimbursement for the cost incurred and therefore does not meet the criteria as an expense per the Local Government (Allowances and Expenses) (Scotland) Regulations 2007. We have therefore raised an adjustment to remove these costs. The prior year impact Is £3,035.	

F

### Adjusted and unadjusted differences

This appendix sets out the adjustments that were processed as part of finalisation of the financial statements.

No.	Note	tements that have been corrected Description	Impact on financial
INU.	Note	Description	statements
1	Note 23: Creditors	Under accrual of accumulated absences - The calculation of accumulated absences accrual were based on the 2022/23 rates of pay as opposed to being uplifted to reflect the salaries in 2023/24.	Dr Employee Expenditure £539k Cr Accruals (£539k)
2	Note 15: Property, Plant and Equipment	<ul> <li>Valuation of land (Other Land &amp; Buildings) -</li> <li>Review of the valuation of land by our internal specialists identified several areas whereby land was not valued in line with the requirements of the CIPFA Code and IFRS, resulting in material audit variances, many of which net off against each other.</li> <li>Land values for the land PFI/PPP assets sit on had been recorded at a discounted value as opposed to their full value, resulting in an understatement of £6.781m.</li> <li>Land values for sites in Barrhead had been undervalued, resulting in an understatement of £3.506m.</li> <li>Land values for sites in Eastwood has been overvalued, resulting in an overstatement of £714k.</li> <li>Amenity land throughout the asset base had been valued at a developed rate, resulting in an overstatement of £9.404m</li> <li>The above variances net off against each other and the identified variance was projected across the untested population to reach a total understatement of £339k</li> </ul>	Dr Land £339k Cr Revaluation Reserve (£339k)

F



### Adjusted and unadjusted differences

Curre	Current year misstatements that have been corrected			
No.	Note	Description	Impact on financial statements	
3	Note 15: Property, Plant and Equipment	Valuation of PPP/PFI Schools - PPP/PFO Schools were revalued in 2022/23 but had not previously been revalued since 2017/18. This resulted in a significant revaluation movement increase in year of £53.646m. It was determined through the audit discussions that a material amount of this should have been processed in the prior year as a result of inflation increasing. As a result, a portion of the revaluation movement has instead been processed in the prior year, with only the amount relating to the movement between 21/22 and 22/23 being recorded in the current year, a reduction of £38.527m.		
4	Note 15: Property, Plant and Equipment	Valuation of Other Land & Buildings (Schools) - In line with the adjustment above, the valuation movements for material schools which had not been revalued in 21/22 were considered and it was determined that a material element of the revaluation movement should have been recognised in the prior year, resulting in a reduction of £11.73m.		
5	Note 15: Property, Plant and Equipment	East Renfrewshire Council has adopted a statutory override for the period 1 April 2021 to 31 March 2024 which permits the council not to report gross cost and accumulated depreciation for Infrastructure assets. The council's Roads PPP had previously been excluded from this.	Dr Infrastructure Assets £23,365k Cr PPP/PFI Assets (£23,365k) This is a reclassification within Note 15.	



### Adjusted and unadjusted differences

Curre	Current year misstatements that have been corrected				
No.	Note	Description	Impact on financial statements		
6	Note 15: Property, Plant & Equipment	The Council had been capitalising lifecycle costs as determined by the models for PPP/PFI assets. The Council were unable to provide adequate support the capital nature and value of the additions. This results in a decrease of additions to PPP/PFI assets of £2.167million in the current year. We are comfortable prior year additions do not distort the ultimate valuation of the assets due to the yearend valuation work completed at 31 March 2023.	Dr Expenditure £5,224k Cr Additions (£5,224k)		
		In addition to this £3,057k of lifecycle costs have been removed from the value of the Roads PPP, which forms part of infrastructure assets. These are additions which have been incurred since the introduction of IFRS in 2010 up until 2021/22.			
7	Balance Sheet	Recognition of unfunded liability - it was noted from our review of the IAS19 actuarial valuation report that the Council has unfunded pension obligations at 31/03/2023 of £17.3million. These should be recognised separately on the balance sheet as an obligation on the basis that there are no plan assets to meet the pension liabilities and therefore it is not appropriate to plan assets for the funded scheme off against them.	Dr Expenditure £17,398k Cr Unfunded Pension Liability (£17,398k)		
8	Balance Sheet	Reduction of pension asset in line with asset ceiling report - the Council initially recognised the full pension asset per the IAS19 actuarial valuation report. An asset ceiling report was obtained, which resulted in a total pension asset of £16.221m. There we have raised an adjustment for the difference.	Dr Expenditure £144,242k Cr Pension Asset (£144,242k)		



### Adjusted and unadjusted differences

#### Disclosure misstatements that have not been corrected Impact on financial Description No. Note statements We have been notified of a late adjustment in the audit of the Strathclyde Pension Fund which would Note 39: Defined increase the fund assets for East Benefit Renfrewshire Council by £1.9 million in 1 Pension the disclosure tables. This would not Schemes impact the asset ceiling recorded and therefore no impact on the financial statements.

Prior	Prior year misstatements that have been corrected				
No.	Note	Description	Impact on financial statements		
1	Note 15: Property, Plant & Equipment	Prior year impact of adjustment 3. An increase in the prior year carrying of £38.527m.			
2	Note 15: Property, Plant & Equipment	Valuation of Other Land & Buildings (Schools) - The valuation movements for material schools which had not been revalued in 21/22 were considered and it was determined that a material element of the revaluation movement should have been recognised in the prior year, resulting in an increase of £11.73m.			
3	Note 15: Property, Plant & Equipment	East Renfrewshire Council has adopted a statutory override for the period 1 April 2021 to 31 March 2024 which permits the council not to report gross cost and accumulated depreciation for Infrastructure assets. The council's Roads PPP had previously been excluded from this.	Dr Infrastructure Assets £27,264k Cr PFI/PPP Assets (£27,264k) This is a reclassification within Note 15.		

© Ernst & Young LLP 2023

G Audit Fees

#### 2022/23 Fees

The Council's audit fee is determined in line with Audit Scotland's fee setting arrangements. Audit Scotland will notify auditors about the expected fees each year following submission of Audit Scotland's budget to the Scottish Commission for Public Audit, normally in December. The remuneration rate used to calculate fees is increased annually based on Audit Scotland's scale uplift.

	2022/23	2021/22
Component of fee:		
<ul> <li>Auditor remuneration - expected fee</li> </ul>	£218,830	
<ul> <li>Additional audit procedures (Note 1)</li> </ul>	£48,367	
<ul> <li>Audit of Section 106 Trusts</li> </ul>	£8,704	
Audit Scotland fixed charges:		
<ul> <li>Performance audit and best value</li> </ul>	£55,800	
<ul> <li>Audit support costs</li> </ul>	£8,300	
Sectoral price cap	(£11,230)	
Total fee	£328,771	£241,420

The expected fee for auditor remuneration is based on a risk assessment of publicly available information from the 2021 tender exercise. It assumes that the Council has wellfunctioning controls, an effective internal audit service, and an average risk profile for its sector across a range of areas for consideration, including financial, operational and governance risks. Throughout the course of their work, auditors may identify new, developing or otherwise enhanced areas of risk that are required to be addressed to deliver an audit to the quality standards expected, and in line with the requirements of the Code of Practice.

**Note 1 –** During the yearend audit, areas of additional work, required to complete the audit but above the initially predictable scope of audit work, have included:

- Additional work on pension asset ceiling calculations. This is the first time for a significant period that LGPS are now in asset positions, in particular since the inception of IFRS and IFRIC 14.
- Use of financial flexibilities, as a significant and unusual transaction we reviewed and considered management's approach against the directions, and recalculated the proposed adjustments from the use of flexibilities, including additional checking of the underlying PFI models and legacy contracts.
- Infrastructure assets additional time was required to test the existence of historic assets and that the application of the statutory overrides has been applied correctly.
- Asset valuation work, reflecting the valuation of the full asset base and the subsequent time required to unpick the prior year adjustments identified through that process, and the additional time required by both the audit team and our valuers to gain the assurances required over some of the more unusual judgements applied by the valuation team at the Council.

### H Prior Year Recommendation Follow Up

This appendix sets out the recommendations that were made by the Council's previous auditors, Audit Scotland in 2021/22, along with our assessment of progress.

Prio	r year recommendations		
No.	Recommendation	Management response	Our assessment of progress
1	We recommend that a valuation report is prepared by the council's valuer on an annual basis outlining the details of the work undertaken, the impact on the asset values and the methodology applied in completing the revaluation programme.	An annual report will be prepared for the Chief Financial Officer outlining the details of the work undertaken, the impact on the asset values and the methodology applied in completing the revaluation programme.	Incomplete: Refer to Recommendations 1 and 2 in Appendix E
	There should be clear evidence of how officers have challenged and scrutinised the valuation to ensure the accounts are free from material misstatement.	Responsible Officer: Head of Strategic Services (Environment) Agreed date: February 2023	
2	We recommend that a review of controls and processes around related parties is undertaken. This will include the documentation of member and officer interests as well as the processes in place to identify the relevant disclosures for inclusion in the financial statements.	A joint review of paperwork and processes relating to staff and Member interests will be undertaken, culminating in new guidance and any necessary revisions to the registration process. Responsible Officer: Director of Business Operations & Partnerships and Chief Solicitor. Agreed date: June 2023	<b>Complete:</b> We reviewed the member and officer registers of interest as part of our work on related party transactions with no findings arising.

### H Prior Year Recommendation Follow Up continued

Prio	r year recommendations		
No.	Recommendation	Management response	Our assessment of progress
3	As part of the budget process the council should continue to assess the reasonableness of service budgets and ensure that these reflect planned expenditure as these inform the level of planned spend and required council tax rates to support this expenditure. The adequacy of reserve levels should also be assessed and members should be given adequate information to make choices around the utilisation of monies including previously unused balances.	Agreed. The 2021/22 underspend was a result of planned prudent action in the latter months of the year, when the worsening outlook for the coming year became clear. This action took account of the forecast reserve levels. The Council will continue to report on current and forecast reserve levels as a key element of its financial planning and will also continue to be flexible during the year to take necessary action in response to the changing financial outlook. Responsible officer: Chief Financial Officer Agreed date: March 2023	Partially complete: In recommendation 6 in Appendix we note that the Council's outturn was a significant improvement on forecasting throughout the financial year.
4	The council should develop a revised financial strategy incorporating new or temporary financial flexibilities and assess how the total balances available are best utilised to support the financial sustainability of the council over the medium term. The council will need to actively engage with local and national partners to deliver the required level of efficiencies and savings.	The Council is currently reviewing the new service concession flexibility and will also assess any temporary financial flexibilities expected to be offered soon by the Scottish Government. We continue to update our long-term financial plans annually and to monitor and report on all available reserves as part of our financial planning and budgeting processes. Responsible officer: Chief Financial Officer Agreed date: March 2023	Partially complete: The Council has updated it's medium term financial outlook and has adopted the service concession financial flexibility in the year. We do, however, note in Recommendation 4 in Appendix E that there is a need to update the medium term financial plan.

### H Prior Year Recommendation Follow Up continued

Prio	Prior year recommendations				
No.	Recommendation	Management response	Our assessment of progress		
5	Establish an annual self- assessment of the audit and scrutiny committee to assess and challenge the effectiveness of the committee and to identify areas for development.	In June 2022, the new Audit and Scrutiny Committee endorsed a significant range of observations and recommendations made by the outgoing Committee in April. The new Committee agreed that periodic self-evaluation is useful, but did not support an annual review, due to workload and resource implications. Instead, the Committee made a commitment to 2 reviews during the lifespan of the Administration, one mid-way through (c.2024/25) and one at the end of the term (2026/27). Responsible officer: Director of Business Change & Partnerships	Not yet due: In recommendation 9 we note that CIPFA has issued further good practice recommendations for Audit Committees in Local Government that should be taken into account in the Committee's self-assessment.		
6	The council should develop a revised financial strategy incorporating new or temporary financial flexibilities and assess how the total balances available are best utilised to support the financial sustainability of the council over the medium term. The council will need to actively engage with local and national partners to deliver the required level of efficiencies and savings.	Agreed date: NA The Council is currently reviewing the new service concession flexibility and will also assess any temporary financial flexibilities expected to be offered soon by the Scottish Government. We continue to update our long-term financial plans annually and to monitor and report on all available reserves as part of our financial planning and budgeting processes. Responsible officer: Chief Financial Officer Agreed date: March 2023	Partially complete: The Council has updated it's medium term financial outlook and has adopted the service concession financial flexibility in the year. We do, however, note in Recommendation 4 in Appendix E that there is a need to update the medium term financial plan.		

### Additional audit information

#### Introduction

In addition to the key areas of audit focus outlined within the Report, we have to perform other procedures as required by auditing, ethical and independence standards and other regulations. We outline the procedures below that we will undertake during the course of our audit.

### Our responsibilities under auditing standards

- Identify and assess the risks of material misstatement of the financial statements, whether due to fraud or error, design and perform audit procedures responsive to those risks, and obtain audit evidence that is sufficient and appropriate to provide a basis for our opinion.
- Obtain an understanding of internal control relevant to the audit in order to design audit procedures that are appropriate in the circumstances, but not for the purpose of expressing an opinion on the effectiveness of the Council's internal control.
- Evaluate the appropriateness of accounting policies used and the reasonableness of accounting estimates and related disclosures made by management.
- Conclude on the appropriateness of the going concern basis of accounting.
- Evaluate the overall presentation, structure and content of the financial statements, including the disclosures, and whether the financial statements represent the underlying transactions and events in a manner that achieves fair presentation.
- Read other information contained in the financial statements, the Audit and Scrutiny Committee reporting appropriately addresses matters

communicated by us to the Committee and reporting whether it is materially inconsistent with our understanding and the financial statements.

Maintaining auditor independence.

#### Purpose and evaluation of materiality

- ► For the purposes of determining whether the accounts are free from material error, we define materiality as the magnitude of an omission or misstatement that, individually or in the aggregate, in light of the surrounding circumstances, could reasonably be expected to influence the economic decisions of the users of the financial statements. Our evaluation of it requires professional judgement and necessarily takes into account gualitative as well as quantitative considerations implicit in the definition. We would be happy to discuss with you your expectations regarding our detection of misstatements in the financial statements.
- Materiality determines the locations at which we conduct audit procedures and the level of work performed on individual account balances and financial statement disclosures.
- The amount we consider material at the end of the audit may differ from our initial determination. At this stage it is not feasible to anticipate all of the circumstances that may ultimately influence our judgement about materiality. At the end of the audit we will form our final opinion by reference to all matters that could be significant to users of the accounts, including the total effect of the audit misstatements we identify, and our evaluation of materiality at that date.

#### Audit Quality Framework/Annual Audit Quality Report

- Audit Scotland are responsible for applying the Audit Quality Framework across all audits. This covers the quality of audit work undertaken by Audit Scotland staff and appointed firms. The team responsible are independent of audit delivery and provide assurance on audit quality to the Auditor General and the Accounts Commission.
- We support reporting on audit quality by proving additional information including the results of internal quality reviews undertaken on our public sector audits. The most recent audit quality report can be found at: <u>https://www.audit-</u> scotland.gov.uk/publications/qualityof-public-audit-in-scotland-annualreport-202122
- EY has policies and procedures that instil professional values as part of firm culture and ensure that the highest standards of objectivity, independence and integrity are maintained. Details can be found in our annual Transparency Report:

#### https://www.ey.com/en_uk/aboutus/transparency-report

#### This report

#### This report has been prepared in

accordance with Terms of Appointment Letter from Audit Scotland through which the Accounts Commission has appointed us as external auditor of East Renfrewshire Council for financial years 2022/23 to 2026/27.

This report is for the benefit of the Council and is made available to the Accounts Commission and Audit Scotland (together the Recipients). This report has not been designed to be of benefit to anyone except the Recipients. In preparing this report we have not taken into account the interests, needs or circumstances of anyone apart from the Recipients, even though we may have been aware that others might read this report.

Any party other than the Recipients that obtains access to this report or a copy (under the Freedom of Information Act 2000, the Freedom of Information (Scotland) Act 2002, through a Recipient's Publication Scheme or otherwise) and chooses to rely on this report (or any part of it) does so at its own risk. To the fullest extent permitted by law, Ernst & Young LLP does not assume any responsibility and will not accept any liability in respect of this report to any party other than the Recipients.

#### Complaints

If at any time you would like to discuss with us how our service to you could be improved, or if you are dissatisfied with the service you are receiving, you may take the issue up with Stephen Reid who is our partner responsible for services under appointment by Audit Scotland, telephone 0131 777 2839, email sreid2@uk.ey.com. If you prefer an alternative route, please contact Hywel Ball, our Managing Partner, 1 More London Place, London SE1 2AF. We undertake to look into any complaint carefully and promptly and to do all we can to explain the position to you.

Should you remain dissatisfied with any aspect of our service, or with how your complaint has been handled, you can refer the matter to Audit Scotland, 4th Floor, 102 West Port, Edinburgh, EH3 9DN. Alternatively you may of course take matters up with our professional institute. We can provide further information on how you may contact our professional institute.

#### EY | Building a better working world

EY exists to build a better working world, helping to create long-term value for clients, people and society and build trust in the capital markets.

Enabled by data and technology, diverse EY teams in over 150 countries provide trust through assurance and help clients grow, transform and operate.

Working across assurance, consulting, law, strategy, tax and transactions, EY teams ask better questions to find new answers for the complex issues facing our world today.

EY refers to the global organization, and may refer to one or more, of the member firms of Ernst & Young Global Limited, each of which is a separate legal entity. Ernst & Young Global Limited, a UK company limited by guarantee, does not provide services to clients. Information about how EY collects and uses personal data and a description of the rights individuals have under data protection legislation are available via ey.com/privacy. EY member firms do not practice law where prohibited by local laws. For more information about our organization, please visit ey.com.

#### Ernst & Young LLP

The UK firm Ernst & Young LLP is a limited liability partnership registered in England and Wales with registered number OC300001 and is a member firm of Ernst & Young Global Limited.

Ernst & Young LLP, 1 More London Place, London, SE1 2AF. © 2023 Ernst & Young LLP. Published in the UK. All Rights Reserved.


UKC-030109 (UK) 08/23. Artwork by Creative UK. ED NONE



In line with EY's commitment to minimise its impact on the environment, this document has been printed on paper with a high recycled content.

Information in this publication is intended to provide only a general outline of the subjects covered. It should neither be regarded as comprehensive nor sufficient for making decisions, nor should it be used in place of professional advice. Ernst & Young LLP accepts no responsibility for any loss arising from any action taken or not taken by anyone using this material.

ey.com/uk



#### EAST RENFREWSHIRE COUNCIL

#### AUDIT & SCRUTINY COMMITTEE

#### 26 September 2023

#### Report by Head of Accountancy (Chief Financial Officer)

#### INTERIM (QUARTER 1) TREASURY MANAGEMENT REPORT FOR 2023/24

#### PURPOSE OF REPORT

1. To advise the Audit & Scrutiny Committee on the Treasury Management activities for the Quarter ending 30 June 2023. The figures reported below are subject to change during the current audit process.

#### RECOMMENDATION

2. It is recommended that the Committee: -

- a) note the Interim Treasury Management Report for Quarter 1 2023/24; and
- b) recommend to the Council that the attached organisations for investment of surplus funds be approved.

#### BACKGROUND

3. In line with the CIPFA Code of Practice on Treasury Management, the Audit & Scrutiny Committee is responsible for ensuring effective inspection of treasury management activities and this report is submitted in accordance with this requirement.

#### SUMMARY

4. Overall the report demonstrates a well-managed treasury function within the Council. The average interest rate on long-term borrowing has remained the same from that reported in August. The Council continues to adopt a prudent approach to treasury management and in particular the percentage of loans held as at 30 June 2023 that had variable interest rates was 7.17% which is well below the Council's approved upper limit of 15%. The resulting stability in borrowing assists the Council in responding to the current national economic pressures.

#### RECOMMENDATION

5. It is recommended that the Committee: -

- a) note the Interim Treasury Management Report for Quarter 1 2023/24; and
- b) recommend to the Council that the attached organisations for investment of surplus funds be approved.

#### **REPORT AUTHOR**

Head of Accountancy (Chief Financial Officer):	Margaret McCrossan
Chief Accountant:	Barbara Clark
Telephone Number:	0141 577 3068

E-mail: Report Date: barbara.clark@eastrenfrewshire.gov.uk 14 September 2023

#### EAST RENFREWSHIRE COUNCIL

#### **INTERIM TREASURY MANAGEMENT REPORT QUARTER 1 2023/24**

### 1. Actual External Debt Borrowing Average Borrowing

	01/04/23 £M	Interest %	30/06/23 £M	Interest %	in year £M
Long Term Borrowing					
Public Works Loan Board Local Authority Bonds PFI / PPP Finance Leases	112.85 14.40 73.50	3.30 4.60 7.18	112.85 14.40 73.50	3.30 4.60 7.18	0.00 0.00 0.00
Total Long Term	200.75	4.81	200.75	4.81	0.00
Short Term Investments					
Temporary Investments	(68.54)	3.95	(48.94)	4.75	(19.60)

#### NOTES

- (i) For the purposes of this report long-term borrowing means loans taken on a long-term basis. This differs from the Annual Accounts, which have to categorise long-term loans with less than a year until repayment as short-term loans. Loans above totalling £0.365 million come into this category.
- (ii) The Treasury Strategy approved by the Council on 1st March 2023, ratified external borrowing of £58m from the Public Works Loan Board to be undertaken. However at present no new borrowing has been undertaken due to a recommendation by the Head of Accountancy to defer long term borrowing, where possible, until the current high interest rates come down. During the quarter loans totalling £0.002 million matured.
- (iii) The average interest rate on long-term borrowing has not changed from that reported previously.
- (iv) The Council's net external borrowing position has decreased in total by £19.6 million during the quarter due to both revenue and capital cash flows.
- (v) The Council's activity in the temporary investments market is shown along with the corresponding interest rate movements in Appendices 2 5. In response to difficulties in the financial markets and as part of a risk managed process designed to protect the principal of the sums invested, during the course of the year the maximum period of investment was restricted to 6 months.
- (vi) At 30 June 2023, the Council had 7.17% of its total debt outstanding in variable rate loans. For the Council to gain a high level of stability in overall borrowing costs the Council's Treasury Policy Statement requires the exposure to variable rate loans to be less than 15% of the total debt outstanding.

Appendix 1

Average Change

Table 1

(vii) Appendix 6 shows the Bank of England MPC base rate covering the period April 2022 to the date of this report.

#### 2. PWLB

The primary source of medium/long term borrowing is from the UK Government through the Public Works Loan Board (PWLB). The PWLB provides loans to local authorities at rates, which are in general more attractive than loans available from other sources.

#### 3. DEBT MATURITY PROFILE

The Council's debt maturity profile at 30 June 2023 is shown both below and in Graph format at Appendix 7.

It is a requirement of the Council's Treasury Policy Statement that the maximum amount of long-term debt maturing in any one year should be no more than 15% of the Council's long-term debt outstanding, at the time of borrowing.

The Council's Debt Maturity Profile as at 30 June 2023 was within the agreed limits.

#### Long Term Debt Maturity Profile as at 30 June 2023

	PWLB	Local Authority Bond	Total	
	£M	£M	£M	%
23/24	0.36	0.00	0.36	0.28
24/25	0.00	0.00	0.00	0.00
25/26	0.00	0.00	0.00	0.00
26/27	5.01	0.00	5.01	3.94
27/28	2.01	0.00	2.01	1.58
28/29	0.00	0.00	0.00	0.00
29/30	0.00	0.00	0.00	0.00
30/31	0.00	0.00	0.00	0.00
31/32	0.00	0.00	0.00	0.00
32/33	0.00	0.00	0.00	0.00
After 2033/34	105.47	14.40	119.87	94.20
Total	112.85	14.40	127.25	100.00

#### 4. PRUDENTIAL INDICATORS

In line with the agreed monitoring arrangements for the Prudential Indicators, listed below there is a table showing all the prudential indicators comparing the approved indicator, as reported to the Council on 1 March 2023 along with the actual figures recorded at 30 June 2023, demonstrating that the Council is operating well within the limits set.

Prudential	Approved	Actual	COMMENT
Indicator 1. Capital Expenditure	<b>indicator</b> £81,167,000	£66,541,000	Movement is due to revised planning of capital projects within both the Housing and General Fund Capital Programmes.
2. Capital Financing Requirement	£304,873,000	£273,138,000	Movement is due to a reduction in net capital expenditure in both previous and current years.
3. Operational Boundary for External Deb		£278,120,000	Movement is due to a reduction in permitted borrowing from that approved due to a reduction in capital spend in both the previous and current year.
4. Authorised Limit For External Deb	£345,308,000 t	£308,813,000	In addition to the variance explanation for the Operational Boundary for External Debt above, the Authorised limit for External Debt also includes a further 15% allowance to cover any unexpected temporary movements.
5. Gross Debt	£253,770,000	£228,270,000	Movement is due to the re- profile of capital expenditure to future years and to deferral of borrowing, if possible, until rates come down.
6. Gross Borrowing to CFR (Under)/Over	(£51,103,000)	(£44,868,000)	Movement is due to a reduced net borrowing requirement as a result of a reduction in capital expenditure in both previous and current years.
7. Financing to Net Revenue Stream Non – HRA HRA	6.7% 34.4%	6.7% 32.4%	HRA variation is in-line with a reduction in financing costs, along with increased rental income compared to the approved indicator
8. HRA - Ratio of Debt to Revenue	337.0%	305.8%	The variation is due to a combination of reduced debt and increased rental Income.

9. HRA – Debt Per Dwelling £	16,450	15,682	The variation is due to a combination of reduced debt and a reduction in the number of dwellings.
10. Code of Practice For Treasury Management	The Council has adopted the CIPFA Treasury Management in the Public Services: Code of Practice and Cross-Sectoral Guidance Notes	All of the approved activities within the Council Treasury Management Policy Statement have been complied with.	

The movement between the Capital Financing Requirement and the Gross Debt indicates the amount of internal borrowing required. This means that the capital borrowing need (the Capital Financing Requirement), has not been fully funded by external loan debt as the cash supporting the Council's reserves, balances and cash flow has been used as a temporary measure. This strategy remains both prudent and cost effective as borrowing costs are currently relatively high and the Head of Accountancy has requested that borrowing, where possible, is not undertaken until interest rates come down from their current level.

	Approved Indicator	Actual
Capital Financing	£304,873,000	£273,138,000
Requirement		
Gross Debt	£253,770,000	£228,270,000
Internal Borrowing	£51,103,000	£44,868,000
Required		

#### 5. DEBT PERFORMANCE INDICATOR

The Treasury Strategy sets out the following two debt performance indicators

- i) Average "pool rate" compared to Scottish average: This information is only available after the year end.
- ii) Average borrowing rate movement year on year:
  - Average borrowing rate in 2021/22 was 4.99%

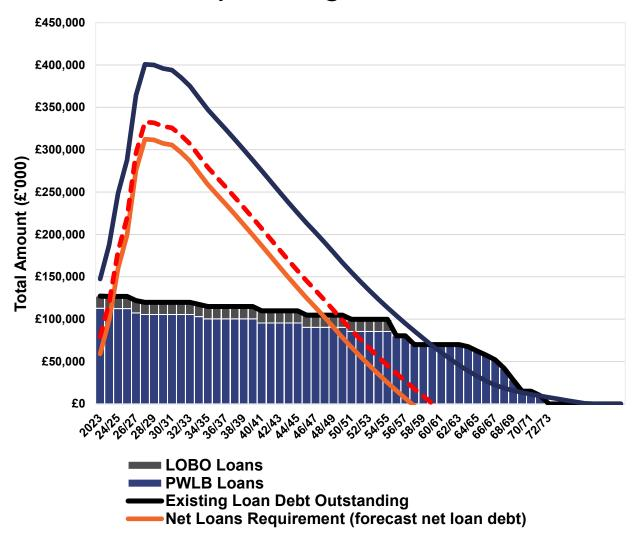
• Average borrowing rate in 2022/23 was 4.81%. Although this a decrease of 0.18%, the variance is likely to increase as new loans are taken due to the high interest rates currently available. The target set in the Treasury Strategy to maintain or reduce rates year on year may therefore be difficult to achieve.

#### 6. Liability Benchmark

A third and new prudential indicator for 2023/24 is the Liability Benchmark (LB). The Council is required to estimate and measure the LB for the forthcoming financial year and the following two financial years, as a minimum. It is a projection of the amount of loan debt outstanding that the Council needs to fund its existing debt liabilities, planned prudential borrowing and other cashflows.

There are four components to the LB: -

- **1. Existing loan debt outstanding**: the Authority's existing loans that are still outstanding in future years.
- 2. Loans CFR: this is calculated in accordance with the loans CFR definition in the Prudential Code and projected into the future based on approved prudential borrowing and planned Loans Fund principal repayments.
- **3. Net loans requirement**: this will show the Authority's gross loan debt less treasury management investments at the last financial year-end, projected into the future and based on its approved prudential borrowing, planned Loans Fund principal repayments and any other major cash flows forecast.
- **4. Liability benchmark** (or gross loans requirement): this equals net loans requirement plus short-term liquidity allowance.



#### Liability Benchmark @ 30/06/2023

#### 7. APPROVED ORGANISATIONS FOR INVESTMENT

In line with normal practice the status of all Banks and Building Societies has been reviewed in order to amend the current list of approved organisations for investment (see appendix 8). No changes have been made to the list since last reported on 10 August 2023. All lending is in line with the permitted methods of investment which were approved by Council on 1 March 2023 as part of the Treasury Management Strategy report.

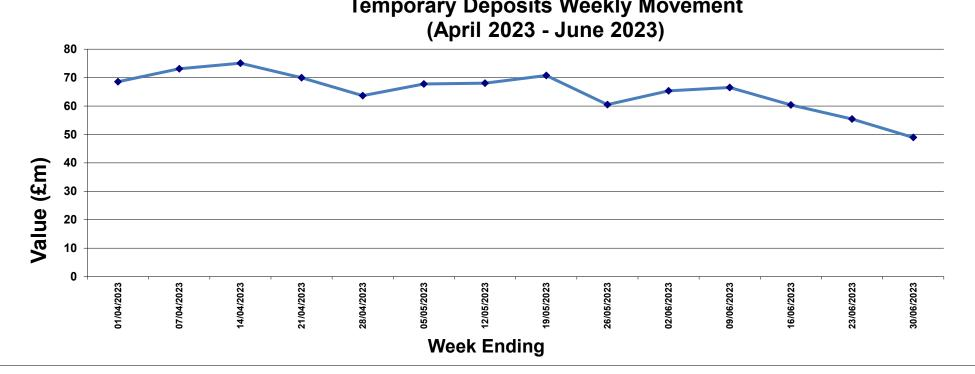
As a result of the banking crisis and in line with prudent financial management, investment has been restricted to UK organisations with high credit ratings. Also, the maximum period of investment was restricted to 6 months, in line with advice from our Treasury Advisers, Link Asset Services. These measures have been taken as part of a risk managed process designed to protect the principal of the sums invested.

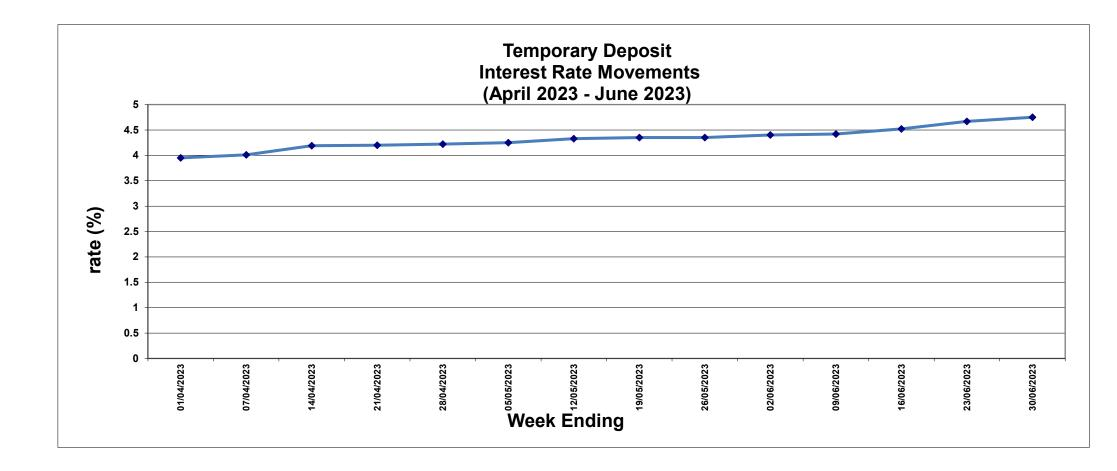
Credit ratings of organisations on the counter-party list are subject to continuous monitoring and review to ensure that subject to available professional advice, approved organisations remain sound for investment purposes.

#### 8. TREASURY MANAGEMENT RISK

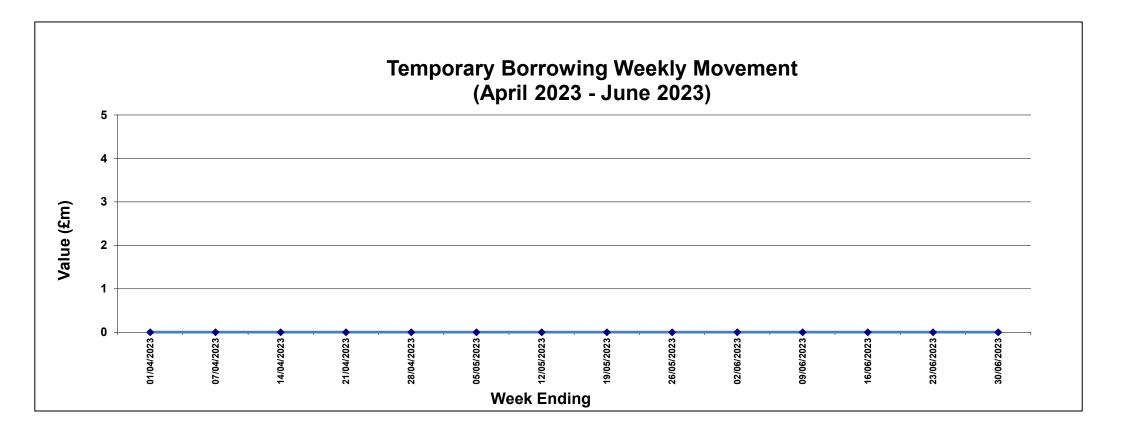
Within the Operational Risk Register for Accountancy Services there is a risk listed that highlights the difficulty in obtaining sufficient institutions, that meet the Council's criteria, to invest surplus funds with. To minimise this risk the Council has six Money Market Funds which provide highly diversified investments.

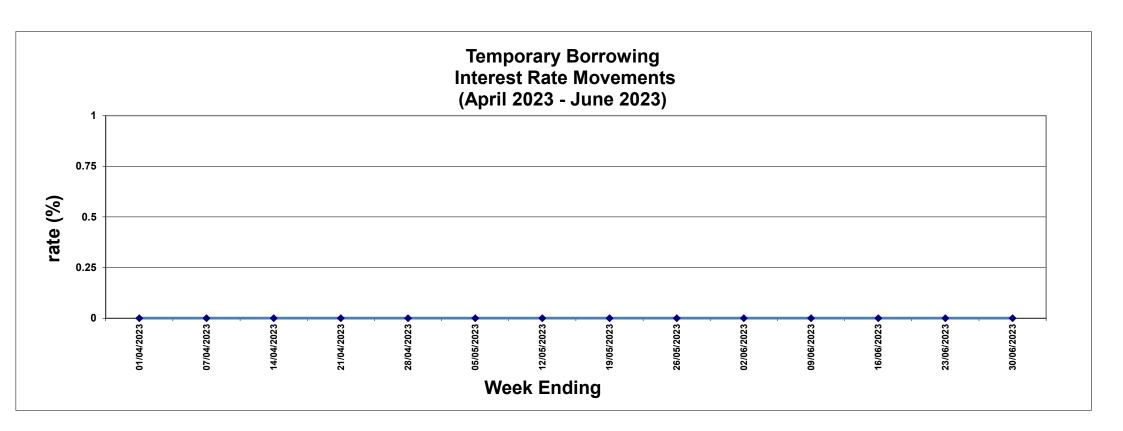
**Temporary Deposits Weekly Movement** (April 2023 - June 2023)



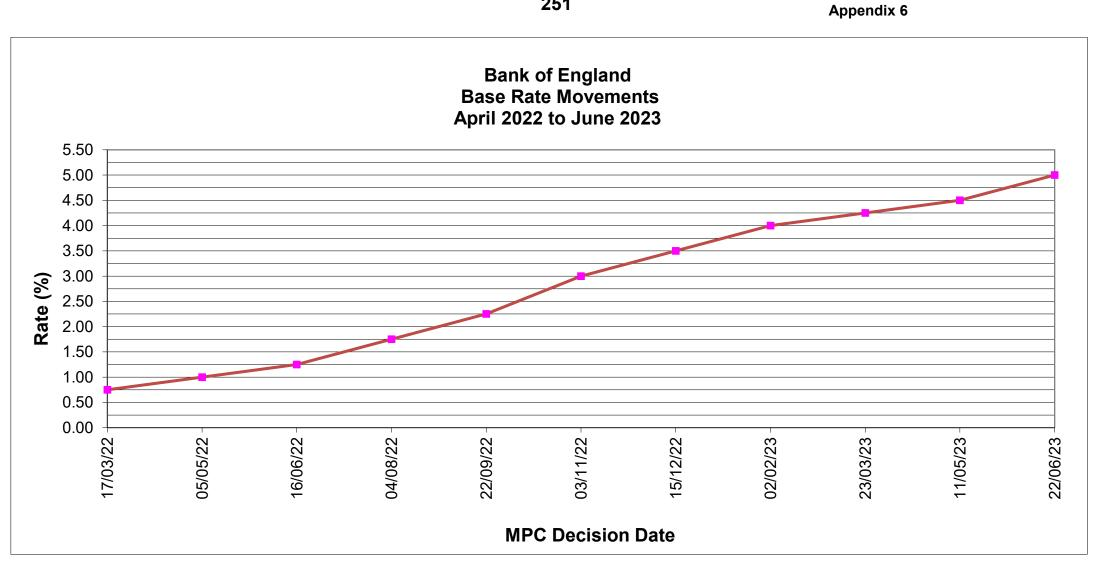


Appendix 3

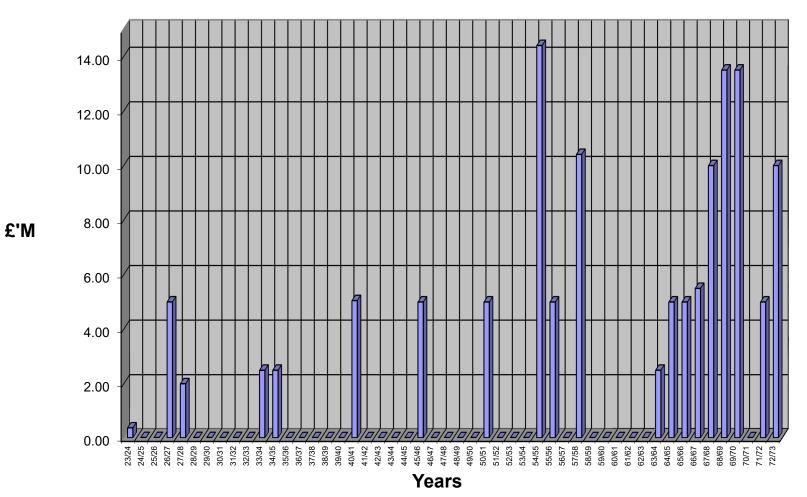




Appendix 5



Long Term Debt Maturity Profile as at 30/06/2023



#### EAST RENFREWSHIRE COUNCIL

#### ORGANISATIONS APPROVED FOR THE INVESTMENT OF SURPLUS FUNDS Limits

Banking Gro	oup	Individual Counterparty	Deposit	Fransaction
Bank of England		Debt Management Office	£30m	£10m
		UK Treasury Bills	£5m	£5m
Barclays Banking Group		Barclays Bank plc	£5m	£5m
Goldman Sachs Internatio	nal Bank		£10m	£10m
Lloyds Banking Group:		Bank of Scotland plc Lloyds Bank Corporate Mkt	£5m	£5m
		(NRF)	£5m	£5m
Royal Bank of Scotland G	roup:	Royal Bank of Scotland plc	£5m	£5m
		National Westminster Bank	<i>}</i>	
Santander Group		Santander UK plc	£10m	£10m
Standard Chartered Bank			£10m	£10m
Clydesdale Bank			£5m	£5m
<b>Building Societies</b>				
Nationwide			£10m	£10m
Local Authorities				
All Local Authorities inclu Fire	uding Police &		£5m	£5m
<b>Money Market Funds and</b> Maximum limit of £10m pe		Dated Bond funds	£60m	£10m
Credit Ratings				
	<b>Fitch</b> LT ST	<b>Moodys</b> LT ST	S&P Lt st	
Minimum Criteria (unless Government backed (please note credit ratings a	· · · · · · · · · · · · · · · · · · ·	A3 P-1/P-2 method of selecting counterparty)	A A-1/A	-2

(please note credit ratings are not the sole method of selecting counterparty)

#### Limit

Investment of surplus funds is permitted in each of the above organisations, limits can only be exceeded or another organisation approved with written permission of the Chief Financial Officer.

## **Deposit Periods**

The maximum period for any deposit is based on the Link Asset Services suggested Duration matrix with a maximum of 6 months. These limits can only be exceeded with the written permission of the Chief Financial Officer.

Hub scheme deposit periods are dependent on the lifetime of the associated scheme.

255

## EAST RENFREWSHIRE COUNCIL

#### AUDIT AND SCRUTINY COMMITTEE

#### 26 September 2023

#### Report by Director of Business Operations & Partnerships

#### NATIONAL FRAUD INITIATIVE - UPDATE

#### PURPOSE OF REPORT

1. To provide an update on the National Fraud Initiative (NFI) in Scotland and the work carried out by East Renfrewshire Council in 2022/23.

#### RECOMMENDATION

2. It is recommended that the Committee considers the report and notes the action taken in respect of the National Fraud Initiative (NFI) in East Renfrewshire Council for 2022/23.

#### BACKGROUND

3. Audit Scotland, working closely with public bodies, external auditors and the Cabinet Office, has completed another major data sharing and matching exercise – the National Fraud Initiative (NFI). These exercises make a significant contribution to the security and transparency of public sector finances by confirming that services are provided to the correct people and by reducing fraud and error.

4. These exercises are undertaken every two years and are linked to the statutory audits of the participating bodies.

5. Further work in this area is being highlighted to the Committee through the report on "Managing the risk of Fraud and Corruption – Fraud Response Statement 2022/2023".

#### REPORT

6. The NFI is a counter-fraud exercise across the UK public sector which aims to prevent and detect fraud. Data matching is an effective and efficient way to identify areas for further investigation by connecting discrepancies between different data sets, which include the Electoral Register, HMRC information on pensions and income, Student Loans, immigration and Department of Work and Pensions (DWP) records.

7. The success of the NFI comes primarily from the public bodies who:

- Investigate the NFI data matches
- Identify and stop fraud and errors
- Recover overpayments
- Hold fraudsters accountable
- Improve their systems

8. East Renfrewshire has a single point of contact for NFI and a well-established internal network of departmental contacts, covering areas such as Housing Benefit; Council Tax Reduction; Council Tax Single Persons Discount; Blue Badges; Housing waiting lists; Payroll, Accounts Payable (Creditors) and Business Rates. Each area takes responsibility for comparing their own data sets and for subsequent recovery or follow up action as appropriate.

9. Within the Council 2,810 matches were reported in the 2022/23 NFI exercise (2020/21 3,026). The decrease in matches of 216 is due to reductions in Accounts Payable (Creditors) and Council Tax Reduction, being offset by increases in Housing and Payroll. As previously reported the Integra Purchase to Pay system has a robust control environment, with the NFI matching exercise confirming that. Increases in Housing matches are due to administration errors, less customer contact during the Covid-19 pandemic and staff turnover. Increases in Payroll matches are due to casual/supply staff who are employed with ERC and other local authorities at the same time. This is due to the nature of these roles and the lack of guaranteed working hours with one employer. The other match reason is leavers who have left ERC and joined another Local Authority on the same date. Every high risk match (239) and all Single Person Discounts (SPD) (1,010) were investigated – see Table 1. The remaining cases were categorised as medium or low risk and a sample of these cases were also investigated.

Category	High	Medium	Low	Total
Council Tax Reduction	20	34	79	133
		14	266	202
Blue Badges	6	11	266	283
Housing Benefit	10	7	5	22
Housing	142	191	-	333
Payroll	61	57		118
Accounts Payable (Creditors)			911	911
Business Rates	tbc	tbc	tbc	tbc
Total	239	300	1,261	1,800
Single Person Discount (SPD)				1,010
				2,810

Table 1

10. The majority of high risk matches relate to Housing and Payroll. Housing are reviewing how the administration errors reported at paragraph 9 can be resolved. Payroll matches had reduced during the Covid pandemic and are in line with pre-pandemic levels due to the reasons highlighted above. No significant issues were identified within these matches and all relevant updates have been processed.

11. The data for Business Rates has not yet been received, and will be carried out during autumn 2023. Data matches will be investigated by Renfrewshire Council (who administer Business Rates/ Non Domestic Rates on behalf of ERC).

12. Concessionary travel is being added to the data matching exercise. Transport Scotland, the National Entitlement Card (NEC) Programme Office, Audit Scotland and the UK Public Sector Fraud Authority are taking action this summer to identify where NEC holders have not been marked as deceased. A data processing agreement has been signed by ERC to allow data extracts to be completed and support this change.

13. Mitigating potential fraud across all areas is a matter for each service area and there are a number of roles across the Council that have specific remits to eradicate or reduce fraud taking place at source (e.g. Tenancy Enforcement Officers and Internal Audit) and all employees are encouraged through the Code of Conduct and Anti-Fraud and Bribery Strategy to report suspicions of fraud.

## OUTCOMES FROM ERRORS INVESTIGATED

14. In 2022/23 the Council has 12,718 live Single Person Discounts (SPD) granted against a Council Tax base of 40,650 households (31%). In monetary terms, this discount amounts to  $\pounds$ 4.8m per annum (excluding water and waste water). The 2022/23 NFI data-matching exercise highlighted 1,010 cases where SPD had been awarded and may no longer be valid. Following further investigation with customers, this resulted in a cancellation of 270 SPDs, which equates to an annual saving in 2023/24 of a maximum of £146,095 – this figure may be revised downwards as more evidence from customers is received. (As a comparator, in 2020/21 the resulting saving was £77,499). SPD was cancelled from 1st April 2023 and retrospective Council Tax demands issued with amounts being actively recovered in line with Council Tax legislation.

15. As part of the high risk review, 1 claimant error was identified within Housing Benefit. This is valued at £1,241 with recovery action underway.

## OTHER RELATED INITIATIVES

16. The Benefits Section receives information on an ongoing basis via an electronic interface with HMRC called Verify Earnings and Pensions (VEPS). Through this interface, the Council is provided with employment and pension information for Housing Benefit (HB) claimants on an ongoing basis. Any new earnings (or new pension income) for those in receipt of HB is reported to our team through the interface, as are changes to earnings or pension levels. The functionality also allows our team to notify HMRC of new HB claims and within 48 hours of the claim being notified, ERC are supplied with the earnings and /or pension levels for the claimant. This facility assists with benefit processing, as there is less reliance on claimants to provide evidence of their income.

17. Under national welfare reforms, the Department of Work and Pensions (DWP) set up a fraud and error investigation service (FES). The DWP FES team continue to protect the Council's interests and to mitigate our risk against Housing Benefit fraud. Council and FES investigations into HB fraud can result in Housing Benefit Overpayment (HBO), the imposition of an administration penalty (i.e. half of the amount of the overpayment) or the potential for prosecution for HB fraud. Since we last reported in September 2022, there have been no new referrals, and there is no further information from the DWP on the 1 previous referral. The reduced levels of fraud in this area, are partly due to a reduced Housing Benefit caseload, with the move to Universal Credit, and the effective control environment.

18. The Council is also a member of various networks which circulate and share information about potential scams and frauds. This information is shared routinely across services for learning and development purposes.

#### NEXT STEPS

19. The NFI website will be available until February 2024 when the majority of investigations will be completed and all outcomes will be recorded and closed off in order that the Cabinet Office can calculate the total outcomes from the 2022/23 exercise.

#### FINANCE AND EFFICIENCY

20. While the recovery through the NFI exercise was relatively low for 2022/23 at £147,336, the main benefit from carrying out the exercise is the reduction in ongoing fraud and the deterrent effect gained from regular data matching.

#### PARTNERSHIP WORKING

21. The follow up work carried out through the NFI exercise has been through partnership working with the following ERC teams; Housing Benefit & Discretionary Payments, Council Tax, Accountancy; Housing; Customer First; Payroll, Accounts Payable (Creditors). Renfrewshire Council also supported on Non Domestic rates.

#### CONCLUSION

22. The Council has a robust and effective approach to NFI, which is complemented by existing fraud prevention measures.

#### RECOMMENDATION

23. It is recommended that the Committee considers the report and notes the action taken in respect of the National Fraud Initiative (NFI) in East Renfrewshire Council for 2022/23.

### **REPORT AUTHOR**

Alison Ballingall, Senior Revenues Manager

For further information please contact Louise Pringle, Director of Business Operations & Partnerships, louise.pringle@eastrenfrewshire.gov.uk

#### **BACKGROUND PAPERS**

• National Fraud Initiative – Update, Audit & Scrutiny Committee, 29 September 2022

### EAST RENFREWSHIRE COUNCIL

#### AUDIT AND SCRUTINY COMMITTEE

#### 26th September 2023

#### Report by Chief Executive

#### <u>MANAGING THE RISK OF FRAUD AND CORRUPTION –</u> <u>FRAUD RESPONSE STATEMENT 2022/23 &</u> <u>AUDIT SCOTLAND FRAUD IRREGULARITY 2022/23 REPORT</u>

#### PURPOSE OF REPORT

1. In order to demonstrate compliance with the Code of Corporate Governance, this Fraud Response Statement provides an overview of measures in place across East Renfrewshire Council to address Anti-Fraud, Bribery and Theft, managing the risk of fraud and corruption, and to provide an update on actions undertaken during 2022/23 where appropriate.

2. In addition, this report includes East Renfrewshire Council's response to the Fraud and Irregularity 2022/23 report published by Audit Scotland in July 2023. This report is a summary of the cases of fraud and other irregularities at public bodies reported by external auditors for the financial year 2022/23. A copy of this report is available on the Audit Scotland website <a href="https://www.audit-scotland.gov.uk/publications/fraud-and-irregularity-annual-report-202223">https://www.audit-scotland.gov.uk/publications/fraud-and-irregularity-annual-report-202223</a>

#### RECOMMENDATIONS

- 3. It is recommended that the Audit and Scrutiny Committee
  - notes the content of the Fraud Response Statement and the work being undertaken across the Council in relation to managing the risk of fraud and corruption and the reporting already in place; and
  - considers the feedback provided in the context of the comments made in the Audit Scotland report Fraud Irregularities 2022/23.

#### BACKGROUND

4. The Council is committed to fighting fraud and bribery, whether attempted from inside or outside of the authority, in order to protect public funds. Suppliers, contractors, employees, members and service users are expected to act with integrity and without intention to commit fraud or bribery against the Council.

5. It is recognised that there is increased financial pressure on businesses and employees due to the Covid-19 pandemic and more recently the Cost of Living with a potential heightened risk of fraud being attempted. Services continue to review existing controls to ensure that they are still effective and appropriate and at the same time introduce new controls to address new risks. Measures like these outlined in this report have always been important but the unprecedented challenges and the opportunities it has presented for fraudsters, bring a renewed focus on ensuring effective governance and controls are in place.

6. Within the Code of Governance, work to address fraud, bribery and theft is undertaken in line with the Chartered Institute of Public Finance & Accountancy (CIPFA) Code on "Managing the Risk of Fraud and Corruption" which sets out the principles that define the governance and operational arrangements necessary for an effective counter fraud response. The Code is applicable to all public services organisations and is comprised of five key principles, which are to.

- acknowledge the responsibility of the governing body for countering fraud and corruption
- identify the fraud and corruption risks
- develop an appropriate counter fraud and corruption strategy
- provide resources to implement the strategy and
- take action in response to fraud and corruption.

7. A revised Anti-Fraud, Bribery and Theft Strategy 2022 - 2027 written in line with the CIPFA Code above, was approved by the Corporate Management Team on 7th December 2022. The revised strategy aims to promote an attitude of zero tolerance to fraud. No fraud is acceptable, regardless of the value or scale.

8. The CIPFA Code recommends that an annual report, or Fraud Statement, is considered setting out the fraud and corruption risks and the steps taken to prevent these The previous Fraud Statement was considered and approved by the Audit and Scrutiny Committee on 29th September 2022 and this report provides an updated overview of measures in place to address Anti-Fraud, Bribery and Theft and of work undertaken during 2022/23 where appropriate.

### Audit Scotland Report – Fraud and Irregularities 2022/23 Update – Overview

9. The Fraud Irregularity Update 2022/23 shares risks and case studies to support the Scottish Public sector in the prevention of fraud. The report sets out the cases identified during 2022/23 including the details of the control weaknesses which contributed to these cases. External auditors identified 12 cases of fraud or irregularity totalling over £139,000 in audited bodies in 2022/23 (7 cases totalling £401,500 were identified in 2021/22).

10. Specific recommendations in this report are that Public bodies should ensure they have effective counter-fraud arrangements which includes:

- effective counter-fraud governance arrangements
- a counter-fraud strategy and regularly reviewing counter-fraud plans
- regular assessment and review of internal controls and
- consider the control weaknesses identified in the report.

11. These recommendations have been considered in relation to practices within the Council to proactively try and identify where the risks and potential weaknesses in controls may exist and to ensure that appropriate measures have been taken or are in place to prevent these happening within East Renfrewshire Council.

#### MEASURES IN PLACE TO ADDRESS ANTI-FRAUD, BRIBERY AND THEFT

#### Governance

12. The Anti-Fraud, Bribery and Theft Strategy 2022 - 2027, sets out a range of approaches within the Council to identify and minimise fraud and corruption risks. These include independent reviews of adequacy, efficiency and effectiveness of internal controls by Internal Audit, ensuring all recruitment is undertaken in line with the Recruitment and Selection Policy and that orders and contracts are awarded in accordance with the Council's approved Contract Standing Orders and Financial Regulations.

13. The Council has put in place a range of policies and procedures to support the Strategy to ensure that appropriate action is taken to prevent, detect and investigate fraud. A range of data and intelligence analysis will be undertaken to detect fraud (or attempted fraud) at the earliest opportunity and appropriate sanctions (including disciplinary, regulatory and criminal) will be taken. East Renfrewshire Council will investigate fraud referrals and seek appropriate redress where possible.

14. The Audit and Scrutiny Committee provides a scrutiny role in relation to the application of the Anti-Fraud, Bribery and Theft Strategy. The investigation of suspected fraud or bribery is normally carried out by the Internal Audit team and is reported to the Audit and Scrutiny Committee quarterly by Internal Audit.

#### ICT and Cyber Crime

15. Guidance, policies and risk assessments provided throughout the Covid-19 period have been retained as these continue to provide pertinent guidance across a range of cyber and information security topics. These cover information security when working at home; how to manage information on personal devices; use of strong passwords/passphrases and phishing awareness. Campaigns continue to check our users' response to potential phishing emails which continues to help shape further controls and training with all employees who click during campaigns receiving tutor led targeted training.

16. It is important that East Renfrewshire Council has a trained, security focused workforce capable of identifying suspicious communications and requests, and more importantly know how to react to these. It is vital to create an holistic approach to detecting potential fraud including, but not limited to: Online fraud; User account fraud; Phishing and ransomware; False invoicing; False IT Service support calls and/or emails. This year the Council as introduced an additional tier of email protection as part of defence-in-depth, giving staff visual cues on the security profile of emails where these emails have passed through all other security checks, providing indicators such as such as first time receipt from sender, potential signs of phishing etc.

17. East Renfrewshire Council participates in a wider UK programme to identify and prevent phishing attacks on the public sector by asking staff to forward suspicious emails to <u>scan@netcraft.com</u> as well as <u>information.security@eastrenfrewshire.gov.uk</u> This results in suspicious content being addressed and blocked from continuing to proliferate across the public sector.

18. Both online and tutor led Information and Cyber Security Training continue to provide employees with security focused information for both their work and personal life. Mandatory online training has been increased to yearly (from every 2 years) at the request of the Corporate Management Team reinforcing the importance of security to the Council and ensuring this focus remains.

19. Specific "Focus On" sessions continue to provide tutor led short topic targeted sessions covering areas including Passwords and Phishing. An in-person cyber exercise was held in September 2022 with further similar sessions to be run every 3 years. Department Management Teams (DMTs) are progressing with their Business Continuity Plans (BCP) after cyber sessions were delivered aimed at enhancing awareness of potential consequences related to cyber incidents and to think in advance about how ready they are to respond. A further in person cyber day for ICT, ISF (Information Security Forum) and CRMT (Crisis Resilience Management Team) is scheduled for September 2023 aimed at building wider cyber security awareness. This work also stresses to employees that they are the Council's strongest defence against such threats and malicious actors who may be attempting to gain access to Council information, computing systems and networks. Employees are trained to always be suspicious and question, not just react, when something is unusual or not expected.

20. The Council actively participates in the National Cyber Security Centre (NCSC) Active Cyber defence programme which provides tools and services which seek to reduce the harm from cyber-attacks and protect against a range of security threats and is an active member of the Scottish Local Authority Security Group (SLAISG) Scotland's WARP (warning, advice and reporting point) which facilitates the sharing of advice, best practice and potential cyber threats and attacks across the public sector.

21. The Council continues to invest in managed ongoing vulnerability management across its server, desktop and M365 estate resulting in all assets being monitored for vulnerabilities and out of date software. A managed cyber security operations centre (CSOC) ensures key assets across the network are pro-actively monitored for malicious and unusual activity and provides an additional layer or protection from malicious actors attempting to gain a foothold within the network with the aim of breaching our information and systems confidentiality, integrity and availability. The Council are in the process of engaging the services of a CIR (Cyber Incident Response) organisation who would provide, if required, immediate technical response and recovery assistance in the event of a cyber-attack.

22. It is important that the Council maintains up to date and patched software and applications. Old and outdated systems can become vulnerable and exploited by hackers and cyber criminals and updates assist in keeping Council computing networks and information safe. The Digital Transformation Team, working closely with ICT, continue to ensure that applications and operating systems are patched and updated including the removal of old version of the Windows operating system. This activity requires ongoing and continued support from departments, management and employees.

23. As recommended in the Audit Scotland Fraud Irregularities Update 2021/2022, a review of the independent review and associated recommendations that were commissioned by the Scottish Environment Protection Agency (SEPA) following a ransomware attack on its systems was undertaken to ensure that the work outlined above in this report, in addition to other measures, would reduce the likelihood of East Renfrewshire Council being subject to a similar attack.

24. Political tensions in Ukraine have resulted in the UK and the public sector being on heighted security threat. East Renfrewshire Council continues to address areas highlighted by the National Cyber Security Centre during such times of threat.

25. East Renfrewshire Council is the first Scottish Local Authority to take part in threat intelligence feeds direct into technical areas of the network (firewalls) to further add to defence-in-depth and prevent malicious actors gaining a foothold across the network.

### **Procurement**

26. The Procurement Team are included in a working group with Scotland Excel looking at information that could be requested during tender stage and thereafter responses shared with Police Scotland. This working group has been established due to a recognition that fraud of all kinds, including procurement fraud, increased during the recession, that opportunist suppliers have emerged during Covid-19 and that cyber-fraud is on the rise with the new opportunities made possible by the Internet. There is also growing concern that organised crime is engaging in procurement fraud and appropriate steps have been taken to minimise the risk of this within East Renfrewshire Council.

27. In addition to this work, Procurement include in high value or high-risk contract "The Single Procurement Document (Scotland) standard qualification questionnaire which was supplied by Scottish Ministers for all regulated procurements. Sections within this which support management of the risk of fraud and corruption include – Criminal Convictions; Conspiracy; Corruption; Money Laundering; Payment of Taxes; Blacklisting; Bankruptcy and Arrangement with Accounts Payable.

#### Health and wellbeing

28. The Council recognises that there are increasing levels of mental health issues within the workforce which could result in some employees requiring additional wellbeing support. The Council has a Health and Wellbeing Plan and has undertaken a health and wellbeing survey to gain feedback from employees. Health and Wellbeing officers have been introduced to support employees and the Council promotes and offers a range of work-life balance options and signposts employees to a wide range of support organisations who can provide assistance. Managers are encouraged to have regular contact with employees and enquire about their health and wellbeing and to watch out for signs of mental health in the workforce. This is supported by training for managers and employees. Since the pandemic the Council's employee counselling services continues to see a high number of employees accessing the services (which can be accessed via manager or self-referral). This service continues to be promoted alongside other support mechanisms for employees.

#### Payment/Insurance/Payroll and HR

29. The Council has established financial, HR/payroll and Council Tax systems with all procedures well documented and guidance available on the Council Intranet which assists employees to work in hybrid arrangements. These systems incorporate hierarchies of control so that there are automatic limits and reports on what individual employees can do.

30. Inventories of furniture and equipment continue to be maintained including items taken home to support hybrid working by employees. This continues to be reviewed in light of "The Way We Work" Project.

31. Specific controls are in place across all processes, in particular "higher risk" (for example payment or cash involved) to ensure risk of loss through fraud is minimised. This includes processes to prevent fraudsters seeking either directly or indirectly (through customers or suppliers) to elicit funds from the Council through misleading/false information. To help ensure employees remain aware and vigilant examples or cases of fraud are discussed and reviewed and any required changes to processes to prevent such fraud implemented.

32. HR and Payroll Teams continue to maintain controls around recruitment including right to work checks and the payment of allowances. The team are vigilant and have seen an increase in fraudulent emails requesting changes to employee details. Changes, such as these, are only made where appropriate authorisation is provided.

33. There is a "segregation of responsibilities" including checks upon system user access and within reconciliations are all in place. This approach is a fundamental part of mitigating the risk of fraud being perpetrated and protects both employees and mitigates the risk of Internal or External Fraud being perpetrated against the Council.

34. Communications and sharing of information are vital in relation to potential frauds which helps to mitigate the risk of frauds being perpetrated, with appropriate actions taken as required.

35. The Revenue Teams work closely with the Department of Work and Pensions (DWP) Fraud & Error Services (FES) in relation to potential Housing Benefit fraud. The team also receive "alerts" through the National Anti-Fraud Network (NAFN) and, occasionally, information from customers/suppliers that their emails have been hacked and warning of unauthorised requests to change bank details. Controls are already in place to mitigate the risk of any fraudulent activity such as this.

36. As part of the Insurance claim process controls are in place to help mitigate the risk of fraudulent claims.

37. The Anti-Money Laundering Policy was revised in 2021 and now includes guidance for employees on how to recognise money laundering, procedures for reporting concerns and training/measures to prevent money laundering in relation to payments made to the Council.

38. The Criminal Finances Act 2017 made it an offence for a Council to fail to prevent an associated person from criminally facilitating the evasion of tax. Although measures are in place to address this, a Policy based around best practice principles is currently being prepared to formally set out the processes and policies which are in place to prevent the facilitation of such tax evasion.

### **REPORTING AND POTENTIAL FRAUD 2022/23**

39. As part of the Intern Audit Progress report considered every 3 months by the Audit and Scrutiny Committee the Chief Internal Auditor provides an update on the requests for assistance which are always dealt with using Internal Audit "Fraud Contingency". Two fraudulent matters were brought to Internal Audit's attention and investigated during 2022/23.

40. East Renfrewshire Council has an effective approach to the National Fraud Initiative (NFI). The NFI is a counter-fraud exercise across the UK public sector which aims to prevent and detect fraud. Data matching is an effective and efficient way to identify areas for further investigation by connecting discrepancies between different data sets, which include the Electoral Register, HMRC information on pensions and income, Student Loans, immigration and Department of Work and Pensions (DWP) records.

41. East Renfrewshire has a single point of contact for NFI and a well-established internal network of departmental contacts. A comprehensive report outlining the National Fraud Initiative – update 2022/23 will be considered by the Audit and Scrutiny Committee on 28th September 2023.

42. In the event of any potential fraud or concern being identified, appropriate escalation is in place through local management, East Renfrewshire Council Senior Management, Internal Audit and Police Scotland involvement where appropriate.

#### FINANCE AND EFFICIENCY

43. There are no financial implications of this report although it is hoped that by strengthening the approach to anti-fraud, theft and bribery and streamlining the associated documents will minimise the risk to the Council of any financial or reputational risk.

#### CONSULTATION

44. A range of colleagues from across the Council including the Head of Accountancy, Chief Auditor, Chief Legal Officer, Chief Procurement Officer, Head of HR and Corporate Services, Senior Revenues Manager, Information Security and Digital Risk Officer, Compliance Officer, Economic Development and Inclusive Growth Manager have also been consulted as appropriate.

#### IMPLICATIONS OF THE PROPOSALS

45. There are no direct implications of the proposals in this report specifically in terms of staffing, property, legal, ICT, Subsidy Control, equalities, sustainability and climate change.

#### CONCLUSION

46. This Fraud Response Statement provides an overview of measures in place across East Renfrewshire Council to address Anti-Fraud, Bribery and Theft, managing the risk of fraud and corruption, and to provide an update on actions undertaken during 2022/23. This report provides the evidence to demonstrate full compliance with the Code of Corporate Governance.

#### RECOMMENDATIONS

47. It is recommended that the Audit and Scrutiny Committee

- notes the content of the Fraud Response Statement and the work being undertaken across the Council in relation to managing the risk of fraud and corruption and the reporting already in place; and
- considers the feedback provided in the context of the comments made in the Audit Scotland report Fraud Irregularities 2022/23.

#### **REPORT AUTHOR**

Gill Darbyshire

Chief Executive's Business Manager, 07718 422 036 gill.darbyshire@eastrenfrewshire.gov.uk

7th September 2023

# BACKGROUND PAPERS

Audit Scotland Report – Fraud & Irregularity 2022/23, Published July 2023
 <u>https://www.audit-scotland.gov.uk/publications/fraud-and-irregularity-annual-report-</u>

## <u>202223</u>

• National Fraud Initiative – Update 2022/23, Audit and Scrutiny Committee, 28th September 2023

• Managing the Risk of Fraud and Corruption Fraud Response Statement 2021 – 2022, Audit and Scrutiny Committee, September 2022

### EAST RENFREWSHIRE COUNCIL

#### AUDIT AND SCRUTINY COMMITTEE

#### 26th September 2023

#### Report by Chief Executive

#### REVIEW OF THE STRATEGIC RISK REGISTER AND RISK MANAGEMENT PROGRESS

#### PURPOSE OF REPORT

1 This report provides the latest annual update of the Council's Strategic Risk Register and a summary of risk management progress. The previous update of the Strategic Risk Register was considered by the Audit and Scrutiny Committee on 30th March 2023 and by Cabinet on 7th September 2023.

#### RECOMMENDATIONS

2 The Audit and Scrutiny Committee is asked to consider and note the development of the Council's Strategic Risk Register noting that this is considered a "live" document and will be updated and amended by the Corporate Management Team (CMT) as appropriate.

#### BACKGROUND

3 The Strategic Risk Register (Appendix 1) sets out the key strategic risks to be considered by East Renfrewshire Council and details the actions that management has put in place to manage these risks. Each service has an operational risk register to record day to day and service specific risks.

4 The previous update of the Council's Strategic Risk Register was considered by the Audit and Scrutiny Committee on 30th March 2023.

5 Several risks have been amended to include additional control measures and the risks have been rescored for significance. A thorough review of all risks on the register has been undertaken by the Corporate Management Team (CMT). There are now 36 risks of which 11 are evaluated as high and 25 as medium. Where a risk has been evaluated as "low" it will be removed from the Strategic Risk Register and monitored within Departmental or Operational registers if appropriate.

6 The Strategic Risk Register is reviewed and updated frequently as appropriate to reflect the current "live" situation and therefore liable to change. The Strategic Risk Register in Appendix 1 to this report is therefore reported below as dated (18th September 2023).

7 Where risk numbers are not sequential within the Register this is as a result of a risk having been removed from the Strategic Risk Register.

8 Relevant significant risks which may impact on the achievement of the Council's outcomes relating to the work of the Integrated Joint Board and the Culture and Leisure Trust have been considered as part of this update.

## REPORT

#### 9 The following risks remain as high risks:

9.1 Ensuring sufficient catchment places for East Renfrewshire children and young people across all sectors in light of impact of new residential developments – in particular the Local Development Plan. (Risk 2.3 - High)

9.2 Closure of facilities (related to Trust) as a result of unforeseen failure or management practices resulting in loss of attendance, revenue, damage to reputation and increased management fee. (Risk 2.4 - High)

9.3 Full or partial operational loss or restrictions on the use of school/nursery buildings due to fabric/operational maintenance issues, leading to significant disruption to learning and teaching and a wider impact on children and young people. Inability to meet statutory duties around the provision of education/Early Learning Childcare (ELC). (Risk 2.13 – High)

9.4 Increase in older people, particularly very old, due to demographic changes leads to an over demand on certain services and failure to meet legislation, overspend and negative publicity. (Risk 5.1 – High)

9.5 Risk of failure of a key care provider, including care home, care at home and other care provider due to financial instability, staff recruitment and selection difficulties or significant care concerns. Consequences could include: disruption to service delivery, requirement to implement contingency plans, impact on individuals and families with potential disruption to care arrangements. (Risk 5.2 – High)

9.6 Interruption to service or total inability to provide ICT services, resulting in impact to Council business, due to the loss of the Barrhead Data Centre and/or other critical infrastructure components due to fire, vandalism, equipment malfunction (including environmental controls). (Risk 6.7 - High)

9.7 The Covid-19 Pandemic reduces community activity and diverts staff resources away from being able to identify, plan and deliver Participatory Budgeting (PB) opportunities resulting in the Council failing to meet its goal of 1% of spend being via Participatory Budgeting. (Risk 6.24 – High)

9.8 The Covid-19 Pandemic reduces community activity and diverts staff resources away from being able to identify, plan and deliver Participatory Budgeting (PB) opportunities resulting in the Council failing to meet its goal of 1% of spend being via Participatory Budgeting. (Risk 6.24 – High)

### 10 The following risk was rescored from high to medium:

10.1 Inability to continue to deliver East Renfrewshire Council's preferred (or at least an acceptable) model of 1,140 hours of free early learning and childcare (ELC) which locally addresses the principles of quality, flexibility, accessibility and affordability. (Risk 1.1-Medium)

10.2 Increase in the number of children and adults with additional support requirements leading to a rise in demand which impacts on our ability to provide services. (Risks 2.2 - Medium). (Risks 2.2 - Medium)

#### 11 The following risk was rescored up from medium to high:

11.1 Loss of data or interruption to service due to cyber-attack from internal or external malicious actors, or indiscriminate malicious programmes, deriving from both Council operations and those of its supply chain. (Risk 6.12 – High)

11.2 Our major works capital programmes face unanticipated challenges as a result of external factors, during the lifespan of projects. These challenges have a detrimental impact on the costs and / or timescales relating to their delivery. Examples of the factors that could lead to pressures include Covid-19, EU Exit, the Ukrainian War and cost and technical solutions associated with achieving "Get to Zero" specifications. (Risk 6.22 – High)

#### 12 The following risks were added to the register:

12.1 The introduction of the Scottish Government's new approach to out of school care provision places increased demands on the authority in: ensuring quality of provision/supporting the development of new services and managing parental demand for new services. (Risk 1.5 – Medium)

12.2 Full or partial operational loss or restrictions on the use of school/nursery buildings due to fabric/operational maintenance issues, leading to significant disruption to learning and teaching and a wider impact on children and young people. Inability to meet statutory duties around the provision of education/ELC. Inability to provide safe working/teaching environments in line with health and safety requirements. (Risk 2.13 – High)

12.3 Lack of affordable temporary and permanent accommodation to meet the statutory homeless duties and wider housing need. (Risk 3.9 – High)

12.4 Significant pressures and lack of service capacity impacts on service delivery and quality standards. Impact on service users and carers. (Risk 5.3 – Medium)

12.5 Significant and prolonged disruption to the Electricity Network impacts on normal service delivery and heightens vulnerabilities within our communities. Prominent risks include National Electricity Transmission System (NETS) Failure or planned Rota Load Disconnection. (Risk 6.27 – Medium)

12.6 Unplanned disconnection of analogue telephone lines as part of Ofcom retirement of analogue telephone networks such as the Public Switched Telephone Network (PSTN) by the end of 2025 could disrupt Council services including communications, asset management and technology operations. (Risk 6.28 – High)

12.7 Due to increased demand for health and social care services and associated capacity challenges, the Integrated Joint Board (IJB) may require to approach the Council to seek additional funding to support service delivery. (Risk 6.29 – Medium)

13 **The following risks have been removed** from the Strategic Risk Register since this was last considered by the Audit and Scrutiny Committee on 30th March 2023.

13.1 Ongoing threat of Covid-19 impacts on the Council's ability to provide education to children and young people, either through significant rates of absence or school/class closures in schools across the authority. Higher rates of staff absence due to impact of Covid-19 cases

and the need for self-isolation. Ongoing impact of school closures on attainment of young people. (Risk 1.4)

• Removed: Covid-19 is no longer monitored in the same way across Education and is now mainstreamed in to day-to-day absence management.

13.2 Covid-19 pandemic leads to customer anxiety, affects demand, attendances and revenues, impedes full recovery and results in an increased management fee. Combined with a requirement for rescheduling and reprogramming throughout the year affecting venue availability and high rates of staff absence, the national trend of loss of staff to the sector following lockdown and an inability to recruit, all continue to impact the ability to provide high quality services across all venues. (Risk 2.8)

• Removed: Covid-19 no longer has the same impact on day-to-day operations.

13.3 Failure to pay invoices, Covid-19 related payments and specific Educational Benefits Payments, within a specified timeframe (Local Government Benchmarking Framework indicator/Government requirements) or failure to pay said types of payments correctly (either through fraud or error), which could lead to cessation of supplies; risks to delivery of critical services; inappropriate payments; loss of funds to the Council; reputational damage to Council; issues with insurers; detrimental business/personal financial impact and possibly, legal action. (Risk 6.8)

• Removed: This is no longer a strategic risk and will be managed as an operational risk.

14 **The following risk descriptions were amended** to reflect the current position or provide further clarity (additions in bold, removed text with line through and revised risk included below for clarity) on this occasion.

14.1 An increase in the scope and number of eligible children impacts on our ability to provide sufficient Early Learning Childcare (ELC) places to deliver on the statutory entitlement of 1,140 hours of funded childcare in line with the principles of quality, flexibility, accessibility and affordability. Differences in the demand for models of provision across the authority results in a disparity of provision in each community. Inability to continue to deliver East Renfrewshire Council's preferred (or at least an acceptable) model of childcare (ECL) which locally addresses the principles of quality, flexibility, accessibility and affordability. (Risk 1.1 – Medium)

• An increase in the scope and number of eligible children impacts on our ability to provide sufficient Early Learning Childcare (ELC) places to deliver on the statutory entitlement of 1,140 hours of funded childcare in line with the principles of quality, flexibility, accessibility and affordability. Differences in the demand for models of provision across the authority results in a disparity of provision in each community. (Risk 1.1)

14.2 An increase in the number of families choosing to access their child's statutory entitlement in a Funded Provider results in an increased financial impact on the budget. Expectation of increases in the sustainable rate resulting from rate reviews/national policy results in increased financial impact on the budget. Scottish Government Funding Follows the child guidance in relation to parents accessing Early Learning and Childcare (ELC) in their choice of provider will have a significant financial

impact on budget. Review of sustainable rates places increased pressure on the budget. (Risk 1.2 – Medium)

• An increase in the number of families choosing to access their child's statutory entitlement in a Funded Provider results in an increased financial impact on the budget. Expectation of increases in the sustainable rate resulting from rate reviews/national policy results in increased financial impact on the budget. (Risk 1.2)

14.3 Ensuring sufficient catchment places for East Renfrewshire children and young people across all sectors in light of **inward migration including the** impact of new residential developments – in particular the Local Development Plan. (Risk 2.3 - High)

14.4 Increase in the number of children and adults with additional support requirements leading to a rise in demand **which impacts on our ability to provide services**. (Risks 2.2 - Medium)

14.5 Reduced central government funding and **new grant conditions** leading to failure to support the current level of service provision leading to public discontent and negative effect on the Council's reputation and increased pressure to draw down council reserves on future years' budgets. (Risk 6.1 – Medium)

14.6 Our major works capital programmes (including City Deal projects) face significant pressures unanticipated challenges as a result of external factors raw material costs, supplier costs, supply chain or contractor difficulties as a result of Covid-19, Brexit and the war in Ukraine. external factors, during the lifespan of projects. This will These challenges have a detrimental impact on the costs and/or timescales related to the delivery of projects. These challenges have a detrimental impact on the planned capital plan and Gross Value Add of any project. Challenges may be caused by external factors such as inflation. -costs and / or timescales relating to their delivery. Examples of the factors that could lead to pressures include Covid-19, EU Exit, the Ukrainian War and cost and technical solutions associated with achieving "Get to Zero" specifications. (Risk 6.22 – Medium)

• Our major works capital programmes (including City Deal projects) face unanticipated challenges as a result of external factors, during the lifespan of projects. These challenges have a detrimental impact on the planned capital plan and Gross Value Add of any project. Challenges may be caused by external factors such as inflation. (Risk 6.22)

## **RISK TOLERANCE**

	4		6.29	5.1; 5.2: 6.7; 6.24	
Likelihood	3		1.1 1.5; 2.12	2.2; 4.4; 5.1; 6.4; 6.14; 6.22; 6.26; 6.27	2.3; 2.4; 2.13; 3.9; 6.1: 6.12: 6.28
Likel	2			1.2; 2.6; 3.1; 3.3; 6.3; 6.6; 6.18	3.5; 3.7; 3.8; 4.1; 4.2: 5.3
	1				
		1	2	3	4
			Imj	pact	

## 15 Map of strategic risks in East Renfrewshire Council

Risk Score	Overall Rating
11 to 16	High – RED
5 to 10	Medium – Orange
1 to 4	Low – Green

Outcome	Low Risk	Medium Risk	High Risk	Total
All children in East Renfrewshire experience stable and secure childhood and succeed	-	4		4
East Renfrewshire residents are healthy and active and have the skills for learning, life and work	-	3	3	6
East Renfrewshire is a thriving, attractive and sustainable place for residents and businesses	-	5	1	6
East Renfrewshire residents are safe and live in supportive communities	-	3	-	3
Older people and people with long term conditions in East Renfrewshire are valued; their voices are heard and they enjoy full and positive lives	-	1	2	3
Our Strategic Outcomes: Customer, Efficiency and People	-	9	5	14
Total Strategic Risks	-	25	11	36

#### **RISK APPETITE**

16 The term "risk appetite" describes the attitude towards the amount of risk the Council is prepared to accept in trying to achieve outcomes. The Council's appetite to risk, as set out in the Risk Management Strategy 2023 – 2025, is illustrated below.

17 Following discussion at the Cabinet on 23rd February 2023 a further report on risk appetite, in relation to reputational risk, will be considered by the Audit and Scrutiny Committee on 26th September 2023 to consider if this continues to reflect the Council's appetite for that risk area and a further report brought back to Cabinet in due course for consideration.

	Una	cceptab	le to ta	ke		High	ner willi	ngness	to take	e risks		
	1	2	3	4	5	6	7	8	9	10		
Reputation												
Compliance												
Financial												
People and culture												
Operational Services												
Major change activities												
Environmental and social responsibility												

#### **RISK PROGRESS**

18 The Corporate Management Team continues to discuss and reviewed the Strategic Risk Register on a regular basis and it remains a standing item on the CMT agenda. A number of updates have been made to both the risk control measures currently in place and the proposed risk control measures to ensure the information reflects the most up to date position.

19 Following an initial suggestion by Audit Scotland that consideration was given to including any information on areas of interest or which could, at some point in the future, reach a level which would then result in a risk to the Council and, at that point, be included in the Strategic Risk Register. "Horizon scanning" information is included below to provide a high-level overview of areas which are currently being considered but have not, as yet, resulted in a risk being added to the Strategic Risk Register.

20 Horizon scanning at present broadly includes the following areas which are being kept under review by the Corporate Management Team, Departments and Services as appropriate. Any risks identified will be added to the appropriate service, operational, departmental or Strategic Risk Register in due course.

- National Care Service Bill
- Housing possible implications of the Housing Bill
- Education Reform Bill and the Review of Qualifications and Assessments

• Public Sector Reform Bill

## FINANCE AND EFFICIENCY

21 The review of the Strategic Risk Register forms a fundamental role in ensuring that the Council meets the objectives detailed in Fairer East Ren, the Digital Transformation Programmes and the Outcome Delivery Plan.

## CONSULTATION

22 The Corporate Management Team, Heads of Service and all Corporate Risk Representatives were invited to provide updates to the Strategic Risk Register. In addition at this time all operational risk registers were scrutinised and high risks examined to determine if they should be escalated to the Strategic Risk Register. Risks associated with East Renfrewshire Culture and Leisure Trust (ERCLT) and the Integrated Joint Board were also considered by the relevant Departments and escalated to the Council's Strategic Risk Register where appropriate.

## CONCLUSION

As part of the review of the register 7 new risks was added and 4 risks were removed. There are now 36 risks on the register of which 11 are classified as "high" risk.

24 The Strategic Risk Register is reported every 6 months to the Audit and Scrutiny Committee and annually to the Cabinet.

25 The risks captured in the Strategic Risk Register continue to be monitored and evaluated by the Corporate Management Team on a regular basis. The Appendix to this report therefore contains the most up to date position at the time of this report.

## RECOMMENDATIONS

The Audit and Scrutiny Committee is asked to consider and note the development of the Council's Strategic Risk Register noting that this is considered a "live" document and will be updated and amended by the Corporate Management Team (CMT) as appropriate.

## REPORT AUTHOR

Gill Darbyshire, Chief Executive's Business Manager07718 422 036gill.darbyshire@eastrenfrewshire.gov.uk07718 422 036

Steven Quinn, Chief Executive

18th September 2023

## BACKGROUND PAPERS

Appendix 1 East Renfrewshire Council Strategic Risk Register_V6.4_Updated 18.09.2023


Classification	Official Sensitive
Name	East Renfrewshire Council Strategic Risk Register
Version	V6.4
Date	18/09/2023
Updated by:	Gill Darbyshire. Chief Executive's Business Manager

The risks highlighted within this document are based upon the professional judgement of East Renfrewshire Council Corporate Management Team and officers in East Renfrewshire Council.

The Strategic Risk Register is the property of the Council's Corporate Management Team who will regularly review its contents and scoring.

All risks are currently scored on what is known and based upon information available. Risk scores and controls will be evaluated on an ongoing basis and reflective of developing knowledge.

Risk Scoring is presented based on the risk matrix below





			Outcome 1: All children in E	ast Renfrews	shire exper	ience a st	able and secure childhood and succeed					
Risk Status S/C/N (Same, Changed, New)	Risk Number	Risk (Threat / Opportunity to achievement of business objectives)	Risk Control Measures (Mitigations) current in place	Likelihood (Probability)	Impact (Severity)	Risk Score	Proposed Risk Control Measures (Mitigations)	Date for completion	Re-scored Likelihood (Probability)	Re-scored Impact (Severity)	Re-scored Risk Score	Risk Owner
c (13/09/2023)	1.1	An increase in the scope and number of eligible children impacts on our ability to provide sufficient Early Learning Centre (ELC) places to deliver on the statutory entitlement of 1140 hours of funded childcare in line with the principles of quality, flexibility, accessibility and affordability. Differences in the demand for models of provision across the authority results in a disparity of provision in each community.	Maximisation of carry forward of specific ELC grant funding, released on a phased basis ahead of full implementation, has enabled the Council to dealy the full financial impact of the funding gap up to and including 2022/23. High quality, flexible accessible childcare available within East Renfrewshire Local Authority settings. Monitor provision and regularly review delivery models based on the biennial consultation, ensuring efficient in the use of space and resources, whilst offering choice to families to make LA provision attractive, including the introduction of full time models. Maintain tight control of revenue spend, including scrutiny of requests to recruit to ensure all recruitment is on a needs (ratio) basis and that staffing levels in ELC settings are operating at maximum efficiency. Maintain fiexibility in staffing. Continue to monitor house building across the authority and, where necessary, increase local authority provision. Continue to work in partnership with funded providers to deliver fiexibility, accessibility and choice to families. Introduction of Add-on hours and more flexible models of delivery beyond 1140, enabling families to purchase additional hours where capacity allows.	3	3	9	Following the end of taper period (25/26), assess the impact on ERC's delivery models and report to elected members as appropriate. Introduction of the Verity House Agreement, likely impacting on the current funding arrangements in place, including ELC specific revenue grants. Review of capacities across communities to ensure sufficient 3- 5 year old provision for families to access 1140. Increase capacity in the Barrhead/Neilston community with the introduction of a nursery class at SI John's Primary School. Review of management models to ensure the most appropriate management and leadership structures to support efficient operation. Review of staffing models to ensure efficient delivery. Biennia consultation to ensure models of delivery meet family demand. Planning of under-3 year old provision across each community to ensure sufficient places for eligible children. Continue to work towards extending non-local authority funded provision.	30/04/2024 30/04/2024 30/04/2024 30/10/2024	2	3	6	Director of Education
c (13/09/2023)	1.2	An increase in the number of families choosing to access their child's statutory entitlement in a Funded Provider results in an increased financial impact on the budget. Expectation of increases in the sustainable rate resulting from rate reviews/national policy results in increased financial impact on the budget.	Rigorous scrutiny process to determine partnership status for East Renfrewshire Council Funded Providers. Adherence to Scottish Government guidance in rate setting approach. Promote the quality and affordability aspects of all ELC settings with parents and carers. Forecasting of the current demand and cost of children accessing non-Local Authority (LA) settings. Continue to implement Funding Follows the Child and the West Partnership Cross Boundary Protocol, allowing parents maximum choice. Revised ELC admissions policy reflecting the enhanced 1140 provision and the allocation of places. Operation of application window to ensure allocation to nurseries can be undertaken to provide financial oversight. Continued provision of add-on and introduction of more full time place to increase the flexibility available within LA settings. Review of models of delivery in LA settings through the ELC Consultation exercise to provide greater choice and flexibility, ensuring LA provision remains an attractive option.	2	3	6	Consultation with funded providers on an ongoing basis to agree criteria for setting sustainable rate in future years, including evidence from the Scottish Government where available. Review of models of provision to ensure ongoing attractiveness of local authority provision. Engage in national financial sustainability discussions Participate in appropriate ADES networks	31/12/2023 31/08/2024 30/03/2024 30/06/2024	1	3	3	Director of Education

c (07/03/2023)	1.3	An increase in the number of parents and carers seeking to defer their child's entry to primary school in line with the Scottish Government's 2023 policy implementation leads to insufficient places or reduced flexibility being available and increased costs to ensure provision can be made.	Deterral mapping system in place to support service planning. Capital investment across the ELC estate to ensure sufficient places to deliver statutory commitment as part of exercise in capacity mapping across ELC communities. West Partnership working group looking at the impact of deferral on pedagogical practice.	3	2	6	Ongoing review of capacity and provision across communities to ensure sufficient places for families to access additional year of funded ELC.	30/06/2024	2	2	4	Director of Education
N (13/09/2023)	1.5	The introduction of the Scottish Government's new approach to out of school care provision places increased demands on the authority in: ensuring quality of provision; supporting the development of new services; and managing parental demand for new services.	Work with school aged childcare providers to implement Scottish Government policy. High quality out of school childcare available within East Renfrewshire via PVI providers. Continue to monitor house building across the authority and, where necessary, work with local providers to enable them to increase the level of provision available locally. Continue to work in partnership with providers to support delivery of flexible and accessible care, providing choice to families.	3	2	6	Implement any upcoming Scottish Government policy in relation to this area. Continue to work towards extending regulated non-local authority provision.	30/03/2024	3	2	6	Director of Education



#### Outcome 2: East Renfrewshire residents are healthy and active and have the skills for learning, life and work

Risk Status S/C/N (Same, Changed, New)	Risk Number	Risk (Threat / Opportunity to achievement of business objectives)	Risk Control Measures (Mitigations) current In place	Likelihood (Probability)	Impact (Severity)	Risk Score	Proposed Risk Control Measures (Mitigations)	Date for completion	Re-scored Likelihood (Probability)	Re-scored Impact (Severity)	Re-scored Risk Score	Risk Owner
<b>s</b> (11/08/2022)	2.2	Increase in the number of children and adults with additional support requirements leading to a rise in demand which impacts on our ability to provide services.	Advanced Practitioner post to improve practice across adult and childran services in preparing young people with additional support needs for adulthood. Analysis of demographic changes and increased financial forecasting. Education Resource Group manage specialist resources and admission to specialist provision. Resource Allocation Group (RAG) strengthened membership to include educational psychologist and occupational therapist. New transitions strategy implemented and full team recruited Supporting People Framework (eligibility criteria) developed and approved by UB 29.03.2023	3	3	9	Implementation of the Supporting People Framework action plan which takes account of the various work required with all stakeholders, and monitors operational delivery risk	30/09/2023	3	2	6	Chief Officer HSCP
c (13/03/2023)	2.3	Ensuring sufficient catchment places for East Renfrewshire children and young people across all sectors in light of inward migration including the impact of new residential developments- in particular the Local Development Plan.	Regular review of available and demand for school places. Implementation of school admission and placing request arrangements and policies. Current capital plan reflects new build and extended educational estate, supplemented as appropriate by developer contributions, according to timescales and extent of provision noted in LDP (1), approved June 2015. On an ongoing basis, Education and Environment Depts continue to review the release of housing via the Housing Land Audit aligned with the pupil product ratios associated with new build homes in East Renfrewshire, to determine projected educational establishment rolls and the consequential infrastructure requirements to meet demand. Pupil Product Ratios (PPRs) for ELC, primary, secondary and ASN (Additional Support Needs) sectors are regularly refreshed and analysed to take into consideration changing trends of inward migration. Council approved in June 2019 that the Proposed LDP2 be consulted upon in Autumn 2019, adopting a strategy of consolidation mol DP1. The proposed LDP2 was challenged and subsequently was further examined by the Reporter with the Council responding to al challenges; the proposed LDP2 was adopted following the review in March 2022. The Council will continue to review school roll projections annually and Pupil Product Ratios (PPRs) at least every 2 years.	3	4	12	Council's Capital Investment Strategy and the associated future 10-year Capital Plan updated to reflect education estate requirements for all school sectors taking account of operational requirements/timescales. As appropriate education statutory consultation to be undertaken in advance and within required timeframes. Education and Environment to collaborate closely about any potential further residential development as LDP3 progresses to ensure sufficiency of places across the education estate and that any new provision is included in future Capital Investment Strategies.	28/02/2024 In line with relevant timescales In line with relevant timescales	2	4	8	Director of Education
s (30/08/2019)	2.4	Closure of facilities (related to Trust) as a result of unforeseen failure or management practices resulting in loss of attendance, revenue, damage to reputation and increased management fee.	Current capital pian reflects major new replacement for Eastwood Leisure Centre and provision for repair and maintenance of Culture & Leisure facilities to improve the customer environment. In addition the capital pian includes the intent to renew sports and library facilities for the village of Neiston as part of campus approach to replace outdated local educational provision. Quarterly meetings take place between the Trust and Property and Technical Services to monitor performance. Business Continuity Plans in place for services. Service Level Agreement (SLA) in place between ERC & ERCL. Responded to the Main Issues Report and contributed to the new Local Development Plan (LDP) (2) highlighting any impact in terms of the culture and leisure estate. Additional capital maintenance budget agreed for Trust properties in February 2019.	3	4	12	Capital Plan reviewed annually and updated to reflect operational requirements of facilities operated by the Trust. This will be ongoing. Progress new culture and leisure projects, reviewed regularly and updated to reflect requirements of facilities. ERCL to take advantage of any opportunities offered by development of Local Development Plan (LDP) 3 taking account of due process such as planning and consultation in partnership with East Renfrewshire Council and in line with relevant timescales.	28/02/2024 In line with timescales set out in Capital Plan In line with timescales set out in Capital Plan.	3	3	9	Director of Education/Head of Accountancy



			Curricular focus on health and wellbeing to negate impact				Implementation of the findings of the ASN review.	30/06/2024				1
C (13/09/2023)	2.6	An increase in the number of children and young people disengaging with learning and subsequently requiring specialist support, with an increase in demand for mental health support services.	of Covid-19 Scottish Attainment Challenge funding to support wider efforts. Focus on supporting children and young people in to school and the promotion of in school learning. Effective multi-agency planning around the child. HealthIER Minds Service to support pupils and staff. Education Resource Group Inter-agency recovery group Learn Well Service including guidance, CLPL and specialist support.	2	3	6	Wider campaign around the promotion of pupil attendance.	30/06/2024	2	1	2	Director of Education
<b>c</b> (13/03/2023)	2.1 2	The handback of PFUPPP schools from the current management to the Council results in a decline in service due to an inability to successfully manage the transition and ongoing operation of the buildings. Buildings handed back to the Council as per the PFI/PPP agreements are not in an appropriate condition, resulting in additional maintenance costs for the Council.	groups: staffing; building condition and maintenance;	3	2	6	Membership of oversight group to include representative from SFT.	31/12/2023	1	2	2	Director of Education
c (13/09/2023)	2.1 3	Full or partial operational loss or restrictions on the use of school/nursery buildings due to fabric/operational maintenance issues, leading to significant disruption to learning and teaching and a wider impact on children and young people. Inability to meet statutory duties around the provision of education/ELC. Inability to provide safe working/teaching environments in line with health and safety requirements.	Maintenance planning arrangements in place, with appropriate oversight of any essential repars. Continued funding of repairs budget to ensure continued investment in school/nursey facilities. Emergency heating arrangements in place within school/nursey Business Continuity Plans (BCPs), including remote monitoring of temperatures to ensure ongoing Heath and Safety compliance Availability of remote learning for short periods of disruption. Introduction of protocol for new fire response procedures and updated Fire Risk Assessments of buildings. Careful selection from framework of agreed contractors who will ensure appropriate preventative expectations are met on ERC sites Updated BCP template for all schools and nurseries - reflecting black start procedures.	3	4	12	Supported CPA for boiler and roof renewal programme. Review of policy and procedure with regards to 'loose parts' in and around school playgrounds due to issues arising from improper/malicious use.	31/10/2023 30/12/2023	2	4	8	Director of Education



			Outcome 3: East Renfrewshire is	a thriving, a	ttractive ar	nd sustair	able place for businesses and residents					
Risk Status S/C/N (Same, Changed, New)	Risk Number	Risk (Threat / Opportunity to achievement of business objectives)	Risk Control Measures (Mitigations) current in place	Likelihood (Probability)	Impact (Severity)	Risk Score	Proposed Risk Control Measures (Mitigations)	Date for completion	Re-scored Likelihood (Probability)	Re-scored Impact (Severity)	Re-scored Risk Score	Risk Owner
c (11/07/2023)	3.1	Glasgow and City Region City Deal infrastructure projects (including those projects outwith East Renfrewshire) do not proceed on schedule and/or do not produce the anticipated economic benefits resulting in a gap in funding provided by the UK and Scottish Government.	City Deal projects are delivered within the governance, procedures & project management requirements set out in the City Deal Assurance Framework. Regular reporting on City Deal projects is provided for Governance meetings that are held every 2 months. Additionally, there are frequent project & team meetings, with issues raised with the Programme Management Office (PMO). There are figorous checks of all business cases - initially through checks by the Governance Board, prior to going to the PMO. There is a further check by the PMO prior to expenditure approval and project implementation. Reproofing projects in terms of scope, timescales and cost to ensure the projects remain value for money, can be achieved within current budgets and still provide the required GVA with the Finance Business Partner. The Regeneration and Infrastructure Group within the Environment Department is chaired by the Director of Environment and meets monthly, enabling monitoring of progress and issues relating to City Deal Projects. All existing & new employees receive regular training to ensure their project management knowledge is up to date. This includes all City Deal project managers being trained in NEC3 contracts and financial standing orders.	2	3	6			2	3	6	Director of Environment

<b>C</b> (10/07/2023)	3.3	Potential breaches of UK Subsidy Control compliance leads to lengthy investigations, suspension of works leading to costly delays and financial peralities. This risk is complicated by the newly introduced UK Subsidy Control (previously State Aid) regime; with updated guidance and procedures.	Close monitoring of capital expenditure/income against budget throughout year. UK Subsidy Control references are made within appropriate Cabinet/Council reports, where relevant. A member of the Environment Department attends 2 meetings per year at the Scottish Government UK Subsidy Control Local Authority Network, to keep up to date with any changes to Subsidy Control compliance. There is an explicit inclusion of Subsidy Control in East Renfrewshire Council's Financial Regulations and/or Standing Orders. further information including examples of what constitutes State Aid is provided in the relevant links on the intranet (Home/Chief Executive's Office/Subsidy Control) UK Government guidance has been published and is being updated. UK Government Guidance is available at: https://www.gov.uk/government/publications/complying- with-the-uks-international-obligations-on-subsidy-control- guidance-fire-public-authorities An annual Subsidy Control return is provided to the Scottish Government each June.	2	3	6	Economic Development have put a request to the Scottish Government for further training to staff, in light of the UK Subsidy Control regime coming into force in 2023. Date pushed back, as confirmation of timing has still to be provided by Scottish Government for training. The above training will be offered to all relevant staff. As above re date being pushed back.	Date to be confirmed Date to be confirmed	2	2	4	Director of Environment
<b>S</b> (28/01/2021)	3.5	There is a risk of an internal structural collapse at Braidbar Quary which could result in the ground surface opening up possibly leading to fatalities if restrictions on access are not maintained. Several residential properties are blighted by this site.	Full fencing of the site completed November 2019. Warning signs erected around the perimeter. Regular inspections are undertaken, with fencing repaired when the Council is notified of breaches. The Council documents its repair regime. Digitised record inspection records are retained and regularly updated. No mitigation factors are presently in place for an internal structural collapse other than protection of the public through restricted access.	2	4	8	Remetation of the affected land is the only measure which will completely remove this risk. Achieving this however would be a multi-million pound exercise and would require significant collaboration with land remediation specialists.	Long Term Project	2	2	4	Director of Environment
C (25/07/2023)	3.7	Impact of severe weather (caused by climate change) disrupting the functioning of the Council and its ability to deliver services.	Business Impact Assessments and Business Continuity Plans consider implications of sudden and severe weather events. The Council participates in Climate Ready Clyde (CRC) project to evidence the impacts of climate change on the area and its assets and develop a climate change insk and opportunity assessment, adaptation strategy and action plan. Continue to construct and maintain all buildings and infrastructure to the best possible standard to reduce likelihood of structural failure. Participate in Clyde And Loch Lomond Flood Risk Management Group (CALL)	2	4	8	Develop and implement the Get to Zero Action Plan. Date amended to reflect Cabinet consideration of plan is likely to take place in November 2023. The Get to Zero Action Plan will includes an action to complete a Climate Adaptation Risk Assessment, which should be noted. This will help identify areas or assets that are at most risk, and make recommendations for further action. Work with Climate Ready Clyde and regional partners to implement the Regional Adaptation Strategy and Action Plan.	31/03/2024 Timescale tbc - Get To Zero Plan to go to Cabinet in November 2023. Ongoing Consideration	2	3	6	Director of Environment
<b>c</b> (03/03/2023)	3.8	Lack of Government funding to address climate change leads to East Renfrewshire Council being unable to achieve targets at the same time as maintaining core services with resulting public criticism/reputational damage.	Regular petitioning of Scottish Government via COSLA takes place for adequate funding. The Council works closely with regional partners to ensure sharing of best practice.	2	4	8	Complete the Get to Zero Action Plan to assess the potential costs and timeline for action. Consider how climate change is being assessed in corporate decision making processes, such as Capital and Revenue investment strategies.	30/11/2023 Long Term Project	2	4	8	Director of Environment
c (11/07/2023)	3.9	Lack of affordable temporary and permanent accommodation to meet the statutory homeless duties and wider housing need.	Review of housing need and demand information used to inform housing supply targets. Affordable housing policy embedded in planning process. Allocation quotas for homeless households. Section 5 agreements with local housing associations. Increased supply of temporary accommodation across council, housing association and private sector properties.	3	4	12	Internal review of internal housing policies and procedures to move towards a greater prevention. A review with all partners to ensure a corporate review of homelessness. A review of homeless pathways from presentation, to temporary to permanent accommodation to ensure they are fit for purpose. An ongoing review of the HRA business plan to maximise new supply if possible.	31/12/2023 31/12/2023 31/12/2023 31/12/2023	2	4	8	Director of Environment



	Outcome 4: East Renfrewshire residents are safe and live in supportive communities													
Risk Status S/C/N (Same, Changed, New)	Risk Number	Risk (Threat / Opportunity to achievement of business objectives)	Risk Control Measures (Mitigations) current In place	Likelihood (Probability)	Impact (Severity)	Risk Score	Proposed Risk Control Measures (Mitigations)	Date for Completion	Re-scored Likelihood (Probability)	Re-scored Impact (Severity)	Re-scored Risk Score	Risk Owner		
C (11/08/2023)	4.1	Inconsistent assessment and application of the public protection agenda (Child Protection, Adult protection and Multi-Agency Public Protection Arrangements- MAPPA) may result in risk of children or vulnerable adults being harmed and lead to non-compliance with legislative standards.	The operation of Child Protection Committee (CPC), Adult Protection Committee (APC) and MAPPA meetings deal with strategic and practice issues. "Safe Together" model implemented in HSCP and rolled out across Council. Regular reporting to COPP in place for adult, children and high risk offenders.	2	4	8	Review programme of quality assurance and training Implement any recommendations from the Joint Inspection of Adults at Risk of Harm (Report due 27.6.23)	31/12/2023 30/09/2023	1	4	4	Chief Officer HSCP		
<b>S</b> (20/12/2021)	4.2	Acts of harassment, violence or intimidation, directed at particular religious or minority groups, impact on individuals and communities, resulting in harm and reduced confidence in being able to live safely and without fear within East Renfrewshire.	Local authorities have a duty under the Counter Terrorism and Security Act (2015) to have " due regard to the need to prevent people from being drawn into ternorism". The Counte I participates in multi-agency "Prevent" and "CONTEST" working groups, alongside other local authorities, Police Scotland and the Scotlish Government, and has designated the Head of Digital and Community Safety as the Single Point of Contact (SPOC) for Prevent. The Council CRMT and the Civil Contingencies Service (CCS) ensure that appropriate business continuity and civil contingencies procedures are developed and maintained, to co-ordinate an effective response in the event of an incident impacting people, infrastructure or services. Where an individual has been identified as being at risk of being drawn into terrorism, there are well-established procedures for multi-agency case conferences (chaired by the Head of Adult Support and Protection) using the Prevent Multi Agency Panel (PMAP) referral process, with appropriate information sharing between the Council and Police to deliver targeted intervention activities. The establishment of a cross-departmental working group to develop actions to raise awareness amongst Council and Trust staff of the Prevent duty and identifying signs and risk factors of potential radicalisation.	2	4	8	Deliver work plan agreed by Prevent operational group to ensure education and awareness is received by the relevant staff groups. Target changed to reflect recent addition of Prevent Assurance Self-Assessment from Socitish Government Safeguarding & Vulnerability Team which will allow finalisation of work plan.	30/09/2023	1	4	4	Director of Business Operations & Partnerships		
<b>S</b> (28/03/2022)	4.4	Scottish Child Abuse Inquiry - Children accommodated by East Renfrewshire Council and legacy areas from 1930 may have been the victims of historical abuse whilst in foster care. Capacity to meet potential increase in demand in relation to access to records and potential claims against the Council as Inquiry work progresses	Adult Protection Committee and Child Protection Committee have been sighted on these issues. Final s21 submission made to the Inquiry in July 2020 in relation to the foster care case study. The Inquiry requested further information which was submitted in Jan-22. The Inquiry will begin to take evidence from Jun-22 conwards – It is unclear at this point whether ER will be cited to appear before the inquiry Key learning from S21 work shared with managers Identified leads in HSCP working alongside legal services to manage the progress of any allegations/claims made.	3	3	9			3	3	9	Chief Officer HSCP		



		Outcome 5: Old	er people and people with long term con	ditions in Ea	st Renfrew	shire are	valued; their voices are heard and they en	joy full and p	ositive lives			
Risk Status S/C/N (Same, Changed, New)	Risk Number	Risk (Threat / Opportunity to achievement of business objectives)	Risk Control Measures (Mitigations) current In place	Likelihood (Probability)	Impact (Severity)	Risk Score	Proposed Risk Control Measures (Mitigations)	Date for completion	Re-scored Likelihood (Probability)	Re-scored Impact (Severity)	Re-scored Risk Score	Risk Owner
c (11/08/2023)	5.1	Increase in older people, particularly very old, due to demographic changes leads to an over demand on certain services and failure to meet legislation, overspend and negative publicity.	Outcome Delivery Plan (ODP) and HSCP strategic plans build on foundation of wider council prevention and early intervention strategy for older people. Unscheduled Care Delivery Plan approved by UB in March- 22. Annual budget setting takes account of demographic pressures, however any increase in demand need to be funded within existing resources. New front door model manages level of demand launched Summer 22 making significant positive impact on waiting list for assessment Talking Points diverting people to community resources and building own assets. Project to support Care at Home redesign now live Supporting people framework implemented Aprl 23 Monitoring includes analysis of waiting lists, admissions and incidents.	4	3	12	Implementation of the Supporting People Framework action plan which takes account of the various work required with all stakeholders, and monitors operational delivery risk Strengthen management oversight of equipment requests	30/09/2023 Ongoing Review 31/3/24	3	3	9	Chief Officer HSCP
<b>S</b> (11/08/2023)	5.2	Risk of failure of a key care provider, including care home, care at home and other care providers due to significant care concerns, financial instability, contractual status, staff recruitment and selection difficulties. Consequences could include: - disruption to service delivery - requirement to implement contingency plans - impact on individuals and families with potential disruption to care arrangements	Care Home assurance group meets weekly. Care homes reporting key information which is reviewed by the care home assurance group to allow management of risk and support. We work with the Care inspectorate and third sector to ensure robust action plans for improvement are in place. We have robust internal processes under ASP/Contract Monitoring and multi-agency procedures to focus on improvement and recovery. Where unavoidable we work with providers at risk to agree phased and managed approach to supporting service users, residents to access alternative safe care. Work with Scottish Government, Scottand Excel and Cosla on care home market. National Care Home Contract under negotiation We will work with the Scottish Government as part of national contingency planning in the event that providers indicate intention to withdraw from the national care home contract. Scotland Excel framework provides larger provider base to mitigate risk. Care Home Collaborative provides range of support to care homes within Greater Glasgow and Clyde e.g. nursing, infection control support. Daily safeguarding as part of LSI into Establishment E Revised strategic Commissioning plan developed (approved by UB August 2023)	4	3	12	Implementation of the Strategic Commissioning Plan which includes redesign and reshaping of services. Increased monitoring by Commissioning and Contracts service (reviewed August 2023) Review outcome of Care Inspectorate improvement notice and tailor HSCP support accordingly (Establishment E)	31/03/2024 30/11/2023 14/08/2023	3	3	9	Chief Officer HSCP
C (15/03/2022)	5.3	Ongoing pressures and limited service capacity impacts on service delivery and quality standards Impact on service users and carers	Increased resource to support robust absence management due to significant absence. Single base operating for Care at Home Ongoing quality assurance and monitoring activity in place. Ongoing recruitment campaign - commenced winter recruitment Increased OT resource to maximise outcomes and reduce supports required Proposed service model agreed by DMT and Programme Board established to provide oversight to Care at Home redesign. New scheduling system, - Total Mobile now in place	2	4	8	Conclude work to realign staff work patters in order to maximise resource Continuation of Total Mobile implementation Progress implementation of new practice model in line with organisational change Conclude Care at Home redesign	30/09/2023 Ongoing (Review 30/9/23) Ongoing (Review 30/9/23) 30/04/2024	2	3	6	Chief Officer HSCP

isk Status S/C/N Same, Changed, New)	Risk Number	Risk (Threat / Opportunity to achievement of business objectives)	Risk Control Measures (Mitigations) current In place	Likelihood (Probability)	Impact (Severity)	Risk Score	Proposed Risk Control Measures (Mitigations)	Date for completion	Re-scored Likelihood (Probability)	Re-scored Impact (Severity)	Re-scored Risk Score	Risk Owner
			Budget Strategy Group				Review reserves and consider options for future years' utilisation/reclassification to assist with meeting budget	31/10/2023				
			Corporate Ownership				pressures if required.					
			Treasury Management Strategy				Reintroduction of 3 year national settlements from 2024/25.	31/12/2023				
			Ongoing monitoring of Council reserves				Avoid all non-essential spend if required.	31/03/2024				
			3 Year budget arrangements				Continue to utilise new Service Concession flexibility.	31/03/2024				
			Change to financial planning timetable to allow earlier budget deliberations and a realignment of budget with council outcomes.				Consider any additional fiscal flexibilities offered by Scottish Government.	31/12/2023 31/12/2023				
<b>c</b> (21/03/2023)		Reduced central government funding and new	Close monitoring of expenditure/income against budget throughout the year and close monitoring of teacher/PSAs numbers given specific grant conditions.									
	6.1	grant conditions leading to failure to support the current level of service provision leading to public discontent and negative effect on the Council's reputation and increased pressure to draw down	Prioritisation of Digital Transformation Programme and continual review of projects to ensure effective progress and business cases.	3	4	12			3	3	9	Head of Accountanc
		council reserves on future years' budgets.	Budget aligns with conditions set out in Scottish Government settlement letter.									
			Updated settlement figures received from Scottish Government.									
			Long term budget and scenario planning. Outline Financial Plan, reserves and Council Tax level reviewed annually by Council.									
			Education resources reviewed in context of school empowerment and carry forward limit agreed.									
			Bid for newly qualified teachers maximised by Education Department to contribute to meeting grant conditions around teacher numbers.									
			Leadership Competencies (which are linked to Quality Conversation) and the Leaders of the Future Development Programme.				Implement the actions from the Workforce Action Plan.	30/06/2024				
			Review of organisational and financial business case when considering redundancies/ early retirals.									
			Succession planning toolkit available for managers.									
			Actively support CoSLA working groups to benchmark best practices in workforce planning.									
		Lack of appropriately skilled workforce due to the combination of loss of experience from	Digital Transformation Programme launched with key programmes on Customer Experience; Business Systems & Processes and Workforce Productivity, supported by Organisational Development (OD) and a shared resourcing model including updated staffing structures.									
<b>C</b> (13/09/2023)	6.3	redundancy / retirement, difficulties recruiting due to temporary contracts and shortage of skills in market place leads to a reduction in service levels	Strategic programme reporting for transformation	2	3	6			2	2	4	Director of Busines Operations & Partners
		damaging council reputation.	Digital champions in place to support O365 training.									
			CMT considered a review of the workforce plan in June 2022.									
			Workforce planning strategy in place with active working group with senior management representation and departmental action plans which demonstrate alignment with the financial plan.									
			Ongoing work with university partners to ensure upskilling of new teacher workforce at all levels.									
			Training and support for aspiring leaders to provide a continuum from middle leadership through to HT									

## 

<b>c</b> (22/03/2023)	6.4		capabilities and key outcomes.	3	3	9	Programme Boards to review projects and relative project prioritisation with a focus on delivery and benefits realisation	31/03/2024	2	3	6	Director of Business Operations & Partnerships
--------------------------	-----	--	--------------------------------	---	---	---	------------------------------------------------------------------------------------------------------------------------------	------------	---	---	---	---------------------------------------------------

## 

			Review of processes and procedures to ensure compliance with the General Data Protection Regulations and the Data				Roll out additional technical controls, as appropriate, to enhance the security and management of sensitive data,	30/09/2023			Director of Business Operations & Partnerships
			Protection Act 2018 completed. Records Management Plan updated in line with Audit				including: sensitivity classification/encryption, sharing and data access controls, linking data access to Active Directory.				Ohlaf
			review and through ongoing revision. Retention schedule under ongoing review and revision.				Assessment of requirements for storage of hard-copy records to be considered.	31/12/2023			Chief Executive
			Review of policies and procedures is now complete and work is ongoing to ensure that policy and guidance is update to date and reflective of good practice.								
			Guidance has been created and published in respect of Redaction to reduce the risk that personal data is inadvertently published.								
			Data Protection Policy has been has been revised to reflect the role of a dedicated Data Protection Officer (DPO).								
		Failure to effectively manage the Council's	Service Privacy Notice Template updated and exercise in place to ensure that these are regularly reviewed.								
		information assets may lead to a risk of inadequate data handling, not adequately preventing loss of data and unlawful sharing of data may result in non compliance with legislation, in particular Data	established alongside engagement with Departmental Management/Leadership Teams.								
		Protection Act 2018 (including GDPR), Freedom of Information Scotland Act (2002) and Records Management Public Services Act 2011	DPIA training course has been developed and delivered to nominated employee across the Council and are scheduled on the corporate training calendar on an annual basis.								
C (20/03/2023)	6.6	Failure to incorporate information governance elements through a privacy by design approach into procurement, project management, process	Breach reporting procedures have been created, published and are kept under review.	2	3	6			1	3 3	
		and technologies Inability to recognise the value of our information	Revised guidance for Subject Access Requests (SAR) and a new process are in place and meet all Code of Practice requirements.								
		assets may result in lost opportunities to use data to inform decision making, transform services, support increased performance, enhance customer service and promote transparency and	Self-assessment update on the Council's Records Management Plan was submitted to The Keeper of the Records of Scotland and was fully approved.								
		information quality assurance	Document sharing defaults have been set to named people to help ensure that only appropriate individuals have access to sensitive information.								
			A cross departmental group responsible for coordinating implementing information governance duties and policies has been established to embed a positive information governance culture through targeted activities, technical controls, training and communications that supports a								
			pragmatic and risk based approach to ensuring the confidentiality, integrity and availability of information assets whilst focusing on citizen and employee safety, business transparency, and legislative compliance.								

с (02/08/2023) 6.7	Interruption to service or total inability to provide ICT services, resulting in impact to Council business, due to the loss of the Barrhead Data Centre and/or other critical infrastructure components due to fine, vandalism, equipment malfunction (including environmental controls).	Robust data back-up and protection schedule for data is in place. Perform complete review of all current back-up arrangements to optimise resilience. Ensure that the Council reviews Business Continuity Plans at least annually. Equipment is regularly maintained and replaced as required. Ensure supplier(s) contracts support recovery activities. Undertake independent review of core infrastructure design and architecture to gain validation and assurance of both security and operational capability Improve monitoring and alerting of hardware and environmental systems to provide a proactive response. Co-located Data Centre secured to increase resilience and provide necessary service continuity. Information Security training is be mandatory to raise employee awareness of cyber threats and handing information securely. Policy and communications now in place. Critical Impact Assessments across all ICT delivered services to define priority for availability/recovery completed.	4	3	12	Plan and perform regular audited disaster recovery tests and rehearsals. Target updated from 310/5/23 to 30/04/24 to enable final documentation update and tests to be completed and successful switchovers have been achieved during major ICT incidents. However, planned documented tests have yet to take place due to staff availability and ongoing work profites. Develop an approach to adding out-of-hours monitoring and response for critical infrastructure to the ICT Service.	30/04/2024 01/06/2024 31/12/2023	2	2	4	Director of Business Operations & Partnerships
с (01/08/2023) 6.12	Loss of data or interruption to service due to cyber attack from internal or external malicious actors, or indiscriminate malicious programmes, deriving from both Council operations and those of its supply chain.	standards and training exists across the council which is reviewed regularly to ensure it remains consistent with changes in technology, working practices and emerging threats. The CMT agreed that Information Security training should be mandatory and undertaken annually to raise employee awareness of cyber threats and handling information securely. Policy and communications now in place. Security standards are reviewed and revised using a risk management approach. The Council is a member of several Information / Cyber Security groups to monitor emerging threats and risk and share security alerts. Ensure the security architecture follows layered approach as defined by best practice. Adopt and implement Scotish Government Cyber Resilience Action Plan which will result in Cyber Essentials Accreditation. Information Security Schedule included within all procurement exercises establishing minimum security requirements supported by operational Data Sharing and Processing Agreements. Programme of Phishing tests in place for all staff. Results reported to CMT and additional refresher training for those that click on the test phishing email.	3	4	12	Ukraine, the Information Security Officer will liaise with Scottish Local Authority Information Security Group, CISP and other national bodies to ensure the Council defences are updated imeously on receipt of specific threa intelligence. Target date extended further from 31/03/23 to 31/12/23 due continuing conflict. Communications continue among all parties. ERC responds quickly to any threat intelligence provided. ERC has also signed up as the first Scottish Local Authority to take direct intelligence feeds into our firewall appliances.		3	3	9	Director of Business Operations & Partnerships

c (07/08/2023)	6.14	Failure to achieve anticipated benefits and savings from the Finance/HR/Payroll System would leave services short of capacity and risk service delivery	Strong and robust Business Systems & Processes (formerly Core Systems) Programme and associated Project governance and risk and issues registers backed by appropriate level of resources. At least quarterly meetings of the Business Systems & Processes Board where Programme level risks and issues are discussed. Programme Team using lessons learned from other public sector organisations who have implemented an integrated core corporate system. Regular engagement with a wide range of stakeholders across the Programme and Projects. Working closely with ICT, the Programme Team use enterprise architecture to ensure that the potential impact of each Project release is co-ordinated and accounted for. Identification and recruitment of employees with key skills and associated Project Teams in place. Business readiness reviews in place prior to "go live" for all workstreams and Departments. Phase 1 Finance system successfully implemented August 2019 Phase 1 HR/Payroll system implemented December 2020 Identify set-up improvements to increase robustness of system. Staffing reviewed for transition from Core Systems Programme for implementation from 1 April 2022. New governance for Business Systems & Processes Programme to implementation from 1 April 2022. New governance for Business Systems & Processes Programme in place from 1 April 2022. With transitional handover meeting from Core Systems Board on 30/3/22.	3 3	9	Regular review of ongoing releases and project prioritisation with Business Systems & Processes Board & Corporate Management Team throughout 2022/23.	31/03/2024	2	3	6	Director of Business Operations and Partnerships
с (11/09/2023)	6.18	The re-emergence, escalation or waves of any emerging human health disease (including the Covid-19 pandemic) result in increased controls and restrictions being implemented within East Renfrewshire. This may impact on provision of services through: staff availability, supply chain issues, increased service demand, financial and service planning upheaval.	The Council Resilience Management Team has oversight of business continuity & contingency planning and would lead the Council's tactical response. This will include monitoring Government & Health Guidance, ensuring up to date and consistent staff & public messaging - which will include Managers Guidance. Bespoke Council Resilience Management Team Sub Groups were established during the response for Covid-19 and can be utilised for further waves / pandemics. The need for dedicated Sub Groups will be continually monitored, to reflect the situation. Up to date Contingency Planning arrangements: including Business Continuity and Incident Response Procedures. Established links to NHS Public Health and appropriate Multi Agency partners (included through Local and Regional Resilience Partnerships). Animal Health based incidents will be led by APHA - with appropriate Council Officers in contact with them. For Human Health incidents, these will be led by appropriate from appropriate Council Officers. Council Officers have contributed towards the update of NHS Greater Glasgow & Clyde Public Health Protection Plan	2 3	6	Continued liaison with NHS Greater Glasgow & Chyde Public Health Protection Unit on infectious human disease control and infectious zoonotic disease control.	Ongoing Consideration	2	3	6	Chief Executive



C (01/08/2023)	6.22	Our major works capital programmes (including City Deal projects) face unanticipated challenges as a result of external factors, during the lifespan of project. These challenges have a detrimental impact on the planned capital plan and Gross Value Add of any project. Challenges may be caused by external factors such as inflation.	robust appraisal of all new capital bids. The CAMG regularly meets, allowing projects to be tracked with concerns reported and appropriate interventions considered. Members approval would be sought through the budget monitoring reports of any minor changes to the approved plan and that separate report would be submitted to Cabinet for approval should there be any substantial changes. Economic situation monitored via Directors of Finance network/ Liaison with Scottish Government via COSLA to keep up to date with likely developments on UK/Scottish settlements. There is prudent budgeting and ongoing monitoring of reserves - including monitoring the effects of Brixit, Covid- 19 and construction inflation on costs, availability of labour and changes to safe working practices. Regular review of Government budgets and subsequent Council budgets takes place, to consider impacts on major projects. The price of goods / services is reviewed by appropriate officers within Departments, with concerns raised at an early stage against significant increases. Business Continuity plantments, with concerns raised at an early stage against significant increases. Business Continuity plantments, with concerns raised at an early stage against significant increases. Business Continuity plantments, with concerns raised at an early stage against significant practing bitumen orders at as early a juncture as possible. Re-profiling of 10 Year Capital Plan has taken place for 2023/24 with a view to identifying significant variations that should significant variations that place for the 2023/24 financial year.	3	3	9	within budget. Virement from other projects. Rescheduling of projects into future financial years. Re-profiling of 10 Year Capital Plan to take place for the 2024/25 financial year, with a view to identifying any significant variations that have or may well occur. Review/repriortisation of 10 year Capital Plan to reflect the above for the 2024 / 25 financial year. Complete the Get to Zero Action Plan to assess the potential costs and timeline for climate action. Date amended to reflect Cabinet consideration of the plan likely taking place in November 2023. Pursue 3rd party funding (including Scottish Government) for climate change action to supplement Investment via Council's own capital/revenue budgets.	Considerations 31/03/2024 31/03/2024 Ongoing Consideration	2	3	6	Director of Environment & Head of Accountancy
<b>s</b> (14/9/2021)	6.24	The Covid-19 Pandemic reduced community activity and staff capacity over a prolonged period which constrains the Council's ability to identity, plan and deliver Participatory Budgeting (PB) opportunities resulting in the Council failing to meet its goal of 1% of spend being via Participatory Budgeting.	progress. Support being given to Departments to develop PB	4	3	12	Develop multi-year Participatory Budgeting project pipeline beyond 23/24 to build on current activity, provide sufficient advanced planning time to services and reduce the risk of not meeting the 1% goal in future years.	31/03/2024	2	3	6	Director of Business Operations and Partnerships
C (12/07/2023)	6.26	Resettlement of displaced persons from Ukraine and Afghanistan (or any other area) and unaccompanied asylum seeking children overwhelm the availability of resources in East Renfrewshire, impacting upon already stretched availability for housing, facilities (eg school provision, GP access, etc.), Young Persons Services, Council Services and the Third Sector.	Regular engagement on Resettlement with COSLA, the UK and Scottish Governments - this will include highlighting the issues and challenges faced. An East Renfrewshire Resettlement group has been established and can be escalated where there is urgent support or information sharing needs. Available Scottish Government funding has been utilised to enhance available resources - including the recruitment of a further Client Advisor, recruitment of an ESOL tutor.	3	3	9	Explore avenues of Scottish Government capital support to enhance the availability of accommodation solutions. As UK & Scottish Government funding models and opportunities are available, explore further ways to improve and enhance on services. Target extended to April 2024, to reflect ongoing resettlement work and funding available from UK & Scottish Government for Ukrainian resettlement.	Ongoing / Long Term Consideration 30/04/2024	3	3	9	Chief Executive, Director of Environment. Director of Environment & Chief Officer HSCP

с (11/09/2023)	6.27	Significant and prolonged disruption to the Electricity Network impacts on normal service delivery and heightens vulnerabilities within our communities. Prominent risks include National Electricity Transmission System (NETS) Failure or planned Rota Load Disconnection.	The Council Resilience Management Team regularly considers Power Resilience as one of it's areas of focus. The Electricity Supply Emergency Code (ESEC) have been identified for Council buildings - enabling a scoping of impacts of any Rota Load Disconnection, should this be announce by the UK Government. Regular engagement takes place with Scottish Power Energy Networks takes place through the appropriate Resilience Partnership channels. Council representatives have attended 3 exercises in 2022 that focus on Power Resilience challenges (one Regional Resilience Partnership, one Local Resilience Partnership and one Council Resilience Management Team exercise). Each Department has Business Continuity Planning in place, which will consider Power / Utility outages and service delivery; which would initially be followed. The Council has a Power Resilience Plan, which considers the roles and responsibilities of key officers in a NETS Failure - as well as linking to appropriate multi-agency arrangements. This was approved at the CRMT meeting in March 2023.	3	3	9	Ahead of winter 2023/24, consideration of updating messaging on Council channels to emphasise general resilience good practice (e.g. Grab Bags), as well as flagging key power channels (e.g. Scottish Power Energy Networks Priority Register, Power 105 website & phone number). Utilise gathered information on ESEC for Council buildings to provide a mapping / GIS solution for key Council Officers, to understand impacts of any Rota Load Disconnect. Updated target date to reflect ongoing engagement with Scottish Government and relevant partners through Civil Contingency forums on appropriate messaging / information. Consider the ESEC information gathered from a public facing point of view. Updated target date to reflect ongoing engagement with Scottish Government and relevant partners through Civil Contingency forums on appropriate messaging / information. Look to carry out Business Continuity Exercising at a Departmental level, with inclusion of a power loss scenario to assist in verifying planning arrangements and to create awareness of the response to challenges faced.	31/10/2023 31/10/2024 31/10/2024 31/12/2023	3	2	6	All Departments
N (16/02/2023)	6.28	Unplanned disconnection of analogue telephone lines as part of Ofcom retirement of analogue telephone networks such as the Public Switched Telephone Network (PSTN) by the end of 2025 could disrupt Council services including communications, asset management and technology operations.	Project Team assembled, with Project Manager assigned to manage information gathering, communications and service actions. Focused dialogue in place with Virgin Media Business on the lines in use at Sheltered Housing complexes, now confirmed as 2025 shutdown. Information gathering from all Telco providers on expected switch off dates of their exchanges completed.	3	4	12	Action plan for 2023 developed for all lines identified, including Procurement support for affected supplier engagement. Complete for over 200 PSTN lines - some remaining lines with no owner so date extended from 31/03/23 to 01/10/23 Action plan for 2024 to 2025 developed for all lines identified, including Procurement support for affected supplier engagement.	01/10/2023	2	3	6	All Departments
N (08/08/2023)	6.29	Due to increased demand for health and social care services and associated capacity challenges, the Integrated Joint Board (JB) may require to approach the Council to seek additional funding to support service delivery	Ongoing reporting to UB on management plans as part of the revenue monitoring reporting process. Savings, Recovery and Renewal Programme in place to monitor all change activity and capture savings. Medium Term Financial Plan updated June 2023. Use of earmarked reserves. Projected HSCP overspend included within Council's general fund	4	2	8	Development of management plans by HSCP Heads of Service to contain projected overspend and identify additional savings.	31/03/2024	3	2	6	Head of Accountancy & HSCP Chief Officer

#### EAST RENFREWSHIRE COUNCIL

#### AUDIT AND SCRUTINY COMMITTEE

#### 26th September 2023

#### Report by Chief Executive

#### REVIEW OF EAST RENFREWSHIRE COUNCIL'S APPROACH TO RISK APPETITE

#### PURPOSE OF REPORT

1 This report sets out the current level of Risk Appetite as contained in the Risk Management Strategy 2023 – 2025 approved by the Cabinet in February 2023 and seeks to confirm if the level of risk appetite assigned to "Reputational Risk" is still appropriate or if this level should be revised.

#### RECOMMENDATIONS

- 2 The Audit and Scrutiny Committee is asked to
  - Discuss and agree if the risk appetite for "reputational risk" outlined in this report reflects the current approach to risk for East Renfrewshire Council; and
  - Recommend to Cabinet if the level of risk appetite for "reputational risk" should remain at the current level or if change is suggested, to what level?

#### BACKGROUND

While considering the Risk Management Strategy 2023 – 2025 on 23rd February 2023, the Cabinet requested that a further report on risk appetite of "reputational risk" be considered by the Audit and Scrutiny Committee in September 2023 to ascertain if that level of risk appetite continues to be appropriate and to bring a report brought back to Cabinet in due course for consideration.

#### 4 **REPORT**

4.1 The term "risk appetite" describes the attitude towards the amount of risk the Council is prepared to accept in trying to achieve outcomes. The Council's appetite to risk, as set out in the Risk Management Strategy 2023 – 2025, is illustrated below.

	Unad	Unacceptable to take					Higher willingness to take risks				
	1	2	3	4	5	6	7	8	9	10	
Reputation											
Compliance											
Financial											
People and culture											
Operational Services											
Major change activities											
Environmental and social responsibility											

4.2 The risk appetite scale ranges from 1 (low risk appetite) to 10 (higher willingness to take risks). Guidance for Impact (low, medium, high and very high) and likelihood (unlikely, possible, likely and very likely) over the above key areas and is provided as Appendix 1 to this report.

4.3 Using this information on a 4 x 4 matrix (impact 1 - 4 and likelihood 1 - 4) the scale for risk appetite based on this could be considered as follows:

- An overall risk score (impact x likelihood) of low impact and unlikely likelihood might equate to a risk appetite for that area of 8, 9 or 10 and a higher willingness to take risks
- An overall risk score (impact x likelihood) of medium/high impact and possible/likely likelihood might equate to a risk appetite for that area of between 4 to 7 and
- An overall risk score (impact x likelihood) of high/very high impact and likely/very likely likelihood might equate to a risk appetite for that area of between 1 to 3 and a view that it would be unacceptable to take risks.

4.4 The attitude towards risk can differ across our services, from risk adverse to risk taking. Risk appetite is about taking well thought through risks where the long-term rewards are expected to be greater than any short-term losses.

4.5 To date the approach has been to minimise exposure to reputational, compliance and financial risk where statutory requirements and regulations must be met, whilst accepting and encouraging an increased degree of risk in pursuit of innovation and improved outcomes providing that we have the ability, skills, knowledge and training to manage those risks well. It is recognised that the appetite for risk varies according to the activity undertaken, and the acceptance of risk is subject to ensuring that potential benefits and risks are fully understood before developments authorised, and that the appropriate measures to mitigate risks are established.

4.6 Further details on each heading are contained within the Risk Management Framework but the information on "reputation" is included below for ease of reference:

4.6.1 *Reputation*: It is regarded as critical that the Council preserves its reputation. The Council therefore has low appetite for risk in the conduct of any of its activities that puts its reputation in jeopardy, could lead to undue adverse publicity, or could lead to loss of confidence by the Scottish Government and funders of its activities.

4.7 The current risk appetite levels were agreed in February 2023 but, given the challenging financial circumstances, the need to meet climate change obligations and other additional statutory or operational requirements it is inevitable that difficult decisions have had to be made and that this is likely to continue. Given this it may be that the risk appetite as set out above for "reputational risk" no longer reflects the levels of risk likely to be required in order for East Renfrewshire Council to continue to deliver the outcomes which are important to our residents and businesses and a different risk appetite level would now be more appropriate.

#### FINANCE AND EFFICIENCY

5 There are no specific finance and efficiency considerations for the report although good risk management with appropriate levels of risk appetite will seek to minimise the risk of financial loss.

#### CONSULTATION

6 The Risk Management Working Group have been invited to contribute to this report.

#### IMPLIATIONS OF THE PROPOSALS

7 There are no specific equality, fairness and rights, ICT or Climate Change implications of this report.

#### RECOMMENDATIONS

- 8 The Audit and Scrutiny Committee is asked to
  - Discuss and agree if the risk appetite for "reputational risk" outlined in this report reflects the current approach to risk for East Renfrewshire Council; and
  - Recommend to Cabinet if the level of risk appetite for "reputational risk" should remain at the current level or if change is suggested, to what level?

#### **REPORT AUTHOR**

Gill Darbyshire, Chief Executive's Business Manager 07718 4252 036 gill.darbyshire@eastrenfrewshire.gov.uk

Steven Quinn, Chief Executive

11th September 2023

#### **BACKGROUND PAPERS**

- East Renfrewshire Council Risk Management Strategy 2023 2025
- East Renfrewshire Council Risk Management Framework 2023 2025
- Further details to be added

Appendix 1: Measures of Likelihood and Impact (Taken from Risk Management Framework 2023 – 2025)

		(1)	(2) LIKELI	(3)	(4)
		Unlikely	Possible	Likely	Very Likely
	Low (1)	1	2	3	4
MP	Medium (2)	2	4	6	8
IMPACT	High (3)	3	6	9	12
	Very High (4)	4	8	12	16

#### Appendix 2: Measures of Likelihood and Impact

#### Likelihood Measures

	Unlikely 1	Possible	Likely	Very Likely
Probability	Less than 10% chance of circumstances arising	<b>10% to 40%</b> chance of circumstances arising	41% to 75% chance of circumstances arising	More than 75% chance of circumstances arising
Timescale	ls <b>unlikely</b> to occur.	Possible in the next 3 or more years.	Likely to occur in the <b>next 1-2</b> <b>years</b> .	Occurred in the <b>past year</b> or is very likely to occur in the <b>next year</b> .

#### **Impact Measures**

	Low 1	Medium 2	High 3	Very High 4
	foreseeable minor injuries	foreseeable minor	foreseeable	Foreseeable long- term injury, illness or fatality
Impact	Less than 5%	5-10% over	11-25% over project budget	Over £5 million More than 25% over project budget

Legal Impact	litigation	Major civil litigation and/or local public enquiry	Major civil litigation and/or national public enquiry	Legal action certain, government intervention or criminal charges
Service Impact	-		Significant service failure but not directly affecting vulnerable groups	Serious service failure directly affecting vulnerable groups
Project Delivery	Minor delay to project	Significant delay to project	Project fails to deliver target impacting on the performance	Project fails to deliver target impacting on Council's performance
Intervention Required	Service Manager,	Intervention by Head of Service or equivalent.		Intervention by Members
Reputation Impact	Short term negative local media/social media attention and/or some customer complaints	Significant negative local media/social media attention and/or some customer complaints		Sustained negative national media/social media attention, a sustained impact on customer surveys and/or a significant number of customer complaints

**AGENDA ITEM No.12** 

They had

### East Renfrewshire Council

297

#### Best Value Thematic Report Year ended 31 March 2023 Leadership of the development of new local strategic priorities

#### September 2023



#### This report

This report has been prepared in accordance with Terms of Appointment Letter, through which the Accounts Commission has appointed us as external auditor of East Renfrewshire Council for financial years 2022/23 to 2026/27.

This report is for the benefit of the Council and is made available to the Accounts Commission, the Controller of Audit and Audit Scotland (together the Recipients). This report has not been designed to be of benefit to anyone except the Recipients. In preparing this report we have not taken into account the interests, needs or circumstances of anyone apart from the Recipients, even though we may have been aware that others might read this report.

Any party other than the Recipients that obtains access to this report or a copy (under the Freedom of Information Act 2000, the Freedom of Information (Scotland) Act 2002, through a Recipient's Publication Scheme or otherwise) and chooses to rely on this report (or any part of it) does so at its own risk. To the fullest extent permitted by law, Ernst & Young LLP does not assume any responsibility and will not accept any liability in respect of this report to any party other than the Recipients.

#### Accessibility

Our Best Value Thematic Report may be available on Audit Scotland's website and we have therefore taken steps to comply with the Public Sector Bodies Accessibility Regulations 2018.

## Contents

Sec	ction	Page
1.	Key messages	04
2.	Scope of the audit	06
3.	How clear is the new Council vision and its priorities	08
4.	How effectively have the views of citizens and communities been reflected in the priorities?	11
5.	Do the Council priorities reflect the need to reduce inequalities and climate change?	15
6.	Is there alignment of financial, workforce, asset and digital plans with the Council's priorities?	20
7.	How effective has the leadership been?	22
8.	Appendices	24

## 1. Key messages

#### Context

Under the Code of Audit Practice June 2021, we perform an annual programme of work in relation to Best Value and wider scope responsibilities. This work includes reviews based on annual thematic Best Value topics prescribed by the Accounts Commission (the Commission).

For 2022/23, the Commission directed auditors to report on the effectiveness of the leadership of the development of strategic priorities. Our key conclusions against the 5 questions set by the Commission are outlined below.

How clear is the new Council vision and its priorities?	<ul> <li>The Council has a long term planning framework in place with the Community Planning Partnership that ensures that the vision and strategic priorities are aligned across partners. The Council recently approved the first key step in refreshing its long term strategic planning framework, a Vision for the Future.</li> <li>It has drawn upon stakeholder engagement and work with partners to refine and refresh the vision for the next 10 to 15 years and has identified three clear priority themes:</li> <li>Children and Young People</li> <li>Communities and Place; and</li> <li>Promoting wellbeing and supporting the vulnerable.</li> <li>While further work is underway to develop the outcomes that underpin the refreshed framework, there is coherence with the current priorities within the Community Plan and Outcome Delivery Plan.</li> </ul>
How effectively have the views of citizens and communities been reflected in the priorities and decisions taken by the Council?	After the pandemic, the Council began a programme of stakeholder engagement to inform it's Vision for the Future. This included targeted research and community engagement in relation to the impact of Covid-19, interviews with resident and community groups, along with businesses and key stakeholders. We could see links between the outcomes of engagement and the themes that will form the basis of the refreshed Vision for the Future. The Council has also invested in data analysis tools to ensure that it builds a deeper understanding of communities and potential vulnerabilities over time, allowing services and support to be targeted at a much

more localised level.



the pri the ine	ow effectively do e Council iorities reflect e need to reduce equalities and mate change?	The Council demonstrates its understanding of it's communities and engagement with a range of equalities groups. As a result, the Council's strategic planning adopts cross cutting themes of equality and inclusion. The Council has made a commitment to achieving net zero by 2045, and is consulting on a draft Action Plan that will mean significant change to the fleet and estate . However, plans are not yet costed or linked to a realistic programme of investment. As a result, the Council acknowledges that the pledges within the draft Action Plan are unlikely to be achievable within the resources currently available.
del is t of wo and wit	ow good are the livery plans and there alignment financial, orkforce, asset d digital plans th the Council's iorities?	The Council can demonstrate "golden thread" alignment between the current strategic priorities within the Community Plan and it's planning framework. Work is underway to align plans to the refreshed Vision of the Future. At this stage, however, further work is necessary to ensure that key priorities, including climate change, are reflected within medium term financial planning and the Council's Capital Investment Programme.
the been cle a s ap	ow effective has e leadership en in setting ear priorities and sustainable proach to livering them?	The Council has undergone a period of significant change in both the officer leadership team and elected members. It has taken steps to ensure that respective roles and strategic priorities, and their rationale, are well- understood. The Council had completed the improvement plan in response to the previous Best Value Assurance Report by 2019. Some of the previous organisational strengths, such as self-evaluation processes, were stepped down within some services during the pandemic, and there is now a need to re-embed an evaluative framework more consistently across the Council's service planning processes.



## 2. Scope of the audit

#### Introduction

The Code of Audit Practice (the Code), June 2021, significantly changed the approach that the Accounts Commission takes to Best Value.

Under the updated arrangements, the Accounts Commission's approach to Best Value involves reporting both on:

- individual local government bodies; and
- thematically across the local government sector.

The initial programme of Best Value Assurance Reports, covering each of the councils in Scotland began in 2016 and is expected to be completed in 2024. East Renfrewshire Council's Best Value Assurance Report was published in August 2018.

Future reporting to the Accounts Commission on individual councils will be drawn from local external audit work performed as part of our Best Value and wider scope responsibilities, including the work we perform in relation to annual thematic topics prescribed by the Accounts Commission.

#### Thematic focus in 2022/23

When discussing the Local government in Scotland Overview 2022 the Chair of the Accounts Commission said: "Councils are operating in a complex and increasingly volatile, unprecedented and unpredictable environment. Strong leadership from councils is needed now more than ever, with new and returning councillors being able and willing to make difficult decisions about where and how to spend highly pressurised resources."

This report considers the effectiveness of the council's leadership of the development of the council's strategic priorities, following the local government elections in May 2022.

#### Exhibit 1: Characteristics of Best Value

The 7 Best Value characteristics are set out in <u>Statutory Guidance</u> published in March 2020 and are:

- 1. Vision and leadership
- 2. Governance and accountability
- 3. Effective use of resources

- 5. Working with communities
- 6. Sustainability
- 7. Fairness and equality
- 4. Partnerships and collaborative working

Sustainability and fairness and equality are cross-cutting themes that should be integral to all of the functions and activities carried out by a local authority to deliver good outcomes and achieve Best Value.



#### The Accounts Commission's Strategy

(2021-26) sets out its priorities to focus on inequalities, funding, communities and recovery. The Code of Audit practice sets out the Best Value work required to report on these priorities.

This report covers the thematic aspect of the Best Value audit requirements. The Commission has directed auditors to report on the effectiveness of the leadership of the development of the council's strategic priorities. The remainder of the report outlines our considerations against the series of questions set by Audit Scotland:

- How clear is the new Council vision and its priorities?
- How effectively have the views of citizens and communities been reflected in the

priorities and decisions taken by the Council?

- How effectively do the Council priorities reflect the need to reduce inequalities and climate change?
- How good are the delivery plans and is there alignment of financial, workforce, asset and digital plans with the Council's priorities?
- Overall, how effective has the leadership been (political and officer) in setting clear priorities and a sustainable approach to delivering them?

An improvement action plan is included at Appendix 1 of this report. This sets out our audit recommendations in key areas, and the Council's planned responses.



## 3. How clear is the new Council vision and its priorities?

#### Our overall conclusions

The Council has a long term planning framework in place with the Community Planning Partnership that ensures that the vision and strategic priorities are aligned across partners. The Council recently approved the first key step in refreshing its long term strategic planning framework, a Vision for the Future.

It has drawn upon stakeholder engagement and work with partners to refine and refresh the vision for the next 10 to 15 years and has identified three clear priority themes. While further work is underway to develop the outcomes that underpin the refreshed framework, there is coherence with the current priorities within the Community Plan and Outcome Delivery Plan.

#### Introduction

The Commission notes that a council focused on achieving Best Value in how it operates will be able to demonstrate that elected members and officers have a clear vision and priorities for their area.

The Local Government in Scotland Overview 2022 notes that Scotland's councils have had a pivotal role in supporting and working with communities as they responded to the impacts of Covid-19. Following the local government elections in May 2022, each Council was expected to have reviewed their priorities to respond to changes in the political and economic landscape.

#### The Council has recently approved the foundations of an updated long term Vision for the Future, setting out a programme of work to refine key themes into objectives and planned outcomes

The Council has adopted long-term strategic planning to set out ambitions for the area and set the context for targeted shorterterm plans, such as the Outcome Delivery Plan. Prior to the local government elections, the last update to the 'Vision for the Future' was approved in February 2020, prior to the pandemic. Its approval set out a programme of work to develop and refine the work and objectives to deliver the vision for the next 10 years and beyond by drawing upon stakeholder engagement and work with community planning and city region partners. An update on strategic planning was considered by the Council in March 2022, ahead of local government elections. This generated crossparty support for the direction of travel

The programme of work was disrupted by the pandemic but led to additional engagement to inform recovery and renewal planning. Communities described such a broad impact to relation to themes of health and social care, society and wellbeing and the economy that the lessons were incorporated into wider strategic planning, rather than a standalone recovery plan.

In June 2023, the Council approved the three strategic themes that have emerged throughout stakeholder consultation:

- Children and Young People
- Communities and Place; and
- Promoting wellbeing and supporting the vulnerable.



305

The Council's strategic plans make direct links to the wider Community Plan (referred to by the Council as the "golden thread" running through plans and strategies). The Community Plan incorporates "Fairer East Ren", which is the Local Outcomes Improvement Plan, meeting the requirement under the Community Empowerment Act.

The updated themes within a Vision for the Future reflect a refinement and rationalising of key priorities, rather than wholesale reform and as a result, continue to demonstrate the overlay with the aims of the Community Plan.

Over the next 12 months, work will continue to develop the high level objectives and outcomes for the next ten year planning period. It is expected that by Autumn 2024 a 3 year plan, and outcome measures, will be developed for Council approval. This work will also inform a review of the community planning partnership structures and aims.

The Council's shorter term business and service planning processes are reported within the Outcome Delivery Plan (ODP) 2023-24, which describes the Council's contribution to the Community Plan, including critical activities to be delivered in the year. The ODP also describes the link for each planned action to community plan performance indicators.

#### The Council has demonstrated engagement with partners in developing and communicating its strategic plans

The revision to the Vision for the Future was based on a programme of stakeholder

engagement. This included:

- Development work with partners on the Community Planning Partnership including NHS Greater Glasgow & Clyde, Police, Fire, Skills Development Scotland and local colleges. This included a strategic visioning session in May 2023 to identify key priorities and made a commitment to a more shared strategic vision going forward;
- Targeted workshops with elected members on budget strategy;
- Sessions with members of staff including the wider leadership group;
- Public consultation in relation to the budget and Children and Young People Plan;
- The Education Local Improvement Plan and Parental Engagement and School Improvement planning;
- Workshops with Pupil Councils; and
- Equalities networks.

The Council also has a Citizens Panel and surveys opinions on the quality of services, and attitudes towards specific issues such as climate change and sense of community.

Engagement is also ongoing in relation to the Local Housing Strategy, the Local Transport Strategy and the Council's "Get to Zero" Strategy. These will help inform the specific outcomes that underpin the delivery of Vision for the Future. We note within Sections 5 and 6 that further work is needed to align financial plans to the specific actions that will be needed to deliver the "Get to Zero" ambitions.



#### Performance monitoring arrangements are in place to report on how the Council and its partners are progressing against the Community Plan.

The Council considers a mid-year and annual Strategic Performance Report, which considers performance against outcomes within the Community Plan and Fairer East Ren Annual Report. This aligns performance reporting with the approach to partnership delivery.

The Strategic Report also considers performance against the Council's internal focus areas - Customer, Efficiency and People.

Performance reporting includes RAG rated performance against targets, with trend information and summaries of complaints.

## The outcome review to support the Vision for the Future is now underway

The refreshed Vision for the Future provides an overarching framework to inform the work of the Council and it's partners. Further work is underway to develop the framework of outcomes that will underpin the Vision for the Future and inform the next iteration of the Community Plan. A three year plan with specific outcome measures is expected to be ready for approval by the Council and Community Planning Partnership by Autumn 2024.

#### Areas for audit focus in 2023/24

We will continue to monitor the impact of the revised approach to longer term planning on strategic plans, with a particular focus on the planned development of outcome measures and the "golden thread" to service planning.



# 4. How effectively have the views of citizens and communities been reflected in the priorities and decisions taken by the Council?

#### Our overall conclusions

After the pandemic, the Council began a programme of stakeholder engagement to inform it's Vision for the Future. This included targeted research and community engagement in relation to the impact of Covid-19, interviews with resident and community groups, along with businesses and key stakeholders. We could see clear links between the outcomes of engagement with the themes in the refreshed Vision for the Future.

The Council has also invested in data analysis tools to ensure that it builds a deeper understanding of communities and potential vulnerabilities over time, allowing services and support to be targeted at a much more localised level.

#### Introduction

Recovery from the pandemic requires councils to work alongside their local communities. There must be a focus on getting the services people need in place as pressures and stresses escalate and impact the day to day lives of individuals and communities.

Under Best Value Statutory Guidance (theme 5: working with communities), the Council, along with their community planning partners, has a responsibility to ensure that people and communities are able to be fully involved in the decisions that affect their everyday lives.

The Community Empowerment Act 2015 notes that communities must be at the heart of decision-making processes that agree strategic priorities and direction. Early and meaningful engagement and effective collaboration with communities to identify and understand local needs, and decisions that affect the planning and delivery of services should therefore be a core part of determining a council's vision and priorities.

#### The Council's strategic planning has been informed by engagement with communities at a number of levels

The Council committed to refreshing the Vision for the Future in March 2022. This triggered the beginning of an ongoing programme of community engagement at a number of levels, including:

- Stakeholder events held to support the development of the updated Vision for the Future. This included workshops with pupils from primary schools, reflecting a commitment towards diverse engagement;
- Consultation with specific communities to support the development of Locality Action Plans;

12 | East Renfrewshire Council Best Value Thematic Report 2022/23

- Consultation on the Climate Change Action Plan; and
- Covid Impact Research and Cost of Living analysis.

The Council's response to the pandemic, and recovery and renewal, has also been informed by community engagement. During Autumn and Winter 2021, the Council commissioned Engage Scotland to speak to local individuals, community groups, businesses and others about how they had been affected by the pandemic Covid-19. The Council considered the feedback from this engagement alongside other research to understand how the pandemic had impacted East Renfrewshire citizens. This includes changes in health, wellbeing, education and employment across different groups and areas.

The report, along with targeted engagement with individuals and communities, was considered by the Council in March 2022. The Council noted that the wider health and social care impacts of the pandemic will continue to generate significant challenges for services including increasing complexity of cases and needs, higher levels of staff absence and recruitment challenges. The key themes emerging from engagement on the pandemic aligned with the priorities developing as part of the wider Vision for the Future engagement, and have therefore been incorporated into the Council's strategic planning framework.

#### The Council draws upon its understanding of its communities to inform strategic planning

The Council prepares an annual "Planning for the Future" document to update statistical estimates of population change, including age, ethnicity, household size and vulnerability.

Population estimates highlight that, like the rest of Scotland, East Renfrewshire faces a rise in elderly communities. While Scotland overall expects the number of children to fall, there has been a rise in the population of children under 5, 5 to 9 year olds and 10 to 14 year olds. The proportion of 5 to 9 year olds and 10 to 14 year olds as a percentage of the total East Renfrewshire population is the highest across Scotland.

The population increases for children are driven by families moving to the area to benefit from the exceptional education outcomes achieved in the Council's schools.

East Renfrewshire is also one of the most ethnically and culturally diverse populations in Scotland, with significant Jewish and Muslim communities.

#### The Council has invested in data analysis to better understand its communities and vulnerabilities

While the datasets that are currently available estimate that East Renfrewshire has one of the lowest proportions of children living in low income households, the Council estimate that over 3,000 children live in poverty. The 2022 Citizens Panel survey reported that 92% of the community have faced an increased cost of living in the prior 12 month period.



As a result, the Council has invested in work with the Smart Date Foundry on tailored data analytics to identify early warning of issues such as financial vulnerability for citizens in the post-pandemic and current

cost of living context. Exhibit 3 highlights how data is broken

down into very small areas of the map. It can be used to overlay council datasets with financial wellbeing indicators including:

- Unauthorised overdraft use;
- Households with low disposable income; or
- Households with high essential expenditure.

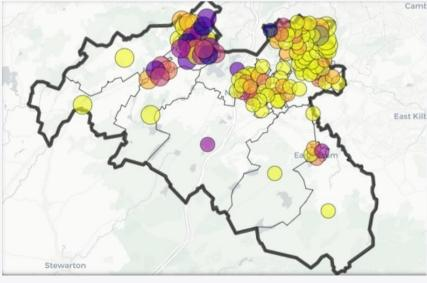
The data has identified pockets of vulnerability in historically affluent areas that would not normally be expected. During engagement with elected members, councillors recognised the concerns highlighted within the data in the interactions that they have with constituents.

The data has allowed the Council to target services including:

- Advertising the support available from the Money Advice and Rights Team (MART) to localised areas;
- Changing the types of services and advice available from MART; and
- Energy efficiency advice targeted in leaflets and social media to local areas where fuel poverty and the impact of gas and electricity prices rises have had a severe impact on disposable income.

The Council also note the applicability of data analysis at this level to the strategic priority to reduce child poverty.

## Exhibit 3: The Council's investment in data analysis to inform strategic planning and target interventions at local levels is an area of innovative practice



Source: Snapshot of Data Foundry mapping

The Council uses banking information datasets and overlays with its own data to compare financial wellbeing at locality (post code) areas.



In the Council's consideration of the Accounts Commission's September 2022 "Tackling Child Poverty" briefing, they note the finding that there are "particular gaps in the data for families who fall into more than one of the groups more at risk of experiencing child poverty and who therefore experience several potential disadvantages at the same time". It is too early to demonstrate impact, but the Council aim to provide help and support to individuals and households to avert a crisis stage.

#### The Council's digital transformation programme has incorporated co-design with communities for services

One of the three strands of the Council's Digital Transformation Strategy is on Customer Experience. A digital transformation programme launched in April 2022 and includes a unified communications project to modernise how calls and enquiries from individuals are routed. A new customer portal was launched in 2022 (MyEastRen) to provide access at any time to services such as Council Tax, Benefits and ParentsPortal for families with school-age children. In addition, new online processes have been developed for a range of services including:

- Money advice
- Out of hours homelessness; and
- Additional payments functionalities.

Throughout 2022/23, the Council carried out several customer feedback sessions which to receive real time feedback from customers when designing or redesigning processes. This allows the Council to understand the problems customers face and what matters to them most.

Examples of this in practice include:

- A new online booking system for Registration customers was launched in October 2022. This responded to feedback from new parents, where 90% of customers preferred to book online rather via the customer service centre in opening hours. Now 93% of birth registration bookings are made on the website and the use of the customer service phoneline has fallen from 83% to 7%, which the Council estimates has saved 156 hours in staff time. Customer satisfaction rates are 4.5 out of 5 stars.
- A new information and booking page for the Dams to Darnley country park. Customer engagement resulted in changes to the consent form, details provided in the confirmation email and information provided on the booking page, including the number of tickets left for events. This was highlighted as important for families who may want to attend only if there are sufficient tickets left to invite others. 100% of the customers would rather book events online.



## **Our overall conclusions**

5. How effectively do the Council

priorities reflect the need to reduce

The Council can demonstrate understanding of it's communities and engagement with a range of equalities groups. As a result, the Council's strategic planning adopts cross cutting themes of equality and inclusion.

The Council has made a commitment to achieving net zero by 2045, and is consulting on a draft Action Plan that will mean significant change to the fleet and estate. However, plans are not yet costed or linked to a realistic programme of investment. As a result, the Council acknowledges that the pledges within the draft Action Plan are unlikely to be achievable within the resources currently available.

#### Introduction

Council priorities are expected to reflect the Best Value expectations that all activity should contribute to tackling poverty, reducing inequality and promoting fairness, respect and dignity for all citizens, alongside a focus on sustainable development, including climate change.

The Local Government in Scotland Overview 2022 report says that the impact of the pandemic and service disruption have been felt most strongly by those already experiencing inequality. Councils have worked hard and adapted to maintain service delivery but those most in need of support are still being affected. Councils must evaluate these impacts so that recovery and renewal supports those most affected and addresses inequalities.

Around two-thirds of councils have formally declared a climate emergency, and COSLA's Blueprint for Local Government states that climate change is a 'greater threat than COVID'. The Scottish Government has recently published guidance on public sector leadership on the global climate emergency to help public bodies in leading climate action. Addressing the climate emergency and setting actions to achieve net zero will need to be a key element of councils' recovery and renewal from the pandemic.

## The Vision for the Future identifies themes of inclusion across every area of the plan

The Council will continue to develop outcomes and the missions to respond to the key themes within Vision for the Future, but clear areas of focus emerging from stakeholder engagement include:

- The need to provide equity of opportunity to school-aged children;
- Continuing to close the poverty-related attainment gap;
- Closing the outcomes gap between communities; and
- Promoting wellbeing, diversity and inclusion.

The Community Plan adopts cross cutting themes of equalities and sustainability throughout the plan, as the Council and partners have committed to work to reduce all forms of inequality so that no one is disadvantaged or left behind in East Renfrewshire. In 2021, in partnership with key stakeholders, the Council set out equality outcomes for 2021-25:

- Minority ethnic residents are represented in public life and have their need recognised and addressed in decisionmaking.
- 2. Minority ethnic, disabled and younger residents are able to access services and feel connected to their communities.
- 3. Domestic abuse survivors are protected from harm and abuse.
- 4. The mental health and wellbeing of LGBT+ children and young people is improved.
- 5. The diversity of East Renfrewshire Council workforce at all levels better reflects the local population.
- 6. Younger residents and disabled residents are able to participate and are supported to sustain good quality employment opportunities.

The Council's Equality Mainstreaming Report identifies critical activities to address each of the outcomes, and includes details and indicators on how progress will be monitored. The Council's most recent Equality and Human Rights Mainstreaming Report was published in April 2023 and includes details of progress against outcomes, including Council employment information such as increases in the number of employees with a disability and from an ethnic minority background.

The mainstreaming report also refers to action underway to engage with specific communities, including:

- Parents' equality groups;
- A Community Equality Forum;
- The LGBT+ Youth Group; and
- The development of a staff equality, diversity and inclusion network for employees.

Key priorities are evident within current strategies. For example, Local Child Poverty Action Report details actions focussing on maximising incomes, reducing costs and improving the wellbeing of families facing poverty. The Education Department's Local Improvement Plan 2023-26 outlines the framework for reducing the gap experienced by the most disadvantaged children and young people, and the arrangements to monitor outcomes.

#### Human rights are incorporated into the Council's Equality, Fairness and Rights Impact Assessments (EFRIAs)

There is a requirement to consider the equality impact within all Cabinet and other Council decision making processes. All corporate report formats include a section where report authors are required to highlight the implications of their proposals, including equality considerations.

We also note that the 2023/2024 budget setting process required the Council to publish a number of Equality, Fairness and Rights Impact Assessments (EFRIAs) which considered the impact of savings on protected characteristics and socioeconomic status.

#### The Council has made a significant climate change commitment to "Get to Zero (GTZ) in phased approaches and deliver net zero carbon by 2045

In January 2022, the Council approved its approach to "Get to Zero" and a target to achieve net zero carbon emissions by 2045 was agreed by Cabinet in November 2022. This target did not include supply-chain emissions because there were concerns about the data calculation methodology not being sophisticated enough to monitor progress.

The Council will not report any progress on Scope 3 emissions until the data calculation methodology is improved, but currently estimates that supply-chain emissions are 40,278 tCO2e, representing around 72% of the Council's total emissions (data from 2021/22).

The total emissions, excluding supply-chain emissions, are monitored annually and

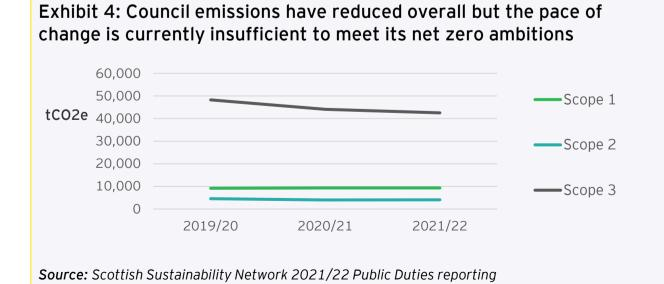
reported publicly and to the Cabinet. Exhibit 4 highlights that the total estimated emissions, have fallen but principally in Scope 3 emissions.

Waste management emissions have reduced by 84% since the 2019/20 baseline year, when they were the second largest emission source. This is attributed to the Clyde Valley Waste Partnership which diverts waste for energy recovery rather than to landfill.

The top sources of Council emissions for 2021/22 were:

- Natural gas supply in Council buildings (38%)
- Electricity use in Council buildings (17%)
- Natural gas supply in buildings operated by East Renfrewshire Culture and Leisure Trust (12%).

The current trajectory is insufficient to achieve net zero aims.



#### Significant investment will be required to deliver the Get to Zero ambitions, beyond the current Capital Investment Programme

The Council has introduced a Climate Change Impact Assessment (CCIA) process that requires any proposal being made to Cabinet/Committee/Council to consider the climate change impacts.

Work is also underway to include a CCIA process for the assessment of capital projects, its procurement strategies and the allocation of grant funding (e.g. Place-based investment, Regeneration Capital Grant). The draft Get to Zero Action Plan was presented to Cabinet in May 2023, prior to the initiation of public consultation. The draft Action Plan sets out a series of milestone targets (Exhibit 5) which mean that the Council will have to make a significant change to operations in order to meet the net-zero target.

Critical areas where work is required to achieve net zero, including work necessary on the council fleet and estate will require significant capital and revenue investment, for which the Council does not currently have full resources in place in its long-term financial strategies.

## Exhibit 5: The draft Get to Zero Action Plan outlines the extent of work required on the Council's fleet and estate

Theme	Target	By When
Buildings and Estate	Zero direct emissions (eg removal of gas boilers)	2038
Fleet and Transport	20% reduction in car kilometres travelled	2030 (against 2018 baseline)
	No longer operate cars with internal combustion engines (ICE).	2025
	Begin, and complete, ceasing the purchase of new ICE vans and light commercial vehicles (i.e. less than 3.5 tonnes)	2025-2030
	No new ICE heavy goods vehicles (e.g. bin lorries, gritting trucks, buses) are purchased	2030
Housing	All social housing at EPC Band B to meet requirements of Energy Efficient Standard for Social Housing (EESSH) 2	2032

Source: Draft Get to Zero Action Plan, Cabinet, May 2023

315

The report to Cabinet notes that the objective of zero emissions heating systems in the Council's estate by 2038 will be particularly challenging. The Council has 48 educational establishments alone and major improvement works will be limited to school holiday periods due to practical considerations.

Achieving this target will require multiple major improvement works being undertaken concurrently within a short period of time.

The Council also acknowledges that the plans are currently unaffordable. While the Scottish Government has made funding available for specific areas of focus, there are no plans at this stage to provide funding to fully implement the Get to Zero Action Plan. Like all local authorities, the Council will not be able to deliver its net zero ambitions without additional funding.

**Recommendation 1:** The Council should continue to work towards full costing of the GTZ Action Plan to allow funding shortfalls to be identified and actioned.

#### Areas for audit focus in 2023/24

We will continue to monitor the development of the Get to Zero Action Plan, alongside longer term financial planning.



## 6. How good are the delivery plans and is there alignment of financial, workforce, asset and digital plans with the Council's priorities?

#### Our overall conclusions

The Council can demonstrate "golden thread" alignment between the current strategic priorities within the Community Plan and it's planning framework. Work is underway to align plans to the refreshed Vision of the Future. As part of that review, further work is necessary to ensure that priorities are reflected within medium term financial planning, the Council's Capital Plan and longer term Investment Strategy.

#### Introduction

Making the best use of public resources is at the heart of delivering Best Value. With clear plans and strategies, and with sound governance and strong leadership, a council will be well placed to ensure that all of its resources are deployed to achieve its strategic priorities, meet the needs of its communities and deliver continuous improvement.

#### The Council has not formally agreed multi-year budgets as the financial planning framework has been impacted by a range of uncertainties

Prior to the impact of the pandemic, the Council had adopted a three-year budgeting approach for the financial years 2018/19 and 2019/20.

The Scottish Government's May 2022 Scottish Spending Review did not provide an individual Council breakdown and in December 2022 the Council received only a one year settlement from the Scottish Government for 2023/24. As a result, plans to produce public multi-year budgets were not progressed. The Council continues to produce and update 3 year budget plans for members' consideration and a high level budget for the years 2024/25 and 2025/26 is included in the Outcome Delivery Plan. The Council's saving plans for the next three years were also informed by a significant public consultation exercise on the forecast savings gap over the period 2023-2026.

In March 2023 the Council set a detailed budget for 2023/24 and considered an outline revenue financial plan for the period 2023-2029. Financial pressures include demographic change, the impact of inflation, ongoing Covid-19 costs and uncertainties about the level of grant funding. As a result, the Council forecast that they will require to deliver annual savings of between £1.62 million to £15.3 million in the years from 2024/25 to 2028/29.



The cross-party Budget Strategy Group (BSG) is the Council's key mechanism to allow discussion and build political consensus for decisions to be reflected in the annual revenue budget. The BSG considers the implications of illustrative budgets over the medium term. It is anticipated that the New Deal between the Scottish Government and COSLA will provide greater clarity on assumptions during 2023/24.

The 2023/24 budget papers considered by the Council in March 2023 were necessarily focused on delivering savings to bridge the spending gap. We do, however, note that key areas of priorities were effectively protected within the budget decision making process, including education and small earmarked reserves for climate change and the digital transformation programme, in line with the priorities in the Outcome Delivery Plan.

**Recommendation 2:** The Council needs to further develop a realistic and costed medium term financial plan that supports the delivery of strategic objectives.

## The Council has a range of interlinked strategies to support the delivery of its priorities

The Council has a number of detailed plans that support the delivery of the long term objectives within the Community Plan and Vision for the Future. This includes the ten year Capital Investment Strategy, Local Development Plan and the enabling strategies such as the Digital Transformation Strategy and the Local Child Poverty Action Plan.

The Capital Investment Plan summarises the capital investment ambition against each Strategic Outcome within the Community Plan over the next 10 years. This includes the council housing New Build Programme to deliver up to 370 new homes, modernisation and improvement of care homes and work across schools to meet the demand caused by inward migration. It also outlines the Council's current plans to meet national priorities, including City Deal projects.

The plans for investing to ensure that the Council can meet its net zero targets by 2045 are less clear, reflecting uncertainty about affordability. A review of council properties is underway under the Corporate Asset Management Plan 2023-28 to assess which will be retained and requirements for adaptation to ensure that they are energy efficient to meet the requirements for zeroemission heating. The plan notes that the Net Zero Carbon in Public Buildings Standard introduced in 2019 aims to achieve all public buildings achieving net zero carbon emissions by 2045.

The voluntary standard requires a step change in attitude towards energy use within the public sector built environment whether through new build or refurbishment projects. As a result, the Council's plan notes that any new build properties, including schools and council housing, will require additional energy efficiency measures, and are therefore likely to be higher cost than previous comparator. This is not currently reflected within the Council's Capital Investment Strategy (refer to **Recommendation 1**).

#### Areas for audit focus in 2023/24

We will continue to monitor:

- the development of the Council's medium term financial plans and the Capital Investment Strategy to assess whether plans reflect the priorities identified within the Vision for the Future; and
- The Council's plans to develop Workforce Planning within updated service planning arrangements.



## 7. How effective has the leadership been in setting clear priorities and a sustainable approach to delivering them?

#### Our overall conclusions

The Council has undergone a period of significant change in both the officer leadership team and elected members. It has taken steps to ensure that respective roles and strategic priorities, and their rationale, are well-understood.

The Council responded well to the previous Best Value Assurance Report. We do, however, note that some of the previous organisational strengths, were stepped down within some services during the pandemic, and there is now a need to re-embed an evaluative framework more consistently across the Council's service planning processes.

#### Introduction

Effective leadership from councillors, chief executives and senior officers, is key to councils achieving their objectives and providing clear strategic direction. The complex local government environment means collaborative leadership, working with partners, communities and citizens to improve outcomes is more important than ever.

Leaders need to be skilled in effective strategic thinking, decision-making and collaborative working and able to learn lessons from new ways of working. Councillors and officers must be clear on their roles in setting the vision and planning for its delivery.

Leaders should demonstrate behaviours and working relationships that foster a culture of cooperation, and a commitment to continuous improvement and innovation. Good conduct and behaviours when working together are crucial. Working relationships

between members and between members and officers should be constructive and productive. Councillors should show a commitment to agreed council priorities and work together to achieve them.

## The Council has significantly refreshed its leadership team over the last 2 years

The Council's previous Chief Executive retired in July 2023. A number of the Council's Senior Management Team have been in post for less than 2 years, which means that extensive corporate knowledge has been lost, but allows new perspectives to reinvigorate planning processes. There has been a similar turnover in elected members following the local government elections in May 2022.

The Council has an onboarding programme in place for the new Chief Executive, who joined in August 2023.

#### The Council established an induction programme for each elected member following the elections in May 2022

The Council has established arrangements to deliver a training programme to support all elected members to fulfil their roles effectively.

The induction programme following the elections covered Leadership and Decision Making, Standards in Public Life and the Councillors Role, along with an introduction to Council Departments and individual partner organisations, finance and budgets and an introduction to Community Planning Partners.

Our work to date has not highlighted any concerns in relation to member and officer relations or behaviours, but we will continue to monitor this throughout the period of our appointment.

#### The Council had a well-established approach to self-evaluation prior to the pandemic, which now needs to be refreshed in line with the development of the Vision for the Future

We recognise that the programme to update and refresh the Vision for the Future has required significant stakeholder engagement and will take time to filter into the Council's service planning arrangements.

Current performance management reflect the Strategic Objectives within the Community Plan and Outcome Delivery Plan. However, the Council does not currently have an organisation-wide approach to self-evaluation in place. Selfevaluation was previously well-established and highlighted as a strength within Audit Scotland's Best Value Assurance Report.

While individual services, such as education have clearly defined arrangements in place,

other services rely on the mid-year and annual performance management arrangements to report on strengths and areas for improvement. There is therefore a need to re-establish the link between the updated Strategic Objectives and service planning and outcomes across all services.

**Recommendation 3:** There is a need to reestablish arrangements for the selfevaluation of services.

## The Council responded positively to the Best Value Assurance Report

The Council's Best Value Assurance Report (BVAR) was published in November 2017. An improvement plan was developed in response to the report, and updates were provided to the Cabinet until the action plan was fully complete in April 2019.

The Council's former external auditor assessed progress against the specific agreed actions in response to the BVAR as part of the 2021/22 Annual Audit Report. The auditor concluded that the Council was making good progress in securing best value.

Their work on Best Value in 2021/22 concluded that the council has an appropriate and effective best value framework in place.

The work they performed on partnership working and collaboration concluded that strong partnership working arrangements are in place with shared visions around recovery and renewal.

#### Areas for audit focus in 2023/24

We will continue to monitor member collaboration and decision-making to support the delivery of shared strategic priorities, particularly in relation to the 2024/25 budget process.

## Appendices



Recommendations and action plan

320



Best Value responsibilities under the Code of Audit Practice

We include an action plan to summarise specific recommendations included elsewhere within this Report. We grade these findings according to our consideration of their priority for the Council or management to action.

Class	ification of recommendatio	ons		
significant deficiencies which are critical to the achievement of strategic objectives. Consequently management needs to address and seek		w in th pr bu	rade 2: Risks or potential eaknesses which impact on dividual objectives, or impact e operation of a single cocess, and so require prompt ut not immediate action by anagement.	<b>Grade 3:</b> Less significant issues and / or areas for improvement which we consider merit attention but do not require to be prioritised by management.
No.	Findings and / or risk		Recommendation / grading	Management response / Implementation timeframe
1	The Council acknowledges that current plans to deliver its net zero ambitions are unlikely to be unaffordable. They have not yet developed fully costed plans that would inform budget decisions or dialogue with partners.		The Council should work to quantify the cost gap in relation to delivering net zero targets for 2045. <i>Grade 1</i>	Response: The Council will continue to work towards the full costing of its recently agreed GTZ action plan in order to influence national funding discussions Responsible officer: Head of Housing, Property & Net Zero & Head of Accountancy Implementation date: ongoing
2	Plans to agree multi- year budgets following the May/June Scottish Spending Review were not progressed due to the unprecedented financial pressures and uncertainties facing Scottish Local Government. It is anticipated that the New Deal between the Scottish Government and COSLA will support this during 2023/24.		The Council needs to further develop a realistic and costed medium term financial plan that supports the delivery of strategic objectives. <i>Grade 1</i>	Response: The Council will use the detailed 3-year financial planning options and budget engagement feedback completed in 2023 to develop future years' planning on the basis of Scottish Government funding announcements to come. Responsible officer: Head of Accountancy Implementation date: February 2024



No.	Findings and / or risk	Recommendation / grading	Management response / Implementation timeframe
3	The Council continues to develop the service planning and performance outcomes that will support the Vision for the Future. However, key self- evaluation processes were stepped down to an extent in some services during the pandemic, and there is now a need to re-embed on a consistent basis within service planning arrangements.	The Council should re-establish organisation-wide arrangements for the self-evaluation of services. <i>Grade 2</i>	Response: Review the Council's approach to self-evaluation, ensuring a consistent approach through service planning. Responsible officer: Director of Business Operations & Partnerships Implementation date: September 2024

#### The Council's responsibilities

Local government bodies have a duty to make arrangements to secure Best Value. Best Value is defined as continuous improvement in the performance of the body's functions. In securing Best Value, the local government body is required to maintain an appropriate balance among:

- the quality of its performance of its functions
- the cost to the body of that performance
- the cost to persons of any service provided by it for them on a wholly or partly rechargeable basis.

In maintaining that balance, the local government body shall have regard to:

- efficiency
- effectiveness
- economy; and
- the need to meet the equal opportunity requirements.

The local government body shall discharge its duties under this section in a way which contributes to the achievement of sustainable development.

In measuring the improvement of the performance of a local government body's functions for the purposes of this section, regard shall be had to the extent to which the outcomes of that performance have improved.

The Scottish Government's Statutory Guidance on Best Value (2020) requires bodies to demonstrate that they are delivering Best Value in respect of seven themes:

- 1. Vision and leadership
- 2. Governance and accountability
- 3. Effective use of resources

- 4. Partnerships and collaborative working
- 5. Working with communities
- 6. Sustainability
- 7. Fairness and equality.

The Community Empowerment (Scotland) Act 2015 is designed to help empower community bodies through the ownership or control of land and buildings, and by strengthening their voices in decisions about public services.

Specified audited bodies are required to prepare and publish performance information in accordance with Directions issued by the Accounts Commission.

#### Auditor's responsibilities

As part of their integrated wider-scope annual audit work appointed auditors use a risk-based approach to assess and report whether the audited body has made proper arrangements for securing Best Value and is complying with its community planning duties, including reporting progress against previous Best Value findings and recommendations.

The Accounts Commission also requires the Controller of Audit to report to the Accounts Commission on each council or Integration Joint Board (IJB) at least once over the fiveyear audit appointment on the body's performance on its Best Value duty. This enables the Accounts Commission to make findings for improvement where appropriate.

The Accounts Commission reports nationally on thematic aspects of local government bodies' approaches to, and performance in, meeting their Best Value and community planning duties. Local government appointed auditors report locally on any such Best Value thematic work prescribed by the Accounts Commission.



#### EY | Building a better working world

EY exists to build a better working world, helping to create long-term value for clients, people and society and build trust in the capital markets.

Enabled by data and technology, diverse EY teams in over 150 countries provide trust through assurance and help clients grow, transform and operate.

Working across assurance, consulting, law, strategy, tax and transactions, EY teams ask better questions to find new answers for the complex issues facing our world today.

EY refers to the global organization, and may refer to one or more, of the member firms of Ernst & Young Global Limited, each of which is a separate legal entity. Ernst & Young Global Limited, a UK company limited by guarantee, does not provide services to clients. Information about how EY collects and uses personal data and a description of the rights individuals have under data protection legislation are available via ey.com/privacy. EY member firms do not practice law where prohibited by local laws. For more information about our organization, please visit ey.com.

#### Ernst & Young LLP

The UK firm Ernst & Young LLP is a limited liability partnership registered in England and Wales with registered number OC300001 and is a member firm of Ernst & Young Global Limited.

Ernst & Young LLP, 1 More London Place, London, SE1 2AF.  $\circledast$  2023 Ernst & Young LLP. Published in the UK. All Rights Reserved.

UKC-030109 (UK) 08/23. Artwork by Creative UK. ED NONE



In line with EY's commitment to minimise its impact on the environment, this document has been printed on paper with a high recycled content.

Information in this publication is intended to provide only a general outline of the subjects covered. It should neither be regarded as comprehensive nor sufficient for making decisions, nor should it be used in place of professional advice. Ernst & Young LLP accepts no responsibility for any loss arising from any action taken or not taken by anyone using this material.

ey.com/uk



### EAST RENFREWSHIRE COUNCIL

#### AUDIT AND SCRUTINY COMMITTEE

#### 26 September 2023

#### Report by Chief Auditor

#### INTERNAL AUDIT ANNUAL REPORT 2022/23

#### PURPOSE OF REPORT

1. To submit to Members an annual report on the activities of internal audit during 2022/23 and to provide an independent audit opinion on the adequacy and effectiveness of the Council's governance, risk management and internal control systems based on work undertaken in 2022/23.

#### BACKGROUND

2. The internal audit service is an autonomous unit within the Chief Executive's Office. The service objectively examines, evaluates and reports on the adequacy of internal control as a contribution to the proper economic, efficient and effective use of the council's resources. Independence is achieved through the organisational status of internal audit and the objectivity of internal auditors. The council's financial regulations require that an annual report containing an assurance statement and summarising internal audit's activities during the year is submitted to the Audit and Scrutiny Committee.

#### ANNUAL REPORT 2022/23

3. The 2022/23 strategic audit plan was approved by the Audit and Scrutiny Committee in June 2022. Due to further reduced staff resources, some audits in the plan were not completed but priority was given to the audits which would give most assurance that internal controls continued to operate satisfactorily. The attached annual report (Appendix 1) summarises the audit work carried out during the year. The internal audit annual statement of assurance is contained within appendix A of the report. This concludes that reasonable assurance can be placed upon the adequacy and effectiveness of the council's governance, risk management and internal control systems in the year to 31 March 2023 except for compliance with contract standing orders. Concerns over the accuracy of some payroll system calculations is also for noting only as this is unlikely to be material to the Council's year end accounts for 2022/23.


#### RECOMMENDATION

4. The Committee is asked to note the annual statement of assurance on the adequacy of governance, risk management and internal control systems and submit it to the Council.

5. The Committee is asked to note the contents of internal audit's annual report 2022/23.

Further information is available from Michelle Blair, Chief Auditor, telephone 0141 577 3067.

M Blair, Chief Auditor 8 September 2023



# **INTERNAL AUDIT ANNUAL REPORT 2022/23**

# CONTENTS

CONTENTS	Page No
1. Introduction	1
2. Internal Control Framework	1
3. Achievement of Annual Audit Plan	2
4. Summary of Audit Activities 2022/23	3
5. Compliance with Public Sector Internal Audit Standards (PSIAS)	4
6. Internal Audit Performance Indicators	4
7. Annual Internal Audit Opinion	5
8. Conclusion	6
Appendices	
A Internal Audit Annual Statement of Assurance for 2022/23	7-8
B Internal Audit Performance Indicators 2022/23	9
C Achievement of Annual Audit Plan for 2022/23	10
D New Build Houses summary recommendations	11-13

**Chief Auditor** 8 September 2023





#### INTERNAL AUDIT ANNUAL REPORT 2022/23

#### 1. INTRODUCTION

1.1 The responsibilities and duties of Internal Audit are summarised in the Council's Financial Regulations which state:

'The primary role of Internal Audit is to provide assurance to the Council on the adequacy of its control environment. Internal Audit will carry out independent examinations of financial and related systems of the Council to ensure the interests of the Council are protected.'

- 1.2 Internal Audit's purpose, authority and responsibilities are set out in more detail in the Audit Charter.
- 1.3 Internal Audit activity during the year was based on the planned work contained in the Annual Audit Plan initially approved by the Audit and Scrutiny Committee in June 2022. The Annual Plan was initially derived from the 5 year rolling Strategic Audit Plan which is compiled following a risk based internal audit needs assessment and following consultation with members of the Corporate Management Team, External Audit and elected members.
- 1.4 There are five established posts within the audit service (4.7FTE) of which four employees (3.7 FTE) will hold a relevant professional qualification. There were two vacant posts at the year end.
- 1.5 The service operates in compliance with the Public Sector Internal Audit Standards (PSIAS) which came into effect on 1 April 2013.
- 1.6 The assistance afforded by council staff to Audit during the course of work carried out in 2022/23 is gratefully acknowledged and senior management and elected members are thanked for the due regard given to the work of internal audit.

#### 2. INTERNAL CONTROL FRAMEWORK

- 2.1 In order to ensure the proper conduct of its business, the Council has a responsibility to develop and implement systems of internal control. The presence of an effective internal audit function contributes towards, but is not a substitute for, effective controls and it remains primarily the responsibility of line management to ensure that internal controls are in place and are operating effectively. A sound control system will help safeguard assets, ensure records are reliable, promote operational efficiency and ensure adherence to Council policy and procedures. Such systems of internal control can provide only reasonable and not absolute assurance against loss.
- 2.2 As part of its Standing Orders and in order for the business of the council to be dealt with in an efficient manner, the council has in place both a Scheme of Administration and Scheme of Delegated Functions. The former indicates the business to be dealt with by the various bodies of the council, whilst the latter gives details of the authority delegated to officers by the council. In addition to this, a comprehensive set of approved Financial Regulations (last reviewed June 2023) are in place, which ensure that the financial administration of the council is dealt with in a proper manner. The council's Financial Regulations incorporate the requirement that an Annual Audit Report showing the activity of the Internal Audit service and progress achieved against the plan shall be presented to the Audit and Scrutiny Committee each year. Contained within this report shall be an assurance statement to the Council on the adequacy of controls. Whilst audit work is also carried out on behalf of the Integration Joint Board

and the East Renfrewshire Culture and Leisure Trust, fundamental responsibility is to the management of the Council should there be any potential conflict.

2.3 The Audit and Scrutiny Committee's terms of reference require it to evaluate the internal control environment and provide an annual statement to the Council. To assist with this evaluation, Internal Audit is required to provide the Audit and Scrutiny Committee with an annual statement on the adequacy and effectiveness of internal control.

#### 3. ACHIEVEMENT OF ANNUAL AUDIT PLAN

3.1 Internal audit activity during the year was again impacted by reduced staff resources. Six audits in the plan were unable to be completed during the year and most of these will now be undertaken in 2023/24.

The results of internal audit's progress against the annual plan has been reported to Audit and Scrutiny Committee quarterly and is summarised in Appendix C.

The original 2022/23 plan provided 639 (661 2021/22) direct audit days (i.e. excluding 167 days for planning, reporting, administration, training, consultancy work, seminars, secondments and meetings) spread across various audit activities and council departments. The actual number of audit days achieved was 454. Details of audit work carried out analysed by type of audit is shown in table 1 below.

Type of Audit	Original Planned Days 2022/23	Actual Days 2022/23	Variance in days (Planned to actual)
Systems and Regularity	397	296	(101)
Contract	20	0	(20)
Computer	12	12	0
General and Fraud Contingency	100	47	(53)
Performance Indicators	5	5	0
Follow up of previous year	55	63	8
Grant Certification	15	0	(15)
Trust	20	25	5
IJB	15	6	(9)
Total	639	454	185

#### Table 1 – Audit Work by Type of Audit

- 3.2 Despite a reduction of planned audits being completed, internal audit issued 26 reports and memos relating to 2022/23 audit work which contained in excess of 200 recommendations in total, of which 31 were designated high risk. Details of reports issued were included in the quarterly progress reports during the year once the departmental responses had been received. Eight of the reports were issued after the year end. Satisfactory responses have now been received for all audit reports relating to 2022/23 which were issued.
- 3.3 There was only one report where the recommendations were not fully accepted.
- 3.4 One recommendation within the Housing Benefits report (1187NS) was not accepted. The recommendation related to backdates and was classified as medium risk. The management response indicated that system functionality for

identifying backdates could not be adopted for housing benefits only and therefore due to operational difficulties, it is not practical to implement.

- 3.5 Detail of this recommendation has already been included in a previous quarterly progress report.
- 3.6 Internal audit's approach always attempts to be constructive and this appears to have been welcomed by departments. A good working relationship exists between internal audit and the council's appointed external auditors.

#### 4. SUMMARY OF AUDIT ACTIVITIES 2022/23

- 4.1 Internal Audit carried out a range of activities throughout the year, however systems and regularity based reviews continue to represent two of the main elements of planned activity. Systems reviews focus on identifying, assessing and testing the adequacy and effectiveness of controls in place to ensure the underlying objectives of the system are met whereas regularity focuses more on compliance testing. The key systems and regularity audits carried out were as follows:
  - Debtors
  - Housing Benefits
  - Ordering and Certification
  - Treasury Management
- Council Tax recovery and enforcement
- Creditors
- Stores
- New Build Council Houses
- 4.2 Overall, the audit findings of these areas suggested that whilst some weaknesses were identified and some elements of control were only partially in place, when taken with other findings they did not significantly impair the overall systems of internal control in the areas reviewed. The exception to this was the audit of new council houses where non-compliance with contract standing orders was noted and is mentioned in the assurance statement below.
- 4.3 Due to timing of issue of the New Build Council Houses report, the summary details have not yet been provided to audit and scrutiny committee members as part of any progress report. However due to the significance of the findings and mention of this in the assurance statement, the report summary findings are included in appendix D for context.
- 4.4 Some other types of audit were also carried out such as regularity and performance indicators. Following each audit, a report detailing appropriate recommendations to address weaknesses in systems and procedures was issued. In general, audit results suggested that although errors and weaknesses were often noted they were not considered to be generally indicative of absent or inadequate controls and that broadly, the level of compliance was satisfactory.
- 4.5 **Follow-up audits**: An ongoing programme of follow-up audits is normally carried out to ensure that recommendations previously made by Internal Audit and accepted by management have been implemented. Six follow up audits were carried out during the year. No responses are outstanding in relation to follow-up audit reports issued during the year. A complete copy of all follow up reports and the associated departmental responses have previously been circulated to Audit and Scrutiny Committee members during the year.
- 4.6 **General contingency:** Five specific requests for assistance/consultancy or guidance on queries/anomalies were received during the year. Two of these were major pieces

of work, both of which have previously been brought to Audit and Scrutiny Committee's attention:

- External Wall Insulation contract where non-compliance with contract standing orders and other issues were reported. This is considered a failure in internal controls and is mentioned within the assurance statement below.
- Inaccurate system calculation of national insurance contributions for all payrolls relating to the backdated pay award. Whilst checking the national insurance calculations, testing identified further concerns relating to how the new payroll system has been set up to calculate various other pay amounts. This is now being audited as part of the 2023/24 payroll audit. The errors noted are not thought to be material to the year end financial statement and the matter is noted within the assurance statement.
- 4.7 **Fraud contingency:** Internal Audit also has responsibility for investigating as appropriate all alleged frauds and irregularities which have been brought to audit's attention in accordance with the Council's Anti-Fraud, Bribery and Theft Strategy. The number of frauds and irregularities and the level of resources required to investigate them are always difficult to estimate. Three potentially fraudulent matters brought to Audit's attention were investigated during the year using budgeted fraud contingency time. The first case did not warrant further action, nor did it involve any financial loss to the Council. The second and third cases related to theft of council property and cash from council premises valued at an estimated £40 and £600 respectively. The latter case was reported to Police Scotland.
- 4.8 In addition, as mentioned last year, there was a potentially fraudulent case which was primarily investigated during 2021/22 but was started at the end of 2020/21. This case is not counted within the three fraudulent matters mentioned above. It involved significant potential cost or loss to the Council and has previously been brought to the attention of Audit and Scrutiny Committee members. This case is still under investigation by Police Scotland and therefore the current position remains that no further information can be provided at this time. This was also mentioned in the assurance statement last year but is not included in the current year assurance statement as it did not impact on assurances gained within 2022/23.
- 4.9 Frauds and irregularities included in Audit Scotland's quarterly Fraud Digests were also considered in relation to practices within the Council, to proactively try and identify potential weaknesses and ensure that appropriate measures have been taken or are in place to prevent these happening within East Renfrewshire.

#### 5. COMPLIANCE WITH PUBLIC SECTOR INTERNAL AUDIT STANDARDS (PSIAS)

- 5.1 In 2017/18, an external assessment of PSIAS was carried out and submitted to the Audit and Scrutiny Committee in June 2018. The results of that review confirmed that the Internal Audit function has sound documentation standards and reporting procedures in place and complies with the main requirements of PSIAS.
- 5.2 An internal self-assessment of compliance with PSIAS was subsequently carried out and the results presented to the Audit and Scrutiny Committee in June 2019. The selfassessment concluded that the internal audit service were fully compliant with 95% of the standards and partially compliant with a further 4%. This is broadly in line with the findings of the first external assessment. The self-assessment was reviewed in July 2020 and August 2021 which confirmed the levels of compliance previously reported.

A second external assessment is currently under way and the results of this will be presented to the Audit and Scrutiny Committee as soon as it is available.

- 5.3 A Quality Assurance and Improvement Plan (QAIP) was prepared as part of the most recent self-assessment review in 2020 and this was included in last year's annual report however all actions are now fully implemented. A new QAIP will be available after the conclusion of the external assessment which is currently under way.
- 5.4 One of the requirements of the PSIAS is that the internal audit service must be free from interference in determining the scope of internal auditing, performing work and communicating results. I can confirm that during 2022/23, the internal audit service has operated without any such interference.
- 5.5 Another requirement of PSIAS is that the internal audit function is adequately resourced. It is possible that adverse comment will be made in the external assessment as I do not consider the internal audit section to be adequately resourced due to the two vacant posts and is a position that is not sustainable long term. The proposal is to try and recruit again soon or consider alternatives.

#### 6. INTERNAL AUDIT PERFORMANCE INDICATORS

- 6.1 A range of key performance indicators are used to measure Internal Audit's performance. Some of these indicators have been reported to the Audit and Scrutiny Committee on a quarterly basis, whereas it is only appropriate to report others on an annual basis.
- 6.2 A summary of all the indicators is given in Appendix B with the targets and actual achievement for the full year. Three of the targets were not met;
  - 2.1 which measures actual direct audit days compared to planned days,
  - 3.3 which measures percentage of qualified staff in post at year end and
  - 5.2 which measures the time to complete an audit.

A number of factors impacted Internal Audit's ability to meet its performance targets including:

- slow responses from departments for some audits to allow reports to be cleared.
- reduced internal audit staff resources due to two vacant posts

#### 7. ANNUAL INTERNAL AUDIT OPINION

- 7.1 There is a formal requirement for the Chief Auditor to prepare an annual report which contains an assurance statement on the adequacy of governance, risk management and internal control systems. Such systems need to be monitored so that management and Members may be sure that they continue to be effective. Monitoring of controls is done at a number of levels, for example, assessment by line management, internal audit and external audit review and subsequent reporting to management of identified weaknesses and recommendations, and monitoring by the Audit and Scrutiny Committee. If monitoring of control is to be effective, then senior management must foster an environment where internal control is the responsibility of all staff.
- 7.2 The Internal Audit Annual Statement of Assurance is included in Appendix A. The evaluation of the control environment is informed by a number of sources as detailed in the appendix.
- 7.3 In reviewing these different sources of evidence, consideration has to be given as to whether any key controls are absent or ineffective and when taken together with other

findings, would lead to the conclusion that the overall system of control has been significantly impaired as a result.

7.4 Based on the information available, the formal annual statement of assurance did not lead me to conclude that the Council's overall systems of governance, risk management and internal control were significantly or materially impaired during 2022/23 except for instances of non-compliance with contract standing orders that were noted in two separate audits during the year. As noted above, there are also ongoing concerns on the accuracy of calculations within the payroll system and we continue to investigate this, however any inaccuracies are very unlikely to be material to the Council's year end accounts.

#### 8. CONCLUSION

8.1 The 2022/23 audit year was challenging for Internal Audit as the audit plan was again substantially impacted by reduced staffing levels due to failure to fill existing vacant post and a second post becoming vacant due to internal transfer. Despite this, sufficient audits were able to be completed to allow an opinion to be given in the annual statement of assurance.

#### **APPENDIX A**

#### INTERNAL AUDIT ANNUAL STATEMENT OF ASSURANCE FOR 2022/23

As Chief Auditor of East Renfrewshire Council, and in line with the Public Sector Internal Audit Standards (PSIAS), I am pleased to present my annual statement on the overall adequacy and effectiveness of the governance, risk management and control systems of the Council for the year ended 31 March 2023.

335

# Respective Responsibilities of Management and Internal Audit in relation to Governance, Risk Management and Internal Control

It is the responsibility of the Council's senior management to establish appropriate and sound systems of governance, risk management and internal control and to monitor the continuing effectiveness of these systems.

It is the responsibility of the Chief Auditor to provide an independent annual overall assessment of the robustness of governance, risk management and internal control.

#### The Council's Framework of Governance, Risk Management and Internal Controls

The main objectives of the Council's framework of governance, risk management and internal control are:

- To ensure adherence to management policies and directives in order to achieve the organisation's objectives;
- To safeguard assets;
- To ensure the relevance, reliability and integrity of information, so ensuring as far as possible the completeness and accuracy of records; and
- To ensure compliance with statutory requirements.

Any system of control can only ever provide reasonable and not absolute assurance that control weaknesses or irregularities do not exist or that there is no risk of material errors, losses, fraud, or breaches of laws or regulations. Accordingly, the Council is continually seeking to improve the effectiveness of its systems of governance, risk management and internal control.

#### The work of Internal Audit

Internal Audit is an independent appraisal function established by the Council for the review of the internal control system as a service to the organisation. It objectively examines, evaluates and reports on the adequacy of internal control in all service areas as a contribution to the proper, economic, efficient and effective use of the Council's resources.

During 2022/23, the internal audit service operated in accordance with the Public Sector Internal Audit Standards (PSIAS). In particular, the service operated free from interference in determining the scope of internal audit, performing work and communicating results. A self-assessment was carried out and submitted to the Audit and Scrutiny Committee in August 2021. An external peer assessment is currently being undertaken and the results will be presented to the Audit and Scrutiny Committee in due course. The results of this review are not yet available but it is expected that it will conclude that the internal audit section continues to operate in compliance with the Public Sector Internal Audit Standards. A quality assurance improvement plan was previously developed to further enhance compliance but all actions were fully completed and reported in last year's annual report so no improvement plan is included in this year's report.

The service undertakes an annual programme of work approved by the Audit Committee based on a five year strategic plan. The strategic plan is based on a formal risk based audit needs assessment which is revised on an ongoing basis to reflect evolving risks and changes within the Council.

All internal audit reports identifying system weaknesses and/or non-compliance with expected controls are brought to the attention of management and include appropriate recommendations. It is management's responsibility to ensure that proper consideration is given to internal audit reports and that an appropriate action plan is provided in response to audit recommendations. Internal Audit is required to ensure that appropriate arrangements are made to determine whether action has been taken on internal audit recommendations or that management has understood and assumed the risk of not taking action. Key matters arising from internal audit work are reported to the Chief Executive and the Council's Audit and Scrutiny Committee. Follow up work is carried out by Internal Audit to ensure that recommendations previously accepted by management have been implemented. Copies of these reports are circulated to members of the Audit and Scrutiny Committee.

#### Basis of Opinion

My evaluation of the control environment is informed by a number of sources:

- The audit work undertaken by Internal Audit during the year to 31 March 2023 and material findings since the year end
- The audit work undertaken by Internal Audit in previous years and follow up work to assess implementation of agreed actions
- The assessment of risk completed during the preparation of the strategic audit plan
- Assessments of the general control environment within individual departments as completed by each director
- Reports issued by the Council's external auditors and other review and inspection agencies
- Knowledge of the Council's governance, risk management and performance monitoring arrangements
- Any other items brought to the attention of internal audit staff by whatever means which may warrant further investigation.

## Opinion

Completing audits from the 2022/23 audit plan was difficult due to severely reduced staff resources and the continuing challenges of completing audits and obtaining information from departments. Six audits were deleted from the plan as indicated in appendix C, all other audits have now been completed and issued.

It is therefore my opinion that reasonable assurance can be placed upon the adequacy and effectiveness of the Council's framework of governance, risk management and internal control for the year ended 31 March 2023 except for one area. This area is non-compliance with contract standing orders which was noted in two separate audit reports.

In addition, for noting only, there are audit concerns that some calculations within the payroll system are inaccurate though it is not expected that these will be material to the Council's year end accounts for 2022/23. The audit into establishing the extent of these concerns is ongoing at this time.

Michelle Blair FCA Chief Auditor

8 September 2023

Indicator	Definitions (where required)	Target (where applicable)	Actual 2022/23	Actual 2021/22	Actual 2020/21
1. Cost					
1.1 Cost of Internal Audit per productive day.	Productive days are those spent on direct audit activities.	-	£479	£499	£647
2. Audit Coverage					
2.1 Actual direct audit days as a % of planned direct audit days per the plan.	Planned direct audit days as detailed in the strategic audit plan.	100%	71%	81%	49%
2.2 Actual direct audit days as a percentage of total days available.	Days available exclude public holidays, annual leave and sickness absence.	75%	78%	76%	50%
2.3 Number of requests for assistance/ queries raised by departments outwith planned audit work.	This will generally include most items met from general and fraud contingency. This is contextual information only.	-	8	8	8
2.4 Percentage of planned contingency time used.	Actual contingency time used as a percentage of total planned contingency time. This is mainly for contextual information.	<100%	47%	76%	58%
3. Quality					
3.1 Number of questionnaires issued during the year. (Note: questionnaire sent electronically so this now records the number of responses)			0	0	27
3.2 Percentage of customer questionnaires with overall rating of satisfactory or better.		90%	n/a	n/a	93%
3.3 Percentage of established audit posts (FTE) at year end filled by staff with relevant professional qualification.		45%	37%	57%	57%
4. Achievement of Plan	Total number of audits defined as number per strategic annual plan.				
4.1 No of audits achieved as a percentage of all audits planned during the year.	Number achieved defined as number of audits from plan which were started during the year.	90%	80%	70%	44%
5. Issue of Reports					
5.1 Number of audit reports issued		-	26	18	14
5.2 Average time in weeks from start of fieldwork to issue of report.	Start of fieldwork defined as when auditor starts gathering information or preparing file. Initial phone call to set up the audit would not be counted as start of fieldwork.	12 weeks	16 weeks	20 weeks	26 weeks
5.3 Average time taken to issue report (working days).	Speed of issue of report is measured from date file is handed to Chief Auditor for review to date of issue of report. GENERAL Average weeks calculated as working days divided by 5. Working days exclude weekends, public holidays, annual leave, training and sickness absence.	10 working days	10 working days	10 working days	23 working days



# 339

#### EAST RENFREWSHIRE COUNCIL Internal Audit Section ACHIEVEMENT OF ANNUAL AUDIT PLAN FOR 2022/23

Department	Title	Audit Number	Original No. of days	Status
Chief			-	
Executives	Treasury Management	1	18	Complete
	Ordering and Certification	2	20	Complete
	VAT	3	12	Complete
Business	Barrhead Payment Centre	4	11	Complete
Operations &	Creditors	5	24	Complete
Partnerships	Debtors	6	10	Complete
	Housing Benefits/Universal Credit	7	30	Complete
	IT Asset Management	8	20	DELETE
	Scottish Welfare Fund	9	15	Complete
	Council tax – recovery and enforcement	10	18	Complete
Education	Early Learning and Childcare Payments	11	15	DELETE
	Schools cluster	12	32	DELETE
Environment	Clyde Valley Contract Group	13	13	Complete
	Grant certification	14	15	DELETE
	Stores	15	20	Complete
	City Deal	16	15	Complete
	Climate Change Report	17	5	Complete
	Energy and Fuel	18	20	DELETE
Housing	New Build Council Houses	19	24	Complete
HSCP	Direct Payments	20	20	Complete
	Barrhead Resource Centre	21	10	Complete
	IJB	22	15	Complete
Trust	Culture and Leisure Limited Trust	23	20	Complete
Various	Contract 1 TBA	24	20	DELETE Note 1
	File Controls	25	12	Complete
	Fraud contingency	26	70	Complete
	General Contingency	27	30	Complete
	LG Benchmarking Framework	28	5	Complete
	Follow up	29	55	Complete
	Previous year audits	30	45	Complete
	4		639	· ·

**DELETE** – these audits were deleted from the 2022/23 plan (Audit and Scrutiny Committee 23/2/23) Note 1 Audit work covering contractual issues has been covered under work done using contingency.



#### NEW BUILD HOUSES SUMMARY RECOMMENDATIONS

#### 1. MB/1176FM New Build Council Houses

As part of the 2022/23 audit plan, an audit of new build Council Houses was undertaken. This is the first time an audit of new build council houses has been carried out. In 2020, the Head of Environment (Housing, Property and Climate Change) (HPCC) first requested that this new topic was considered for inclusion in the audit plan as it was a new area for Housing staff to deal with and it was acknowledged that this came with its own challenges and risks. The start of the audit however was deferred a couple of times due to Covid and audit resourcing issues.

During November 2016 a report was presented to Cabinet seeking approval in principle to build 120 new council houses in the next 3 to 5 years. During January 2018, approval was sought to build an additional 120 new council houses, resulting in a total of 240 additional properties to be owned and managed by the Council. Funding for these new build properties was to be a combination of capital borrowing and subsidy from the Scottish Government. It was proposed that some properties would be purchased off the shelf from housing developers as part of a wider mixed tenure development and for other properties, a direct award was to be made via the SPA framework to a preferred contractor to deliver the properties.

At the time of the audit, a total of 92 new design and build properties had been completed in Barrhead and 69 off-the-shelf properties completed in Newton Mearns, with a further 13 off-the-shelf properties being completed in Newton Mearns as the audit concluded.

The main risks are that works are not properly procured, contracts are not monitored and overspends occur or work is not carried out in accordance with the contract.

The audit objectives were as follows:

- Scottish Government regulations relating to the new builds have been complied with
- Council Contract Standing Orders have been complied with
- Procurement processes have been complied with and best value has been achieved.
- Appropriate mechanisms and procedures were in place throughout the process.
- Design and specification elements were delivered.
- Environmental works determined at the planning stages were delivered in accordance with agreements.
- Timescales set out in the formal agreements were adhered to.
- Engagement with tenants has taken place to gauge the success of the developments.

During the course of the audit it was noted that procurement processes had not been complied with and contract standing orders had not been followed in relation to one of the contracts for the new build council housing developments at Balgraystone Road (contract value £7.5million). It was also noted that this contract was overspent by approximately £128,000 at the time of the audit and that this was not reported to Cabinet for approval as required per the Contract Standing Orders.

Sixteen recommendations were made, five were classified as high, four as medium risk, and seven as low risk. All recommendations were accepted by management. The medium and high risk recommendations are reproduced below with the departmental responses.

Ref.	Recommendation	Risk Rating	Accepted Yes/No	Comments (if appropriate)	Officer Responsible	Timescale for completion
4.1.1	The Director must ensure in future that all works contracts in excess of £500,000 are signed by the Chief Officer – Legal and Procurement per the Contract Standing Orders.	H	Yes	Circulate Contract Standing Order to all senior managers as a reminder of the contractual rules the council operate.	Principal Business Intelligence Officer / Senior Housing Manager	Complete
				In addition further training will be requested from colleagues from Legal and Procurement Services following the review of Contract Standing Orders for all relevant staff in environment department.	Principal Business Intelligence Officer / Senior Housing Manager	Following Cabinet approval of revised Contract Standing Orders
				A new Housing Investment Board has been established to manage and monitor the housing investment programme with detail on financial, procurement, contracts and project management processes reported. Corporate Procurement and Finance officers will attend.	Head of Environment (HPCC)	Complete
4.1.2	The Director should always seek advice from the Chief Procurement Officer to confirm the suitability of a framework arrangement prior to entering into such an agreement.	Н	Yes	All projects agreed at the Housing Investment Board with Corporate Procurement colleagues present. This will include development of a procurement strategy for all capital works. Quarterly housing investment updates will be provided to the Director for approval. Further advice on process will be sought from the Chief Procurement Officer on process and all relevant staff will be advised on appropriate procedures for approval.	Head of Environment (HPCC)	October 2023
4.1.3	The Director must put arrangements in place to ensure that all necessary documentation and authority has been obtained and that	Н	Yes	A new Housing Investment Board has been established to govern the full programme of housing investment and	Head of Environment (HPCC)	Complete

343Ref.RecommendationRiskAcceptedComments (if appropriate)Officer Responsible						Timescale for
IXEI.	Recommendation	Rating	Yes/No			completion
	procurement processes have been correctly followed prior to appointing a contractor.			ensure that the programme is fully compliant and track financial and project updates. Corporate Procurement will attend.		
				A new post of Housing Investment Manager will be created to develop and manage New Build Council Housing projects.	Head of Environment (HPCC)	March 2024
				The Director will lead an internal investigation into the failures which resulted in recent poor audits related to capital projects led by PATS and Housing. With support from an external and independent expert a review will be carried out concluding any further recommended improvement actions for the Council.	Director of Environment	December 2023
4.1.4	Contingency clauses should be included in all works contracts of significant value.	M	Yes	The building contract was based on a standard form of building contract published by the JCT/SBCC and was the Design and Build Contract for use in Scotland, 2016 Edition. Additional advice will be required from Legal & Procurement Services to determine what additional clauses are required.	Senior Housing Manager/Head of Environment (HPCC)	November 2023
4.2.1	A report should be submitted to Cabinet as soon as possible advising of the breach in contract standing orders and requesting that the variation can be approved retrospectively.	H	Yes	A paper will be presented to Cabinet 12 th October 2023	Senior Housing Manager/Head of Environment (HPCC)	October 2023
4.3.1	Further building contractor related costs must not be incurred on the Barrhead Road development or other sites until a building contractor has been correctly appointed.	M	Yes	All works on build and design sites have been suspended until the appropriate procurement process has been completed.	Senior Housing Manager/Head of Environment (HPCC)	Complete
4.7.1	Contract standing orders must be fully complied with at all times and the procurement team must be involved for all spend above the specified limits.	Н	Yes	Circulate Contract Standing Order to all senior managers Housing Services managers and lead officers have been reminded of the	Principal Business Intelligence Officer / Senior Housing Manager	Complete

	344					
Ref.	Recommendation	Risk Rating	Accepted Yes/No	Comments (if appropriate)	Officer Responsible	Timescale for completion
				CSO's. It has been agreed training will be delivered by Legal & Procurement Services.		
4.8.1	The Council should ask the employers agent to request a refund of £92,257 from the contractor in respect of the SPA levy that was included in the contract sum but was not valid.	M	Yes	Following discussions with the contractor, this fee has been removed from the final account.	Head of Environment (HPCC)	Complete
4.9.2	A capital appraisal form must be completed for every project to be included in the capital plan	M	Yes	Relevant Officers from Housing Services have been instructed accordingly.	Senior Housing Manager/Head of Environment (HPCC)	Complete

Risk Rating	s for Recommendations					
High	• Key controls absent, not being operated as designed or could be improved and could impact on the organisation as a whole.					
	Corrective action must be taken and should start immediately.					
Medium	• There are areas of control weakness which may be individually significant controls but unlikely to affect the organisation as a whole.					
	Corrective action should be taken within a reasonable timescale.					
Low	Area is generally well controlled or minor control improvements needed.					
	<ul> <li>Lower level controls absent, not being operated as designed or could be improved</li> </ul>					
Efficiency	• These recommendations are made for the purposes of improving efficiency, digitalisation or reducing duplication of effort to separately identify them					
	from recommendations which are more compliance based or good practice.					